

Disclaimer

The following report(s) provides findings from an FDA-initiated query using Sentinel. While Sentinel queries may be undertaken to assess potential medical product safety risks, they may also be initiated for various other reasons. Some examples include determining a rate or count of an identified health outcome of interest, examining medical product use, exploring the feasibility of future, more detailed analyses within Sentinel, and seeking to better understand Sentinel capabilities.

Data obtained through Sentinel are intended to complement other types of evidence such as preclinical studies, clinical trials, postmarket studies, and adverse event reports, all of which are used by FDA to inform regulatory decisions regarding medical product safety. The information contained in this report is provided as part of FDA's commitment to place knowledge acquired from Sentinel in the public domain as soon as possible. Any public health actions taken by FDA regarding products involved in Sentinel queries will continue to be communicated through existing channels.

FDA wants to emphasize that the fact that FDA has initiated a query involving a medical product and is reporting findings related to that query does not mean that FDA is suggesting health care practitioners should change their prescribing practices for the medical product or that patients taking the medical product should stop using it. Patients who have questions about the use of an identified medical product should contact their health care practitioners.

The following report contains a description of the request, request specifications, and results from the modular program. If you are using a web page screen reader and are unable to access this document, please contact the Sentinel Operations Center for assistance at info@sentinelsystem.org.



Request ID: cder_mpl2r_wp008_nsdp_v03

<u>Request Description:</u> The goal of this request was to assess the risk of acute myocardial infarction (AMI) and hospitalized heart failure (hHF) following saxagliptin or sitagliptin use in comparison to one another, to long-acting insulins, to pioglitazone, and to second-generation sulfonylureas in the Sentinel Distributed Database (SDD).

The request had two components: the "replication" analysis aimed to recreate the final analysis from a protocol-based assessment (PBA) of these diabetes drug exposures and health outcomes, while the "updated" analysis featured the same drug comparisons and outcomes but was run on the latest available data and accounted for present-day drugs and analysis tool capabilities. 1,2,3

Following is a list of reports for the "replication" analysis. The report contained in this file is bolded.

Report 1 investigates AMI incidence among new users of saxagliptin and comparator drugs under "replication" analytic conditions.

Report 2 investigates AMI incidence among new users of sitagliptin and comparator drugs under "replication" analytic conditions

Report 3 investigates hHF incidence among new users of saxagliptin and comparator drugs under "replication" analytic conditions

Report 4 investigates hHF incidence among new users of sitagliptin and comparator drugs under "replication" analytic conditions.

<u>Sentinel Routine Querying Module:</u> Cohort Identification and Descriptive Analysis (CIDA) module, with Propensity Score Analysis, version 7.3.4

<u>Data Source:</u> We used data from October 1, 2006 to July 31, 2014 from 13 Data Partners contributing to the SDD. We distributed this request on September 10, 2019. See Appendix A for a list of dates of available data for each Data Partner.

<u>Study Design:</u> This query used a retrospective new-user cohort design. We reported effect estimates for overall populations and for subgroups defined by prior diagnosis of cardiovascular disease (CVD) status, sex, and age group.

Exposures of Interest: The four exposures of interest for this report were paired below into three comparisons. We defined each exposure using National Drug Codes (NDCs). Please see Appendix B for generic names of medical products used to define exposures in this request.

Comparison 1: Sitagliptin vs. pioglitazone

Comparison 2: Sitagliptin vs. long-acting insulins

Comparison 3: Sitagliptin vs. second-generation sulfonylureas

Cohort Eligibility Criteria: We included individuals in our analysis if they were continuously enrolled in health plans with medical and drug coverage for at least 365 days prior to their first qualifying (index) dispensing date, during which gaps in coverage of up to 45 days were allowed. We excluded members who had claims (NDCs) indicating use of either sitagliptin or the comparator drug in the 365 days prior to their index date. Generic names of medical products for incidence criteria are shown in Appendix B. We restricted our analysis to patients classified as male or female sex (excluding "other" and "missing") who were at least 18 years of age at index. We reported outcomes according to the following age categories: 18-29, 30-44, 45-54, 55-64, 65-74, 75-84, and 85 years or greater. This analysis captured only the first valid index date during the query period.

cder mpl2r wp008 Page 1 of 223



Inclusion and Exclusion Criteria: For all comparisons, we included patients with either a diabetes diagnosis or a non-short-acting insulin diabetes medication dispensing in the 365 days prior to the index dispensing date. We excluded patients with gestational diabetes, defined as a female patient with a diagnosis signaling pregnancy (such as delivery, miscarriage, or ongoing pregnancy) on the index date or in the 365 days prior to index date (in addition to the aforementioned diabetes diagnosis inclusion criterion). For the pioglitazone comparison only, we additionally excluded individuals with evidence of congestive heart failure in the 365 days prior to index. For the long-acting insulin comparison only, we additionally excluded patients with no diabetes medication other than short-acting insulin in the 365 days prior to index. We defined all inclusion and exclusion criteria using International Classification of Diseases, Ninth Revision, Clinical Modification (ICD-9-CM) diagnosis codes and National Drug Codes (NDCs). Please see Appendix C for a list of diagnosis codes and Appendix D for generic names of medical products used to define inclusions and exclusions in this request.

<u>Stockpiling Algorithm:</u> For same-day dispensings of the same stockpiling group, we set the number of days supplied to equal the sum of days supplied over these dispensings. We handled the amount supplied value for same-day dispensings in the same way. In situations where a dispensing occurred during the supply period for the previous dispensing, we pushed forward the date of this dispensing as if there were no overlap between consecutive dispensing's days supplied. Finally, we only allowed a dispensing to contribute a maximum of 120 days to an episode.

<u>Follow-Up Time</u>: Follow-up time began on the date of first dispensing and continued for the duration of the exposure episode. We defined exposure episode length using outpatient pharmacy dispensings' days supplied values to create a sequence of continuous exposure. We considered exposure episodes to be continuous across dispensings if gaps in days supplied were less than 33% of the previous dispensing length. Follow-up continued until the last day supplied plus a 12-day extension period, or until the first occurrence of any of the following: 1) disenrollment; 2) death; 3) the end of the query period; 4) the outcome of interest; or 5) use of the comparison drug.

<u>Outcome of Interest</u>: The outcome of interest for this was hHF. We defined the outcome as a primary diagnosis in an inpatient (IP) encounter using ICD-9-CM discharge diagnosis codes. We excluded patients from the analysis if they had a primary diagnosis of hHF or AMI in an IP encounter in the 60 days prior to their index date. See Appendix E for a list of ICD-9-CM diagnosis codes used to define hHF and AMI in this request.

<u>Patient Characteristics</u>: We generated covariates for three purposes: 1) to describe the characteristics of our analytic cohorts; 2) to include in our propensity score (PS) model; and 3) to define subgroups for stratified analyses by presence of prior CVD conditions. We defined the baseline period for descriptive variables as the 365 days prior to the exposure of interest, not including the index date, except in describing prior AMI, prior hHF, and prior encounters (see details below). We also reported concurrent use of drugs, defined as evidence of use on index date.

Descriptive and propensity score, baseline only

We assessed the following covariates during only the baseline period and included them in our PS models: age, sex, year of treatment initiation, Combined Comorbidity Index⁴, prior AMI in the past 61-365 days (narrow definition), other ischemic heart disease, congestive heart failure, other heart disease, stroke (broad definition), stroke (narrow definition), peripheral arterial disease, coronary revascularization procedures (defined as coronary artery bypass graft or percutaneous coronary intervention), carotid revascularization procedures (defined as carotid bypass or carotid endarterectomy, stenting, angioplasty or atherectomy), lower extremity revascularization (defined as lower extremity bypass, lower extremity amputation, lower extremity endarterectomy, stenting, angioplasty or atherectomy), asthma, cancer (excluding non-melanoma skin cancer), chronic kidney disease (excluding end-stage renal disease), chronic obstructive pulmonary disease, dementia, depression, end-stage renal disease, fracture, human immunodeficiency virus or acquired immunodeficiency syndrome, hyperlipidemia or lipid disorder, hypertension, hypoglycemia, obesity (or weight gain), osteoporosis, peripheral neuropathy, tobacco use, non-acute institutional stay (IS encounter) in prior year, any hospitalization (IP encounter) within prior 30 days, any hospitalization within past 31-365 days, any emergency department (ED encounter) visit within prior 30 days, any emergency department visit within prior 31-365 days, number of outpatient visits (AV encounter) in prior year, and number of unique medications dispensed in prior year.

cder mpl2r wp008 Page 2 of 223



Descriptive and propensity score, baseline and concurrent use

We assessed the following drug use covariates during the baseline period and, separately, on index date only. We included both baseline and index values of these variables in our PS models: alpha-glucosidase inhibitors, biguanides, other dipeptidyl peptidase-4 (DPP-4) inhibitors, meglitinides, saxagliptin, sitagliptin, pioglitazone, first-generation sulfonylureas, second-generation sulfonylureas, long-acting insulin, short-acting insulin, other thiazolidinediones, other anti-diabetics (defined as glucagon-like peptide-1 (GLP-1) analogues, amylin analog-types or canagliflozin), angiotensin-converting enzyme (ACE) inhibitors, alpha blockers, angiotensin receptor blockers (ARB), beta blockers, calcium channel blockers, direct vasodilators, loop diuretics, aldosterone receptor agonists (ARAs), non-ARA potassium sparing diuretics, thiazide diuretics, renin inhibitors, central alpha-2 receptor agonists, reserpine and derivatives, and lipid-lowering agents. We included in each PS model all exposure drugs of interest other than the treatment and comparator under assessment. For example, the PS model for the saxagliptin versus long-acting insulin comparison included sitagliptin, pioglitazone, and second-generation sulfonylureas, but not long-acting insulins. Saxagliptin is an exception to this, and its handling is detailed below.

Additionally, we grouped a selection of antidiabetic agents into two aggregate "other anti-diabetics" variables based on the previous PBA, one describing use during the baseline period and one describing use on index day. We included both variables in our PS model. These aggregate variables included: alpha-glucosidase inhibitors, other DPP-4 inhibitors, meglitinides, first-generation sulfonylureas, saxagliptin, and other anti-diabetics (defined as GLP-1 analogues, amylin analog-types or canagliflozin). In analyses where saxagliptin was an exposure of interest, we did not include saxagliptin in the definitions of "other anti-diabetics" at baseline or at index.

Similarly, we identified use of the following anti-hypertensive drugs and grouped them into two aggregate variables, one describing use during the baseline period and one describing use on index day. We included both variables in our PS model. The aggregate variables include: central alpha-2 receptor agonists, alpha blockers, ARAs, potassium sparing diuretics, loop diuretics, direct vasodilators, renin inhibitors, reserpine and derivatives, and direct vasodilators.

Descriptive only, baseline only

We assessed the following descriptive variables during the baseline period only and did not include them in PS models: each of the components that make up coronary revascularization procedures, carotid revascularization procedures, lower extremity revascularization procedures covariates, aggregate of all cardiovascular disease covariates previously listed, aggregate of all comorbidity covariates previously listed, aggregates of all anti-diabetic medication in the baseline period and on index day, aggregates of all anti-hypertensive agents in the baseline period and on index day, prior AMI in the previous 61 to 365 days (broad definition), and prior hHF in the previous 61 to 365 days.

Prior CVD subgroups

We classified patients into "presence of prior CVD" and "no prior CVD" subgroups for stratified analyses. We defined presence of prior CVD conditions according to the following variables, assessed during the baseline period of 365 days prior to the exposure of interest: prior AMI (broad), other ischemic heart disease, heart failure, other heart disease, stroke (broad), peripheral arterial disease, all coronary revascularization procedures, all carotid revascularization procedures, and all lower extremity revascularization.

Care settings

We captured diagnoses and procedures from IP or ambulatory visit (AV) care settings, except for stroke (narrow definition), AMI (narrow definition), and hHF, which required a principal diagnosis in the IP care setting.

Codes

We defined all conditions using ICD-9-CM diagnosis and procedure codes, Healthcare Common Procedure Coding System (HCPCS) codes, and Current Procedural Terminology, Fourth Edition (CPT-4, Category I-III) codes. We defined drug dispensings using NDCs. Please see Appendix F for a list of diagnosis and procedure codes and Appendix G for generic names of medical products used to identify covariates in this request.

cder mpl2r wp008 Page 3 of 223



<u>Analysis:</u> We estimated propensity scores using the covariates listed above, and adjusted our analytic models via PS matching using 1:1 nearest neighbor matching without replacement using a caliper of 0.01. Each comparator patient was matched one time, at most, to a treatment patient. We estimated adjusted hazard ratios and 95% confidence intervals using Cox regression stratified on Data Partner site (and matched sample in the conditional analysis). We performed subgroup analyses by prior CVD status, sex, and age group (18-64 years, 65 or older). In subgroup analyses, we rematched patients within subgroups.

Please see Appendices H.1-H.8 for the specifications of parameters for this request and Appendix I for the list of covariates and their use in the PS models and subgroup definition. Note that only comparisons 12 through 14 apply to this report.

<u>Limitations:</u> 1) As with all observational studies, this evaluation was limited in its ability to control for all sources of potential bias. 2) Exposures, outcomes, inclusions, exclusions, episode truncation criteria, and covariates may be misclassified due to imperfect identification algorithms.

Notes: Please contact the Sentinel Operations Center (info@sentinelsystem.org) for questions and to provide comments/suggestions for future enhancements to this document.

cder mpl2r wp008 Page 4 of 223

¹Toh S, Reichman M, Graham D, Hampp C, Zhang R, Butler M, Iyer A, Rucker M, Pimentel M, Hamilton J, Lendle S, Fireman B. Prospective Postmarketing Surveillance of Acute Myocardial Infarction in New Users of Saxagliptin: A Population-Based Study. Diabetes Care 2018:41:39-48

²Toh S, Hampp C, Reichman M, Graham D, Balakrishnan S, Pucino F, Hamilton J, Lendle S, Iyer A, Rucker M, Pimentel M, Nathwani N, Griffin M, Brown N, Fireman B. Risk for Hospitalized Heart Failure Among New Users of Saxagliptin, Sitagliptin, and Other Antihyperglycemic Drugs: A Retrospective Cohort Study. Ann Intern Med. 2016;164:705-714.

³Fireman B, Toh S, Butler M, Go A, Joffe H, Graham D, Nelson J, Daniel G, Selby J. A protocol for active surveillance of acute myocardial infarction in association with the use of a new antidiabetic pharmaceutical agent. Pharmacoepidemiol Drug Saf. 2012 Jan; 21 Suppl 1: 282-90.

⁴Gagne JJ, Glynn RJ, Avorn J, Levin R, Schneeweiss S. A combined comorbidity score predicted mortality in elderly patients better than existing scores. J Clin Epidemiol. 2011;64(7):749-759



	Table of Contents
Glossary (CIDA)	List of Terms related to the Cohort Identification and Descriptive Analysis (CIDA) Tool found in this Report and their Definitions
Glossary (PSA)	List of Terms related to the Propensity Score Analysis (PSA) Tool found in this Report and their Definitions
<u>Table 1a</u>	Baseline Characteristics of Sitagliptin vs Pioglitazone with Hospitalized Heart Failure in the Sentinel Distributed Database (SDD) between August 1, 2009 and July 31, 2014, (Replication) (Unmatched, Aggregated), Ratio: 1:1, Caliper:0.01
<u>Table 1b</u>	Baseline Characteristics of Sitagliptin vs Pioglitazone with Hospitalized Heart Failure in the Sentinel Distributed Database (SDD) between August 1, 2009 and July 31, 2014, (Replication) (Matched, Aggregated), Ratio: 1:1, Caliper:0.01
Table 1c	Baseline Characteristics of Sitagliptin vs Long-Acting Insulins with Hospitalized Heart Failure in the Sentinel Distributed Database (SDD) between August 1, 2009 and July 31, 2014, (Replication) (Unmatched, Aggregated), Ratio: 1:1, Caliper:0.01
<u>Table 1d</u>	Baseline Characteristics of Sitagliptin vs Long-Acting Insulins with Hospitalized Heart Failure in the Sentinel Distributed Database (SDD) between August 1, 2009 and July 31, 2014, (Replication) (Matched, Aggregated), Ratio: 1:1, Caliper:0.01
<u>Table 1e</u>	Baseline Characteristics of Sitagliptin vs Second-Generation Sulfonylureas with Hospitalized Heart Failure in the Sentinel Distributed Database (SDD) between August 1, 2009 and July 31, 2014, (Replication) (Unmatched, Aggregated), Ratio: 1:1, Caliper:0.01
Table 1f	Baseline Characteristics of Sitagliptin vs Second-Generation Sulfonylureas with Hospitalized Heart Failure in the Sentinel Distributed Database (SDD) between August 1, 2009 and July 31, 2014, (Replication) (Matched, Aggregated), Ratio: 1:1, Caliper:0.01
<u>Table 2</u>	Effect Estimates for New Users of Sitagliptin vs New Users of Pioglitazone with Hospitalized Heart Failure in the Sentinel Distributed Database (SDD) between August 1, 2009 and July 31, 2014, (Replication) by Analysis Type
Table 3	Effect Estimates for New Users of Sitagliptin vs New Users of Pioglitazone with Hospitalized Heart Failure in the Sentinel Distributed Database (SDD) between August 1, 2009 and July 31, 2014, (Replication) by Analysis Type and Prior Cardiovascular Disease Status
<u>Table 4</u>	Effect Estimates for New Users of Sitagliptin vs New Users of Pioglitazone with Hospitalized Heart Failure in the Sentinel Distributed Database (SDD) between August 1, 2009 and July 31, 2014, (Replication) by Analysis Type and Sex
<u>Table 5</u>	Effect Estimates for New Users of Sitagliptin vs New Users of Pioglitazone with Hospitalized Heart Failure in the Sentinel Distributed Database (SDD) between August 1, 2009 and July 31, 2014, (Replication) by Analysis Type and Age Group
<u>Table 6</u>	Effect Estimates for New Users of Sitagliptin vs New Users of Long-Acting Insulins with Hospitalized Heart Failure in the Sentinel Distributed Database (SDD) between August 1, 2009 and July 31, 2014, (Replication) by Analysis Type
<u>Table 7</u>	Effect Estimates for New Users of Sitagliptin vs New Users of Long-Acting Insulins with Hospitalized Heart Failure in the Sentinel Distributed Database (SDD) between August 1, 2009 and July 31, 2014, (Replication) by Analysis Type and Prior Cardiovascular Disease Status
<u>Table 8</u>	Effect Estimates for New Users of Sitagliptin vs New Users of Long-Acting Insulins with Hospitalized Heart Failure in the Sentinel Distributed Database (SDD) between August 1, 2009 and July 31, 2014, (Replication) by Analysis Type and Sex

cder_mpl2r_wp008 Page 5 of 223



	Sentinel)
	Table of Contents
<u>Table 9</u>	Effect Estimates for New Users of Sitagliptin vs New Users of Long-Acting Insulins with Hospitalized Heart Failure in the Sentinel Distributed Database (SDD) between August 1, 2009 and July 31, 2014, (Replication) by Analysis Type and Age Group
Table 10	Effect Estimates for New Users of Sitagliptin vs New Users of Second-Generation Sulfonylureas with Hospitalized Heart Failure in the Sentinel Distributed Database (SDD) between August 1, 2009 and July 31, 2014, (Replication) by Analysis Type
Table 11	Effect Estimates for New Users of Sitagliptin vs New Users of Second-Generation Sulfonylureas with Hospitalized Heart Failure in the Sentinel Distributed Database (SDD) between August 1, 2009 and July 31, 2014, (Replication) by Analysis Type and Prior Cardiovascular Disease Status
<u>Table 12</u>	Effect Estimates for New Users of Sitagliptin vs New Users of Second-Generation Sulfonylureas with Hospitalized Heart Failure in the Sentinel Distributed Database (SDD) between August 1, 2009 and July 31, 2014, (Replication) by Analysis Type and Sex
Table 13	Effect Estimates for New Users of Sitagliptin vs New Users of Second-Generation Sulfonylureas with Hospitalized Heart Failure in the Sentinel Distributed Database (SDD) between August 1, 2009 and July 31, 2014, (Replication) by Analysis Type and Age Group
Figure 1a	Propensity Score Distributions for New Users of Sitagliptin and Pioglitazone with Hospitalized Heart Failure in the Sentinel Distributed Database (SDD) between August 1, 2009 and July 31, 2014, (Replication), Unmatched, Aggregated
Figure 1b	Propensity Score Distributions for New Users of Sitagliptin and Pioglitazone with Hospitalized Heart Failure in the Sentinel Distributed Database (SDD) between August 1, 2009 and July 31, 2014, (Replication), Matched, Aggregated
Figure 2a	Propensity Score Distributions for New Users of Sitagliptin and Long-Acting Insulins with Hospitalized Heart Failure in the Sentinel Distributed Database (SDD) between August 1, 2009 and July 31, 2014, (Replication), Unmatched, Aggregated
Figure 2b	Propensity Score Distributions for New Users of Sitagliptin and Long-Acting Insulins with Hospitalized Heart Failure in the Sentinel Distributed Database (SDD) between August 1, 2009 and July 31, 2014, (Replication), Matched, Aggregated
Figure 3a	Propensity Score Distributions for New Users of Sitagliptin and Second-Generation Sulfonylureas with Acute Myocardial Infarction in the Sentinel Distributed Database (SDD) between August 1, 2009 and July 31, 2014, (Replication), Unmatched, Aggregated
Figure 3b	Propensity Score Distributions for New Users of Sitagliptin and Second-Generation Sulfonylureas with Hospitalized Heart Failure in the Sentinel Distributed Database (SDD) between August 1, 2009 and July 31, 2014, (Replication), Matched, Aggregated
Figure 4	Kaplan Meier Survival Curves for Hospitalized Heart Failure, Among New Users of Sitagliptin vs Pioglitazone in the Sentinel Distributed Database (SDD) between August 1, 2009 and July 31, 2014, (Replication), Unconditional Matched Cohort

cder_mpl2r_wp008 Page 6 of 223

(Replication), Unconditional Matched Cohort

Figure 5

Kaplan Meier Survival Curves for Hospitalized Heart Failure, Among New Users of Sitagliptin vs Long-

Acting Insulins in the Sentinel Distributed Database (SDD) between August 1, 2009 and July 31, 2014,



	Table of Contents
<u>Figure 6</u>	Kaplan Meier Survival Curves for Hospitalized Heart Failure, Among New Users of Sitagliptin vs Second-Generation Sulfonylureas in the Sentinel Distributed Database (SDD) between August 1, 2009 and July 31, 2014, (Replication), Unconditional Matched Cohort
Appendix A	Dates of Available Data for Each Data Partner (DP) as of Request End Date (July 31, 2014)
Appendix B	List of Generic Names of Medical Products Used to Define Exposure and Incidence Criteria in this Report
Appendix C	List of International Classification of Diseases, Ninth Revision, Clinical Modification (ICD-9-CM) Diagnosis Codes Used to Define Inclusion and Exclusion Criteria in this Report
Appendix D	List of Generic Names of Medical Products Used to Define Inclusion and Exclusion Criteria in this Report
Appendix E	List of International Classification of Diseases, Ninth Revision, Clinical Modification (ICD-9-CM) Diagnosis Codes Used to Define Outcome and Outcome Incidence Criteria in this Report
Appendix F	List of International Classification of Diseases, Ninth Revision, Clinical Modification (ICD-9-CM), Current Procedural Terminology, Fourth Edition (CPT-4, Category I-III), and Healthcare Common Procedure Coding System (HCPCS) Diagnosis and Procedure Codes Used to Define Covariates and Subgroup Criteria in this Report
Appendix G	List of Generic Names of Medical Products Used to Define Covariates in this Report
Appendix H.1	Specifications for Parameters in this Request, Comparison 1; Saxagliptin vs Sitagliptin, Comparison 2; Saxagliptin vs Pioglitazone
Appendix H.2	Specifications for Parameters in this Request, Comparison 3; Saxagliptin vs Long-acting insulins, Comparison 4; Saxagliptin vs Second-generation sulfonylureas
Appendix H.3	Specifications for Parameters in this Request, Comparison 5; Sitagliptin vs Pioglitazone, Comparison 6; Sitagliptin vs Long-acting insulins
Appendix H.4	Specifications for Parameters in this Request, Comparison 7; Sitagliptin vs Second-generation sulfonylureas
Appendix H.5	Specifications for Parameters in this Request, Comparison 8; Saxagliptin vs Sitagliptin, Comparison 9; Saxagliptin vs Pioglitazone
Appendix H.6	Specifications for Parameters in this Request, Comparison 10; Saxagliptin vs Long-acting insulins, Comparison 11; Saxagliptin vs Second-generation sulfonylureas
Appendix H.7	Specifications for Parameters in this Request, Comparison 12; Sitagliptin vs Pioglitazone, Comparison 13; Sitagliptin vs Long-acting insulins
Appendix H.8	Specifications for Parameters in this Request, Comparison 14; Sitagliptin vs Second-generation sulfonylureas
<u>Appendix I</u>	List and Definition of Covariates Appearing in Table 1, Propensity Score Model (PSM), or Subgroup Definition in All Comparisons, All Analyses and Outcomes

cder_mpl2r_wp008 Page 7 of 223



Glossary of Terms for Analyses Using Cohort Identification and Descriptive Analysis (CIDA) Tool*

Amount Supplied - number of units (pills, tablets, vials) dispensed. Net amount per NDC per dispensing.

Blackout Period - number of days at the beginning of a treatment episode that events are to be ignored. If an event occurs during the blackout period, the episode is excluded.

Care Setting - type of medical encounter or facility where the exposure, event, or condition code was recorded. Possible care settings include: Inpatient Hospital Stay (IP), Non-Acute Institutional Stay (IS), Emergency Department (ED), Ambulatory Visit (AV), and Other Ambulatory Visit (OA). For laboratory results, possible care settings include: Emergency Department (E), Home (H), Inpatient (I), Outpatient (O), or Unknown or Missing (U). The Care Setting, along with the Principal Diagnosis Indicator (PDX), forms the Care Setting/PDX parameter.

Ambulatory Visit (AV) - includes visits at outpatient clinics, same-day surgeries, urgent care visits, and other same-day ambulatory hospital encounters, but excludes emergency department encounters.

Emergency Department (ED) - includes ED encounters that become inpatient stays (in which case inpatient stays would be a separate encounter). Excludes urgent care visits.

Inpatient Hospital Stay (IP) - includes all inpatient stays, same-day hospital discharges, hospital transfers, and acute hospital care where the discharge is after the admission date.

Non-Acute Institutional Stay (IS) - includes hospice, skilled nursing facility (SNF), rehab center, nursing home, residential, overnight non-hospital dialysis and other non-hospital stays.

Other Ambulatory Visit (OA) - includes other non overnight AV encounters such as hospice visits, home health visits, skilled nursing facility visits, other non-hospital visits, as well as telemedicine, telephone and email consultations.

Charlson/Elixhauser Combined Comorbidity Score - calculated based on comorbidities observed during a requester-defined window around the exposure episode start date (e.g., in the 183 days prior to index).

Cohort Definition (drug/exposure) - indicates how the cohort will be defined: 01: Cohort includes only the first valid treatment episode during the query period; 02: Cohort includes all valid treatment episodes during the query period; 03: Cohort includes all valid treatment episodes during the query period until an event occurs.

Days Supplied - number of days supplied for all dispensings in qualifying treatment episodes.

Eligible Members - number of members eligible for an incident treatment episode (defined by the drug/exposure and event washout periods) with drug and medical coverage during the query period.

Enrollment Gap - number of days allowed between two consecutive enrollment periods without breaking a "continuously enrolled" sequence.

Episodes - treatment episodes; length of episode is determined by days supplied in one dispensing or consecutive dispensings bridged by the episode gap.

Episode Gap - number of days allowed between two (or more) consecutive exposures (dispensings/procedures) to be considered the same treatment episode.

Event Deduplication - specifies how events are counted by the Modular Program (MP) algorithm: 0: Counts all occurrences of a health outcome of interest (HOI) during an exposure episode; 1: de-duplicates occurrences of the same HOI code and code type on the same day; 2: de-duplicates occurrences of the same HOI group on the same day (e.g., de-duplicates at the group level).

Exposure Episode Length - number of days after exposure initiation that is considered "exposed time."

Exposure Extension Period - number of days post treatment period in which the outcomes/events are counted for a treatment episode. Extensions are added after any episode gaps have been bridged.

Lookback Period - number of days wherein a member is required to have evidence of pre-existing condition (diagnosis/procedure/drug dispensing).

Maximum Episode Duration - truncates exposure episodes after a requester-specified number of exposed days. Applied after any gaps are bridged and extension days added to the length of the exposure episode.

Member-Years - sum of all days of enrollment with medical and drug coverage in the query period preceded by an exposure washout period all divided by 365.25.

cder mpl2r wp008 Page 8 of 223



Minimum Days Supplied - specifies a minimum number of days in length of the days supplied for the episode to be considered.

Minimum Episode Duration - specifies a minimum number of days in length of the episode for it to be considered. Applied after any gaps are bridged and extension days added to the length of the exposure episode.

Monitoring Period - used to define time periods of interest for both sequential analysis and simple cohort characterization requests.

Principal Diagnosis (PDX) - diagnosis or condition established to be chiefly responsible for admission of the patient to the hospital. 'P' = principal diagnosis, 'S' = secondary diagnosis, 'X' = unspecified diagnosis, '.' = blank. Along with the Care Setting values, forms the Caresetting/PDX parameter.

Query Period - period in which the modular program looks for exposures and outcomes of interest.

Treatment Episode Truncation Indicator - indicates whether the exposure episode will be truncated at the occurrence of a requester-specified code.

Washout Period (drug/exposure) - number of days a user is required to have no evidence of prior exposure (drug dispensing/procedure) and continuous drug and medical coverage prior to an incident treatment episode.

Washout Period (event/outcome) - number of days a user is required to have no evidence of a prior event (procedure/diagnosis) and continuous drug and medical coverage prior to an incident treatment episode.

Years at Risk - number of days supplied plus any episode gaps and exposure extension periods all divided by 365.25.

cder mpl2r wp008 Page 9 of 223

^{*}all terms may not be used in this report



Glossary of Terms for Analyses Using Propensity Score Analysis (PSA) Tool*

Covariate - requester defined binary variable to include in the propensity score estimation model (e.g., diabetes, heart failure, etc.) during requester-defined lookback period. Requester may also choose to add any of the following categorical, continuous, or count metrics to the propensity score estimation model:

- 1. Age (continuous)
- 2. Sex
- 3. Time period (i.e., monitoring period for sequential analyses)
- 4. Year of exposure
- 5. Comorbidity score
- 6. Medical utilization number of inpatient stays
- 7. Medical utilization number of institutional stays
- 8. Medical utilization number of emergency department visits
- 9. Medical utilization number of outpatient visits
- 10. Health care utilization number of other ambulatory encounters (e.g., telemedicine, email consults)
- 11. Drug utilization number of dispensings
- 12. Drug utilization number of unique generics dispensed
- 13. Drug Utilization number of unique drug classes dispensed

Covariate Evaluation Window - specified number of days relative to index date to evaluate the occurrence of covariates of interest. Note: members are required to have continuous enrollment during the covariate evaluation window, regardless of the value included in the "Continuous enrollment before exposure" field.

Individual Level Data Return - program may return individual-level, de-identified datasets to the Sentinel Operations Center (SOC). While the datasets contain a single row per patient for each specified analysis, patient identifiers such as a patient ID are not included in the output. Individual-level datasets are returned to the SOC, aggregated, and used to calculate effect estimates via Cox (proportional hazards) regression.

Mahalanobis Distance - provides a measure of balance across all variables while accounting for their correlation.

Matching Caliper - maximum allowed difference in propensity scores between treatment and control patients. Requester may select any caliper (e.g., 0.01, 0.025, and 0.05).

Matching Ratio - patients in exposed and comparator groups are nearest neighbor matched by a 1:1 or 1:n (up to 10) matching ratio.

Matched Conditional and Unconditional Analysis - in a conditional matched analysis, a Cox model, stratified by Data Partner site and matched set, is run on the matched population. This can be done for both the both 1:1 and 1:n matched cohorts. In an unconditional analysis, a Cox model, stratified by Data Partner site only, is run on the matched population. This can be done for the 1:1 matched cohort only.

Propensity Score Stratification - option to stratify propensity scores based on requester-defined percentiles in the unmatched population. In a stratified analysis, a Cox model, stratified by Data Partner site, is run on the stratified population. Note that all patients identified in exposure and comparator cohorts are used in the analysis.

PSM Tool - performs effect estimation by comparing exposure propensity-score matched parallel new user cohorts. Propensity score estimation and matching are conducted within each Sentinel Data Partner site via distributed programming code; data are returned to the SOC, aggregated, and used to calculate effect estimates.

Risk-set Level Data Return - alternative to the patient-level data return approach. In this approach, the PSM tool will produce de-identified, risk-set level datasets instead of or in addition to individual-level output. Whereas each observation in the patient-level datasets represents one patient in the cohort, each observation in the risk set dataset represents one event. Risk sets are created at the Data Partner site, returned to the SOC, aggregated, and used to calculate effect estimates via case-centered logistic regression.

Subgroup Analysis - may be conducted using any requester-defined covariates. Subgroup analyses may be performed in the unmatched and the matched population.

cder_mpl2r_wp008 Page 10 of 223



Glossary of Terms for Analyses Using Propensity Score Analysis (PSA) Tool*

Zero Cell Correction - indicator for whether to screen variables with a zero correction added to each cell in the confounder/outcome 2x2 table. Recommended when the number of exposed outcomes is fewer than 150.

*all terms may not be used in this report

cder_mpl2r_wp008 Page 11 of 223



Table 1a. Baseline Characteristics of Sitagliptin vs Pioglitazone with Hospitalized Heart Failure in the Sentinel Distributed Database (SDD) between August 1, 2009 and July 31, 2014, (Replication) (Unmatched, Aggregated), Ratio: 1:1, Caliper:0.01

		Medical	Covariate Balance			
	Sita	gliptin	Piogli	itazone		
Characteristic	Number	Percent	Number	Percent	Absolute Difference	Standardized Difference
Patients	198,162	100.0%	192,595	100.0%	-	-
		Standard		Standard		
Demographics	Mean	Deviation	Mean	Deviation		
Mean age (years)	57.9	11.6	58.3	11.7	-0.392	-0.034
Age (years)	Number	Percent	Number	Percent		
18-29	2,013	1.0%	2,256	1.2%	-0.156	-0.015
30-44	26,252	13.2%	24,822	12.9%	0.360	0.011
45-54	52,775	26.6%	49,203	25.5%	1.085	0.025
55-64	64,409	32.5%	60,458	31.4%	1.112	0.024
65-74	35,088	17.7%	37,399	19.4%	-1.712	-0.044
75-84	14,641	7.4%	15,701	8.2%	-0.764	-0.029
85+	2,984	1.5%	2,756	1.4%	0.075	0.006
Sex						
Female	92,660	46.8%	83,030	43.1%	3.649	0.073
Male	105,502	53.2%	109,565	56.9%	-3.649	-0.073
Year						
2006	82	0.0%	2,641	1.4%	-1.330	-0.159
2007	17,785	9.0%	32,698	17.0%	-8.003	-0.240
2008	18,475	9.3%	24,621	12.8%	-3.461	-0.111
2009	35,010	17.7%	44,883	23.3%	-5.637	-0.140
2010	30,828	15.6%	44,350	23.0%	-7.471	-0.190
2011	36,087	18.2%	25,016	13.0%	5.222	0.144
2012	34,644	17.5%	9,505	4.9%	12.547	0.406
2013	25,233	13.0%	8,751	4.8%	8.275	0.294
2014	18	1.3%	130	0.6%	0.744	0.078
Recorded history of:						
Prior combined comorbidity raw score	-	-	-	-	-	-
Acute myocardial infarction prior to 60 days	1,317	0.7%	1,072	0.6%	0.108	0.014
before index date (broad)						
Acute myocardial infarction prior to 60 days	545	0.3%	440	0.2%	0.047	0.009
before index date (narrow)						
Acute myocardial infarction (broad)	1,652	0.8%	1,300	0.7%	0.159	0.018
Hospitalized heart failure prior to 60 days before index date	-	0.0%	-	0.0%	0.000	-
Other ischemic heart disease	31,377	15.8%	26,614	13.8%	2.015	0.057
Congestive heart failure	-	0.0%	<i>,</i> -	0.0%	0.000	-
Other heart disease	38,714	19.5%	31,424	16.3%	3.220	0.084
Stroke (broad)	10,607	5.4%	8,891	4.6%	0.736	0.034
Stroke (narrow)	827	0.4%	764	0.4%	0.021	0.003
/			. • .			

cder_mpl2r_wp008 Page 12 of 223



Table 1a. Baseline Characteristics of Sitagliptin vs Pioglitazone with Hospitalized Heart Failure in the Sentinel Distributed Database (SDD) between August 1, 2009 and July 31, 2014, (Replication) (Unmatched, Aggregated), Ratio: 1:1, Caliper:0.01

		Medical	Covariate Balance					
	Sita	gliptin	Piogli	tazone				
					Absolute	Standardized		
Characteristic	Number	Percent	Number	Percent	Difference	Difference		
Peripheral arterial disease	7,776	3.9%	7,174	3.7%	0.199	0.010		
All coronary revascularization procedures	8,945	4.5%	7,444	3.9%	0.649	0.032		
Coronary artery bypass graft	4,070	2.1%	3,408	1.8%	0.284	0.021		
Percutaneous coronary intervention	6,079	3.1%	4,968	2.6%	0.488	0.029		
All carotid revascularization procedures	264	0.1%	272	0.1%	-0.008	-0.002		
Carotid endarterectomy, etc.	263	0.1%	271	0.1%	-0.008	-0.002		
Carotid bypass	1	0.0%	1	0.0%	0.000	0.000		
All lower extremity revascularization	771	0.4%	776	0.4%	-0.014	-0.002		
Lower extremity endarterectomy, etc.	418	0.2%	382	0.2%	0.013	0.003		
Lower extremity bypass	146	0.1%	133	0.1%	0.005	0.002		
Lower extremity amputation	327	0.2%	371	0.2%	-0.028	-0.007		
All Prior Cardiovascular Disease Covariates	59,662	30.1%	51,240	26.6%	3.503	0.078		
Asthma	12,874	6.5%	11,637	6.0%	0.454	0.019		
Cancer (excluding non-melanoma skin cancer)	12,869	6.5%	11,002	5.7%	0.782	0.033		
Chronic kidney disease (excluding end stage renal disease)	9,054	4.6%	10,480	5.4%	-0.872	-0.040		
Chronic obstructive pulmonary disease	10,597	5.3%	10,058	5.2%	0.125	0.006		
Dementia	3,105	1.6%	2,807	1.5%	0.109	0.009		
Depression	18,109	9.1%	16,507	8.6%	0.568	0.020		
End stage renal disease (ESRD)	1,004	0.5%	1,104	0.6%	-0.067	-0.009		
Fracture	5,287	2.7%	5,217	2.7%	-0.041	-0.003		
Human immunodeficiency virus (HIV) / acquired immunodeficiency syndrome (AIDS)	363	0.2%	439	0.2%	-0.045	-0.010		
Hyperlipidemia or lipid disorder	142,910	72.1%	134,116	69.6%	2.481	0.055		
Hypertension	145,742	73.5%	138,382	71.9%	1.696	0.038		
Hypoglycemia	7,185	3.6%	7,932	4.1%	-0.493	-0.026		
Obesity (or weight gain)	33,097	16.7%	30,733	16.0%	0.745	0.020		
Osteoporosis	8,304	4.2%	6,895	3.6%	0.610	0.032		
Peripheral neuropathy	26,712	13.5%	26,554	13.8%	-0.308	-0.009		
Tobacco use	12,456	6.3%	12,765	6.6%	-0.342	-0.014		
All comorbidity covariates	181,251	91.5%	172,648	89.6%	1.823	0.062		
History of use:	,		,					
Alpha-glucosidase inhibitors (B)	1,094	0.6%	973	0.5%	0.047	0.006		
Biguanides (B)	141,418	71.4%	132,994	69.1%	2.311	0.051		
Other dipeptidyl peptidase-4 (DPP-4) inhibitors (B)	430	0.2%	392	0.2%	0.013	0.003		
Meglitinides (B)	4,162	2.1%	3,027	1.6%	0.529	0.039		
Saxagliptin (B)	2,963	1.5%	2,361	1.2%	0.269	0.023		
Sitagliptin (B)	-,505	0.0%	-,501	0.0%	0.000	-		
SiraPubrili (D)		0.070		0.070	0.000			

cder_mpl2r_wp008 Page 13 of 223



Table 1a. Baseline Characteristics of Sitagliptin vs Pioglitazone with Hospitalized Heart Failure in the Sentinel Distributed Database (SDD) between August 1, 2009 and July 31, 2014, (Replication) (Unmatched, Aggregated), Ratio: 1:1, Caliper:0.01

	Medical Product			Covariate Balance			
	Sitagliptin Pioglitazone			tazone	1 1		
			_		Absolute	Standardized	
Characteristic	Number	Percent	Number	Percent	Difference	Difference	
Pioglitazone (B)	-	0.0%	-	0.0%	0.000	-	
First-generation sulfonylureas (B)	92	0.0%	3,533	1.8%	-1.788	-0.186	
Second-generation sulfonylureas (B)	84,930	42.9%	93,980	48.8%	-5.938	-0.119	
Long-acting insulins (B)	22,100	11.2%	23,454	12.2%	-1.025	-0.032	
Short-acting insulins (B)	8,355	4.2%	9,243	4.8%	-0.583	-0.028	
Other thiazolidinediones (B)	17,664	8.9%	34,616	18.0%	-9.060	-0.268	
Other anti-diabetics (B)	9,802	4.9%	9,117	4.7%	0.213	0.010	
All anti-diabetics (B)	167,131	84.3%	164,583	85.5%	-1.115	-0.031	
Angiotensin-converting enzyme inhibitors (B)	88,407	44.6%	93,627	48.6%	-4.000	-0.080	
Alpha blockers (B)	4,124	2.1%	5,268	2.7%	-0.654	-0.043	
Angiotensin receptor blockers (B)	47,507	24.0%	39,551	20.5%	3.438	0.083	
Beta blockers (B)	53,459	27.0%	51,785	26.9%	0.089	0.002	
Calcium channel blockers (B)	43,034	21.7%	40,412	21.0%	0.734	0.018	
Direct vasodilators (B)	1,545	0.8%	1,475	0.8%	0.014	0.002	
Loop diuretics (B)	16,345	8.2%	14,185	7.4%	0.883	0.033	
Aldosterone receptor agonists (ARAs) (B)	3,353	1.7%	2,281	1.2%	0.508	0.043	
Non-ARA potassium sparing diuretics (B)	7,095	3.6%	6,866	3.6%	0.015	0.001	
Thiazide diuretics (B)	63,055	31.8%	61,624	32.0%	-0.177	-0.004	
Renin inhibitors (B)	1,425	0.7%	915	0.5%	0.244	0.032	
Central alpha-2 receptor agonists (B)	4,279	2.2%	4,325	2.2%	-0.086	-0.006	
Reserpine and derivatives (B)	193	0.1%	101	0.1%	0.045	0.016	
All anti-hypertensive agents (B)	148,584	75.0%	145,013	75.3%	-0.313	-0.007	
Lipid lowering agents (B)	126,013	63.6%	125,432	65.1%	-1.536	-0.032	
Alpha-glucosidase inhibitors (C)	623	0.3%	583	0.3%	0.012	0.002	
Biguanides (C)	137,024	69.1%	119,017	61.8%	7.351	0.155	
Other DPP-4 inhibitors (C)	148	0.1%	468	0.2%	-0.168	-0.042	
Meglitinides (C)	2,485	1.3%	1,979	1.0%	0.226	0.021	
Saxagliptin (C)	954	0.5%	1,891	1.0%	-0.500	-0.059	
Sitagliptin (C)	198,162	100.0%	-	0.0%	100.000	_	
Pioglitazone (C)	-	0.0%	192,595	100.0%	-100.000	-	
First-generation sulfonylureas (C)	50	0.0%	2,215	1.2%	-1.125	-0.148	
Second-generation sulfonylureas (C)	64,357	32.5%	78,816	40.9%	-8.446	-0.176	
Long-acting insulins (C)	15,020	7.6%	16,479	8.6%	-0.977	-0.036	
Short-acting insulins (C)	4,176	2.1%	5,150	2.7%	-0.567	-0.037	
Other thiazolidinediones (C)	8,198	4.1%	14,572	7.6%	-3.429	-0.146	
Other anti-diabetics (C)	2,899	1.5%	5,677	2.9%	-1.485	-0.101	
All anti-diabetics (C)	198,162	100.0%	192,595	100.0%	0.000	-	
Angiotensin-converting enzyme inhibitors (C)	71,078	35.9%	78,630	40.8%	-4.958	-0.102	
Alpha blockers (C)	2,983	1.5%	4,037	2.1%	-0.591	-0.102	

cder_mpl2r_wp008 Page 14 of 223



Table 1a. Baseline Characteristics of Sitagliptin vs Pioglitazone with Hospitalized Heart Failure in the Sentinel Distributed Database (SDD) between August 1, 2009 and July 31, 2014, (Replication) (Unmatched, Aggregated), Ratio: 1:1, Caliper:0.01

		Medical	Covariate Balance			
	Sita	gliptin	Piogli	tazone		Standardized Difference
Characteristic	Number	Percent	Number	Percent	Absolute Difference	
Angiotensin receptor blockers (C)	40,205	20.3%	33,360	17.3%	2.968	0.076
Beta blockers (C)	43,209	21.8%	42,517	22.1%	-0.271	-0.007
Calcium channel blockers (C)	35,832	18.1%	34,660	18.0%	0.086	0.002
Direct vasodilators (C)	1,097	0.6%	1,083	0.6%	-0.009	-0.001
Loop diuretics (C)	10,206	5.2%	9,047	4.7%	0.453	0.021
Aldosterone receptor agonists (ARAs) (C)	2,310	1.2%	1,636	0.8%	0.316	0.032
Non-ARA potassium sparing diuretics (C)	4,737	2.4%	4,823	2.5%	-0.114	-0.007
Thiazide diuretics (C)	49,261	24.9%	49,273	25.6%	-0.725	-0.017
Renin inhibitors (C)	1,012	0.5%	671	0.3%	0.162	0.025
Central alpha-2 receptor agonists (C)	2,809	1.4%	3,031	1.6%	-0.156	-0.013
Reserpine and derivatives (C)	103	0.1%	55	0.0%	0.023	0.012
All anti-hypertensive agents (C)	132,723	67.0%	132,288	68.7%	-1.710	-0.037
Lipid lowering agents (C)	106,746	53.9%	108,857	56.5%	-2.653	-0.053
Health Service Utilization Intensity:						
Non-acute institutional stay (IS visit) during	5,449	2.7%	5,208	2.7%	0.046	0.003
prior year						
Any inpatient hospital encounter (IP visit)	6,594	3.3%	5,934	3.1%	0.247	0.014
within prior 30 day						
Any inpatient hospital encounter (IP visit) 31-	18,917	9.5%	17,217	8.9%	0.607	0.021
365 days prior to index date						
Any emergency room encounter (ED visit) within prior 30 days	7,655	3.9%	7,911	4.1%	-0.245	-0.013
Any emergency room encounter (ED visit) 31-365 days prior to index date	35,800	18.1%	34,240	17.8%	0.288	0.008
		Standard		Standard		
	Mean	Deviation	Mean	Deviation		
Mean number of ambulatory encounters (AV)	14.0	13.3	12.5	12.4	1.527	0.119
Mean number of emergency room encounters (ED)	0.3	0.9	0.3	1.0	-0.007	-0.008
Mean number of inpatient hospital encounters (IP)	0.2	0.5	0.1	0.5	0.007	0.014
Mean number of non-acute institutional encounters (IS)	0.0	0.4	0.0	0.5	0.001	0.001
Mean number of other ambulatory encounters (OA)	2.9	5.3	3.1	5.2	-0.269	-0.051
Mean number of unique drug classes	7.9	4.7	7.5	4.5	0.366	0.079
Mean number of generics	8.9	5.5	8.7	5.3	0.281	0.052
Mean number of filled prescriptions	35.9	28.1	34.3	27.0	1.690	0.061

cder_mpl2r_wp008 Page 15 of 223



Table 1b. Baseline Characteristics of Sitagliptin vs Pioglitazone with Hospitalized Heart Failure in the Sentinel Distributed Database (SDD) between August 1, 2009 and July 31, 2014, (Replication) (Matched, Aggregated), Ratio: 1:1, Caliper:0.01

			Covariate Balance			
	Sita	gliptin	Piogli	itazone		Standardized Difference
Characteristic	Number 126,432	Percent 63.9%	Number 126,432	Percent 66.0%	Absolute Difference	
Patients	120,432	Standard	120,432	Standard	-	-
Demographics	Mean	Deviation	Mean	Deviation		
Mean age (years)	57.4	11.5	57.4	11.7	-0.010	-0.001
Age (years)	Number	Percent	Number	Percent		
18-29	1,338	1.1%	1,579	1.2%	-0.191	-0.018
30-44	17,426	13.8%	17,503	13.8%	-0.061	-0.002
45-54	34,796	27.5%	34,330	27.2%	0.369	0.008
55-64	41,902	33.1%	41,043	32.5%	0.679	0.014
65-74	20,681	16.4%	21,538	17.0%	-0.678	-0.018
75-84	8,492	6.7%	8,841	7.0%	-0.276	-0.011
85+	1,797	1.4%	1,598	1.3%	0.157	0.014
Sex						
Female	55,097	43.6%	55,015	43.5%	0.065	0.001
Male	71,335	56.4%	71,417	56.5%	-0.065	-0.001
Year						
2006	82	0.1%	93	0.1%	-0.009	-0.003
2007	16,825	13.3%	17,024	13.5%	-0.157	-0.005
2008	14,645	11.6%	14,540	11.5%	0.083	0.003
2009	30,040	23.8%	29,546	23.4%	0.391	0.009
2010	27,228	21.5%	26,806	21.2%	0.334	0.008
2011	20,889	16.5%	20,815	16.5%	0.059	0.002
2012	8,489	6.7%	9,061	7.2%	-0.452	-0.018
2013	8,219	6.7%	8,527	6.9%	-0.250	-0.010
2014	15	1.3%	20	1.7%	-0.417	-0.035
Recorded history of:						
Prior combined comorbidity raw score	-	-	-	-	-	-
Acute myocardial infarction prior to 60 days before index date (broad)	724	0.6%	748	0.6%	-0.019	-0.002
Acute myocardial infarction prior to 60 days before index date (narrow)	297	0.2%	305	0.2%	-0.006	-0.001
Acute myocardial infarction (broad)	913	0.7%	914	0.7%	-0.001	0.000
Hospitalized heart failure prior to 60 days before index date	-	0.0%	-	0.0%	0.000	-
Other ischemic heart disease	18,303	14.5%	18,233	14.4%	0.055	0.002
Congestive heart failure	-,	0.0%	-,	0.0%	0.000	- -
Other heart disease	22,373	17.7%	22,464	17.8%	-0.072	-0.002
Stroke (broad)	6,151	4.9%	6,139	4.9%	0.009	0.000
Stroke (narrow)	489	0.4%	466	0.4%	0.018	0.003

cder_mpl2r_wp008 Page 16 of 223



Table 1b. Baseline Characteristics of Sitagliptin vs Pioglitazone with Hospitalized Heart Failure in the Sentinel Distributed Database (SDD) between August 1, 2009 and July 31, 2014, (Replication) (Matched, Aggregated), Ratio: 1:1, Caliper:0.01

		Medical	Covariate Balance			
	Sita	gliptin				
			_	tazone	Absolute	Standardized
Characteristic	Number	Percent	Number	Percent	Difference	Difference
Peripheral arterial disease	4,522	3.6%	4,556	3.6%	-0.027	-0.001
All coronary revascularization procedures	5,065	4.0%	5,042	4.0%	0.018	0.001
Coronary artery bypass graft	2,354	1.9%	2,228	1.8%	0.100	0.007
Percutaneous coronary intervention	3,420	2.7%	3,460	2.7%	-0.032	-0.002
All carotid revascularization procedures	169	0.1%	167	0.1%	0.002	0.000
Carotid endarterectomy, etc.	168	0.1%	166	0.1%	0.002	0.000
Carotid bypass	1	0.0%	1	0.0%	0.000	0.000
All lower extremity revascularization	474	0.4%	486	0.4%	-0.009	-0.002
Lower extremity endarterectomy, etc.	249	0.2%	246	0.2%	0.002	0.001
Lower extremity bypass	94	0.1%	82	0.1%	0.009	0.004
Lower extremity amputation	203	0.2%	229	0.2%	-0.021	-0.005
All Prior Cardiovascular Disease Covariates	35,281	27.9%	35,183	27.8%	0.078	0.002
Asthma	7,425	5.9%	7,420	5.9%	0.004	0.000
Cancer (excluding non-melanoma skin cancer)	7,530	6.0%	7,473	5.9%	0.045	0.002
Chronic kidney disease (excluding end stage renal disease)	5,433	4.3%	5,405	4.3%	0.022	0.001
Chronic obstructive pulmonary disease	6,300	5.0%	6,314	5.0%	-0.011	-0.001
Dementia	1,686	1.3%	1,708	1.4%	-0.017	-0.002
Depression	10,547	8.3%	10,586	8.4%	-0.031	-0.001
End stage renal disease (ESRD)	660	0.5%	655	0.5%	0.004	0.001
Fracture	3,408	2.7%	3,387	2.7%	0.017	0.001
Human immunodeficiency virus (HIV) / acquired immunodeficiency syndrome (AIDS)	257	0.2%	273	0.2%	-0.013	-0.003
Hyperlipidemia or lipid disorder	89,083	70.5%	88,995	70.4%	0.070	0.002
Hypertension	90,769	71.8%	90,713	71.7%	0.044	0.001
Hypoglycemia	4,376	3.5%	4,365	3.5%	0.009	0.000
Obesity (or weight gain)	18,731	14.8%	18,613	14.7%	0.093	0.003
Osteoporosis	4,765	3.8%	4,784	3.8%	-0.015	-0.001
Peripheral neuropathy	15,833	12.5%	15,951	12.6%	-0.093	-0.003
Tobacco use	7,521	5.9%	7,606	6.0%	-0.067	-0.003
All comorbidity covariates	114,285	90.4%	113,952	90.1%	0.263	0.009
History of use:	,		,			
Alpha-glucosidase inhibitors (B)	806	0.6%	575	0.5%	0.183	0.025
Biguanides (B)	87,162	68.9%	87,236	69.0%	-0.059	-0.001
Other dipeptidyl peptidase-4 (DPP-4) inhibitors (B)	151	0.1%	390	0.3%	-0.189	-0.041
Meglitinides (B)	3,256	2.6%	2,013	1.6%	0.983	0.069
Saxagliptin (B)	1,398	1.1%	2,137	1.7%	-0.585	-0.050
Sitagliptin (B)	-	0.0%	-,,	0.0%	0.000	-
Sicobilden (D)		0.070		0.070	5.000	

cder_mpl2r_wp008 Page 17 of 223



Table 1b. Baseline Characteristics of Sitagliptin vs Pioglitazone with Hospitalized Heart Failure in the Sentinel Distributed Database (SDD) between August 1, 2009 and July 31, 2014, (Replication) (Matched, Aggregated), Ratio: 1:1, Caliper:0.01

	Medical Product			Covariate Balance		
	Sitagliptin P			tazone		
			_		Absolute	Standardized
Characteristic	Number	Percent	Number	Percent	Difference	Difference
Pioglitazone (B)	-	0.0%	-	0.0%	0.000	-
First-generation sulfonylureas (B)	73	0.1%	120	0.1%	-0.037	-0.013
Second-generation sulfonylureas (B)	55,112	43.6%	55,379	43.8%	-0.211	-0.004
Long-acting insulins (B)	14,702	11.6%	14,602	11.5%	0.079	0.002
Short-acting insulins (B)	5,768	4.6%	5,751	4.5%	0.013	0.001
Other thiazolidinediones (B)	17,318	13.7%	18,526	14.7%	-0.955	-0.027
Other anti-diabetics (B)	7,317	5.8%	6,753	5.3%	0.446	0.019
All anti-diabetics (B)	105,956	83.8%	105,290	83.3%	0.527	0.014
Angiotensin-converting enzyme inhibitors (B)	56,850	45.0%	56,896	45.0%	-0.036	-0.001
Alpha blockers (B)	2,621	2.1%	2,748	2.2%	-0.100	-0.007
Angiotensin receptor blockers (B)	27,863	22.0%	27,742	21.9%	0.096	0.002
Beta blockers (B)	31,992	25.3%	31,850	25.2%	0.112	0.003
Calcium channel blockers (B)	26,093	20.6%	25,994	20.6%	0.078	0.002
Direct vasodilators (B)	805	0.6%	843	0.7%	-0.030	-0.004
Loop diuretics (B)	9,812	7.8%	9,076	7.2%	0.582	0.022
Aldosterone receptor agonists (ARAs) (B)	1,946	1.5%	1,669	1.3%	0.219	0.018
Non-ARA potassium sparing diuretics (B)	4,485	3.5%	4,507	3.6%	-0.017	-0.001
Thiazide diuretics (B)	39,059	30.9%	39,150	31.0%	-0.072	-0.002
Renin inhibitors (B)	773	0.6%	744	0.6%	0.023	0.003
Central alpha-2 receptor agonists (B)	2,456	1.9%	2,598	2.1%	-0.112	-0.008
Reserpine and derivatives (B)	85	0.1%	82	0.1%	0.002	0.001
All anti-hypertensive agents (B)	92,845	73.4%	92,495	73.2%	0.277	0.006
Lipid lowering agents (B)	78,690	62.2%	78,713	62.3%	-0.018	0.000
Alpha-glucosidase inhibitors (C)	450	0.4%	323	0.3%	0.100	0.018
Biguanides (C)	81,341	64.3%	81,449	64.4%	-0.085	-0.002
Other DPP-4 inhibitors (C)	47	0.0%	464	0.4%	-0.330	-0.073
Meglitinides (C)	1,959	1.5%	1,342	1.1%	0.488	0.043
Saxagliptin (C)	447	0.4%	1,685	1.3%	-0.979	-0.107
Sitagliptin (C)	126,432	100.0%	-	0.0%	100.000	-
Pioglitazone (C)	-	0.0%	126,432	100.0%	-100.000	-
First-generation sulfonylureas (C)	37	0.0%	69	0.1%	-0.025	-0.012
Second-generation sulfonylureas (C)	43,826	34.7%	44,094	34.9%	-0.212	-0.004
Long-acting insulins (C)	10,238	8.1%	10,174	8.0%	0.051	0.002
Short-acting insulins (C)	3,019	2.4%	3,009	2.4%	0.008	0.001
Other thiazolidinediones (C)	7,973	6.3%	8,393	6.6%	-0.332	-0.014
Other anti-diabetics (C)	2,127	1.7%	4,283	3.4%	-1.705	-0.109
All anti-diabetics (C)	126,432	100.0%	126,432	100.0%	0.000	-
Angiotensin-converting enzyme inhibitors (C)	46,766	37.0%	46,779	37.0%	-0.010	0.000
Alpha blockers (C)	1,895	1.5%	2,063	1.6%	-0.010	-0.011

cder_mpl2r_wp008 Page 18 of 223



Table 1b. Baseline Characteristics of Sitagliptin vs Pioglitazone with Hospitalized Heart Failure in the Sentinel Distributed Database (SDD) between August 1, 2009 and July 31, 2014, (Replication) (Matched, Aggregated), Ratio: 1:1, Caliper:0.01

	Medical Product				Covariate Balance		
	Sita	ngliptin	Piogl	itazone		Standardized Difference	
Characteristic	Number	Percent	Number	Percent	Absolute Difference		
Angiotensin receptor blockers (C)	23,541	18.6%	23,445	18.5%	0.076	0.002	
Beta blockers (C)	25,724	20.3%	25,597	20.2%	0.100	0.002	
Calcium channel blockers (C)	22,010	17.4%	21,924	17.3%	0.068	0.002	
Direct vasodilators (C)	578	0.5%	582	0.5%	-0.003	0.000	
Loop diuretics (C)	6,188	4.9%	5,572	4.4%	0.487	0.023	
Aldosterone receptor agonists (ARAs) (C)	1,340	1.1%	1,176	0.9%	0.130	0.013	
Non-ARA potassium sparing diuretics (C)	3,016	2.4%	3,099	2.5%	-0.066	-0.004	
Thiazide diuretics (C)	30,672	24.3%	30,676	24.3%	-0.003	0.000	
Renin inhibitors (C)	617	0.5%	550	0.4%	0.053	0.008	
Central alpha-2 receptor agonists (C)	1,633	1.3%	1,743	1.4%	-0.087	-0.008	
Reserpine and derivatives (C)	52	0.0%	44	0.0%	0.006	0.003	
All anti-hypertensive agents (C)	83,249	65.8%	83,325	65.9%	-0.060	-0.001	
Lipid lowering agents (C)	67,687	53.5%	67,840	53.7%	-0.121	-0.002	
Health Service Utilization Intensity:							
Non-acute institutional stay (IS visit) during	2,588	2.0%	2,608	2.1%	-0.016	-0.001	
prior year							
Any inpatient hospital encounter (IP visit)	3,898	3.1%	3,885	3.1%	0.010	0.001	
within prior 30 day							
Any inpatient hospital encounter (IP visit) 31-365 days prior to index date	11,370	9.0%	11,442	9.0%	-0.057	-0.002	
Any emergency room encounter (ED visit) within prior 30 days	4,712	3.7%	4,707	3.7%	0.004	0.000	
Any emergency room encounter (ED visit) 31-365 days prior to index date	21,765	17.2%	21,814	17.3%	-0.039	-0.001	
, ,	Mean	Standard Deviation	Mean	Standard Deviation			
Maan number of ambulatory encounters (AV)	13.2	12.3	13.2	13.2	0.051	0.004	
Mean number of ambulatory encounters (AV) Mean number of emergency room encounters				-	-0.010		
(ED)	0.3	0.9	0.3	1.0	-0.010	-0.011	
Mean number of inpatient hospital encounters (IP)	0.1	0.5	0.1	0.5	-0.003	-0.006	
Mean number of non-acute institutional encounters (IS)	0.0	0.4	0.0	0.5	-0.002	-0.004	
Mean number of other ambulatory encounters (OA)	2.7	5.0	2.7	5.2	0.030	0.006	
Mean number of unique drug classes	7.5	4.5	7.4	4.6	0.032	0.007	
Mean number of generics	8.5	5.3	8.5	5.4	0.009	0.002	
Mean number of filled prescriptions	34.9	27.4	34.6	28.0	0.206	0.007	

cder_mpl2r_wp008 Page 19 of 223



Table 1c. Baseline Characteristics of Sitagliptin vs Long-Acting Insulins with Hospitalized Heart Failure in the Sentinel Distributed Database (SDD) between August 1, 2009 and July 31, 2014, (Replication) (Unmatched, Aggregated), Ratio: 1:1, Caliper:0.01

		Medica	Covariate Balance				
	Sita	Sitagliptin Long-Acting I					
Characteristic	Number	Percent	Number	Percent	Absolute Difference	Standardized Difference	
Patients	245,863	100.0%	313,803	100.0%	-	-	
Demographics	Mean	Standard Deviation	Mean	Standard Deviation			
Mean age (years)	59.0	11.7	58.9	13.0	0.150	0.012	
Age (years)	Number	Percent	Number	Percent	0.130	0.012	
18-29	1,947	0.8%	7,524	2.4%	-1.606	-0.128	
30-44	28,875	11.7%	41,586	13.3%	-1.508	-0.046	
45-54	62,036	25.2%	72,395	23.1%	2.162	0.051	
55-64	79,926	32.5%	89,366	28.5%	4.030	0.088	
65-74	46,490	18.9%	61,890	19.7%	-0.814	-0.021	
75-84	21,615	8.8%	32,201	10.3%	-1.470	-0.050	
85+	4,974	2.0%	8,841	2.8%	-0.794	-0.052	
Sex	.,5,	2.070	0,011	2.070	0.75	0.032	
Female	109,600	44.6%	142,178	45.3%	-0.730	-0.015	
Male	136,263	55.4%	171,625	54.7%	0.730	0.015	
Year	150,205	33.470	171,023	34.770	0.750	0.013	
2006	118	0.0%	2,750	0.9%	-0.828	-0.122	
2007	23,409	9.5%	27,900	8.9%	0.630	0.022	
2008	24,443	9.9%	30,743	9.8%	0.145	0.005	
2009	44,286	18.0%	55,010	17.5%	0.482	0.013	
2010	37,837	15.4%	50,047	15.9%	-0.559	-0.015	
2011	46,472	18.9%	51,579	16.4%	2.465	0.065	
2012	42,449	17.3%	51,819	16.5%	0.752	0.020	
2013	26,830	11.2%	42,220	14.2%	-3.041	-0.091	
2014	19	1.0%	1,735	2.7%	-1.734	-0.128	
Recorded history of:		2.070	2,7.00		2.70	0.120	
Prior combined comorbidity raw score	-	-	-			-	
Acute myocardial infarction prior to 60 days	2,383	1.0%	5,104	1.6%	-0.657	-0.058	
before index date (broad)	,		-, -				
Acute myocardial infarction prior to 60 days	941	0.4%	1,984	0.6%	-0.250	-0.035	
before index date (narrow)			,				
Acute myocardial infarction (broad)	2,964	1.2%	7,537	2.4%	-1.196	-0.090	
Hospitalized heart failure prior to 60 days	1,037	0.4%	3,571	1.1%	-0.716	-0.081	
before index date							
Other ischemic heart disease	44,851	18.2%	71,336	22.7%	-4.490	-0.111	
Congestive heart failure	14,642	6.0%	38,179	12.2%	-6.211	-0.218	
Other heart disease	55,442	22.5%	89,450	28.5%	-5.955	-0.137	
Stroke (broad)	14,664	6.0%	26,821	8.5%	-2.583	-0.100	
Stroke (narrow)	1,006	0.4%	4,401	1.4%	-0.993	-0.105	

cder_mpl2r_wp008 Page 20 of 223



Table 1c. Baseline Characteristics of Sitagliptin vs Long-Acting Insulins with Hospitalized Heart Failure in the Sentinel Distributed Database (SDD) between August 1, 2009 and July 31, 2014, (Replication) (Unmatched, Aggregated), Ratio: 1:1, Caliper:0.01

		Medica	Covariate Balance			
	Sita	gliptin	Long-Acti	ng Insulins		
Characteristic	Number	Percent	Number	Percent	Absolute Difference	Standardized Difference
Peripheral arterial disease	10,738	4.4%	20,580	6.6%	-2.191	-0.097
All coronary revascularization procedures	13,629	5.5%	27,200	8.7%	-3.125	-0.122
Coronary artery bypass graft	6,452	2.6%	14,553	4.6%	-2.013	-0.108
Percutaneous coronary intervention	9,174	3.7%	18,128	5.8%	-2.046	-0.096
All carotid revascularization procedures	389	0.2%	839	0.3%	-0.109	-0.024
Carotid endarterectomy, etc.	387	0.2%	838	0.3%	-0.110	-0.024
Carotid bypass	2	0.0%	1	0.0%	0.000	0.002
All lower extremity revascularization	979	0.4%	4,444	1.4%	-1.018	-0.108
Lower extremity endarterectomy, etc.	590	0.2%	1,818	0.6%	-0.339	-0.053
Lower extremity bypass	227	0.1%	790	0.3%	-0.159	-0.038
Lower extremity amputation	348	0.1%	2,760	0.9%	-0.738	-0.104
All Prior Cardiovascular Disease Covariates	82,385	33.5%	129,430	41.2%	-7.737	-0.160
Asthma	16,035	6.5%	27,816	8.9%	-2.342	-0.088
Cancer (excluding non-melanoma skin cancer)	16,747	6.8%	28,175	9.0%	-2.167	-0.080
Chronic kidney disease (excluding end stage renal disease)	13,573	5.5%	36,135	11.5%	-5.995	-0.216
Chronic obstructive pulmonary disease	15,737	6.4%	34,879	11.1%	-4.714	-0.167
Dementia	4,298	1.7%	11,920	3.8%	-2.050	-0.125
Depression	21,182	8.6%	41,299	13.2%	-4.545	-0.146
End stage renal disease (ESRD)	1,468	0.6%	8,444	2.7%	-2.094	-0.165
Fracture	7,093	2.9%	13,368	4.3%	-1.375	-0.074
Human immunodeficiency virus (HIV) / acquired immunodeficiency syndrome (AIDS)	438	0.2%	937	0.3%	-0.120	-0.025
Hyperlipidemia or lipid disorder	180,434	73.4%	207,833	66.2%	7.158	0.156
Hypertension	184,079	74.9%	232,994	74.2%	0.622	0.014
Hypoglycemia	8,534	3.5%	28,550	9.1%	-5.627	-0.233
Obesity (or weight gain)	40,295	16.4%	70,337	22.4%	-6.025	-0.153
Osteoporosis	10,770	4.4%	11,915	3.8%	0.584	0.029
Peripheral neuropathy	32,029	13.0%	66,301	21.1%	-8.101	-0.217
Tobacco use	15,325	6.2%	38,650	12.3%	-6.083	-0.211
All comorbidity covariates	226,119	92.0%	284,303	90.6%	1.370	0.049
History of use:	-, -		,			
Alpha-glucosidase inhibitors (B)	1,532	0.6%	2,472	0.8%	-0.165	-0.020
Biguanides (B)	179,068	72.8%	195,278	62.2%	10.603	0.228
Other dipeptidyl peptidase-4 (DPP-4) inhibitors (B)		0.2%	1,423	0.5%	-0.259	-0.046
Meglitinides (B)	5,618	2.3%	6,328	2.0%	0.268	0.019
Saxagliptin (B)	3,474	1.4%	7,381	2.4%	-0.939	-0.069
Sitagliptin (B)	J,4/4	0.0%	7,301	0.0%	0.000	
Sitagiiptiii (D)	-	0.0%	-	0.0%	0.000	-

cder_mpl2r_wp008 Page 21 of 223



Table 1c. Baseline Characteristics of Sitagliptin vs Long-Acting Insulins with Hospitalized Heart Failure in the Sentinel Distributed Database (SDD) between August 1, 2009 and July 31, 2014, (Replication) (Unmatched, Aggregated), Ratio: 1:1, Caliper:0.01

		Medica	l Product		Covariate Balance		
	Sita	gliptin	Long-Acti	ng Insulins			
Characteristic	Number	Percent	Number	Percent	Absolute Difference	Standardized Difference	
Pioglitazone (B)	54,843	22.3%	60,044	19.1%	3.172	0.078	
First-generation sulfonylureas (B)	166	0.1%	5,314	1.7%	-1.626	-0.175	
Second-generation sulfonylureas (B)	115,124	46.8%	175,294	55.9%	-9.037	-0.182	
Long-acting insulins (B)	-	0.0%	1	0.0%	0.000	-	
Short-acting insulins (B)	1,601	0.7%	20,069	6.4%	-5.744	-0.315	
Other thiazolidinediones (B)	20,206	8.2%	12,023	3.8%	4.387	0.185	
Other anti-diabetics (B)	10,844	4.4%	26,112	8.3%	-3.911	-0.161	
All anti-diabetics (B)	212,203	86.3%	244,699	78.0%	8.331	0.219	
Angiotensin-converting enzyme inhibitors (B)	113,147	46.0%	151,290	48.2%	-2.191	-0.044	
Alpha blockers (B)	5,688	2.3%	10,961	3.5%	-1.179	-0.070	
Angiotensin receptor blockers (B)	60,819	24.7%	58,770	18.7%	6.009	0.146	
Beta blockers (B)	71,312	29.0%	107,425	34.2%	-5.228	-0.113	
Calcium channel blockers (B)	55,218	22.5%	74,293	23.7%	-1.216	-0.029	
Direct vasodilators (B)	2,302	0.9%	7,341	2.3%	-1.403	-0.111	
Loop diuretics (B)	26,914	10.9%	54,983	17.5%	-6.575	-0.189	
Aldosterone receptor agonists (ARAs) (B)	5,711	2.3%	11,072	3.5%	-1.205	-0.072	
Non-ARA potassium sparing diuretics (B)	8,995	3.7%	9,619	3.1%	0.593	0.033	
Thiazide diuretics (B)	79,155	32.2%	93,285	29.7%	2.468	0.053	
Renin inhibitors (B)	1,780	0.7%	1,483	0.5%	0.251	0.033	
Central alpha-2 receptor agonists (B)	5,334	2.2%	11,346	3.6%	-1.446	-0.086	
Reserpine and derivatives (B)	223	0.1%	218	0.1%	0.021	0.008	
All anti-hypertensive agents (B)	189,132	76.9%	237,670	75.7%	1.187	0.028	
Lipid lowering agents (B)	163,680	66.6%	192,018	61.2%	5.383	0.112	
Alpha-glucosidase inhibitors (C)	880	0.4%	1,371	0.4%	-0.079	-0.013	
Biguanides (C)	167,164	68.0%	144,329	46.0%	21.997	0.456	
Other DPP-4 inhibitors (C)	186	0.1%	970	0.3%	-0.233	-0.053	
Meglitinides (C)	3,429	1.4%	3,837	1.2%	0.172	0.015	
Saxagliptin (C)	1,156	0.5%	4,593	1.5%	-0.993	-0.102	
Sitagliptin (C)	245,863	100.0%	-	0.0%	100.000	-	
Pioglitazone (C)	32,186	13.1%	34,501	11.0%	2.097	0.064	
First-generation sulfonylureas (C)	90	0.0%	3,115	1.0%	-0.956	-0.134	
Second-generation sulfonylureas (C)	88,263	35.9%	130,651	41.6%	-5.735	-0.118	
Long-acting insulins (C)	-	0.0%	313,803	100.0%	-100.000	-	
Short-acting insulins (C)	866	0.4%	57,595	18.4%	-18.002	-0.650	
Other thiazolidinediones (C)	8,289	3.4%	4,747	1.5%	1.859	0.121	
Other anti-diabetics (C)	3,366	1.4%	12,185	3.9%	-2.514	-0.158	
All anti-diabetics (C)	245,863	100.0%	313,803	100.0%	0.000	-	
Angiotensin-converting enzyme inhibitors (C)	90,644	36.9%	120,042	38.3%	-1.386	-0.029	
Alpha blockers (C)	4,095	1.7%	7,873	2.5%	-0.843	-0.059	

cder_mpl2r_wp008 Page 22 of 223



Table 1c. Baseline Characteristics of Sitagliptin vs Long-Acting Insulins with Hospitalized Heart Failure in the Sentinel Distributed Database (SDD) between August 1, 2009 and July 31, 2014, (Replication) (Unmatched, Aggregated), Ratio: 1:1, Caliper:0.01

		Medica	Covariate Balance			
	Sita	gliptin	Long-Act	ing Insulins		
Characteristic	Number	Percent	Number	Percent	Absolute Difference	Standardized Difference
Angiotensin receptor blockers (C)	51,163	20.8%	44,880	14.3%	6.508	0.172
Beta blockers (C)	57,864	23.5%	89,876	28.6%	-5.106	-0.116
Calcium channel blockers (C)	45,682	18.6%	60,519	19.3%	-0.705	-0.018
Direct vasodilators (C)	1,661	0.7%	5,858	1.9%	-1.191	-0.106
Loop diuretics (C)	17,648	7.2%	39,567	12.6%	-5.431	-0.183
Aldosterone receptor agonists (ARAs) (C)	3,948	1.6%	7,533	2.4%	-0.795	-0.057
Non-ARA potassium sparing diuretics (C)	5,935	2.4%	5,851	1.9%	0.549	0.038
Thiazide diuretics (C)	61,326	24.9%	66,680	21.2%	3.694	0.088
Renin inhibitors (C)	1,284	0.5%	786	0.3%	0.272	0.044
Central alpha-2 receptor agonists (C)	3,539	1.4%	8,030	2.6%	-1.120	-0.080
Reserpine and derivatives (C)	127	0.1%	85	0.0%	0.025	0.012
All anti-hypertensive agents (C)	169,705	69.0%	215,184	68.6%	0.451	0.010
Lipid lowering agents (C)	138,244	56.2%	156,105	49.7%	6.482	0.130
Health Service Utilization Intensity:	·					
Non-acute institutional stay (IS visit) during	7,856	3.2%	29,181	9.3%	-6.104	-0.254
prior year						
Any inpatient hospital encounter (IP visit)	8,716	3.5%	59,965	19.1%	-15.564	-0.507
within prior 30 day						
Any inpatient hospital encounter (IP visit) 31-	25,936	10.5%	61,833	19.7%	-9.155	-0.258
365 days prior to index date						
Any emergency room encounter (ED visit) within prior 30 days	9,081	3.7%	40,598	12.9%	-9.244	-0.340
Any emergency room encounter (ED visit) 31-365 days prior to index date	43,857	17.8%	86,530	27.6%	-9.737	-0.234
		Standard		Standard		
	Mean	Deviation	Mean	Deviation		
Mean number of ambulatory encounters (AV)	14.4	13.7	16.0	17.7	-1.626	-0.103
Mean number of emergency room encounters (ED)	0.3	0.9	0.7	1.7	-0.387	-0.280
Mean number of inpatient hospital encounters (IP)	0.2	0.6	0.5	1.1	-0.353	-0.405
Mean number of non-acute institutional encounters (IS)	0.1	0.5	0.2	1.3	-0.166	-0.167
Mean number of other ambulatory encounters (OA)	3.0	5.6	5.6	9.4	-2.532	-0.327
Mean number of unique drug classes	8.0	4.7	8.7	5.5	-0.742	-0.144
Mean number of generics	9.2	5.5	10.1	6.5	-0.742	-0.144
Mean number of filled prescriptions						
iviean number of filled prescriptions	37.7	28.5	36.8	31.0	0.869	0.029

cder_mpl2r_wp008 Page 23 of 223



Table 1d. Baseline Characteristics of Sitagliptin vs Long-Acting Insulins with Hospitalized Heart Failure in the Sentinel Distributed Database (SDD) between August 1, 2009 and July 31, 2014, (Replication) (Matched, Aggregated), Ratio: 1:1, Caliper:0.01

		Medical	Covariate Balance			
	Sita	gliptin	Long-Act	ing Insulins		
Characteristic	Number	Percent	Number	Percent	Absolute Difference	Standardized Difference
Patients	135,871	55.4%	135,871	43.6%	-	-
Demographics	Mean	Standard Deviation	Mean	Standard Deviation		
Mean age (years)	58.8	12.2	58.9	12.2	-0.087	-0.007
Age (years)	Number	Percent	Number	Percent		
18-29	1,472	1.1%	2,022	1.5%	-0.405	-0.036
30-44	18,262	13.4%	17,261	12.7%	0.737	0.022
45-54	34,299	25.2%	32,990	24.3%	0.963	0.022
55-64	40,210	29.6%	41,573	30.6%	-1.003	-0.022
65-74	25,597	18.8%	26,277	19.3%	-0.500	-0.013
75-84	12,667	9.3%	12,551	9.2%	0.085	0.003
85+	3,364	2.5%	3,197	2.4%	0.123	0.008
Sex						
Female	61,031	44.9%	61,109	45.0%	-0.057	-0.001
Male	74,840	55.1%	74,762	55.0%	0.057	0.001
Year	·		•			
2006	117	0.1%	124	0.1%	-0.005	-0.002
2007	10,517	7.7%	10,443	7.7%	0.054	0.002
2008	11,781	8.7%	11,817	8.7%	-0.026	-0.001
2009	24,264	17.9%	24,190	17.8%	0.054	0.001
2010	21,267	15.7%	21,204	15.6%	0.046	0.001
2011	25,255	18.6%	25,528	18.8%	-0.201	-0.005
2012	24,656	18.1%	24,734	18.2%	-0.057	-0.001
2013	17,995	13.7%	17,810	13.6%	0.141	0.004
2014	19	1.0%	21	1.1%	-0.107	-0.010
Recorded history of:						
Prior combined comorbidity raw score	-	-	-	-	-	-
Acute myocardial infarction prior to 60 days	1,684	1.2%	1,645	1.2%	0.029	0.003
before index date (broad)						
Acute myocardial infarction prior to 60 days	646	0.5%	646	0.5%	0.000	0.000
before index date (narrow)						
Acute myocardial infarction (broad)	2,161	1.6%	2,102	1.5%	0.043	0.003
Hospitalized heart failure prior to 60 days before index date	907	0.7%	933	0.7%	-0.019	-0.002
Other ischemic heart disease	27,601	20.3%	27,741	20.4%	-0.103	-0.003
Congestive heart failure	10,930	8.0%	11,240	8.3%	-0.228	-0.008
Other heart disease	33,586	24.7%	34,101	25.1%	-0.379	-0.009
Stroke (broad)	9,250	6.8%	9,545	7.0%	-0.217	-0.009
Stroke (narrow)	847	0.6%	908	0.7%	-0.045	-0.006

cder_mpl2r_wp008 Page 24 of 223



Table 1d. Baseline Characteristics of Sitagliptin vs Long-Acting Insulins with Hospitalized Heart Failure in the Sentinel Distributed Database (SDD) between August 1, 2009 and July 31, 2014, (Replication) (Matched, Aggregated), Ratio: 1:1, Caliper:0.01

		Medica	Covariate Balance			
	Sitag	gliptin	Long-Acti	ng Insulins		
Characteristic	Number	Percent	Number	Percent	Absolute Difference	Standardized Difference
Peripheral arterial disease	7,185	5.3%	7,233	5.3%	-0.035	-0.002
All coronary revascularization procedures	8,983	6.6%	9,057	6.7%	-0.054	-0.002
Coronary artery bypass graft	4,367	3.2%	4,587	3.4%	-0.162	-0.009
Percutaneous coronary intervention	6,107	4.5%	5,963	4.4%	0.106	0.005
All carotid revascularization procedures	264	0.2%	267	0.2%	-0.002	0.000
Carotid endarterectomy, etc.	262	0.2%	267	0.2%	-0.004	-0.001
Carotid bypass	2	0.0%	-	0.0%	0.001	-
All lower extremity revascularization	848	0.6%	910	0.7%	-0.046	-0.006
Lower extremity endarterectomy, etc.	498	0.4%	484	0.4%	0.010	0.002
Lower extremity bypass	203	0.1%	158	0.1%	0.033	0.009
Lower extremity amputation	323	0.2%	425	0.3%	-0.075	-0.014
All Prior Cardiovascular Disease Covariates	49,046	36.1%	50,488	37.2%	-1.061	-0.022
Asthma	9,367	6.9%	9,421	6.9%	-0.040	-0.002
Cancer (excluding non-melanoma skin cancer)	10,353	7.6%	10,342	7.6%	0.008	0.000
Chronic kidney disease (excluding end stage renal disease)	10,333	7.6%	10,400	7.7%	-0.049	-0.002
Chronic obstructive pulmonary disease	11,088	8.2%	11,169	8.2%	-0.060	-0.002
Dementia	3,321	2.4%	3,444	2.5%	-0.091	-0.006
Depression	14,038	10.3%	14,112	10.4%	-0.054	-0.002
End stage renal disease (ESRD)	1,353	1.0%	1,488	1.1%	-0.099	-0.010
Fracture	4,579	3.4%	4,673	3.4%	-0.069	-0.004
Human immunodeficiency virus (HIV) / acquired immunodeficiency syndrome (AIDS)	316	0.2%	305	0.2%	0.008	0.002
Hyperlipidemia or lipid disorder	94,819	69.8%	95,529	70.3%	-0.523	-0.011
Hypertension	101,567	74.8%	101,800	74.9%	-0.171	-0.004
Hypoglycemia	6,443	4.7%	6,606	4.9%	-0.120	-0.006
Obesity (or weight gain)	24,448	18.0%	24,497	18.0%	-0.036	-0.001
Osteoporosis	5,341	3.9%	5,393	4.0%	-0.038	-0.002
Peripheral neuropathy	21,992	16.2%	22,096	16.3%	-0.077	-0.002
Tobacco use	10,705	7.9%	10,764	7.9%	-0.043	-0.002
All comorbidity covariates	124,486	91.6%	123,561	90.9%	0.681	0.024
History of use:	·					
Alpha-glucosidase inhibitors (B)	1,385	1.0%	805	0.6%	0.427	0.048
Biguanides (B)	92,906	68.4%	92,853	68.3%	0.039	0.001
Other dipeptidyl peptidase-4 (DPP-4) inhibitors (B)	459	0.3%	581	0.4%	-0.090	-0.015
Meglitinides (B)	4,737	3.5%	2,694	2.0%	1.504	0.092
Saxagliptin (B)	3,230	2.4%	3,503	2.6%	-0.201	-0.013
Sitagliptin (B)	-	0.0%	-	0.0%	0.000	-

cder_mpl2r_wp008 Page 25 of 223



Table 1d. Baseline Characteristics of Sitagliptin vs Long-Acting Insulins with Hospitalized Heart Failure in the Sentinel Distributed Database (SDD) between August 1, 2009 and July 31, 2014, (Replication) (Matched, Aggregated), Ratio: 1:1, Caliper:0.01

		Medica	Covariate Balance			
	Sita	gliptin	Long-Acti	ng Insulins		
		-		<u> </u>	Absolute	Standardized
Characteristic	Number	Percent	Number	Percent	Difference	Difference
Pioglitazone (B)	29,611	21.8%	29,333	21.6%	0.205	0.005
First-generation sulfonylureas (B)	154	0.1%	172	0.1%	-0.013	-0.004
Second-generation sulfonylureas (B)	75,456	55.5%	73,599	54.2%	1.367	0.027
Long-acting insulins (B)	-	0.0%	-	0.0%	0.000	-
Short-acting insulins (B)	1,584	1.2%	2,000	1.5%	-0.306	-0.027
Other thiazolidinediones (B)	8,284	6.1%	8,211	6.0%	0.054	0.002
Other anti-diabetics (B)	9,547	7.0%	12,599	9.3%	-2.246	-0.082
All anti-diabetics (B)	118,079	86.9%	108,893	80.1%	6.761	0.183
Angiotensin-converting enzyme inhibitors (B)	64,168	47.2%	64,050	47.1%	0.087	0.002
Alpha blockers (B)	3,552	2.6%	3,490	2.6%	0.046	0.003
Angiotensin receptor blockers (B)	28,373	20.9%	28,736	21.1%	-0.267	-0.007
Beta blockers (B)	41,432	30.5%	41,571	30.6%	-0.102	-0.002
Calcium channel blockers (B)	31,009	22.8%	31,227	23.0%	-0.160	-0.004
Direct vasodilators (B)	1,746	1.3%	2,036	1.5%	-0.213	-0.018
Loop diuretics (B)	18,336	13.5%	19,338	14.2%	-0.737	-0.021
Aldosterone receptor agonists (ARAs) (B)	3,958	2.9%	3,851	2.8%	0.079	0.005
Non-ARA potassium sparing diuretics (B)	5,203	3.8%	4,220	3.1%	0.723	0.040
Thiazide diuretics (B)	41,211	30.3%	41,501	30.5%	-0.213	-0.005
Renin inhibitors (B)	960	0.7%	809	0.6%	0.111	0.014
Central alpha-2 receptor agonists (B)	3,497	2.6%	4,019	3.0%	-0.384	-0.023
Reserpine and derivatives (B)	135	0.1%	116	0.1%	0.014	0.005
All anti-hypertensive agents (B)	103,151	75.9%	102,125	75.2%	0.755	0.018
Lipid lowering agents (B)	84,011	61.8%	84,748	62.4%	-0.542	-0.011
Alpha-glucosidase inhibitors (C)	804	0.6%	442	0.3%	0.266	0.039
Biguanides (C)	72,927	53.7%	74,777	55.0%	-1.362	-0.027
Other DPP-4 inhibitors (C)	173	0.1%	424	0.3%	-0.185	-0.039
Meglitinides (C)	2,896	2.1%	1,725	1.3%	0.862	0.067
Saxagliptin (C)	1,054	0.8%	2,411	1.8%	-0.999	-0.089
Sitagliptin (C)	135,871	100.0%	-	0.0%	100.000	-
Pioglitazone (C)	17,092	12.6%	16,896	12.4%	0.144	0.004
First-generation sulfonylureas (C)	80	0.1%	92	0.1%	-0.009	-0.004
Second-generation sulfonylureas (C)	56,531	41.6%	55,145	40.6%	1.020	0.021
Long-acting insulins (C)	-	0.0%	135,871	100.0%	-100.000	_
Short-acting insulins (C)	865	0.6%	1,321	1.0%	-0.336	-0.038
Other thiazolidinediones (C)	3,412	2.5%	3,380	2.5%	0.024	0.002
Other anti-diabetics (C)	2,953	2.2%	6,496	4.8%	-2.608	-0.143
All anti-diabetics (C)	135,871	100.0%	135,871	100.0%	0.000	-
Angiotensin-converting enzyme inhibitors (C)	50,421	37.1%	50,331	37.0%	0.066	0.001
Alpha blockers (C)	2,486	1.8%	2,511	1.8%	-0.018	-0.001

cder_mpl2r_wp008 Page 26 of 223



Table 1d. Baseline Characteristics of Sitagliptin vs Long-Acting Insulins with Hospitalized Heart Failure in the Sentinel Distributed Database (SDD) between August 1, 2009 and July 31, 2014, (Replication) (Matched, Aggregated), Ratio: 1:1, Caliper:0.01

		Medical	Covariate Balance			
	Sita	gliptin	Long-Act	ing Insulins		
Characteristic	Number	Percent	Number	Percent	Absolute Difference	Standardized Difference
Angiotensin receptor blockers (C)	22,234	16.4%	22,652	16.7%	-0.308	-0.008
Beta blockers (C)	33,148	24.4%	33,293	24.5%	-0.107	-0.002
Calcium channel blockers (C)	24,905	18.3%	25,103	18.5%	-0.146	-0.004
Direct vasodilators (C)	1,267	0.9%	1,483	1.1%	-0.159	-0.016
Loop diuretics (C)	12,109	8.9%	13,222	9.7%	-0.819	-0.028
Aldosterone receptor agonists (ARAs) (C)	2,669	2.0%	2,636	1.9%	0.024	0.002
Non-ARA potassium sparing diuretics (C)	3,326	2.4%	2,708	2.0%	0.455	0.031
Thiazide diuretics (C)	30,228	22.2%	30,575	22.5%	-0.255	-0.006
Renin inhibitors (C)	639	0.5%	452	0.3%	0.138	0.022
Central alpha-2 receptor agonists (C)	2,325	1.7%	2,767	2.0%	-0.325	-0.024
Reserpine and derivatives (C)	71	0.1%	53	0.0%	0.013	0.006
All anti-hypertensive agents (C)	90,857	66.9%	90,672	66.7%	0.136	0.003
Lipid lowering agents (C)	67,990	50.0%	68,948	50.7%	-0.705	-0.014
Health Service Utilization Intensity:						
Non-acute institutional stay (IS visit) during	6,836	5.0%	7,216	5.3%	-0.280	-0.013
prior year						
Any inpatient hospital encounter (IP visit)	8,449	6.2%	9,323	6.9%	-0.643	-0.026
within prior 30 day						
Any inpatient hospital encounter (IP visit) 31-	18,799	13.8%	19,145	14.1%	-0.255	-0.007
365 days prior to index date						
Any emergency room encounter (ED visit) within prior 30 days	7,970	5.9%	8,368	6.2%	-0.293	-0.012
Any emergency room encounter (ED visit) 31-365 days prior to index date	29,924	22.0%	29,959	22.0%	-0.026	-0.001
303 days prior to mack date		Standard		Standard		
	Mean	Deviation	Mean	Deviation		
Mean number of ambulatory encounters (AV)	15.1	14.7	15.2	15.9	-0.085	-0.006
Mean number of emergency room encounters (ED)	0.4	1.1	0.5	1.2	-0.031	-0.027
Mean number of inpatient hospital encounters (IP)	0.3	0.7	0.3	0.7	-0.018	-0.025
Mean number of non-acute institutional encounters (IS)	0.1	0.6	0.1	0.7	-0.010	-0.015
Mean number of other ambulatory encounters (OA)	3.5	6.3	3.7	7.3	-0.252	-0.037
Mean number of unique drug classes	8.2	4.9	8.2	5.1	0.028	0.006
Mean number of generics	9.5	4.9 5.7	9.5	6.0	-0.027	-0.005
Mean number of filled prescriptions						
iviean number of filled prescriptions	38.2	29.3	38.0	31.2	0.203	0.007

cder_mpl2r_wp008 Page 27 of 223



Table 1e. Baseline Characteristics of Sitagliptin vs Second-Generation Sulfonylureas with Hospitalized Heart Failure in the Sentinel Distributed Database (SDD) between August 1, 2009 and July 31, 2014, (Replication) (Unmatched, Aggregated), Ratio: 1:1, Caliper:0.01

		Medica	Covariate Balance			
	Sita	gliptin		Generation hylureas		
		<u>. </u>			Absolute	Standardized
Characteristic	Number	Percent	Number	Percent	Difference	Difference
Patients	145,892	100.0%	502,115	100.0%	-	-
		Standard		Standard		
Demographics	Mean	Deviation	Mean	Deviation		
Mean age (years)	57.4	11.7	59.7	12.4	-2.230	-0.185
Age (years)	Number	Percent	Number	Percent		
18-29	1,617	1.1%	5,501	1.1%	0.013	0.001
30-44	20,368	14.0%	62,854	12.5%	1.443	0.043
45-54	40,014	27.4%	118,546	23.6%	3.818	0.088
55-64	48,285	33.1%	145,071	28.9%	4.204	0.091
65-74	23,305	16.0%	101,998	20.3%	-4.340	-0.113
75-84	9,962	6.8%	53,838	10.7%	-3.894	-0.138
85+	2,341	1.6%	14,307	2.8%	-1.245	-0.084
Sex						
Female	67,374	46.2%	226,181	45.0%	1.135	0.023
Male	78,518	53.8%	275,934	55.0%	-1.135	-0.023
Year						
2006	85	0.1%	9,397	1.9%	-1.813	-0.186
2007	13,332	9.1%	52,802	10.5%	-1.378	-0.046
2008	13,793	9.5%	47,607	9.5%	-0.027	-0.001
2009	26,155	17.9%	90,143	18.0%	-0.025	-0.001
2010	23,068	15.8%	84,583	16.8%	-1.034	-0.028
2011	27,756	19.0%	81,161	16.2%	2.861	0.075
2012	25,311	17.3%	74,682	14.9%	2.476	0.067
2013	16,386	11.5%	59,050	12.3%	-0.844	-0.026
2014	6	1.0%	2,690	2.5%	-1.446	-0.110
Recorded history of:						
Prior combined comorbidity raw score	-	-	-	-	-	-
Acute myocardial infarction prior to 60 days	1,450	1.0%	5,437	1.1%	-0.089	-0.009
before index date (broad)						
Acute myocardial infarction prior to 60 days	590	0.4%	2,187	0.4%	-0.031	-0.005
before index date (narrow)						
Acute myocardial infarction (broad)	1,848	1.3%	7,050	1.4%	-0.137	-0.012
Hospitalized heart failure prior to 60 days	604	0.4%	2,869	0.6%	-0.157	-0.022
before index date						
Other ischemic heart disease	24,996	17.1%	88,050	17.5%	-0.403	-0.011
Congestive heart failure	8,372	5.7%	37,115	7.4%	-1.653	-0.067
Other heart disease	32,031	22.0%	108,723	21.7%	0.302	0.007
Stroke (broad)	8,530	5.8%	29,926	6.0%	-0.113	-0.005
Stroke (narrow)	655	0.4%	3,770	0.8%	-0.302	-0.039
Peripheral arterial disease	5,945	4.1%	23,101	4.6%	-0.526	-0.026
	•		•			

cder_mpl2r_wp008 Page 28 of 223



Table 1e. Baseline Characteristics of Sitagliptin vs Second-Generation Sulfonylureas with Hospitalized Heart Failure in the Sentinel Distributed Database (SDD) between August 1, 2009 and July 31, 2014, (Replication) (Unmatched, Aggregated), Ratio: 1:1, Caliper:0.01

	_	Medica	Covariate Balance			
	Sita	Second-Generati Sitagliptin Sulfonylureas				
Characteristic	Number	Percent	Number	Percent	Absolute Difference	Standardized Difference
All coronary revascularization procedures	7,859	5.4%	29,968	6.0%	-0.581	-0.025
Coronary artery bypass graft	3,683	2.5%	15,171	3.0%	-0.497	-0.030
Percutaneous coronary intervention	5,484	3.8%	19,881	4.0%	-0.201	-0.010
All carotid revascularization procedures	203	0.1%	876	0.2%	-0.035	-0.009
Carotid endarterectomy, etc.	202	0.1%	875	0.2%	-0.036	-0.009
Carotid bypass	1	0.0%	1	0.0%	0.000	0.002
All lower extremity revascularization	660	0.5%	2,953	0.6%	-0.136	-0.019
Lower extremity endarterectomy, etc.	357	0.2%	1,430	0.3%	-0.040	-0.008
Lower extremity bypass	150	0.1%	642	0.1%	-0.025	-0.007
Lower extremity amputation	288	0.2%	1,453	0.3%	-0.092	-0.019
All Prior Cardiovascular Disease Covariates	47,075	32.3%	163,816	32.6%	-0.358	-0.008
Asthma	10,496	7.2%	38,121	7.6%	-0.398	-0.015
Cancer (excluding non-melanoma skin cancer)	9,776	6.7%	35,818	7.1%	-0.433	-0.017
Chronic kidney disease (excluding end stage renal disease)	6,580	4.5%	36,851	7.3%	-2.829	-0.120
Chronic obstructive pulmonary disease	9,249	6.3%	42,001	8.4%	-2.025	-0.078
Dementia	2,462	1.7%	12,666	2.5%	-0.835	-0.058
Depression	13,840	9.5%	51,832	10.3%	-0.836	-0.028
End stage renal disease (ESRD)	1,059	0.7%	4,967	1.0%	-0.263	-0.029
Fracture	4,358	3.0%	15,775	3.1%	-0.155	-0.009
Human immunodeficiency virus (HIV) / acquired immunodeficiency syndrome (AIDS)	281	0.2%	1,072	0.2%	-0.021	-0.005
Hyperlipidemia or lipid disorder	105,112	72.0%	327,205	65.2%	6.882	0.149
Hypertension	105,937	72.6%	358,322	71.4%	1.251	0.028
Hypoglycemia	4,983	3.4%	24,083	4.8%	-1.381	-0.070
Obesity (or weight gain)	25,495	17.5%	97,665	19.5%	-1.975	-0.051
Osteoporosis	6,417	4.4%	18,774	3.7%	0.659	0.033
Peripheral neuropathy	18,530	12.7%	70,848	14.1%	-1.409	-0.041
Tobacco use	9,346	6.4%	47,266	9.4%	-3.007	-0.112
All comorbidity covariates	133,351	91.4%	445,096	88.6%	2.760	0.092
History of use:			,			
Alpha-glucosidase inhibitors (B)	498	0.3%	1,246	0.2%	0.093	0.017
Biguanides (B)	95,721	65.6%	311,644	62.1%	3.545	0.074
Other dipeptidyl peptidase-4 (DPP-4) inhibitors		0.2%	1,246	0.2%	-0.060	-0.013
(B)						
Meglitinides (B)	4,139	2.8%	5,892	1.2%	1.664	0.119
Saxagliptin (B)	2,021	1.4%	6,743	1.3%	0.042	0.004
Sitagliptin (B)	-	0.0%	-	0.0%	0.000	-
Pioglitazone (B)	27,139	18.6%	56,383	11.2%	7.373	0.208
First-generation sulfonylureas (B)	96	0.1%	22,186	4.4%	-4.353	-0.297

cder_mpl2r_wp008 Page 29 of 223



Table 1e. Baseline Characteristics of Sitagliptin vs Second-Generation Sulfonylureas with Hospitalized Heart Failure in the Sentinel Distributed Database (SDD) between August 1, 2009 and July 31, 2014, (Replication) (Unmatched, Aggregated), Ratio: 1:1, Caliper:0.01

		Medica	Covariate Balance			
	Sita	gliptin		ieneration ylureas		1
Characharistic	Number	Dougout	Number	Dovoomt	Absolute Difference	Standardized Difference
Characteristic Second-generation sulfonylureas (B)	Number	Percent 0.0%	Number 1	Percent 0.0%	0.000	-
Long-acting insulins (B)	18,699	12.8%	48,939	9.7%	3.070	0.097
Short-acting insulins (B)	8,294	5.7%	19,186	3.8%	1.864	0.088
Other thiazolidinediones (B)	9,979	6.8%	14,731	2.9%	3.906	0.182
Other anti-diabetics (B)	7,258	5.0%	14,105	2.8%	2.166	0.112
All anti-diabetics (B)	113,522	77.8%	362,826	72.3%	5.553	0.129
Angiotensin-converting enzyme inhibitors (B)	59,162	40.6%	225,544	44.9%	-4.367	-0.088
Alpha blockers (B)	2,560	1.8%	16,458	3.3%	-1.523	-0.097
Angiotensin receptor blockers (B)	36,186	24.8%	88,839	17.7%	7.110	0.174
Beta blockers (B)	38,888	26.7%	151,846	30.2%	-3.586	-0.080
Calcium channel blockers (B)	30,186	20.7%	106,819	21.3%	-0.583	-0.014
Direct vasodilators (B)	1,218	0.8%	7,036	1.4%	-0.566	-0.054
Loop diuretics (B)	14,894	10.2%	57,995	11.6%	-1.341	-0.043
Aldosterone receptor agonists (ARAs) (B)	3,485	2.4%	11,318	2.3%	0.135	0.009
Non-ARA potassium sparing diuretics (B)	5,145	3.5%	18,113	3.6%	-0.081	-0.004
Thiazide diuretics (B)	44,665	30.6%	152,391	30.3%	0.265	0.006
Renin inhibitors (B)	1,223	0.8%	1,870	0.4%	0.466	0.060
Central alpha-2 receptor agonists (B)	2,916	2.0%	13,381	2.7%	-0.666	-0.044
Reserpine and derivatives (B)	122	0.1%	381	0.1%	0.008	0.003
All anti-hypertensive agents (B)	106,056	72.7%	364,943	72.7%	0.014	0.000
Lipid lowering agents (B)	91,114	62.5%	296,457	59.0%	3.411	0.070
Alpha-glucosidase inhibitors (C)	281	0.2%	818	0.2%	0.030	0.007
Biguanides (C)	97,628	66.9%	291,302	58.0%	8.903	0.185
Other DPP-4 inhibitors (C)	97	0.1%	1,004	0.2%	-0.133	-0.037
Meglitinides (C)	2,662	1.8%	2,891	0.6%	1.249	0.115
Saxagliptin (C)	701	0.5%	4,896	1.0%	-0.495	-0.058
Sitagliptin (C)	145,892	100.0%	-	0.0%	100.000	-
Pioglitazone (C)	16,112	11.0%	39,091	7.8%	3.259	0.112
First-generation sulfonylureas (C)	64	0.0%	14,124	2.8%	-2.769	-0.235
Second-generation sulfonylureas (C)	-	0.0%	502,115	100.0%	-100.000	-
Long-acting insulins (C)	12,865	8.8%	33,093	6.6%	2.227	0.084
Short-acting insulins (C)	4,208	2.9%	10,409	2.1%	0.811	0.052
Other thiazolidinediones (C)	3,988	2.7%	8,163	1.6%	1.108	0.076
Other anti-diabetics (C)	2,156	1.5%	7,641	1.5%	-0.044	-0.004
All anti-diabetics (C)	145,892	100.0%	502,115	100.0%	0.000	-
Angiotensin-converting enzyme inhibitors (C)	47,260	32.4%	199,835	39.8%	-7.405	-0.155
Alpha blockers (C)	1,808	1.2%	12,782	2.5%	-1.306	-0.096
Angiotensin receptor blockers (C)	30,559	20.9%	72,650	14.5%	6.478	0.170
Beta blockers (C)	31,058	21.3%	130,683	26.0%	-4.738	-0.112
Calcium channel blockers (C)	24,682	16.9%	91,040	18.1%	-1.213	-0.112
Carciain Channel Diockers (C)	۷4,002	10.5/0	21,040	10.1/0	-1.213	-0.032

cder_mpl2r_wp008 Page 30 of 223



Table 1e. Baseline Characteristics of Sitagliptin vs Second-Generation Sulfonylureas with Hospitalized Heart Failure in the Sentinel Distributed Database (SDD) between August 1, 2009 and July 31, 2014, (Replication) (Unmatched, Aggregated), Ratio: 1:1, Caliper:0.01

	_	Medica	Covariate Balance			
	Sita	gliptin		Generation nylureas		
					Absolute	Standardized
Characteristic	Number	Percent	Number	Percent	Difference	Difference
Direct vasodilators (C)	862	0.6%	5,494	1.1%	-0.503	-0.055
Loop diuretics (C)	9,530	6.5%	41,702	8.3%	-1.773	-0.068
Aldosterone receptor agonists (ARAs) (C)	2,323	1.6%	8,208	1.6%	-0.042	-0.003
Non-ARA potassium sparing diuretics (C)	3,341	2.3%	12,529	2.5%	-0.205	-0.013
Thiazide diuretics (C)	34,407	23.6%	122,688	24.4%	-0.850	-0.020
Renin inhibitors (C)	870	0.6%	1,104	0.2%	0.376	0.059
Central alpha-2 receptor agonists (C)	1,803	1.2%	9,670	1.9%	-0.690	-0.055
Reserpine and derivatives (C)	65	0.0%	174	0.0%	0.010	0.005
All anti-hypertensive agents (C)	94,662	64.9%	346,710	69.0%	-4.165	-0.089
Lipid lowering agents (C)	77,550	53.2%	263,572	52.5%	0.663	0.013
Health Service Utilization Intensity:						
Non-acute institutional stay (IS visit) during prior year	4,452	3.1%	25,852	5.1%	-2.097	-0.106
Any inpatient hospital encounter (IP visit) within prior 30 day	6,013	4.1%	39,042	7.8%	-3.654	-0.155
Any inpatient hospital encounter (IP visit) 31-365 days prior to index date	16,517	11.3%	63,674	12.7%	-1.360	-0.042
Any emergency room encounter (ED visit) within prior 30 days	5,968	4.1%	38,289	7.6%	-3.535	-0.151
Any emergency room encounter (ED visit) 31-365 days prior to index date	27,499	18.8%	107,294	21.4%	-2.520	-0.063
		Standard		Standard		
	Mean	Deviation	Mean	Deviation		
Mean number of ambulatory encounters (AV)	14.7	14.5	12.9	14.0	1.806	0.127
Mean number of emergency room encounters (ED)	0.4	1.1	0.5	1.3	-0.109	-0.091
Mean number of inpatient hospital encounters (IP)	0.2	0.7	0.3	0.7	-0.068	-0.094
Mean number of non-acute institutional encounters (IS)	0.1	0.6	0.1	0.9	-0.048	-0.066
Mean number of other ambulatory encounters (OA)	3.1	6.3	4.2	7.2	-1.122	-0.166
Mean number of unique drug classes	7.9	5.0	7.6	5.0	0.364	0.072
Mean number of generics	8.8	5.9	8.3	5.8	0.489	0.084
Mean number of filled prescriptions	34.5	29.0	29.6	26.7	4.873	0.175

cder_mpl2r_wp008 Page 31 of 223



Table 1f. Baseline Characteristics of Sitagliptin vs Second-Generation Sulfonylureas with Hospitalized Heart Failure in the Sentinel Distributed Database (SDD) between August 1, 2009 and July 31, 2014, (Replication) (Matched, Aggregated), Ratio: 1:1, Caliper:0.01

	_	Medical	Covariate Balance			
	Sita	gliptin		Generation hylureas		
					Absolute	Standardized
Characteristic	Number	Percent	Number	Percent	Difference	Difference
Patients	143,956	98.9%	143,956	28.9%	-	-
		Standard		Standard		
Demographics	Mean	Deviation	Mean	Deviation	2.222	2 224
Mean age (years)	57.4	11.7	57.4	12.0	-0.008	-0.001
Age (years)	Number	Percent	Number	Percent	2.004	2.222
18-29	1,607	1.1%	1,738	1.2%	-0.091	-0.008
30-44	20,132	14.0%	20,717	14.4%	-0.406	-0.012
45-54	39,469	27.4%	39,375	27.4%	0.065	0.001
55-64	47,555	33.0%	45,389	31.5%	1.505	0.032
65-74	23,004	16.0%	23,893	16.6%	-0.618	-0.017
75-84	9,868	6.9%	10,484	7.3%	-0.428	-0.017
85+	2,321	1.6%	2,360	1.6%	-0.027	-0.002
Sex	66.000	45.40/	66 = 40	46.00/	0.440	2 222
Female	66,389	46.1%	66,548	46.2%	-0.110	-0.002
Male	77,567	53.9%	77,408	53.8%	0.110	0.002
Year	0.4	0.40/		0.40/	0.007	0.000
2006	84	0.1%	74	0.1%	0.007	0.003
2007	12,931	9.0%	12,524	8.7%	0.283	0.010
2008	13,394	9.3%	13,233	9.2%	0.112	0.004
2009	25,905	18.0%	25,902	18.0%	0.002	0.000
2010	22,843	15.9%	22,800	15.8%	0.030	0.001
2011	27,384	19.0%	27,571	19.2%	-0.130	-0.003
2012	25,055	17.4%	25,267	17.6%	-0.147	-0.004
2013	16,354	11.6%	16,577	11.7%	-0.158	-0.005
2014	6	1.1%	8	1.4%	-0.355	-0.032
Recorded history of:						
Prior combined comorbidity raw score	-	-	-	-	-	-
Acute myocardial infarction prior to 60 days	1,434	1.0%	1,534	1.1%	-0.069	-0.007
before index date (broad)						
Acute myocardial infarction prior to 60 days	582	0.4%	631	0.4%	-0.034	-0.005
before index date (narrow)						
Acute myocardial infarction (broad)	1,827	1.3%	1,825	1.3%	0.001	0.000
Hospitalized heart failure prior to 60 days before index date	599	0.4%	613	0.4%	-0.010	-0.002
Other ischemic heart disease	24,538	17.0%	24,719	17.2%	-0.126	-0.003
Congestive heart failure	8,249	5.7%	8,385	5.8%	-0.094	-0.004
Other heart disease	31,491	21.9%	31,676	22.0%	-0.129	-0.003
Stroke (broad)	8,372	5.8%	8,405	5.8%	-0.023	-0.001
Stroke (narrow)	649	0.5%	627	0.4%	0.015	0.002
Peripheral arterial disease	5,846	4.1%	5,870	4.1%	-0.017	-0.001

cder_mpl2r_wp008 Page 32 of 223



Table 1f. Baseline Characteristics of Sitagliptin vs Second-Generation Sulfonylureas with Hospitalized Heart Failure in the Sentinel Distributed Database (SDD) between August 1, 2009 and July 31, 2014, (Replication) (Matched, Aggregated), Ratio: 1:1, Caliper:0.01

	Medical Product				Covariate Balance		
Characteristic	Sitagliptin		Second-Generation Sulfonylureas		1		
	Number	Percent	Number	Percent	Absolute Difference	Standardized Difference	
All coronary revascularization procedures	7,711	5.4%	7,786	5.4%	-0.052	-0.002	
Coronary artery bypass graft	3,616	2.5%	3,700	2.6%	-0.058	-0.004	
Percutaneous coronary intervention	5,378	3.7%	5,330	3.7%	0.033	0.002	
All carotid revascularization procedures	200	0.1%	189	0.1%	0.008	0.002	
Carotid endarterectomy, etc.	199	0.1%	188	0.1%	0.008	0.002	
Carotid bypass	1	0.0%	1	0.0%	0.000	0.000	
All lower extremity revascularization	657	0.5%	669	0.5%	-0.008	-0.001	
Lower extremity endarterectomy, etc.	355	0.2%	357	0.2%	-0.001	0.000	
Lower extremity bypass	150	0.1%	131	0.1%	0.013	0.004	
Lower extremity amputation	287	0.2%	307	0.2%	-0.014	-0.003	
All Prior Cardiovascular Disease Covariates	46,268	32.1%	46,535	32.3%	-0.185	-0.004	
Asthma	10,293	7.2%	10,336	7.2%	-0.030	-0.001	
Cancer (excluding non-melanoma skin cancer)	9,635	6.7%	9,682	6.7%	-0.033	-0.001	
Chronic kidney disease (excluding end stage renal disease)	6,486	4.5%	6,564	4.6%	-0.054	-0.003	
Chronic obstructive pulmonary disease	9,148	6.4%	9,189	6.4%	-0.028	-0.001	
Dementia	2,438	1.7%	2,479	1.7%	-0.028	-0.002	
Depression	13,637	9.5%	13,869	9.6%	-0.161	-0.005	
End stage renal disease (ESRD)	1,045	0.7%	1,037	0.7%	0.006	0.001	
Fracture	4,293	3.0%	4,275	3.0%	0.013	0.001	
Human immunodeficiency virus (HIV) / acquired immunodeficiency syndrome (AIDS)	279	0.2%	297	0.2%	-0.013	-0.003	
Hyperlipidemia or lipid disorder	103,423	71.8%	103,853	72.1%	-0.299	-0.007	
Hypertension	104,373	72.5%	104,326	72.5%	0.033	0.001	
Hypoglycemia	4,841	3.4%	4,811	3.3%	0.021	0.001	
Obesity (or weight gain)	25,002	17.4%	25,019	17.4%	-0.012	0.000	
Osteoporosis	6,232	4.3%	6,266	4.4%	-0.024	-0.001	
Peripheral neuropathy	18,101	12.6%	18,075	12.6%	0.018	0.001	
Tobacco use	9,266	6.4%	9,346	6.5%	-0.056	-0.002	
All comorbidity covariates	131,481	91.3%	130,774	90.8%	0.491	0.017	
History of use:							
Alpha-glucosidase inhibitors (B)	476	0.3%	406	0.3%	0.049	0.009	
Biguanides (B)	94,274	65.5%	95,002	66.0%	-0.506	-0.011	
Other dipeptidyl peptidase-4 (DPP-4) inhibitors	273	0.2%	529	0.4%	-0.178	-0.034	
(B)							
Meglitinides (B)	4,013	2.8%	2,517	1.7%	1.039	0.070	
Saxagliptin (B)	1,990	1.4%	3,115	2.2%	-0.781	-0.059	
Sitagliptin (B)	-	0.0%	-	0.0%	0.000	-	
Pioglitazone (B)	26,141	18.2%	26,197	18.2%	-0.039	-0.001	
First-generation sulfonylureas (B)	95	0.1%	138	0.1%	-0.030	-0.011	

cder_mpl2r_wp008 Page 33 of 223



Table 1f. Baseline Characteristics of Sitagliptin vs Second-Generation Sulfonylureas with Hospitalized Heart Failure in the Sentinel Distributed Database (SDD) between August 1, 2009 and July 31, 2014, (Replication) (Matched, Aggregated), Ratio: 1:1, Caliper:0.01

	Medical Product				Covariate Balance	
	Sitagliptin		Second-Generation Sulfonylureas			
Channel and all a	No	D	Niconicon	D	Absolute Difference	Standardized Difference
Characteristic	Number	Percent 0.0%	Number	Percent 0.0%	0.000	Difference
Second-generation sulfonylureas (B) Long-acting insulins (B)	18,002	12.5%	- 17,946	12.5%	0.000	0.001
	7,807	5.4%	7,666	5.3%	0.039	0.001
Short-acting insulins (B)	-		•			
Other thiazolidinediones (B)	9,348 7,029	6.5% 4.9%	9,110	6.3% 5.1%	0.165 -0.229	0.007 -0.011
Other anti-diabetics (B)	•		7,359			
All anti-diabetics (B)	111,668	77.6%	111,841	77.7%	-0.120	-0.003
Angiotensin-converting enzyme inhibitors (B)	58,399	40.6%	58,579	40.7%	-0.125	-0.003
Alpha blockers (B)	2,524	1.8%	2,824	2.0%	-0.208	-0.015
Angiotensin receptor blockers (B)	35,170	24.4%	35,268	24.5%	-0.068	-0.002
Beta blockers (B)	38,295	26.6%	38,470	26.7%	-0.122	-0.003
Calcium channel blockers (B)	29,782	20.7%	29,886	20.8%	-0.072	-0.002
Direct vasodilators (B)	1,200	0.8%	1,415	1.0%	-0.149	-0.016
Loop diuretics (B)	14,614	10.2%	14,831	10.3%	-0.151	-0.005
Aldosterone receptor agonists (ARAs) (B)	3,430	2.4%	3,127	2.2%	0.210	0.014
Non-ARA potassium sparing diuretics (B)	5,084	3.5%	4,851	3.4%	0.162	0.009
Thiazide diuretics (B)	43,935	30.5%	43,857	30.5%	0.054	0.001
Renin inhibitors (B)	1,204	0.8%	814	0.6%	0.271	0.032
Central alpha-2 receptor agonists (B)	2,878	2.0%	3,215	2.2%	-0.234	-0.016
Reserpine and derivatives (B)	122	0.1%	107	0.1%	0.010	0.004
All anti-hypertensive agents (B)	104,361	72.5%	104,090	72.3%	0.188	0.004
Lipid lowering agents (B)	89,425	62.1%	90,155	62.6%	-0.507	-0.010
Alpha-glucosidase inhibitors (C)	269	0.2%	259	0.2%	0.007	0.002
Biguanides (C)	96,046	66.7%	96,019	66.7%	0.019	0.000
Other DPP-4 inhibitors (C)	96	0.1%	423	0.3%	-0.227	-0.054
Meglitinides (C)	2,583	1.8%	1,249	0.9%	0.927	0.081
Saxagliptin (C)	684	0.5%	2,311	1.6%	-1.130	-0.112
Sitagliptin (C)	143,956	100.0%	-	0.0%	100.000	-
Pioglitazone (C)	15,692	10.9%	15,827	11.0%	-0.094	-0.003
First-generation sulfonylureas (C)	63	0.0%	80	0.1%	-0.012	-0.005
Second-generation sulfonylureas (C)	-	0.0%	143,956	100.0%	-100.000	-
Long-acting insulins (C)	12,339	8.6%	12,281	8.5%	0.040	0.001
Short-acting insulins (C)	3,916	2.7%	3,802	2.6%	0.079	0.005
Other thiazolidinediones (C)	3,906	2.7%	3,903	2.7%	0.002	0.000
Other anti-diabetics (C)	2,085	1.4%	4,141	2.9%	-1.428	-0.098
All anti-diabetics (C)	143,956	100.0%	143,956	100.0%	0.000	-
Angiotensin-converting enzyme inhibitors (C)	46,848	32.5%	46,558	32.3%	0.201	0.004
Alpha blockers (C)	1,783	1.2%	2,098	1.5%	-0.219	-0.019
Angiotensin receptor blockers (C)	29,623	20.6%	29,642	20.6%	-0.013	0.000
Beta blockers (C)	30,638	21.3%	30,723	21.3%	-0.059	-0.001
Calcium channel blockers (C)	24,382	16.9%	24,445	17.0%	-0.044	-0.001

cder_mpl2r_wp008 Page 34 of 223



Table 1f. Baseline Characteristics of Sitagliptin vs Second-Generation Sulfonylureas with Hospitalized Heart Failure in the Sentinel Distributed Database (SDD) between August 1, 2009 and July 31, 2014, (Replication) (Matched, Aggregated), Ratio: 1:1, Caliper:0.01

	Medical Product				Covariate Balance	
	Sitagliptin		Second-Generation Sulfonylureas			
Characteristic	Number	Percent	Number	Percent	Absolute Difference	Standardized Difference
Direct vasodilators (C)	851	0.6%	983	0.7%	-0.092	-0.012
Loop diuretics (C)	9,373	6.5%	10,020	7.0%	-0.449	-0.018
Aldosterone receptor agonists (ARAs) (C)	2,289	1.6%	2,182	1.5%	0.074	0.006
Non-ARA potassium sparing diuretics (C)	3,307	2.3%	3,189	2.2%	0.082	0.006
Thiazide diuretics (C)	33,873	23.5%	33,611	23.3%	0.182	0.004
Renin inhibitors (C)	854	0.6%	480	0.3%	0.260	0.038
Central alpha-2 receptor agonists (C)	1,780	1.2%	2,154	1.5%	-0.260	-0.022
Reserpine and derivatives (C)	65	0.0%	48	0.0%	0.012	0.006
All anti-hypertensive agents (C)	93,201	64.7%	94,200	65.4%	-0.694	-0.015
Lipid lowering agents (C)	76,179	52.9%	76,561	53.2%	-0.265	-0.005
Health Service Utilization Intensity:						
Non-acute institutional stay (IS visit) during prior	4,421	3.1%	4,418	3.1%	0.002	0.000
year Any inpatient hospital encounter (IP visit) within prior 30 day	5,995	4.2%	6,160	4.3%	-0.115	-0.006
Any inpatient hospital encounter (IP visit) 31-365 days prior to index date	16,279	11.3%	16,429	11.4%	-0.104	-0.003
Any emergency room encounter (ED visit) within prior 30 days	5,951	4.1%	6,002	4.2%	-0.035	-0.002
Any emergency room encounter (ED visit) 31-365 days prior to index date	27,153	18.9%	27,271	18.9%	-0.082	-0.002
		Standard		Standard		
	Mean	Deviation	Mean	Deviation		
Mean number of ambulatory encounters (AV)	14.6	14.3	14.6	16.2	-0.038	-0.002
Mean number of emergency room encounters (ED)	0.4	1.1	0.4	1.2	-0.016	-0.013
Mean number of inpatient hospital encounters (IP)	0.2	0.7	0.2	0.7	-0.008	-0.011
Mean number of non-acute institutional encounters (IS)	0.1	0.6	0.1	0.5	0.001	0.001
Mean number of other ambulatory encounters (OA)	3.0	6.2	3.1	6.7	-0.010	-0.001
Mean number of unique drug classes	7.9	5.0	7.9	5.1	0.000	0.000
Mean number of generics	8.8	5.8	8.8	6.0	-0.037	-0.006
Mean number of filled prescriptions	34.2	28.8	33.6	29.1	0.565	0.020

cder_mpl2r_wp008 Page 35 of 223



Table 2. Effect Estimates for New Users of Sitagliptin vs New Users of Pioglitazone with Hospitalized Heart Failure in the Sentinel Distributed Database (SDD) between August 1, 2009 and July 31, 2014, (Replication) by Analysis Type

Medical Product	Number of New Users	Person Years at Risk	Average Person Days at Risk	Average Person Years at Risk	Number of Events	Incidence Rate per 1000 Person Years	Risk per 1000 New Users	Incidence Rate Difference per 1000 Person Years	Difference in Risk per 1000 New Users	Hazard Ratio (95% Confidence Interval)	Wald P-Value
Unmatched Analysi	s (Site-adjuste	d only)									
Sitagliptin	198,162	107,294.94	197.76	0.54	360	3.36	1.82	-0.97	-0.91	0.86 (0.75, 1.00)	0.047
Pioglitazone	192,595	121,443.84	230.31	0.63	525	4.32	2.73	-0.97	-0.91	0.80 (0.73, 1.00)	0.047
1:1 Matched Condit	ional Predefin	ed Analysis; Ca	liper= 0.01								
Sitagliptin	126,432	28,869.19	83.40	0.23	88	3.05	0.70	-0.73	-0.17	0.81 (0.61, 1.07)	0.135
Pioglitazone	126,432	28,869.19	83.40	0.23	109	3.78	0.86	-0.73	-0.17	0.81 (0.01, 1.07)	0.133
1:1 Matched Uncon	ditional Prede	fined Analysis;	Caliper= 0.	01							
Sitagliptin	126,432	74,854.15	216.25	0.59	219	2.93	1.73	-0.78	-0.23	0.79 (0.66, 0.94)	0.01
Pioglitazone	126,432	66,861.81	193.16	0.53	248	3.71	1.96	-0.76	-0.23	0.75 (0.00, 0.94)	0.01

cder_mpl2r_wp008 Page 36 of 223



Table 3. Effect Estimates for New Users of Sitagliptin vs New Users of Pioglitazone with Hospitalized Heart Failure in the Sentinel Distributed Database (SDD) between August 1, 2009 and July 31, 2014, (Replication) by Analysis Type and Prior Cardiovascular Disease Status

Medical Product	Number of New Users	Person Years at Risk	Average Person Days at Risk	Average Person Years at Risk	Number of Events	Incidence Rate per 1000 Person Years	Risk per 1000 New Users	Incidence Rate Difference per 1000 Person Years	Difference in Risk per 1000 New Users	Hazard Ratio (95% Confidence Interval)	Wald P-Value
No prior cardiovas	cular disease	covariates									
Unmatched Analysi	is (Site-adjuste	ed only)									
Sitagliptin	138,500	73,415.81	193.61	0.53	109	1.48	0.79	-0.80	-0.67	0.85 (0.66, 1.10)	0.215
Pioglitazone	141,355	90,275.84	233.27	0.64	206	2.28	1.46	-0.80	-0.07	0.83 (0.00, 1.10)	0.215
1:1 Matched Condi	tional Predefi	ned Analysis;	Caliper= 0.0	1							
Sitagliptin	91,162	20,435.24	81.88	0.22	23	1.13	0.25	-0.49	-0.11	0.70 (0.41, 1.19)	0.184
Pioglitazone	91,162	20,435.24	81.88	0.22	33	1.61	0.36	0.43	0.11	0.70 (0.41, 1.15)	0.104
1:1 Matched Uncor	nditional Prede	efined Analysi	is; Caliper= (0.01							
Sitagliptin	91,162	52,924.30	212.05	0.58	62	1.17	0.68	-0.56	-0.22	0.66 (0.48, 0.92)	0.015
Pioglitazone	91,162	47,423.22	190.01	0.52	82	1.73	0.90	0.50	0.22	0.00 (0.40, 0.52)	
Presence of prior c	ardiovascular	disease cova	riates								
Unmatched Analys	is (Site-adjuste	ed only)									
Sitagliptin	59,662	33,879.13	207.41	0.57	251	7.41	4.21	-2.83	-2.02	0.80 (0.67, 0.95)	0.013
Pioglitazone	51,240	31,168.00	222.17	0.61	319	10.23	6.23	-2.03	-2.02	0.80 (0.07, 0.55)	0.013
1:1 Matched Condi	tional Predefii	ned Analysis;	Caliper= 0.0	1							
Sitagliptin	35,211	8,442.46	87.58	0.24	60	7.11	1.70	-1.42	-0.34	0.83 (0.59, 1.17)	0.297
Pioglitazone	35,211	8,442.46	87.58	0.24	72	8.53	2.04	-1.72	-0.54	0.05 (0.55, 1.17)	0.237
1:1 Matched Uncor	nditional Prede	efined Analys	is; Caliper= (0.01							
Sitagliptin	35,211	21,825.79	226.40	0.62	145	6.64	4.12	-1.54	-0.34	0.81 (0.65, 1.02)	0.071
Pioglitazone	35,211	19,191.47	199.08	0.55	157	8.18	4.46	-1.54	-0.54	0.01 (0.03, 1.02)	0.071

cder_mpl2r_wp008 Page 37 of 223



Table 4. Effect Estimates for New Users of Sitagliptin vs New Users of Pioglitazone with Hospitalized Heart Failure in the Sentinel Distributed Database (SDD) between August 1, 2009 and July 31, 2014, (Replication) by Analysis Type and Sex

		Number of New	Person Years	Average Person Days	Average Person Years	Number of	Incidence Rate per 1000 Person	Risk per 1000 New	Incidence Rate Difference per 1000	Difference in Risk per 1000	Hazard Ratio (95% Confidence	Wald
Medical Product	Sex	Users	at Risk	at Risk	at Risk	Events	Years	Users	Person Years	New Users	Interval)	P-Value
Unmatched Analysis	(Site-adjus	ted only)										
Sitagliptin	Male	105,502	59,063.13	204.48	0.56	185	3.13	1.75	-0.44	-0.66	1.02 (0.83, 1.25)	0.875
Pioglitazone	Male	109,565	73,847.31	246.18	0.67	264	3.57	2.41	-0.44	-0.00	1.02 (0.83, 1.25)	0.875
1:1 Matched Conditi	onal Prede	fined Analy	sis; Caliper=	0.01								
Sitagliptin	Male	71,079	17,084.91	87.79	0.24	48	2.81	0.68	0.12	0.03	1.04 (0.70, 1.56)	0.837
Pioglitazone	Male	71,079	17,084.91	87.79	0.24	46	2.69	0.65	0.12	0.03	1.04 (0.70, 1.30)	0.657
1:1 Matched Uncond	ditional Pre	defined An	alysis; Calipe	er= 0.01								
Sitagliptin	Male	71,079	43,457.85	223.31	0.61	109	2.51	1.53	-0.37	-0.10	0.87 (0.67, 1.12)	0.28
Pioglitazone	Male	71,079	40,342.41	207.31	0.57	116	2.88	1.63	-0.37	-0.10	0.87 (0.07, 1.12)	0.28
Unmatched Analysis	(Site-adjus	ted only)										
Sitagliptin	Female	92,660	48,231.81	190.12	0.52	175	3.63	1.89	-1.86	-1.25	0.71 (0.58, 0.87)	0.001
Pioglitazone	Female	83,030	47,596.53	209.38	0.57	261	5.48	3.14	-1.80	-1.25	0.71 (0.38, 0.87)	0.001
1:1 Matched Conditi	onal Prede	fined Analy	sis; Caliper=	0.01								
Sitagliptin	Female	55,269	11,863.23	78.40	0.21	37	3.12	0.67	-2.78	-0.60	0.53 (0.35, 0.79)	0.002
Pioglitazone	Female	55,269	11,863.23	78.40	0.21	70	5.90	1.27	-2.76	-0.00	0.55 (0.55, 0.75)	0.002
1:1 Matched Uncond	ditional Pre	defined An	alysis; Calipe	er= 0.01								
Sitagliptin	Female	55,269	31,146.05	205.83	0.56	102	3.27	1.85	-1.58	-0.49	0.69 (0.53, 0.89)	0.005
Pioglitazone	Female	55,269	26,594.91	175.75	0.48	129	4.85	2.33	1.56	0.43	0.05 (0.55, 0.05)	0.005

cder_mpl2r_wp008 Page 38 of 223



Table 5. Effect Estimates for New Users of Sitagliptin vs New Users of Pioglitazone with Hospitalized Heart Failure in the Sentinel Distributed Database (SDD) between August 1, 2009 and July 31, 2014, (Replication) by Analysis Type and Age Group

		Number of	Person	Average Person	Average Person	Number	Incidence Rate per 1000	Risk per 1000	Incidence Rate Difference	Difference in Risk per	Hazard Ratio	
	Age Group	New	Years	Days	Years	of	Person	New	per 1000	1000	(95% Confidence	Wald
Medical Product	(years)	Users	at Risk	at Risk	at Risk	Events	Years	Users	Person Years	New Users	Interval)	P-Value
Unmatched Analys	sis (Site-adjus	sted only)										
Sitagliptin	18-64	145,449	75,370.13	189.27	0.52	113	1.50	0.78	0.22	0.21	0.01/0.70 1.10	0.402
Pioglitazone	18-64	136,739	81,509.75	217.72	0.60	148	1.82	1.08	-0.32	-0.31	0.91 (0.70, 1.18)	0.482
1:1 Matched Cond	litional Prede	fined Anal	ysis; Caliper	= 0.01								
Sitagliptin	18-64	95,469	20,705.14	79.21	0.22	33	1.59	0.35	-0.14	-0.03	0.92 (0.57, 1.47)	0.718
Pioglitazone	18-64	95,469	20,705.14	79.21	0.22	36	1.74	0.38	-0.14	-0.03	0.92 (0.37, 1.47)	0.716
1:1 Matched Unco	nditional Pre	defined Ar	nalysis; Calip	er= 0.01								
Sitagliptin	18-64	95,469	53,892.25	206.18	0.56	78	1.45	0.82	-0.18	-0.01	0.89 (0.65, 1.21)	0.452
Pioglitazone	18-64	95,469	48,428.67	185.28	0.51	79	1.63	0.83	-0.16	-0.01	0.89 (0.03, 1.21)	0.432
Unmatched Analys	sis (Site-adjus	sted only)										
Sitagliptin	65+	52,713	31,924.81	221.21	0.61	247	7.74	4.69	-1.70	-2.06	0.85 (0.71, 1.01)	0.064
Pioglitazone	65+	55,856	39,934.09	261.13	0.71	377	9.44	6.75	-1.70	-2.00	0.85 (0.71, 1.01)	0.004
1:1 Matched Cond	litional Prede	fined Anal	ysis; Caliper:	= 0.01								
Sitagliptin	65+	30,882	8,183.63	96.79	0.26	63	7.70	2.04	-2.08	-0.55	0.79 (0.57, 1.10)	0.156
Pioglitazone	65+	30,882	8,183.63	96.79	0.26	80	9.78	2.59	-2.00	-0.55	0.73 (0.37, 1.10)	0.130
1:1 Matched Unco	nditional Pre	defined Ar	nalysis; Calip	er= 0.01								
Sitagliptin	65+	30,882	20,833.58	246.40	0.67	144	6.91	4.66	-1.89	-0.49	0.80 (0.64, 1.00)	0.049
Pioglitazone	65+	30,882	18,072.46	213.75	0.59	159	8.80	5.15	1.05	0.43	0.00 (0.04, 1.00)	

cder_mpl2r_wp008 Page 39 of 223



Table 6. Effect Estimates for New Users of Sitagliptin vs New Users of Long-Acting Insulins with Hospitalized Heart Failure in the Sentinel Distributed Database (SDD) between August 1, 2009 and July 31, 2014, (Replication) by Analysis Type

Medical Product	Number of New Users	Person Years at Risk	Average Person Days at Risk	Average Person Years at Risk	Number of Events	Incidence Rate per 1000 Person Years	Risk per 1000 New Users	Incidence Rate Difference per 1000 Person Years	Difference in Risk per 1000 New Users	Hazard Ratio (95% Confidence Interval)	Wald P-Value
Unmatched Analysis (Si	ite-adjusted	l only)									
Sitagliptin	245,863	140,776.94	209.14	0.57	843	5.99	3.43	-13.58	-2.12	0.39 (0.35, 0.42)	<0.001
Long-Acting Insulins	313,803	89,040.48	103.64	0.28	1,742	19.56	5.55	-13.36	-2.12	0.39 (0.33, 0.42)	<0.001
1:1 Matched Condition	al Predefine	ed Analysis; C	aliper= 0.0	1							
Sitagliptin	135,871	21,792.18	58.58	0.16	229	10.51	1.69	-4.22	-0.68	0.71 (0.60, 0.85)	<0.001
Long-Acting Insulins	135,871	21,792.18	58.58	0.16	321	14.73	2.36	-4.22	-0.08	0.71 (0.00, 0.83)	\0.001
1:1 Matched Uncondition	onal Predef	ined Analysis	; Caliper= (0.01							
Sitagliptin	135,871	69,798.04	187.63	0.51	607	8.70	4.47	-4.45	0.71	0.75 (0.67, 0.85)	<0.001
Long-Acting Insulins	135,871	38,878.88	104.51	0.29	511	13.14	3.76	-4.45	0.71	0.73 (0.07, 0.83)	\0.001

cder_mpl2r_wp008 Page 40 of 223



Table 7. Effect Estimates for New Users of Sitagliptin vs New Users of Long-Acting Insulins with Hospitalized Heart Failure in the Sentinel Distributed Database (SDD) between August 1, 2009 and July 31, 2014, (Replication) by Analysis Type and Prior Cardiovascular Disease Status

Medical Product	Number of New Users	Person Years at Risk	Average Person Days at Risk	Average Person Years at Risk	Number of Events	Incidence Rate per 1000 Person Years	Risk per 1000 New Users	Incidence Rate Difference per 1000 Person Years	Difference in Risk per 1000 New Users	Hazard Ratio (95% Confidence Interval)	Wald P-Value
No prior cardiovascular	disease co	variates									
Unmatched Analysis (Si	te-adjusted	only)									
Sitagliptin	163,478	92,243.47	206.09	0.56	115	1.25	0.70	-2.54	-0.38	0.38 (0.30, 0.50)	<0.001
Long-Acting Insulins	184,373	52,859.98	104.72	0.29	200	3.78	1.08	-2.54	-0.38	0.38 (0.30, 0.30)	\0.001
1:1 Matched Conditiona	al Predefine	d Analysis; C	aliper= 0.0	1							
Sitagliptin	84,970	13,338.07	57.33	0.16	20	1.50	0.24	-1.87	-0.29	0.44 (0.26, 0.75)	0.003
Long-Acting Insulins	84,970	13,338.07	57.33	0.16	45	3.37	0.53	-1.67	-0.29	0.44 (0.20, 0.73)	0.003
1:1 Matched Uncondition	onal Predefi	ned Analysis	; Caliper=	0.01							
Sitagliptin	84,970	42,937.43	184.57	0.51	60	1.40	0.71	-2.12	-0.27	0.45 (0.32, 0.63)	<0.001
Long-Acting Insulins	84,970	23,585.17	101.38	0.28	83	3.52	0.98	2.12	0.27	0.43 (0.32, 0.03)	\0.001
Presence of prior cardio	ovascular d	isease covar	iates								
Unmatched Analysis (Si	te-adjusted	only)									
Sitagliptin	82,385	48,533.46	215.17	0.59	728	15.00	8.84	-27.62	-3.08	0.47 (0.43, 0.52)	<0.001
Long-Acting Insulins	129,430	36,180.51	102.10	0.28	1,542	42.62	11.91	-27.02	-3.00	0.47 (0.43, 0.32)	\0.001
1:1 Matched Conditiona	al Predefine	d Analysis; C	aliper= 0.0)1							
Sitagliptin	50,855	8,444.00	60.65	0.17	224	26.53	4.40	-6.16	-1.02	0.81 (0.68, 0.97)	0.02
Long-Acting Insulins	50,855	8,444.00	60.65	0.17	276	32.69	5.43	-0.10	-1.02	0.01 (0.00, 0.97)	0.02
1:1 Matched Uncondition	onal Predefi	ned Analysis	; Caliper=	0.01							
Sitagliptin	50,855	26,854.08	192.87	0.53	550	20.48	10.82	-7.59	2.46	0.82 (0.72, 0.93)	0.003
Long-Acting Insulins	50,855	15,141.66	108.75	0.30	425	28.07	8.36	-7.33	2.40	0.02 (0.72, 0.93)	0.003

cder_mpl2r_wp008 Page 41 of 223



Table 8. Effect Estimates for New Users of Sitagliptin vs New Users of Long-Acting Insulins with Hospitalized Heart Failure in the Sentinel Distributed Database (SDD) between August 1, 2009 and July 31, 2014, (Replication) by Analysis Type and Sex

							Incidence		Incidence Rate	Difference		
		Number		Average	Average		Rate per	Risk per	Difference	in		
		of	Person	Person	Person	Number	1000	1000	per 1000	Risk per	Hazard Ratio	
		New	Years	Days	Years	of	Person	New	Person	1000	(95% Confidence	Wald
Medical Product	Sex	Users	at Risk	at Risk	at Risk	Events	Years	Users	Years	New Users	Interval)	P-Value
Unmatched Analysis (Sit	te-adjusted	d only)										
Sitagliptin	Male	136,263	81,232.72	217.74	0.60	476	5.86	3.49	-14.21	-2.27	0.38 (0.33, 0.42)	<0.001
Long-Acting Insulins	Male	171,625	49,278.10	104.87	0.29	989	20.07	5.76	-14.21	-2.27	0.36 (0.33, 0.42)	<0.001
1:1 Matched Conditiona	l Predefine	ed Analysis	; Caliper= 0.	01								
Sitagliptin	Male	74,258	12,054.66	59.29	0.16	140	11.61	1.89	-3.98	-0.65	0.74 (0.60, 0.93)	0.008
Long-Acting Insulins	Male	74,258	12,054.66	59.29	0.16	188	15.60	2.53	-3.30	-0.03	0.74 (0.00, 0.93)	0.008
1:1 Matched Uncondition	nal Predef	fined Analy	sis; Caliper=	0.01								
Sitagliptin	Male	74,258	39,799.23	195.76	0.54	342	8.59	4.61	-4.86	0.69	0.74 (0.63, 0.87)	<0.001
Long-Acting Insulins	Male	74,258	21,631.30	106.40	0.29	291	13.45	3.92	-4.00	0.09	0.74 (0.03, 0.87)	<0.001
Unmatched Analysis (Sit	te-adjusted	d only)										
Sitagliptin	Female	109,600	59,544.22	198.44	0.54	367	6.16	3.35	-12.77	-1.95	0.40 (0.35, 0.46)	<0.001
Long-Acting Insulins	Female	142,178	39,762.38	102.15	0.28	753	18.94	5.30	-12.//	-1.95	0.40 (0.33, 0.46)	<0.001
1:1 Matched Conditiona	l Predefine	ed Analysis	; Caliper= 0.	01								
Sitagliptin	Female	61,552	9,613.00	57.04	0.16	99	10.30	1.61	-3.12	-0.49	0.77 (0.59, 1.00)	0.048
Long-Acting Insulins	Female	61,552	9,613.00	57.04	0.16	129	13.42	2.10	-3.12	-0.49	0.77 (0.59, 1.00)	0.046
1:1 Matched Uncondition	nal Predef	fined Analy	sis; Caliper=	0.01								
Sitagliptin	Female	61,552	29,833.32	177.03	0.48	256	8.58	4.16	-4.43	0.52	0.74 (0.61, 0.88)	0.001
Long-Acting Insulins	Female	61,552	17,213.09	102.14	0.28	224	13.01	3.64	-4.43	0.32	0.74 (0.01, 0.88)	0.001

cder_mpl2r_wp008 Page 42 of 223



Table 9. Effect Estimates for New Users of Sitagliptin vs New Users of Long-Acting Insulins with Hospitalized Heart Failure in the Sentinel Distributed Database (SDD) between August 1, 2009 and July 31, 2014, (Replication) by Analysis Type and Age Group

Medical Product	Age Group (years)	Number of New Users	Person Years at Risk	Average Person Days at Risk	Average Person Years at Risk	Number of Events	Incidence Rate per 1000 Person Years	Risk per 1000 New Users	Incidence Rate Difference per 1000 Person Years	Difference in Risk per 1000 New Users	Hazard Ratio (95% Confidence Interval)	Wald P-Value
Unmatched Analysis (Si	ite-adjusted	only)										
Sitagliptin	18-64	172,784	94,978.21	200.78	0.55	195	2.05	1.13	-7.65	-1.48	0.28 (0.23, 0.33)	<0.001
Long-Acting Insulins	18-64	210,871	56,790.85	98.37	0.27	551	9.70	2.61	-7.03	-1.40	0.28 (0.23, 0.33)	\0.001
1:1 Matched Condition	al Predefine	d Analysis;	Caliper= 0.0)1								
Sitagliptin	18-64	92,331	13,895.39	54.97	0.15	53	3.81	0.57	-3.81	-0.57	0.50 (0.36, 0.70)	<0.001
Long-Acting Insulins	18-64	92,331	13,895.39	54.97	0.15	106	7.63	1.15	-3.01	-0.57	0.30 (0.30, 0.70)	<0.001
1:1 Matched Uncondition	onal Predefi	ned Analys	sis; Caliper=	0.01								
Sitagliptin	18-64	92,331	45,045.78	178.20	0.49	133	2.95	1.44	-3.46	-0.25	0.56 (0.44, 0.71)	<0.001
Long-Acting Insulins	18-64	92,331	24,343.33	96.30	0.26	156	6.41	1.69	-3.40	-0.23	0.30 (0.44, 0.71)	<0.001
Unmatched Analysis (Si	ite-adjusted	only)										
Sitagliptin	65+	73,079	45,798.73	228.90	0.63	648	14.15	8.87	-22.78	-2.70	0.44 (0.40, 0.49)	<0.001
Long-Acting Insulins	65+	102,932	32,249.63	114.44	0.31	1,191	36.93	11.57	-22.70	-2.70	0.44 (0.40, 0.49)	<0.001
1:1 Matched Condition	al Predefine	d Analysis;	Caliper= 0.0)1								
Sitagliptin	65+	43,482	7,904.93	66.40	0.18	202	25.55	4.65	-5.19	-0.94	0.83 (0.69, 1.00)	0.052
Long-Acting Insulins	65+	43,482	7,904.93	66.40	0.18	243	30.74	5.59	-5.19	-0.94	0.83 (0.69, 1.00)	0.052
1:1 Matched Uncondition	onal Predefi	ned Analys	sis; Caliper=	0.01								
Sitagliptin	65+	43,482	24,573.77	206.42	0.57	470	19.13	10.81	-7.24	2.00	0.79 (0.69, 0.91)	<0.001
Long-Acting Insulins	65+	43,482	14,524.11	122.00	0.33	383	26.37	8.81	-7.24	2.00	0.73 (0.03, 0.91)	\0.001

cder_mpl2r_wp008 Page 43 of 223



Table 10. Effect Estimates for New Users of Sitagliptin vs New Users of Second-Generation Sulfonylureas with Hospitalized Heart Failure in the Sentinel Distributed Database (SDD) between August 1, 2009 and July 31, 2014, (Replication) by Analysis Type

Medical Product	Number of New Users	Person Years at Risk	Average Person Days at Risk	Average Person Years at Risk	Number of Events	Incidence Rate per 1000 Person Years	Risk per 1000 New Users	Incidence Rate Difference per 1000 Person Years	Difference in Risk per 1000 New Users	Hazard Ratio (95% Confidence Interval)	Wald P-Value
Unmatched Analysis (Site-adjusted o	nly)										
Sitagliptin	145,892	77,383.98	193.74	0.53	431	5.57	2.95	-4.20	-3.93	0.63 (0.57, 0.70)	<0.001
Second-Generation Sulfonylureas	502,115	353,801.91	257.36	0.70	3,455	9.77	6.88	-4.20	-3.93	0.03 (0.37, 0.70)	\0.001
1:1 Matched Conditional Predefined	Analysis; Ca	aliper= 0.01									
Sitagliptin	143,956	31,168.94	79.08	0.22	224	7.19	1.56	-0.77	-0.17	0.90 (0.75, 1.08)	0.27
Second-Generation Sulfonylureas	143,956	31,168.94	79.08	0.22	248	7.96	1.72	-0.77	-0.17	0.90 (0.73, 1.08)	0.27
1:1 Matched Unconditional Predefine	ed Analysis;	; Caliper= 0.0	1								
Sitagliptin	143,956	76,116.21	193.12	0.53	425	5.58	2.95	-1.44	-0.69	0.81 (0.72, 0.93)	0.002
Second-Generation Sulfonylureas	143,956	74,785.16	189.75	0.52	525	7.02	3.65	-1.44	-0.03	0.01 (0.72, 0.93)	0.002

cder_mpl2r_wp008 Page 44 of 223



Table 11. Effect Estimates for New Users of Sitagliptin vs New Users of Second-Generation Sulfonylureas with Hospitalized Heart Failure in the Sentinel Distributed Database (SDD) between August 1, 2009 and July 31, 2014, (Replication) by Analysis Type and Prior Cardiovascular Disease Status

Medical Product	Number of New Users	Person Years at Risk	Average Person Days at Risk	Average Person Years at Risk	Number of Events	Incidence Rate per 1000 Person Years	Risk per 1000 New Users	Incidence Rate Difference per 1000 Person Years	Difference in Risk per 1000 New Users	Hazard Ratio (95% Confidence Interval)	Wald P-Value
No prior cardiovascular disease covar	iates										
Unmatched Analysis (Site-adjusted on	ly)										
Sitagliptin	98,817	51,479.20	190.28	0.52	56	1.09	0.57	-1.51	-1.28	0.60 (0.45, 0.81)	<0.001
Second-Generation Sulfonylureas	338,299	241,139.32	260.35	0.71	626	2.60	1.85	-1.51	-1.20	0.00 (0.43, 0.81)	<0.001
1:1 Matched Conditional Predefined A	nalysis; Ca	liper= 0.01									
Sitagliptin	97,630	20,499.17	76.69	0.21	21	1.02	0.22	-0.88	-0.18	0.54 (0.32, 0.92)	0.022
Second-Generation Sulfonylureas	97,630	20,499.17	76.69	0.21	39	1.90	0.40	-0.00	-0.16	0.54 (0.52, 0.52)	0.022
1:1 Matched Unconditional Predefined	d Analysis;	Caliper= 0.01									
Sitagliptin	97,630	50,655.40	189.51	0.52	54	1.07	0.55	-0.57	-0.27	0.66 (0.47, 0.94)	0.021
Second-Generation Sulfonylureas	97,630	48,886.24	182.89	0.50	80	1.64	0.82	0.57	0.27	0.00 (0.47, 0.54)	0.021
Presence of prior cardiovascular disea	ase covaria	tes									
Unmatched Analysis (Site-adjusted on	ly)										
Sitagliptin	47,075	25,904.78	200.99	0.55	375	14.48	7.97	-10.63	-9.30	0.67 (0.60, 0.75)	<0.001
Second-Generation Sulfonylureas	163,816	112,662.59	251.20	0.69	2,829	25.11	17.27	10.03	5.50	0.07 (0.00, 0.75)	10.001
1:1 Matched Conditional Predefined A	nalysis; Ca	liper= 0.01									
Sitagliptin	46,236	10,584.58	83.61	0.23	201	18.99	4.35	-0.94	-0.22	0.95 (0.79, 1.16)	0.622
Second-Generation Sulfonylureas	46,236	10,584.58	83.61	0.23	211	19.93	4.56	-0.54	-0.22	0.93 (0.79, 1.10)	0.022
1:1 Matched Unconditional Predefined	d Analysis;	Caliper= 0.01									
Sitagliptin	46,236	25,372.24	200.43	0.55	372	14.66	8.05	-2.42	-1.58	0.86 (0.75, 0.99)	0.039
Second-Generation Sulfonylureas	46,236	26,043.87	205.74	0.56	445	17.09	9.62	-2.42	-1.50	0.00 (0.75, 0.99)	0.035

cder_mpl2r_wp008 Page 45 of 223



Table 12. Effect Estimates for New Users of Sitagliptin vs New Users of Second-Generation Sulfonylureas with Hospitalized Heart Failure in the Sentinel Distributed Database (SDD) between August 1, 2009 and July 31, 2014, (Replication) by Analysis Type and Sex

							Incidence		Incidence Rate	Difference		
		Number		Average	Average		Rate per	Risk per	Difference	in		
		of	Person	Person	Person	Number	1000	1000	per 1000	Risk per	Hazard Ratio	
		New	Years	Days	Years	of	Person	New	Person	1000	(95% Confidence	Wald
Medical Product	Sex	Users	at Risk	at Risk	at Risk	Events	Years	Users	Years	New Users	Interval)	P-Value
Unmatched Analysis (Site-adjusted o	nly)											
Sitagliptin	Male	78,518	43,519.53	202.44	0.55	231	5.31	2.94	-4.89	-4.44	0.57 (0.49, 0.66)	<0.001
Second-Generation Sulfonylureas	Male	275,934	199,735.49	264.39	0.72	2,036	10.19	7.38	-4.03	-4.44	0.57 (0.45, 0.00)	\0.001
1:1 Matched Conditional Predefined	Analysis;	Caliper= 0	.01									
Sitagliptin	Male	77,324	17,513.06	82.73	0.23	120	6.85	1.55	-2.00	-0.45	0.77 (0.61, 0.98)	0.035
Second-Generation Sulfonylureas	Male	77,324	17,513.06	82.73	0.23	155	8.85	2.00	-2.00	-0.43	0.77 (0.01, 0.98)	0.055
1:1 Matched Unconditional Predefin	ed Analys	is; Caliper	= 0.01									
Sitagliptin	Male	77,324	42,717.16	201.78	0.55	224	5.24	2.90	-2.78	-1.46	0.67 (0.56, 0.79)	<0.001
Second-Generation Sulfonylureas	Male	77,324	42,011.52	198.45	0.54	337	8.02	4.36	-2.70	-1.40	0.07 (0.30, 0.79)	<0.001
Unmatched Analysis (Site-adjusted o	nly)											
Sitagliptin	Female	67,374	33,864.45	183.59	0.50	200	5.91	2.97	-3.30	-3.31	0.74 (0.63, 0.86)	<0.001
Second-Generation Sulfonylureas	Female	226,181	154,066.41	248.80	0.68	1,419	9.21	6.27	-5.50	-3.31	0.74 (0.05, 0.86)	<0.001
1:1 Matched Conditional Predefined	Analysis;	Caliper= 0	.01									
Sitagliptin	Female	66,486	13,525.87	74.31	0.20	96	7.10	1.44	-0.37	-0.08	0.05 / 0.72 1.26\	0.722
Second-Generation Sulfonylureas	Female	66,486	13,525.87	74.31	0.20	101	7.47	1.52	-0.37	-0.08	0.95 (0.72, 1.26)	0.722
1:1 Matched Unconditional Predefin	ed Analys	is; Caliper	= 0.01									
Sitagliptin	Female	66,486	33,329.16	183.10	0.50	195	5.85	2.93	0.22	-0.06	0.99 (0.81, 1.21)	0.911
Second-Generation Sulfonylureas	Female	66,486	32,766.88	180.01	0.49	199	6.07	2.99	-0.22	-0.00	0.55 (0.61, 1.21)	0.311

cder_mpl2r_wp008 Page 46 of 223



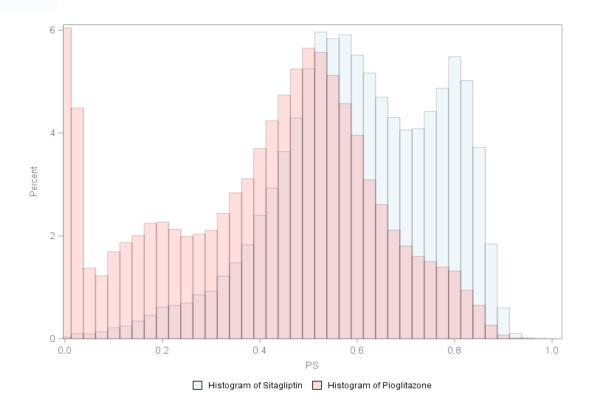
Table 13. Effect Estimates for New Users of Sitagliptin vs New Users of Second-Generation Sulfonylureas with Hospitalized Heart Failure in the Sentinel Distributed Database (SDD) between August 1, 2009 and July 31, 2014, (Replication) by Analysis Type and Age Group

	Age Group	Number of New	Person Years	Average Person Days	Average Person Years	Number of	Incidence Rate per 1000 Person	Risk per 1000 New	Incidence Rate Difference per 1000 Person	Difference in Risk per 1000	Hazard Ratio (95% Confidence	Wald
Medical Product	(years)	Users	at Risk	at Risk	at Risk	Events	Years	Users	Years	New Users	Interval)	P-Value
Unmatched Analysis (Site-adjusted or	•											
Sitagliptin	18-64	110,284	55,998.63	185.46	0.51	125	2.23	1.13	-1.70	-1.24	0.64 (0.53, 0.78)	< 0.001
Second-Generation Sulfonylureas	18-64	331,972	199,997.30	220.05	0.60	787	3.94	2.37	, 0		0.0 . (0.00, 0.70,	
1:1 Matched Conditional Predefined	Analysis;	Caliper= 0.	01									
Sitagliptin	18-64	108,618	21,879.11	73.57	0.20	65	2.97	0.60	-0.87	-0.17	0.77 (0.56, 1.07)	0.121
Second-Generation Sulfonylureas	18-64	108,618	21,879.11	73.57	0.20	84	3.84	0.77	-0.67	-0.17	0.77 (0.36, 1.07)	0.121
1:1 Matched Unconditional Predefine	ed Analysi	is; Caliper=	0.01									
Sitagliptin	18-64	108,618	54,897.96	184.61	0.51	117	2.13	1.08	-0.76	-0.27	0.78 (0.61, 0.99)	0.042
Second-Generation Sulfonylureas	18-64	108,618	50,543.49	169.96	0.47	146	2.89	1.34	-0.76	-0.27	0.78 (0.01, 0.99)	0.042
Unmatched Analysis (Site-adjusted or	nly)											
Sitagliptin	65+	35,608	21,385.36	219.36	0.60	306	14.31	8.59	-3.04	-7.09	0.76 (0.67, 0.87)	<0.001
Second-Generation Sulfonylureas	65+	170,143	153,804.61	330.18	0.90	2,668	17.35	15.68	-3.04	-7.09	0.76 (0.67, 0.87)	<0.001
1:1 Matched Conditional Predefined	Analysis;	Caliper= 0.	01									
Sitagliptin	65+	35,221	9,292.22	96.36	0.26	172	18.51	4.88	1.40	0.37	1.00 / 0.07 1.24	0.475
Second-Generation Sulfonylureas	65+	35,221	9,292.22	96.36	0.26	159	17.11	4.51	1.40	0.57	1.08 (0.87, 1.34)	0.475
1:1 Matched Unconditional Predefine	ed Analysi	s; Caliper=	0.01									
Sitagliptin	65+	35,221	21,130.19	219.12	0.60	304	14.39	8.63	0.69	1 50	0.04 (0.91 1.10)	0.466
Second-Generation Sulfonylureas	65+	35,221	23,698.75	245.76	0.67	357	15.06	10.14	-0.68	-1.50	0.94 (0.81, 1.10)	0.466

cder_mpl2r_wp008 Page 47 of 223



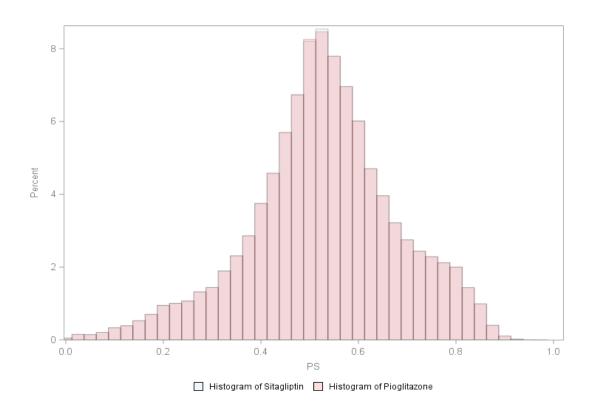
Figure 1a. Propensity Score Distributions for New Users of Sitagliptin and Pioglitazone with Hospitalized Heart Failure in the Sentinel Distributed Database (SDD) between August 1, 2009 and July 31, 2014, (Replication), Unmatched, Aggregated



cder_mpl2r_wp008 Page 48 of 223



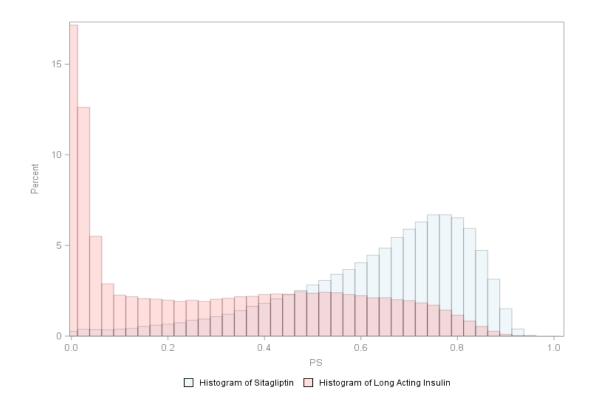
Figure 1b. Propensity Score Distributions for New Users of Sitagliptin and Pioglitazone with Hospitalized Heart Failure in the Sentinel Distributed Database (SDD) between August 1, 2009 and July 31, 2014, (Replication), Matched, Aggregated



cder_mpl2r_wp008 Page 49 of 223



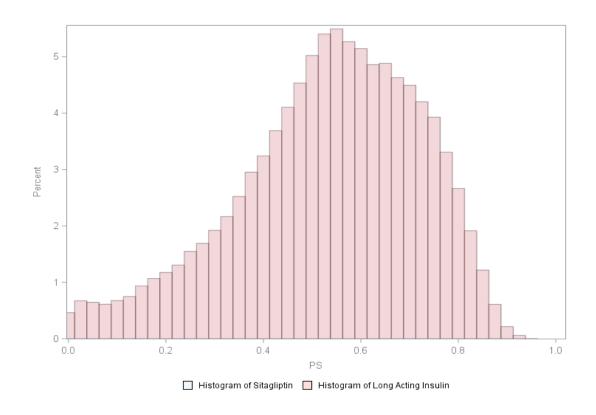
Figure 2a. Propensity Score Distributions for New Users of Sitagliptin and Long-Acting Insulins with Hospitalized Heart Failure in the Sentinel Distributed Database (SDD) between August 1, 2009 and July 31, 2014, (Replication), Unmatched, Aggregated



cder_mpl2r_wp008 Page 50 of 223



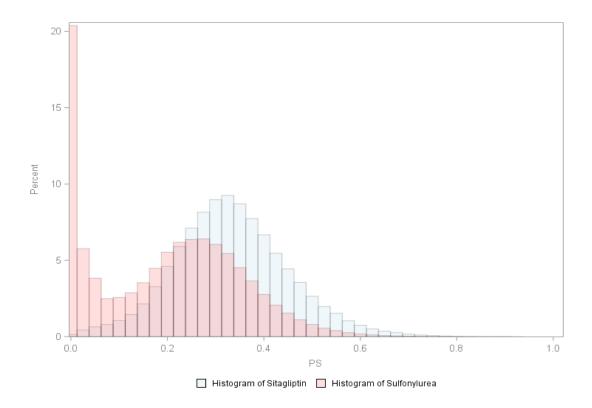
Figure 2b. Propensity Score Distributions for New Users of Sitagliptin and Long-Acting Insulins with Hospitalized Heart Failure in the Sentinel Distributed Database (SDD) between August 1, 2009 and July 31, 2014, (Replication), Matched, Aggregated



cder_mpl2r_wp008 Page 51 of 223



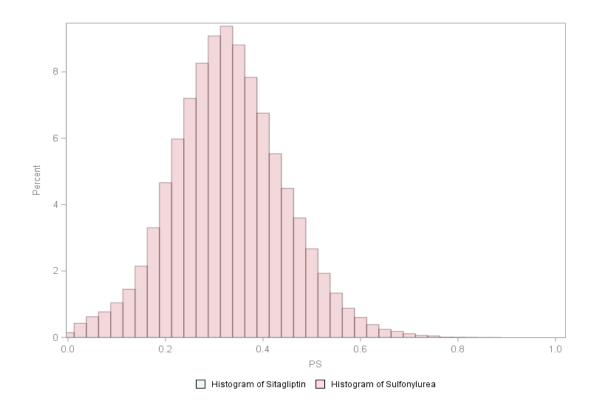
Figure 3a. Propensity Score Distributions for New Users of Sitagliptin and Second-Generation Sulfonylureas with Acute Myocardial Infarction in the Sentinel Distributed Database (SDD) between August 1, 2009 and July 31, 2014, (Replication), Unmatched, Aggregated



cder_mpl2r_wp008 Page 52 of 223



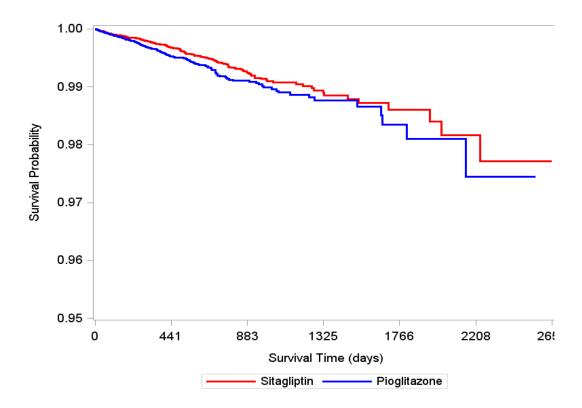
Figure 3b. Propensity Score Distributions for New Users of Sitagliptin and Second-Generation Sulfonylureas with Hospitalized Heart Failure in the Sentinel Distributed Database (SDD) between August 1, 2009 and July 31, 2014, (Replication), Matched, Aggregated



cder_mpl2r_wp008 Page 53 of 223



Figure 4. Kaplan Meier Survival Curves for Hospitalized Heart Failure, Among New Users of Sitagliptin vs Piog the Sentinel Distributed Database (SDD) between August 1, 2009 and July 31, 2014, (Replication), Uncondition Cohort



cder_mpl2r_wp008 Page 54 of 223



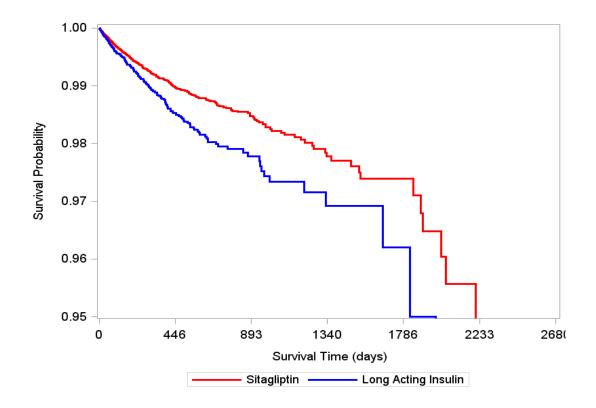
glitazone in onal Matched

50

cder_mpl2r_wp008 Page 55 of 223



Figure 5. Kaplan Meier Survival Curves for Hospitalized Heart Failure, Among New Users of Sitagliptin vs Long Insulins in the Sentinel Distributed Database (SDD) between August 1, 2009 and July 31, 2014, (Replication), Matched Cohort



cder_mpl2r_wp008 Page 56 of 223

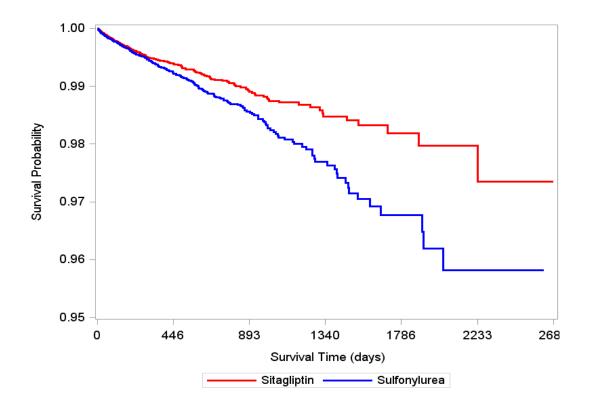


g-Acting Unconditional

0



Figure 6. Kaplan Meier Survival Curves for Hospitalized Heart Failure, Among New Users of Sitagliptin vs Section Sulfonylureas in the Sentinel Distributed Database (SDD) between August 1, 2009 and July 31, 20 (Replication), Unconditional Matched Cohort



cder_mpl2r_wp008 Page 58 of 223



ond-)14,

30



Appendix A. Dates of Available Data for Each Data Partner (DP) as of Request End Date (July 31, 2014)

DP ID ¹	DP Start Date ²	DP End Date ²
DP01	01/01/2000	03/31/2014
DP02	01/01/2004	05/31/2014
DP03	01/01/2000	12/31/2012
DP05	01/01/2006	04/30/2014
DP06	01/01/2000	06/30/2014
DP07	06/01/2007	01/31/2014
DP08	01/01/2000	12/31/2012
DP10	01/01/2000	07/31/2014
DP13	01/01/2008	06/30/2014
DP14	01/01/2000	07/31/2014
DP15	01/01/2008	12/31/2013
DP16	01/01/2000	06/30/2012
DP17	01/01/2000	06/30/2012

¹Data Partners listed contributed to the "replication" analysis; additional Data Partners contributed to the "updated" analysis. For more information on these analyses, please see the Overview.

cder_mpl2r_wp008 Page 60 of 223

²The start and end dates are based on the minimum and maximum dates within each DP. The month with the maximum date must have at least 80% of the number of records in the previous month.



Appendix B. List of Generic Names of Medical Products Used to Define Exposure and Incidence Criteria in this Report

Generic Name

Saxagliptin

saxagliptin HCl

saxagliptin HCI/metformin HCI

Sitagliptin

sitagliptin phos/metformin HCl

sitagliptin/simvastatin

sitagliptin phosphate

Long-Acting Insulin

hum insulin nph/reg insulin hm

insulin glargine, hum.rec.anlog

insulin nph human semi-syn

insulin nph s-s/reg insuln s-s

insuln asp prt/insulin aspart

nph, human insulin isophane

insulin detemir

insulin npl/insulin lispro

ins zn,bf (p)/ins zn,pk (p)

insul,pk pure/insul nph,pk-p

insulin isophane nph,bf-pk

insulin protamine zinc, beef

insulin protamine zn, beef (p)

insulin protamine zn,bf-pk

insulin protamine zn, pork (p)

insulin zinc beef

insulin zinc ext, beef (p)

insulin zinc extend human rec

insulin zinc extended, beef

insulin zinc extended,bf-pk

insulin zinc human rec

insulin zinc human semi-syn

insulin zinc prompt, beef

insulin zinc prompt,bf-pk

insulin zinc prompt, pork pure

insulin zinc, beef purified

insulin zinc, beef-pork

insulin zinc, pork purified

Pioglitazone

alogliptin benz/pioglitzone

pioglitazone HCl

pioglitazone HCI/metformin HCI

pioglitazone HCl/glimepiride

Second Generation Sulfonylurea

glipizide/metformin HCl

glyburide/metformin HCl

pioglitazone HCl/glimepiride

glimepiride

glipizide

cder_mpl2r_wp008 Page 61 of 223



Appendix B. List of Generic Names of Medical Products Used to Define Exposure and Incidence Criteria in this Report

Generic Name

glyburide glyburide,micronized rosiglitazone/glimepiride

cder_mpl2r_wp008 Page 62 of 223



Code	Description	Code Type	Code Category
	Diabetes		
250	Diabetes mellitus	ICD-9-CM	Diagnosis
250.0	Diabetes mellitus without mention of complication	ICD-9-CM	Diagnosis
250.00	Diabetes mellitus without mention of complication, type II or unspecified type, not stated as uncontrolled	ICD-9-CM	Diagnosis
250.01	Diabetes mellitus without mention of complication, type I [juvenile type], not stated as uncontrolled	ICD-9-CM	Diagnosis
250.02	Diabetes mellitus without mention of complication, type II or unspecified type, uncontrolled	ICD-9-CM	Diagnosis
250.03	Diabetes mellitus without mention of complication, type I [juvenile type], uncontrolled	ICD-9-CM	Diagnosis
250.1	Diabetes with ketoacidosis	ICD-9-CM	Diagnosis
250.10	Diabetes with ketoacidosis, type II or unspecified type, not stated as uncontrolled	ICD-9-CM	Diagnosis
250.11	Diabetes with ketoacidosis, type I [juvenile type], not stated as uncontrolled	ICD-9-CM	Diagnosis
250.12	Diabetes with ketoacidosis, type II or unspecified type, uncontrolled	ICD-9-CM	Diagnosis
250.13	Diabetes with ketoacidosis, type I [juvenile type], uncontrolled	ICD-9-CM	Diagnosis
250.2	Diabetes with hyperosmolarity	ICD-9-CM	Diagnosis
250.20	Diabetes with hyperosmolarity, type II or unspecified type, not stated as uncontrolled	ICD-9-CM	Diagnosis
250.21	Diabetes with hyperosmolarity, type I [juvenile type], not stated as uncontrolled	ICD-9-CM	Diagnosis
250.22	Diabetes with hyperosmolarity, type II or unspecified type, uncontrolled	ICD-9-CM	Diagnosis
250.23	Diabetes with hyperosmolarity, type I [juvenile type], uncontrolled	ICD-9-CM	Diagnosis
250.3	Diabetes with other coma	ICD-9-CM	Diagnosis
250.30	Diabetes with other coma, type II or unspecified type, not stated as uncontrolled	ICD-9-CM	Diagnosis
250.31	Diabetes with other coma, type I [juvenile type], not stated as uncontrolled	ICD-9-CM	Diagnosis
250.32	Diabetes with other coma, type II or unspecified type, uncontrolled	ICD-9-CM	Diagnosis
250.33	Diabetes with other coma, type I [juvenile type], uncontrolled	ICD-9-CM	Diagnosis
250.4	Diabetes with renal manifestations	ICD-9-CM	Diagnosis
250.40	Diabetes with renal manifestations, type II or unspecified type, not stated as uncontrolled	ICD-9-CM	Diagnosis
250.41	Diabetes with renal manifestations, type I [juvenile type], not stated as uncontrolled	ICD-9-CM	Diagnosis
250.42	Diabetes with renal manifestations, type II or unspecified type, uncontrolled	ICD-9-CM	Diagnosis
250.43	Diabetes with renal manifestations, type I [juvenile type], uncontrolled	ICD-9-CM	Diagnosis
250.5	Diabetes with ophthalmic manifestations	ICD-9-CM	Diagnosis
250.50	Diabetes with ophthalmic manifestations, type II or unspecified type, not stated as uncontrolled	ICD-9-CM	Diagnosis
250.51	Diabetes with ophthalmic manifestations, type I [juvenile type], not stated as uncontrolled	ICD-9-CM	Diagnosis
250.52	Diabetes with ophthalmic manifestations, type II or unspecified type, uncontrolled	ICD-9-CM	Diagnosis
250.53	Diabetes with ophthalmic manifestations, type I [juvenile type], uncontrolled	ICD-9-CM	Diagnosis
250.6	Diabetes with neurological manifestations	ICD-9-CM	Diagnosis
250.60	Diabetes with neurological manifestations, type II or unspecified type, not stated as uncontrolled	ICD-9-CM	Diagnosis

cder_mpl2r_wp008 Page 63 of 223



Appendix C. List of International Classification of Diseases, Ninth Revision, Clinical Modification (ICD-9-CM) Diagnosis Codes Used to Define Inclusion and Exclusion Criteria in this Report

Code	Description	Code Type	Code Category
250.6	Diabetes with neurological manifestations, type I [juvenile type], not stated as	ICD-9-CM	Diagnosis
	uncontrolled		
250.6	2 Diabetes with neurological manifestations, type II or unspecified type, uncontrolled	ICD-9-CM	Diagnosis
2=0.6		100 0 014	
250.6		ICD-9-CM	Diagnosis
250.7	Diabetes with peripheral circulatory disorders	ICD-9-CM	Diagnosis
250.7	 Diabetes with peripheral circulatory disorders, type II or unspecified type, not stated as uncontrolled 	ICD-9-CM	Diagnosis
250.7	Diabetes with peripheral circulatory disorders, type I [juvenile type], not stated as uncontrolled	ICD-9-CM	Diagnosis
250.7	2 Diabetes with peripheral circulatory disorders, type II or unspecified type, uncontrolled	ICD-9-CM	Diagnosis
250.7	B Diabetes with peripheral circulatory disorders, type I [juvenile type], uncontrolled	ICD-9-CM	Diagnosis
250.8	Diabetes with other specified manifestations	ICD-9-CM	Diagnosis
250.8	Diabetes with other specified manifestations, type II or unspecified type, not stated as uncontrolled	ICD-9-CM	Diagnosis
250.8	Diabetes with other specified manifestations, type I [juvenile type], not stated as uncontrolled	ICD-9-CM	Diagnosis
250.8	Diabetes with other specified manifestations, type II or unspecified type, uncontrolled	ICD-9-CM	Diagnosis
250.8	Diabetes with other specified manifestations, type I [juvenile type], uncontrolled	ICD-9-CM	Diagnosis
250.9	Diabetes with unspecified complication	ICD-9-CM	Diagnosis
250.9	Diabetes with unspecified complication, type II or unspecified type, not stated as uncontrolled	ICD-9-CM	Diagnosis
250.9	Diabetes with unspecified complication, type I [juvenile type], not stated as uncontrolled	ICD-9-CM	Diagnosis
250.9	Diabetes with unspecified complication, type II or unspecified type, uncontrolled	ICD-9-CM	Diagnosis
250.9	B Diabetes with unspecified complication, type I [juvenile type], uncontrolled	ICD-9-CM	Diagnosis
	Congestive Heart Failure		
402.0		ICD-9-CM	Diagnosis
402.1	5 /1	ICD-9-CM	Diagnosis
402.9	, , , , , , , , , , , , , , , , , , , ,	ICD-9-CM	Diagnosis
404.0	Hypertensive heart and chronic kidney disease, malignant, with heart failure and with chronic kidney disease stage I through stage IV, or unspecified	ICD-9-CM	Diagnosis
404.0	Hypertensive heart and chronic kidney disease, malignant, with heart failure and with chronic kidney disease stage V or end stage renal disease	ICD-9-CM	Diagnosis
404.1	Hypertensive heart and chronic kidney disease, benign, with heart failure and with chronic kidney disease stage I through stage IV, or unspecified	ICD-9-CM	Diagnosis
404.1	Hypertensive heart and chronic kidney disease, benign, with heart failure and chronic kidney disease stage V or end stage renal disease	ICD-9-CM	Diagnosis
404.9	Hypertensive heart and chronic kidney disease, unspecified, with heart failure and with chronic kidney disease stage I through stage IV, or unspecified	ICD-9-CM	Diagnosis
404.9	B Hypertensive heart and chronic kidney disease, unspecified, with heart failure and chronic kidney disease stage V or end stage renal disease	ICD-9-CM	Diagnosis
428	Heart failure	ICD-9-CM	Diagnosis
428.0	Congestive heart failure, unspecified	ICD-9-CM	Diagnosis

cder_mpl2r_wp008 Page 64 of 223



Appendix C. List of International Classification of Diseases, Ninth Revision, Clinical Modification (ICD-9-CM) Diagnosis Codes Used to Define Inclusion and Exclusion Criteria in this Report

Code	Description	Code Type	Code Category
428.1	Left heart failure	ICD-9-CM	Diagnosis
428.2	Systolic heart failure	ICD-9-CM	Diagnosis
428.20	Unspecified systolic heart failure	ICD-9-CM	Diagnosis
428.21	Acute systolic heart failure	ICD-9-CM	Diagnosis
428.22	Chronic systolic heart failure	ICD-9-CM	Diagnosis
428.23	Acute on chronic systolic heart failure	ICD-9-CM	Diagnosis
428.3	Diastolic heart failure	ICD-9-CM	Diagnosis
428.30	Unspecified diastolic heart failure	ICD-9-CM	Diagnosis
428.31	Acute diastolic heart failure	ICD-9-CM	Diagnosis
428.32	Chronic diastolic heart failure	ICD-9-CM	Diagnosis
428.33	Acute on chronic diastolic heart failure	ICD-9-CM	Diagnosis
428.4	Combined systolic and diastolic heart failure	ICD-9-CM	Diagnosis
428.40	Unspecified combined systolic and diastolic heart failure	ICD-9-CM	Diagnosis
428.41	Acute combined systolic and diastolic heart failure	ICD-9-CM	Diagnosis
428.42	Chronic combined systolic and diastolic heart failure	ICD-9-CM	Diagnosis
428.43	Acute on chronic combined systolic and diastolic heart failure	ICD-9-CM	Diagnosis
428.9	Unspecified heart failure	ICD-9-CM	Diagnosis
	End of Pregnancy		
630	Hydatidiform mole	ICD-9-CM	Diagnosis
631	Other abnormal product of conception	ICD-9-CM	Diagnosis
631.0	Inappropriate change in quantitative human chorionic gonadotropin (hCG) in early	ICD-9-CM	Diagnosis
	pregnancy		
631.8	Other abnormal products of conception	ICD-9-CM	Diagnosis
632	Missed abortion	ICD-9-CM	Diagnosis
633	Ectopic pregnancy	ICD-9-CM	Diagnosis
633.0	Abdominal pregnancy	ICD-9-CM	Diagnosis
633.00	Abdominal pregnancy without intrauterine pregnancy	ICD-9-CM	Diagnosis
633.01	Abdominal pregnancy with intrauterine pregnancy	ICD-9-CM	Diagnosis
633.1	Tubal pregnancy	ICD-9-CM	Diagnosis
633.10	Tubal pregnancy without intrauterine pregnancy	ICD-9-CM	Diagnosis
633.11	Tubal pregnancy with intrauterine pregnancy	ICD-9-CM	Diagnosis
633.2	Ovarian pregnancy	ICD-9-CM	Diagnosis
633.20	Ovarian pregnancy without intrauterine pregnancy	ICD-9-CM	Diagnosis
633.21	Ovarian pregnancy with intrauterine pregnancy	ICD-9-CM	Diagnosis
633.8	Other ectopic pregnancy	ICD-9-CM	Diagnosis
633.80	Other ectopic pregnancy without intrauterine pregnancy	ICD-9-CM	Diagnosis
633.81	Other ectopic pregnancy with intrauterine pregnancy	ICD-9-CM	Diagnosis
633.9	Unspecified ectopic pregnancy	ICD-9-CM	Diagnosis
633.90	Unspecified ectopic pregnancy without intrauterine pregnancy	ICD-9-CM	Diagnosis
633.91	Unspecified ectopic pregnancy with intrauterine pregnancy	ICD-9-CM	Diagnosis
634	Spontaneous abortion	ICD-9-CM	Diagnosis
634.0	Spontaneous abortion complicated by genital tract and pelvic infection	ICD-9-CM	Diagnosis
634.00	Unspecified spontaneous abortion complicated by genital tract and pelvic infection	ICD-9-CM	Diagnosis
634.01	Incomplete spontaneous abortion complicated by genital tract and pelvic infection	ICD-9-CM	Diagnosis

cder_mpl2r_wp008 Page 65 of 223



Code	Description	Code Type	Code Category
634.02	Complete spontaneous abortion complicated by genital tract and pelvic infection	ICD-9-CM	Diagnosis
634.1	Spontaneous abortion complicated by delayed or excessive hemorrhage	ICD-9-CM	Diagnosis
634.10	Unspecified spontaneous abortion complicated by delayed or excessive hemorrhage	ICD-9-CM	Diagnosis
634.11	Incomplete spontaneous abortion complicated by delayed or excessive hemorrhage	ICD-9-CM	Diagnosis
634.12	Complete spontaneous abortion complicated by delayed or excessive hemorrhage	ICD-9-CM	Diagnosis
634.2	Spontaneous abortion complicated by damage to pelvic organs or tissues	ICD-9-CM	Diagnosis
634.20	Unspecified spontaneous abortion complicated by damage to pelvic organs or tissues	ICD-9-CM	Diagnosis
634.21	Incomplete spontaneous abortion complicated by damage to pelvic organs or tissues	ICD-9-CM	Diagnosis
634.22	Complete spontaneous abortion complicated by damage to pelvic organs or tissues	ICD-9-CM	Diagnosis
634.3	Spontaneous abortion complicated by renal failure	ICD-9-CM	Diagnosis
634.30	Unspecified spontaneous abortion complicated by renal failure	ICD-9-CM	Diagnosis
634.31	Incomplete spontaneous abortion complicated by renal failure	ICD-9-CM	Diagnosis
634.32	Complete spontaneous abortion complicated by renal failure	ICD-9-CM	Diagnosis
634.4	Spontaneous abortion complicated by metabolic disorder	ICD-9-CM	Diagnosis
634.40	Unspecified spontaneous abortion complicated by metabolic disorder	ICD-9-CM	Diagnosis
634.41	Incomplete spontaneous abortion complicated by metabolic disorder	ICD-9-CM	Diagnosis
634.42	Complete spontaneous abortion complicated by metabolic disorder	ICD-9-CM	Diagnosis
634.5	Spontaneous abortion complicated by shock	ICD-9-CM	Diagnosis
634.50	Unspecified spontaneous abortion complicated by shock	ICD-9-CM	Diagnosis
634.51	Incomplete spontaneous abortion complicated by shock	ICD-9-CM	Diagnosis
634.52	Complete spontaneous abortion complicated by shock	ICD-9-CM	Diagnosis
634.6	Spontaneous abortion complicated by embolism	ICD-9-CM	Diagnosis
634.60	Unspecified spontaneous abortion complicated by embolism	ICD-9-CM	Diagnosis
634.61	Incomplete spontaneous abortion complicated by embolism	ICD-9-CM	Diagnosis
634.62	Complete spontaneous abortion complicated by embolism	ICD-9-CM	Diagnosis
634.7	Spontaneous abortion with other specified complications	ICD-9-CM	Diagnosis
634.70	Unspecified spontaneous abortion with other specified complications	ICD-9-CM	Diagnosis
634.71	Incomplete spontaneous abortion with other specified complications	ICD-9-CM	Diagnosis
634.72	Complete spontaneous abortion with other specified complications	ICD-9-CM	Diagnosis
634.8	Spontaneous abortion with unspecified complication	ICD-9-CM	Diagnosis
634.80	Unspecified spontaneous abortion with unspecified complication	ICD-9-CM	Diagnosis
634.81	Incomplete spontaneous abortion with unspecified complication	ICD-9-CM	Diagnosis
634.82	Complete spontaneous abortion with unspecified complication	ICD-9-CM	Diagnosis
634.9	Spontaneous abortion without mention of complication	ICD-9-CM	Diagnosis
634.90	Unspecified spontaneous abortion without mention of complication	ICD-9-CM	Diagnosis
634.91	Incomplete spontaneous abortion without mention of complication	ICD-9-CM	Diagnosis
634.92	Complete spontaneous abortion without mention of complication	ICD-9-CM	Diagnosis
635	Legally induced abortion	ICD-9-CM	Diagnosis
635.0	Legally induced abortion complicated by genital tract and pelvic infection	ICD-9-CM	Diagnosis
635.00	Unspecified legally induced abortion complicated by genital tract and pelvic infection	ICD-9-CM	Diagnosis
555.00	2 2	.52 5 6	

cder_mpl2r_wp008 Page 66 of 223



Code	Description	Code Type	Code Category
635.01	Incomplete legally induced abortion complicated by genital tract and pelvic infection	ICD-9-CM	Diagnosis
635.02	Complete legally induced abortion complicated by genital tract and pelvic infection	ICD-9-CM	Diagnosis
635.1	Legally induced abortion complicated by delayed or excessive hemorrhage	ICD-9-CM	Diagnosis
635.10	Unspecified legally induced abortion complicated by delayed or excessive hemorrhage	ICD-9-CM	Diagnosis
635.11	Incomplete legally induced abortion complicated by delayed or excessive hemorrhage	ICD-9-CM	Diagnosis
635.12	Complete legally induced abortion complicated by delayed or excessive hemorrhage	ICD-9-CM	Diagnosis
635.2	Legally induced abortion complicated by damage to pelvic organs or tissues	ICD-9-CM	Diagnosis
635.20	Unspecified legally induced abortion complicated by damage to pelvic organs or tissues	ICD-9-CM	Diagnosis
635.21	Legally induced abortion complicated by damage to pelvic organs or tissues, incomplete	ICD-9-CM	Diagnosis
635.22	Complete legally induced abortion complicated by damage to pelvic organs or tissues	ICD-9-CM	Diagnosis
635.3	Legally induced abortion complicated by renal failure	ICD-9-CM	Diagnosis
635.30	Unspecified legally induced abortion complicated by renal failure	ICD-9-CM	Diagnosis
635.31	Incomplete legally induced abortion complicated by renal failure	ICD-9-CM	Diagnosis
635.32	Complete legally induced abortion complicated by renal failure	ICD-9-CM	Diagnosis
635.4	Legally induced abortion complicated by metabolic disorder	ICD-9-CM	Diagnosis
635.40	Unspecified legally induced abortion complicated by metabolic disorder	ICD-9-CM	Diagnosis
635.41	Incomplete legally induced abortion complicated by metabolic disorder	ICD-9-CM	Diagnosis
635.42	Complete legally induced abortion complicated by metabolic disorder	ICD-9-CM	Diagnosis
635.5	Legally induced abortion complicated by shock	ICD-9-CM	Diagnosis
635.50	Unspecified legally induced abortion complicated by shock	ICD-9-CM	Diagnosis
635.51	Legally induced abortion, complicated by shock, incomplete	ICD-9-CM	Diagnosis
635.52	Complete legally induced abortion complicated by shock	ICD-9-CM	Diagnosis
635.6	Legally induced abortion complicated by embolism	ICD-9-CM	Diagnosis
635.60	Unspecified legally induced abortion complicated by embolism	ICD-9-CM	Diagnosis
635.61	Incomplete legally induced abortion complicated by embolism	ICD-9-CM	Diagnosis
635.62	Complete legally induced abortion complicated by embolism	ICD-9-CM	Diagnosis
635.7	Legally induced abortion with other specified complications	ICD-9-CM	Diagnosis
635.70	Unspecified legally induced abortion with other specified complications	ICD-9-CM	Diagnosis
635.71	Incomplete legally induced abortion with other specified complications	ICD-9-CM	Diagnosis
635.72	Complete legally induced abortion with other specified complications	ICD-9-CM	Diagnosis
635.8	Legally induced abortion with unspecified complication	ICD-9-CM	Diagnosis
635.80	Unspecified legally induced abortion with unspecified complication	ICD-9-CM	Diagnosis
635.81	Incomplete legally induced abortion with unspecified complication	ICD-9-CM	Diagnosis
635.82	Complete legally induced abortion with unspecified complication	ICD-9-CM	Diagnosis
635.9	Legally induced abortion without mention of complication	ICD-9-CM	Diagnosis
635.90	Unspecified legally induced abortion without mention of complication	ICD-9-CM	Diagnosis
635.91	Incomplete legally induced abortion without mention of complication	ICD-9-CM	Diagnosis
635.92	Complete legally induced abortion without mention of complication	ICD-9-CM	Diagnosis

cder_mpl2r_wp008 Page 67 of 223



Code	Description	Code Type	Code Category
636	Illegally induced abortion	ICD-9-CM	Diagnosis
636.0	Illegally induced abortion complicated by genital tract and pelvic infection	ICD-9-CM	Diagnosis
636.00	Unspecified illegally induced abortion complicated by genital tract and pelvic infection	ICD-9-CM	Diagnosis
626.01	Incomplete illegally induced abortion complicated by genital tract and pelvic infection	ICD 0 CM	Diagnosis
636.01	incomplete inegally induced abortion complicated by genital tract and pervic infection	ICD-9-CM	Diagnosis
636.02	Complete illegally induced abortion complicated by genital tract and pelvic infection	ICD-9-CM	Diagnosis
636.1	Illegally induced abortion complicated by delayed or excessive hemorrhage	ICD-9-CM	Diagnosis
636.10	Unspecified illegally induced abortion complicated by delayed or excessive hemorrhage	ICD-9-CM	Diagnosis
636.11	Incomplete illegally induced abortion complicated by delayed or excessive hemorrhage	ICD-9-CM	Diagnosis
636.12	Complete illegally induced abortion complicated by delayed or excessive hemorrhage	ICD-9-CM	Diagnosis
636.2	Illegally induced abortion complicated by damage to pelvic organs or tissue	ICD-9-CM	Diagnosis
636.20	Unspecified illegally induced abortion complicated by damage to pelvic organs or tissues	ICD-9-CM	Diagnosis
			_
636.21	Incomplete illegally induced abortion complicated by damage to pelvic organs or tissues	ICD-9-CM	Diagnosis
636.22	Complete illegally induced abortion complicated by damage to pelvic organs or tissues	ICD-9-CM	Diagnosis
636.3	Illegally induced abortion complicated by renal failure	ICD-9-CM	Diagnosis
636.30	Unspecified illegally induced abortion complicated by renal failure	ICD-9-CM	Diagnosis
636.31	Incomplete illegally induced abortion complicated by renal failure	ICD-9-CM	Diagnosis
636.32	Complete illegally induced abortion complicated by renal failure	ICD-9-CM	Diagnosis
636.4	Illegally induced abortion complicated by metabolic disorder	ICD-9-CM	Diagnosis
636.40	Unspecified illegally induced abortion complicated by metabolic disorder	ICD-9-CM	Diagnosis
636.41	Incomplete illegally induced abortion complicated by metabolic disorder	ICD-9-CM	Diagnosis
636.42	Complete illegally induced abortion complicated by metabolic disorder	ICD-9-CM	Diagnosis
636.5	Illegally induced abortion complicated by shock	ICD-9-CM	Diagnosis
636.50	Unspecified illegally induced abortion complicated by shock	ICD-9-CM	Diagnosis
636.51	Incomplete illegally induced abortion complicated by shock	ICD-9-CM	Diagnosis
636.52	Complete illegally induced abortion complicated by shock	ICD-9-CM	Diagnosis
636.6	Illegally induced abortion complicated by embolism	ICD-9-CM	Diagnosis
636.60	Unspecified illegally induced abortion complicated by embolism	ICD-9-CM	Diagnosis
636.61	Incomplete illegally induced abortion complicated by embolism	ICD-9-CM	Diagnosis
636.62	Complete illegally induced abortion complicated by embolism	ICD-9-CM	Diagnosis
636.7	Illegally induced abortion with other specified complications	ICD-9-CM	Diagnosis
636.70	Unspecified illegally induced abortion with other specified complications	ICD-9-CM	Diagnosis
636.71	Incomplete illegally induced abortion with other specified complications	ICD-9-CM	Diagnosis
636.72	Complete illegally induced abortion with other specified complications	ICD-9-CM	Diagnosis
636.8	Illegally induced abortion with unspecified complication	ICD-9-CM	Diagnosis
636.80	Unspecified illegally induced abortion with unspecified complication	ICD-9-CM	Diagnosis
636.81	Incomplete illegally induced abortion with unspecified complication	ICD-9-CM	Diagnosis
636.82	Complete illegally induced abortion with unspecified complication	ICD-9-CM	Diagnosis

cder_mpl2r_wp008 Page 68 of 223



Code	Description	Code Type	Code Category
636.9	Illegally induced abortion without mention of complication	ICD-9-CM	Diagnosis
636.90	Unspecified illegally induced abortion without mention of complication	ICD-9-CM	Diagnosis
636.91	Incomplete illegally induced abortion without mention of complication	ICD-9-CM	Diagnosis
636.92	Complete illegally induced abortion without mention of complication	ICD-9-CM	Diagnosis
637	Abortion, unspecified as to legality	ICD-9-CM	Diagnosis
637.0	Abortion, unspecified as to legality, complicated by genital tract and pelvic infection	ICD-9-CM	Diagnosis
637.00	Abortion, unspecified as to completion or legality, complicated by genital tract and pelvic infection	ICD-9-CM	Diagnosis
637.01	Abortion, unspecified as to legality, incomplete, complicated by genital tract and pelvic infection	ICD-9-CM	Diagnosis
637.02	Abortion, unspecified as to legality, complete, complicated by genital tract and pelvic infection	ICD-9-CM	Diagnosis
637.1	Abortion, unspecified as to legality, complicated by delayed or excessive hemorrhage	ICD-9-CM	Diagnosis
637.10	Abortion, unspecified as to completion or legality, complicated by delayed or excessive hemorrhage	ICD-9-CM	Diagnosis
637.11	Abortion, unspecified as to legality, incomplete, complicated by delayed or excessive hemorrhage	ICD-9-CM	Diagnosis
637.12	Abortion, unspecified as to legality, complete, complicated by delayed or excessive hemorrhage	ICD-9-CM	Diagnosis
637.2	Abortion, unspecified as to legality, complicated by damage to pelvic organs or tissues	ICD-9-CM	Diagnosis
637.20	Abortion, unspecified as to completion or legality, complicated by damage to pelvic organs or tissues	ICD-9-CM	Diagnosis
637.21	Abortion, unspecified as to legality, incomplete, complicated by damage to pelvic organs or tissues	ICD-9-CM	Diagnosis
637.22	Abortion, unspecified as to legality, complete, complicated by damage to pelvic organs or tissues	ICD-9-CM	Diagnosis
637.3	Abortion, unspecified as to legality, complicated by renal failure	ICD-9-CM	Diagnosis
637.30	Abortion, unspecified as to completion or legality, complicated by renal failure	ICD-9-CM	Diagnosis
637.31	Abortion, unspecified as to legality, incomplete, complicated by renal failure	ICD-9-CM	Diagnosis
637.32	Abortion, unspecified as to legality, complete, complicated by renal failure	ICD-9-CM	Diagnosis
637.4	Abortion, unspecified as to legality, complicated by metabolic disorder	ICD-9-CM	Diagnosis
637.40	Abortion, unspecified as to completion or legality, complicated by metabolic disorder	ICD-9-CM	Diagnosis
637.41	Abortion, unspecified as to legality, incomplete, complicated by metabolic disorder	ICD-9-CM	Diagnosis
637.42	Abortion, unspecified as to legality, complete, complicated by metabolic disorder	ICD-9-CM	Diagnosis
637.5	Abortion, unspecified as to legality, complicated by shock	ICD-9-CM	Diagnosis
637.50	Abortion, unspecified as to completion or legality, complicated by shock	ICD-9-CM	Diagnosis
637.51	Abortion, unspecified as to legality, incomplete, complicated by shock	ICD-9-CM	Diagnosis
637.52	Abortion, unspecified as to legality, complete, complicated by shock	ICD-9-CM	Diagnosis
637.6	Abortion, unspecified as to legality, complicated by embolism	ICD-9-CM	Diagnosis
637.60	Abortion, unspecified as to completion or legality, complicated by embolism	ICD-9-CM	Diagnosis
637.61	Abortion, unspecified as to legality, incomplete, complicated by embolism	ICD-9-CM	Diagnosis
			-

cder_mpl2r_wp008 Page 69 of 223



637.62 Abortion, unspecified as to legality, complete, complicated by embolism 637.7 Abortion, unspecified as to legality, with other specified complications 637.70 Abortion, unspecified as to completion or legality, with other specified complications 637.71 Abortion, unspecified as to legality, incomplete, with other specified complications 637.72 Abortion, unspecified as to legality, complete, with other specified complications 637.8 Abortion, unspecified as to legality, with unspecified complication 637.80 Abortion, unspecified as to completion or legality, with unspecified complication 637.81 Abortion, unspecified as to legality, incomplete, with unspecified complication 637.82 Abortion, unspecified as to legality, incomplete, with unspecified complication 637.83 Abortion, unspecified as to legality, complete, with unspecified complication 637.84 Abortion, unspecified as to legality, with unspecified complication 637.85 Abortion, unspecified as to legality, without mention of complication 637.86 Abortion, unspecified as to legality, without mention of complication 637.87 Abortion, unspecified as to legality, without mention of complication 637.98 Abortion, unspecified as to legality, without mention of legality legality legality legality legality legality legality legality legality
Abortion, unspecified as to legality, incomplete, with other specified complications ICD-9-CM Diagnosis Abortion, unspecified as to legality, incomplete, with other specified complications ICD-9-CM Diagnosis Abortion, unspecified as to legality, complete, with other specified complications ICD-9-CM Diagnosis Abortion, unspecified as to legality, with unspecified complication ICD-9-CM Diagnosis Abortion, unspecified as to completion or legality, with unspecified complication ICD-9-CM Diagnosis Abortion, unspecified as to legality, incomplete, with unspecified complication ICD-9-CM Diagnosis Abortion, unspecified as to legality, complete, with unspecified complication ICD-9-CM Diagnosis Abortion, unspecified as to legality, without mention of complication ICD-9-CM Diagnosis ON-9-CM Diagnosis
Abortion, unspecified as to legality, complete, with other specified complications ICD-9-CM Diagnosis Abortion, unspecified as to legality, complete, with other specified complications ICD-9-CM Diagnosis Abortion, unspecified as to legality, with unspecified complication ICD-9-CM Diagnosis Abortion, unspecified as to completion or legality, with unspecified complication ICD-9-CM Diagnosis Abortion, unspecified as to legality, incomplete, with unspecified complication ICD-9-CM Diagnosis Abortion, unspecified as to legality, complete, with unspecified complication ICD-9-CM Diagnosis Abortion, unspecified as to legality, without mention of complication ICD-9-CM Diagnosis Unspecified type of abortion, unspecified as to completion or legality, without mention of ICD-9-CM Diagnosis
637.72 Abortion, unspecified as to legality, complete, with other specified complications ICD-9-CM Diagnosis 637.8 Abortion, unspecified as to legality, with unspecified complication ICD-9-CM Diagnosis 637.80 Abortion, unspecified as to completion or legality, with unspecified complication ICD-9-CM Diagnosis 637.81 Abortion, unspecified as to legality, incomplete, with unspecified complication ICD-9-CM Diagnosis 637.82 Abortion, unspecified as to legality, complete, with unspecified complication ICD-9-CM Diagnosis 637.9 Abortion, unspecified as to legality, without mention of complication ICD-9-CM Diagnosis 637.90 Unspecified type of abortion, unspecified as to completion or legality, without mention of ICD-9-CM Diagnosis
Abortion, unspecified as to legality, with unspecified complication ICD-9-CM Diagnosis Abortion, unspecified as to completion or legality, with unspecified complication ICD-9-CM Diagnosis Abortion, unspecified as to legality, incomplete, with unspecified complication ICD-9-CM Diagnosis Abortion, unspecified as to legality, complete, with unspecified complication ICD-9-CM Diagnosis Abortion, unspecified as to legality, without mention of complication ICD-9-CM Diagnosis Unspecified type of abortion, unspecified as to completion or legality, without mention of ICD-9-CM Diagnosis
Abortion, unspecified as to completion or legality, with unspecified complication ICD-9-CM Diagnosis Abortion, unspecified as to legality, incomplete, with unspecified complication ICD-9-CM Diagnosis Abortion, unspecified as to legality, complete, with unspecified complication ICD-9-CM Diagnosis Abortion, unspecified as to legality, without mention of complication ICD-9-CM Diagnosis Unspecified type of abortion, unspecified as to completion or legality, without mention of ICD-9-CM Diagnosis
Abortion, unspecified as to legality, incomplete, with unspecified complication ICD-9-CM Diagnosis Abortion, unspecified as to legality, complete, with unspecified complication ICD-9-CM Diagnosis Abortion, unspecified as to legality, without mention of complication ICD-9-CM Diagnosis Unspecified type of abortion, unspecified as to completion or legality, without mention of ICD-9-CM Diagnosis
Abortion, unspecified as to legality, complete, with unspecified complication ICD-9-CM Diagnosis Abortion, unspecified as to legality, without mention of complication ICD-9-CM Diagnosis Unspecified type of abortion, unspecified as to completion or legality, without mention of ICD-9-CM Diagnosis
637.9 Abortion, unspecified as to legality, without mention of complication ICD-9-CM Diagnosis 637.90 Unspecified type of abortion, unspecified as to completion or legality, without mention of ICD-9-CM Diagnosis
637.90 Unspecified type of abortion, unspecified as to completion or legality, without mention of ICD-9-CM Diagnosis
complication
637.91 Abortion, unspecified as to legality, incomplete, without mention of complication ICD-9-CM Diagnosis
637.92 Abortion, unspecified as to legality, complete, without mention of complication ICD-9-CM Diagnosis
638 Failed attempted abortion ICD-9-CM Diagnosis
638.0 Failed attempted abortion complicated by genital tract and pelvic infection ICD-9-CM Diagnosis
638.1 Failed attempted abortion complicated by delayed or excessive hemorrhage ICD-9-CM Diagnosis
638.2 Failed attempted abortion complicated by damage to pelvic organs or tissues ICD-9-CM Diagnosis
638.3 Failed attempted abortion complicated by renal failure ICD-9-CM Diagnosis
638.4 Failed attempted abortion complicated by metabolic disorder ICD-9-CM Diagnosis
638.5 Failed attempted abortion complicated by shock ICD-9-CM Diagnosis
638.6 Failed attempted abortion complicated by embolism ICD-9-CM Diagnosis
638.7 Failed attempted abortion with other specified complication ICD-9-CM Diagnosis
638.8 Failed attempted abortion with unspecified complication ICD-9-CM Diagnosis
638.9 Failed attempted abortion without mention of complication ICD-9-CM Diagnosis
639 Complications following abortion or ectopic and molar pregnancies ICD-9-CM Diagnosis
639.0 Genital tract and pelvic infection following abortion or ectopic and molar pregnancies ICD-9-CM Diagnosis
Delayed or excessive hemorrhage following abortion or ectopic and molar pregnancies ICD-9-CM Diagnosis
Damage to pelvic organs and tissues following abortion or ectopic and molar pregnancies ICD-9-CM Diagnosis
639.3 Complications following abortion and ectopic and molar pregnancies, kidney failure ICD-9-CM Diagnosis
639.4 Metabolic disorders following abortion or ectopic and molar pregnancies ICD-9-CM Diagnosis
639.5 Shock following abortion or ectopic and molar pregnancies ICD-9-CM Diagnosis
639.6 Embolism following abortion or ectopic and molar pregnancies ICD-9-CM Diagnosis
639.8 Other specified complication following abortion or ectopic and molar pregnancies ICD-9-CM Diagnosis
639.9 Unspecified complication following abortion or ectopic and molar pregnancies ICD-9-CM Diagnosis
640 Hemorrhage in early pregnancy ICD-9-CM Diagnosis
640.0 Threatened abortion ICD-9-CM Diagnosis
640.00 Threatened abortion, unspecified as to episode of care ICD-9-CM Diagnosis
640.01 Threatened abortion, delivered ICD-9-CM Diagnosis
640.03 Threatened abortion, antepartum ICD-9-CM Diagnosis

cder_mpl2r_wp008 Page 70 of 223



Code	Description	Code Type	Code Category
640.8	Other specified hemorrhage in early pregnancy	ICD-9-CM	Diagnosis
640.80	Other specified hemorrhage in early pregnancy, unspecified as to episode of care	ICD-9-CM	Diagnosis
640.81	Other specified hemorrhage in early pregnancy, delivered	ICD-9-CM	Diagnosis
640.83	Other specified hemorrhage in early pregnancy, antepartum	ICD-9-CM	Diagnosis
640.9	Unspecified hemorrhage in early pregnancy	ICD-9-CM	Diagnosis
640.90	Unspecified hemorrhage in early pregnancy, unspecified as to episode of care	ICD-9-CM	Diagnosis
640.91	Unspecified hemorrhage in early pregnancy, delivered	ICD-9-CM	Diagnosis
640.93	Unspecified hemorrhage in early pregnancy, antepartum	ICD-9-CM	Diagnosis
641	Antepartum hemorrhage, abruptio placentae, and placenta previa	ICD-9-CM	Diagnosis
641.0	Placenta previa without hemorrhage	ICD-9-CM	Diagnosis
641.00	Placenta previa without hemorrhage, unspecified as to episode of care	ICD-9-CM	Diagnosis
641.01	Placenta previa without hemorrhage, with delivery	ICD-9-CM	Diagnosis
641.03	Placenta previa without hemorrhage, antepartum	ICD-9-CM	Diagnosis
641.1	Hemorrhage from placenta previa	ICD-9-CM	Diagnosis
641.10	Hemorrhage from placenta previa, unspecified as to episode of care	ICD-9-CM	Diagnosis
641.11	Hemorrhage from placenta previa, with delivery	ICD-9-CM	Diagnosis
641.13	Hemorrhage from placenta previa, antepartum	ICD-9-CM	Diagnosis
641.2	Premature separation of placenta	ICD-9-CM	Diagnosis
641.20	Premature separation of placenta, unspecified as to episode of care	ICD-9-CM	Diagnosis
641.21	Premature separation of placenta, with delivery	ICD-9-CM	Diagnosis
641.23	Premature separation of placenta, antepartum	ICD-9-CM	Diagnosis
641.3	Antepartum hemorrhage associated with coagulation defects	ICD-9-CM	Diagnosis
641.30	Antepartum hemorrhage associated with coagulation defects, unspecified as to episode of care	ICD-9-CM	Diagnosis
641.31	Antepartum hemorrhage associated with coagulation defects, with delivery	ICD-9-CM	Diagnosis
641.33	Antepartum hemorrhage associated with coagulation defect, antepartum	ICD-9-CM	Diagnosis
641.8	Other antepartum hemorrhage	ICD-9-CM	Diagnosis
641.80	Other antepartum hemorrhage, unspecified as to episode of care	ICD-9-CM	Diagnosis
641.81	Other antepartum hemorrhage, with delivery	ICD-9-CM	Diagnosis
641.83	Other antepartum hemorrhage, antepartum	ICD-9-CM	Diagnosis
641.9	Unspecified antepartum hemorrhage	ICD-9-CM	Diagnosis
641.90	Unspecified antepartum hemorrhage, unspecified as to episode of care	ICD-9-CM	Diagnosis
641.91	Unspecified antepartum hemorrhage, with delivery	ICD-9-CM	Diagnosis
641.93	Unspecified antepartum hemorrhage, antepartum	ICD-9-CM	Diagnosis
642	Hypertension complicating pregnancy, childbirth, and the puerperium	ICD-9-CM	Diagnosis
642.0	Benign essential hypertension complicating pregnancy, childbirth, and the puerperium	ICD-9-CM	Diagnosis
642.00	Benign essential hypertension complicating pregnancy, childbirth, and the puerperium, unspecified as to episode of care	ICD-9-CM	Diagnosis
642.01	Benign essential hypertension with delivery	ICD-9-CM	Diagnosis
642.02	Benign essential hypertension, with delivery, with current postpartum complication	ICD-9-CM	Diagnosis
642.03	Benign essential hypertension antepartum	ICD-9-CM	Diagnosis
642.04	Benign essential hypertension, complicating pregnancy, childbirth, and the puerperium, postpartum condition or complication	ICD-9-CM	Diagnosis

cder_mpl2r_wp008 Page 71 of 223



Code	Description	Code Type	Code Category
642.1	Hypertension secondary to renal disease, complicating pregnancy, childbirth, and the	ICD-9-CM	Diagnosis
	puerperium		
642.10	Hypertension secondary to renal disease, complicating pregnancy, childbirth, and the	ICD-9-CM	Diagnosis
	puerperium, unspecified as to episode of care		
642.11	Hypertension secondary to renal disease, with delivery	ICD-9-CM	Diagnosis
642.12	Hypertension secondary to renal disease, with delivery, with current postpartum	ICD-9-CM	Diagnosis
	complication		
642.13	Hypertension secondary to renal disease, antepartum	ICD-9-CM	Diagnosis
642.14	Hypertension secondary to renal disease, complicating pregnancy, childbirth, and the	ICD-9-CM	Diagnosis
	puerperium, postpartum condition or complication		
642.2	Other pre-existing hypertension complicating pregnancy, childbirth, and the puerperium	ICD-9-CM	Diagnosis
642.20	Other pre-existing hypertension complicating pregnancy, childbirth, and the puerperium,	ICD-9-CM	Diagnosis
	unspecified as to episode of care		
642.21	Other pre-existing hypertension, with delivery	ICD-9-CM	Diagnosis
642.22	Other pre-existing hypertension, with delivery, with current postpartum complication	ICD-9-CM	Diagnosis
642.23	Other pre-existing hypertension, antepartum	ICD-9-CM	Diagnosis
642.24	Other pre-existing hypertension complicating pregnancy, childbirth, and the puerperium,	ICD-9-CM	Diagnosis
	postpartum condition or complication		
642.3	Transient hypertension of pregnancy	ICD-9-CM	Diagnosis
642.30	Transient hypertension of pregnancy, unspecified as to episode of care	ICD-9-CM	Diagnosis
642.31	Transient hypertension of pregnancy, with delivery	ICD-9-CM	Diagnosis
642.32	Transient hypertension of pregnancy, with delivery, with current postpartum	ICD-9-CM	Diagnosis
	complication		
642.33	Transient hypertension of pregnancy, antepartum	ICD-9-CM	Diagnosis
642.34	Transient hypertension of pregnancy, postpartum condition or complication	ICD-9-CM	Diagnosis
642.4	Mild or unspecified pre-eclampsia	ICD-9-CM	Diagnosis
642.40	Mild or unspecified pre-eclampsia, unspecified as to episode of care	ICD-9-CM	Diagnosis
642.41	Mild or unspecified pre-eclampsia, with delivery	ICD-9-CM	Diagnosis
642.42	Mild or unspecified pre-eclampsia, with delivery, with current postpartum complication	ICD-9-CM	Diagnosis
642.43	Mild or unspecified pre-eclampsia, antepartum	ICD-9-CM	Diagnosis
642.44	Mild or unspecified pre-eclampsia, antepartum condition or complication	ICD-9-CM	Diagnosis Diagnosis
642.5	Severe pre-eclampsia	ICD-9-CM	Diagnosis
642.50	Severe pre-eclampsia, unspecified as to episode of care	ICD-9-CM	Diagnosis
642.51	Severe pre-eclampsia, with delivery	ICD-9-CM	Diagnosis
642.52	Severe pre-eclampsia, with delivery, with current postpartum complication	ICD-9-CM	Diagnosis
642.53	Severe pre-eclampsia, antepartum	ICD-9-CM	Diagnosis
642.54	Severe pre-eclampsia, postpartum condition or complication	ICD-9-CM	Diagnosis
642.6	Eclampsia complicating pregnancy, childbirth or the puerperium	ICD-9-CM	Diagnosis
642.60	Eclampsia complicating pregnancy, childbirth or the puerperium, unspecified as to	ICD-9-CM	Diagnosis
0-12.00	episode of care	.CD 5 CIVI	2145110313
642.61	Eclampsia, with delivery	ICD-9-CM	Diagnosis
642.62	Eclampsia, with delivery, with current postpartum complication	ICD-9-CM	Diagnosis
642.63	Eclampsia, antepartum	ICD-9-CM	Diagnosis
2.2.00	the North Company		

cder_mpl2r_wp008 Page 72 of 223



Code	Description	Code Type	Code Category
642.64	Eclampsia, postpartum condition or complication	ICD-9-CM	Diagnosis
642.7	Pre-eclampsia or eclampsia superimposed on pre-existing hypertension	ICD-9-CM	Diagnosis
642.70	Pre-eclampsia or eclampsia superimposed on pre-existing hypertension, complicating	ICD-9-CM	Diagnosis
	pregnancy, childbirth, or the puerperium, unspecified as to episode of care		
642.71	Pre-eclampsia or eclampsia superimposed on pre-existing hypertension, with delivery	ICD-9-CM	Diagnosis
642.72	Pre-eclampsia or eclampsia superimposed on pre-existing hypertension, with delivery, with current postpartum complication	ICD-9-CM	Diagnosis
642.73	Pre-eclampsia or eclampsia superimposed on pre-existing hypertension, antepartum	ICD-9-CM	Diagnosis
642.74	Pre-eclampsia or eclampsia superimposed on pre-existing hypertension, postpartum condition or complication	ICD-9-CM	Diagnosis
642.9	Unspecified hypertension complicating pregnancy, childbirth, or the puerperium	ICD-9-CM	Diagnosis
642.90	Unspecified hypertension complicating pregnancy, childbirth, or the puerperium, unspecified as to episode of care	ICD-9-CM	Diagnosis
642.91	Unspecified hypertension, with delivery	ICD-9-CM	Diagnosis
642.92	Unspecified hypertension, with delivery, with current postpartum complication	ICD-9-CM	Diagnosis
642.93	Unspecified hypertension antepartum	ICD-9-CM	Diagnosis
642.94	Unspecified hypertension complicating pregnancy, childbirth, or the puerperium, postpartum condition or complication	ICD-9-CM	Diagnosis
643	Excessive vomiting in pregnancy	ICD-9-CM	Diagnosis
643.0	Mild hyperemesis gravidarum	ICD-9-CM	Diagnosis
643.00	Mild hyperemesis gravidarum, unspecified as to episode of care	ICD-9-CM	Diagnosis
643.01	Mild hyperemesis gravidarum, delivered	ICD-9-CM	Diagnosis
643.03	Mild hyperemesis gravidarum, antepartum	ICD-9-CM	Diagnosis
643.1	Hyperemesis gravidarum with metabolic disturbance	ICD-9-CM	Diagnosis
643.10	Hyperemesis gravidarum with metabolic disturbance, unspecified as to episode of care	ICD-9-CM	Diagnosis
643.11	Hyperemesis gravidarum with metabolic disturbance, delivered	ICD-9-CM	Diagnosis
643.13	Hyperemesis gravidarum with metabolic disturbance, antepartum	ICD-9-CM	Diagnosis
643.2	Late vomiting of pregnancy	ICD-9-CM	Diagnosis
643.20	Late vomiting of pregnancy, unspecified as to episode of care	ICD-9-CM	Diagnosis
643.21	Late vomiting of pregnancy, delivered	ICD-9-CM	Diagnosis
643.23	Late vomiting of pregnancy, antepartum	ICD-9-CM	Diagnosis
643.8	Other vomiting complicating pregnancy	ICD-9-CM	Diagnosis
643.80	Other vomiting complicating pregnancy, unspecified as to episode of care	ICD-9-CM	Diagnosis
643.81	Other vomiting complicating pregnancy, delivered	ICD-9-CM	Diagnosis
643.83	Other vomiting complicating pregnancy, antepartum	ICD-9-CM	Diagnosis
643.9	Unspecified vomiting of pregnancy	ICD-9-CM	Diagnosis
643.90	Unspecified vomiting of pregnancy, unspecified as to episode of care	ICD-9-CM	Diagnosis
643.91	Unspecified vomiting of pregnancy, delivered	ICD-9-CM	Diagnosis
643.93	Unspecified vomiting of pregnancy, antepartum	ICD-9-CM	Diagnosis
644	Early or threatened labor	ICD-9-CM	Diagnosis
644.0	Threatened premature labor	ICD-9-CM	Diagnosis
644.00	Threatened premature labor, unspecified as to episode of care	ICD-9-CM	Diagnosis

cder_mpl2r_wp008 Page 73 of 223



Code	Description	Code Type	Code Category
644.03	Threatened premature labor, antepartum	ICD-9-CM	Diagnosis
644.1	Other threatened labor	ICD-9-CM	Diagnosis
644.10	Other threatened labor, unspecified as to episode of care	ICD-9-CM	Diagnosis
644.13	Other threatened labor, antepartum	ICD-9-CM	Diagnosis
644.2	Early onset of delivery	ICD-9-CM	Diagnosis
644.20	Early onset of delivery, unspecified as to episode of care	ICD-9-CM	Diagnosis
644.21	Early onset of delivery, delivered, with or without mention of antepartum condition	ICD-9-CM	Diagnosis
			o .
645	Late pregnancy	ICD-9-CM	Diagnosis
645.0	Prolonged pregnancy	ICD-9-CM	Diagnosis
645.00	Prolonged pregnancy, unspecified as to episode of care	ICD-9-CM	Diagnosis
645.01	Prolonged pregnancy, with delivery	ICD-9-CM	Diagnosis
645.03	Prolonged pregnancy, antepartum	ICD-9-CM	Diagnosis
645.1	Post term pregnancy	ICD-9-CM	Diagnosis
645.10	Post term pregnancy, unspecified as to episode of care or not applicable	ICD-9-CM	Diagnosis
645.11	Post term pregnancy, delivered, with or without mention of antepartum condition	ICD-9-CM	Diagnosis
			J
645.13	Post term pregnancy, antepartum condition or complication	ICD-9-CM	Diagnosis
645.2	Prolonged pregnancy	ICD-9-CM	Diagnosis
645.20	Prolonged pregnancy, unspecified as to episode of care or not applicable	ICD-9-CM	Diagnosis
645.21	Prolonged pregnancy, delivered, with or without mention of antepartum condition	ICD-9-CM	Diagnosis
645.23	Prolonged pregnancy, antepartum condition or complication	ICD-9-CM	Diagnosis
646	Other complications of pregnancy, not elsewhere classified	ICD-9-CM	Diagnosis
646.0	Papyraceous fetus	ICD-9-CM	Diagnosis
646.00	Papyraceous fetus, unspecified as to episode of care	ICD-9-CM	Diagnosis
646.01	Papyraceous fetus, delivered, with or without mention of antepartum condition	ICD-9-CM	Diagnosis
646.03	Papyraceous fetus, antepartum	ICD-9-CM	Diagnosis
646.1	Edema or excessive weight gain in pregnancy, without mention of hypertension	ICD-9-CM	Diagnosis
646.10	Edema or excessive weight gain in pregnancy, unspecified as to episode of care	ICD-9-CM	Diagnosis
646.11	Edema or excessive weight gain in pregnancy, with delivery, with or without mention of	ICD-9-CM	Diagnosis
	antepartum complication		
646.12	Edema or excessive weight gain in pregnancy, with delivery, with current postpartum	ICD-9-CM	Diagnosis
	complication		
646.13	Edema or excessive weight gain, antepartum	ICD-9-CM	Diagnosis
646.14	Edema or excessive weight gain in pregnancy, without mention of hypertension,	ICD-9-CM	Diagnosis
	postpartum condition or complication		
646.2	Unspecified renal disease in pregnancy, without mention of hypertension	ICD-9-CM	Diagnosis
646.20	Unspecified renal disease in pregnancy, unspecified as to episode of care	ICD-9-CM	Diagnosis
646.21	Unspecified renal disease in pregnancy, with delivery	ICD-9-CM	Diagnosis
646.22	Unspecified renal disease in pregnancy, with delivery, with current postpartum	ICD-9-CM	Diagnosis
	complication		
646.23	Unspecified antepartum renal disease	ICD-9-CM	Diagnosis
646.24	Unspecified renal disease in pregnancy, without mention of hypertension, postpartum	ICD-9-CM	Diagnosis
	condition or complication		
646.3	Pregnancy complication, recurrent pregnancy loss	ICD-9-CM	Diagnosis

cder_mpl2r_wp008 Page 74 of 223



Code	Description	Code Type	Code Category
646.30	Pregnancy complication, recurrent pregnancy loss, unspecified as to episode of care	ICD-9-CM	Diagnosis
646.31	Pregnancy complication, recurrent pregnancy loss, with or without mention of antepartum condition	ICD-9-CM	Diagnosis
646.33	Pregnancy complication, recurrent pregnancy loss, antepartum condition or complication	ICD-9-CM	Diagnosis
646.4	Peripheral neuritis in pregnancy	ICD-9-CM	Diagnosis
646.40	Peripheral neuritis in pregnancy, unspecified as to episode of care	ICD-9-CM	Diagnosis
646.41	Peripheral neuritis in pregnancy, with delivery	ICD-9-CM	Diagnosis
646.42	Peripheral neuritis in pregnancy, with delivery, with current postpartum complication	ICD-9-CM	Diagnosis
646.43	Peripheral neuritis antepartum	ICD-9-CM	Diagnosis
646.44	Peripheral neuritis in pregnancy, postpartum condition or complication	ICD-9-CM	Diagnosis
646.5	Asymptomatic bacteriuria in pregnancy	ICD-9-CM	Diagnosis
646.50	Asymptomatic bacteriuria in pregnancy, unspecified as to episode of care	ICD-9-CM	Diagnosis
646.51	Asymptomatic bacteriuria in pregnancy, with delivery	ICD-9-CM	Diagnosis
646.52	Asymptomatic bacteriuria in pregnancy, with delivery, with current postpartum complication	ICD-9-CM	Diagnosis
646.53	Asymptomatic bacteriuria antepartum	ICD-9-CM	Diagnosis
646.54	Asymptomatic bacteriuria in pregnancy, postpartum condition or complication	ICD-9-CM	Diagnosis
646.6	Infections of genitourinary tract in pregnancy	ICD-9-CM	Diagnosis
646.60	Infections of genitourinary tract in pregnancy, unspecified as to episode of care	ICD-9-CM	Diagnosis
646.61	Infections of genitourinary tract in pregnancy, with delivery	ICD-9-CM	Diagnosis
646.62	Infections of genitourinary tract in pregnancy, with delivery, with current postpartum complication	ICD-9-CM	Diagnosis
646.63	Infections of genitourinary tract antepartum	ICD-9-CM	Diagnosis
646.64	Infections of genitourinary tract in pregnancy, postpartum condition or complication	ICD-9-CM	Diagnosis
646.7	Liver and biliary tract disorders in pregnancy	ICD-9-CM	Diagnosis
646.70	Liver and biliary tract disorders in pregnancy, unspecified as to episode of care or not applicable	ICD-9-CM	Diagnosis
646.71	Liver and biliary tract disorders in pregnancy, delivered, with or without mention of antepartum condition	ICD-9-CM	Diagnosis
646.73	Liver and biliary tract disorders in pregnancy, antepartum condition or complication	ICD-9-CM	Diagnosis
646.8	Other specified complications of pregnancy	ICD-9-CM	Diagnosis
646.80	Other specified complication of pregnancy, unspecified as to episode of care	ICD-9-CM	Diagnosis
646.81	Other specified complication of pregnancy, with delivery	ICD-9-CM	Diagnosis
646.82	Other specified complications of pregnancy, with delivery, with current postpartum complication	ICD-9-CM	Diagnosis
646.83	Other specified complication, antepartum	ICD-9-CM	Diagnosis
646.84	Other specified complications of pregnancy, postpartum condition or complication	ICD-9-CM	Diagnosis
646.9	Unspecified complication of pregnancy	ICD-9-CM	Diagnosis
646.90	Unspecified complication of pregnancy, unspecified as to episode of care	ICD-9-CM	Diagnosis
646.91	Unspecified complication of pregnancy, with delivery	ICD-9-CM	Diagnosis
5.5.51			

cder_mpl2r_wp008 Page 75 of 223



Code	Description	Code Type	Code Category
646.93	Unspecified complication of pregnancy, antepartum	ICD-9-CM	Diagnosis
647	Infectious and parasitic conditions in the mother classifiable elsewhere, but complicating pregnancy, childbirth, or the puerperium	ICD-9-CM	Diagnosis
647.0	Maternal syphilis complicating pregnancy, childbirth, or the puerperium	ICD-9-CM	Diagnosis
647.00	Maternal syphilis, complicating pregnancy, childbirth, or the puerperium, unspecified as to episode of care	ICD-9-CM	Diagnosis
647.01	Maternal syphilis, complicating pregnancy, with delivery	ICD-9-CM	Diagnosis
647.02	Maternal syphilis, complicating pregnancy, with delivery, with current postpartum complication	ICD-9-CM	Diagnosis
647.03	Maternal syphilis, antepartum	ICD-9-CM	Diagnosis
647.04	Maternal syphilis complicating pregnancy, childbrith, or the puerperium, postpartum condition or complication	ICD-9-CM	Diagnosis
647.1	Maternal gonorrhea complicating pregnancy, childbirth, or the puerperium	ICD-9-CM	Diagnosis
647.10	Maternal gonorrhea complicating pregnancy, childbirth, or the puerperium, unspecified as to episode of care	ICD-9-CM	Diagnosis
647.11	Maternal gonorrhea with delivery	ICD-9-CM	Diagnosis
647.12	Maternal gonorrhea, with delivery, with current postpartum complication	ICD-9-CM	Diagnosis
647.13	Maternal gonorrhea, antepartum	ICD-9-CM	Diagnosis
647.14	Maternal gonorrhea complicating pregnancy, childbrith, or the puerperium, postpartum condition or complication	ICD-9-CM	Diagnosis
647.2	Other maternal venereal diseases complicating pregnancy, childbirth, or the puerperium	ICD-9-CM	Diagnosis
647.20	Other maternal venereal diseases, complicating pregnancy, childbirth, or the puerperium, unspecified as to episode of care	ICD-9-CM	Diagnosis
647.21	Other maternal venereal diseases with delivery	ICD-9-CM	Diagnosis
647.22	Other maternal venereal diseases with delivery, with current postpartum complication	ICD-9-CM	Diagnosis
647.23	Other maternal venereal diseases, antepartum condition or complication	ICD-9-CM	Diagnosis
647.24	Other venereal diseases complicating pregnancy, childbirth, or the puerperium, postpartum condition or complication	ICD-9-CM	Diagnosis
647.3	Maternal tuberculosis complicating pregnancy, childbirth, or the puerperium	ICD-9-CM	Diagnosis
647.30	Maternal tuberculosis complicating pregnancy, childbirth, or the puerperium, unspecified as to episode of care	ICD-9-CM	Diagnosis
647.31	Maternal tuberculosis with delivery	ICD-9-CM	Diagnosis
647.32	Maternal tuberculosis with delivery, with current postpartum complication	ICD-9-CM	Diagnosis
647.33	Maternal tuberculosis, antepartum	ICD-9-CM	Diagnosis
647.34	Maternal tuberculosis complicating pregnancy, childbirth, or the puerperium, postpartum condition or complication	ICD-9-CM	Diagnosis
647.4	Maternal malaria complicating pregnancy, childbirth, or the puerperium	ICD-9-CM	Diagnosis
647.40	Maternal malaria complicating pregnancy, childbirth or the puerperium, unspecified as to episode of care	ICD-9-CM	Diagnosis
647.41	Maternal malaria with delivery	ICD-9-CM	Diagnosis
647.42	Maternal malaria with delivery, with current postpartum complication	ICD-9-CM	Diagnosis
647.43	Maternal malaria, antepartum	ICD-9-CM	Diagnosis
647.44	Maternal malaria, complicating pregnancy, childbirth, or the puerperium, postpartum condition or complication	ICD-9-CM	Diagnosis

cder_mpl2r_wp008 Page 76 of 223



Code	Description	Code Type	Code Category
647.5	Maternal rubella complicating pregnancy, childbirth, or the puerperium	ICD-9-CM	Diagnosis
647.50	Maternal rubella complicating pregnancy, childbirth, or the puerperium, unspecified as to	ICD-9-CM	Diagnosis
	episode of care		
647.51	Maternal rubella with delivery	ICD-9-CM	Diagnosis
647.52	Maternal rubella with delivery, with current postpartum complication	ICD-9-CM	Diagnosis
647.53	Maternal rubella, antepartum	ICD-9-CM	Diagnosis
647.54	Maternal rubella complicating pregnancy, childbirth, or the puerperium, postpartum condition or complication	ICD-9-CM	Diagnosis
647.6	Other maternal viral disease complicating pregnancy, childbirth, or the puerperium	ICD-9-CM	Diagnosis
647.60	Other maternal viral disease complicating pregnancy, childbirth, or the puerperium, unspecified as to episode of care	ICD-9-CM	Diagnosis
647.61	Other maternal viral disease with delivery	ICD-9-CM	Diagnosis
647.62	Other maternal viral disease with delivery, with current postpartum complication	ICD-9-CM	Diagnosis
647.63	Other maternal viral disease, antepartum	ICD-9-CM	Diagnosis
647.64	Other maternal viral diseases complicating pregnancy, childbirth, or the puerperium, postpartum condition or complication	ICD-9-CM	Diagnosis
647.8	Other specified maternal infectious and parasitic disease complicating pregnancy, childbirth, or the puerperium	ICD-9-CM	Diagnosis
647.80	Other specified maternal infectious and parasitic disease complicating pregnancy, childbirth, or the puerperium, unspecified as to episode of care	ICD-9-CM	Diagnosis
647.81	Other specified maternal infectious and parasitic disease with delivery	ICD-9-CM	Diagnosis
647.82	Other specified maternal infectious and parasitic disease with delivery, with current postpartum complication	ICD-9-CM	Diagnosis
647.83	Other specified maternal infectious and parasitic disease, antepartum	ICD-9-CM	Diagnosis
647.84	Other specified maternal infectious and parasitic diseases complicating pregnancy, childbirth, or the puerperium, postpartum condition or complication	ICD-9-CM	Diagnosis
647.9	Unspecified maternal infection or infestation complicating pregnancy, childbirth, or the puerperium	ICD-9-CM	Diagnosis
647.90	Unspecified maternal infection or infestation complicating pregnancy, childbirth, or the puerperium, unspecified as to episode of care	ICD-9-CM	Diagnosis
647.91	Unspecified maternal infection or infestation with delivery	ICD-9-CM	Diagnosis
647.92	Unspecified maternal infection or infestation with delivery, with current postpartum complication	ICD-9-CM	Diagnosis
647.93	Unspecified maternal infection or infestation, antepartum	ICD-9-CM	Diagnosis
647.94	Unspecified maternal infection or infestation complicating pregnancy, childbirth, or the puerperium, postpartum condition or complication	ICD-9-CM	Diagnosis
648	Other current conditions in the mother classifiable elsewhere, but complicating pregnancy, childbirth, or the puerperium	ICD-9-CM	Diagnosis
648.0	Maternal diabetes mellitus complicating pregnancy, childbirth, or the puerperium	ICD-9-CM	Diagnosis
648.00	Maternal diabetes mellitus, complicating pregnancy, childbirth, or the puerperium, unspecified as to episode of care	ICD-9-CM	Diagnosis
648.01	Maternal diabetes mellitus with delivery	ICD-9-CM	Diagnosis
648.02	Maternal diabetes mellitus with delivery, with current postpartum complication	ICD-9-CM	Diagnosis
648.03	Maternal diabetes mellitus, antepartum	ICD-9-CM	Diagnosis

cder_mpl2r_wp008 Page 77 of 223



Code	Description	Code Type	Code Category
648.04	Maternal diabetes mellitus, complicating pregnancy, childbirth, or the puerperium, postpartum condition or complication	ICD-9-CM	Diagnosis
648.1	Thyroid dysfunction complicating pregnancy, childbirth, or the puerperium	ICD-9-CM	Diagnosis
648.10	Maternal thyroid dysfunction complicating pregnancy, childbirth, or the puerperium, unspecified as to episode of care or not applicable	ICD-9-CM	Diagnosis
648.11	Maternal thyroid dysfunction with delivery, with or without mention of antepartum condition	ICD-9-CM	Diagnosis
648.12	Maternal thyroid dysfunction with delivery, with current postpartum complication	ICD-9-CM	Diagnosis
648.13	Maternal thyroid dysfunction, antepartum condition or complication	ICD-9-CM	Diagnosis
648.14	Maternal thyroid dysfunction complicating pregnancy, childbirth, or the puerperium, postpartum condition or complication	ICD-9-CM	Diagnosis
648.2	Maternal anemia complicating pregnancy, childbirth, or the puerperium	ICD-9-CM	Diagnosis
648.20	Maternal anemia of mother, complicating pregnancy, childbirth, or the puerperium, unspecified as to episode of care	ICD-9-CM	Diagnosis
648.21	Maternal anemia, with delivery	ICD-9-CM	Diagnosis
648.22	Maternal anemia with delivery, with current postpartum complication	ICD-9-CM	Diagnosis
648.23	Maternal anemia, antepartum	ICD-9-CM	Diagnosis
648.24	Maternal anemia complicating pregnancy, childbirth, or the puerperium, postpartum condition or complication	ICD-9-CM	Diagnosis
648.3	Maternal drug dependence complicating pregnancy, childbirth, or the puerperium	ICD-9-CM	Diagnosis
648.30	Maternal drug dependence complicating pregnancy, childbirth, or the puerperium, unspecified as to episode of care	ICD-9-CM	Diagnosis
648.31	Maternal drug dependence, with delivery	ICD-9-CM	Diagnosis
648.32	Maternal drug dependence, with delivery, with current postpartum complication	ICD-9-CM	Diagnosis
648.33	Maternal drug dependence, antepartum	ICD-9-CM	Diagnosis
648.34	Maternal drug dependence complicating pregnancy, childbirth, or the puerperium, postpartum condition or complication	ICD-9-CM	Diagnosis
648.4	Maternal mental disorders complicating pregnancy, childbirth, or the puerperium	ICD-9-CM	Diagnosis
648.40	Maternal mental disorders, complicating pregnancy, childbirth, or the puerperium, unspecified as to episode of care	ICD-9-CM	Diagnosis
648.41	Maternal mental disorders, with delivery	ICD-9-CM	Diagnosis
648.42	Maternal mental disorders, with delivery, with current postpartum complication	ICD-9-CM	Diagnosis
648.43	Maternal mental disorders, antepartum	ICD-9-CM	Diagnosis
648.44	Maternal mental disorders complicating pregnancy, childbirth, or the puerperium, postpartum condition or complication	ICD-9-CM	Diagnosis
648.5	Maternal congenital cardiovascular disorders complicating pregnancy, childbirth, or the puerperium	ICD-9-CM	Diagnosis
648.50	Maternal congenital cardiovascular disorders, complicating pregnancy, childbirth, or the puerperium, unspecified as to episode of care	ICD-9-CM	Diagnosis
648.51	Maternal congenital cardiovascular disorders, with delivery	ICD-9-CM	Diagnosis
648.52	Maternal congenital cardiovascular disorders, with delivery, with current postpartum complication	ICD-9-CM	Diagnosis
648.53	Maternal congenital cardiovascular disorders, antepartum	ICD-9-CM	Diagnosis
648.54	Maternal congenital cardiovascular disorders complicating pregnancy, childbirth, or the puerperium, postpartum condition or complication	ICD-9-CM	Diagnosis

cder_mpl2r_wp008 Page 78 of 223



Code	Description	Code Type	Code Category
648.6	Other maternal cardiovascular diseases complicating pregnancy, childbirth, or the puerperium	ICD-9-CM	Diagnosis
648.60	Other maternal cardiovascular diseases complicating pregnancy, childbirth, or the puerperium, unspecified as to episode of care	ICD-9-CM	Diagnosis
648.61	Other maternal cardiovascular diseases, with delivery	ICD-9-CM	Diagnosis
648.62	Other maternal cardiovascular diseases, with delivery, with current postpartum complication	ICD-9-CM	Diagnosis
648.63	Other maternal cardiovascular diseases, antepartum	ICD-9-CM	Diagnosis
648.64	Other maternal cardiovascular diseases complicating pregnancy, childbirth, or the puerperium, postpartum condition or complication	ICD-9-CM	Diagnosis
648.7	Bone and joint disorders of maternal back, pelvis, and lower limbs, complicating pregnancy, childbirth, or the puerperium	ICD-9-CM	Diagnosis
648.70	Bone and joint disorders of maternal back, pelvis, and lower limbs, complicating pregnancy, childbirth, or the puerperium, unspecified as to episode of care	ICD-9-CM	Diagnosis
648.71	Bone and joint disorders of maternal back, pelvis, and lower limbs, with delivery	ICD-9-CM	Diagnosis
648.72	Bone and joint disorders of maternal back, pelvis, and lower limbs, with delivery, with current postpartum complication	ICD-9-CM	Diagnosis
648.73	Bone and joint disorders of maternal back, pelvis, and lower limbs, antepartum	ICD-9-CM	Diagnosis
648.74	Bone and joint disorders of maternal back, pelvis, and lower limbs complicating pregnancy, childbirth, or the puerperium, postpartum condition or complication	ICD-9-CM	Diagnosis
648.8	Abnormal maternal glucose tolerance, complicating pregnancy, childbirth, or the puerperium	ICD-9-CM	Diagnosis
648.80	Abnormal maternal glucose tolerance, complicating pregnancy, childbirth, or the puerperium, unspecified as to episode of care	ICD-9-CM	Diagnosis
648.81	Abnormal maternal glucose tolerance, with delivery	ICD-9-CM	Diagnosis
648.82	Abnormal maternal glucose tolerance, with delivery, with current postpartum complication	ICD-9-CM	Diagnosis
648.83	Abnormal maternal glucose tolerance, antepartum	ICD-9-CM	Diagnosis
648.84	Abnormal maternal glucose tolerance complicating pregnancy, childbirth, or the puerperium, postpartum condition or complication	ICD-9-CM	Diagnosis
648.9	Other current maternal conditions complicating pregnancy, childbirth, or the puerperium	ICD-9-CM	Diagnosis
648.90	Other current maternal conditions classifiable elsewhere, complicating pregnancy, childbirth, or the puerperium, unspecified as to episode of care	ICD-9-CM	Diagnosis
648.91	Other current maternal conditions classifiable elsewhere, with delivery	ICD-9-CM	Diagnosis
648.92	Other current maternal conditions classifiable elsewhere, with delivery, with current postpartum complication	ICD-9-CM	Diagnosis
648.93	Other current maternal conditions classifiable elsewhere, antepartum	ICD-9-CM	Diagnosis
648.94	Other current maternal conditions classifiable elsewhere complicating pregnancy, childbirth, or the puerperium, postpartum condition or complication	ICD-9-CM	Diagnosis
649	Other conditions or status of the mother complicating pregnancy, childbirth, or puerperium	ICD-9-CM	Diagnosis
649.0	Tobacco use disorder complicating pregnancy, childbirth, or the puerperium	ICD-9-CM	Diagnosis
649.00	Tobacco use disorder complicating pregnancy, childbirth, or the puerperium, unspecified as to episode of care or not applicable	ICD-9-CM	Diagnosis

cder_mpl2r_wp008 Page 79 of 223



Code	Description	Code Type	Code Category
649.01	Tobacco use disorder complicating pregnancy, childbirth, or the puerperium, delivered,	ICD-9-CM	Diagnosis
	with or without mention of antepartum condition		
649.02	Tobacco use disorder complicating pregnancy, childbirth, or the puerperium, delivered, with mention of postpartum complication	ICD-9-CM	Diagnosis
649.03	Tobacco use disorder complicating pregnancy, childbirth, or the puerperium, antepartum condition or complication	ICD-9-CM	Diagnosis
649.04	·	ICD-9-CM	Diagnosis
649.1	Obesity complicating pregnancy, childbirth, or the puerperium	ICD-9-CM	Diagnosis
649.10	Obesity complicating pregnancy, childbirth, or the puerperium, unspecified as to episode of care or not applicable	ICD-9-CM	Diagnosis
649.11	Obesity complicating pregnancy, childbirth, or the puerperium, delivered, with or without mention of antepartum condition	ICD-9-CM	Diagnosis
649.12	Obesity complicating pregnancy, childbirth, or the puerperium, delivered, with mention of postpartum complication	ICD-9-CM	Diagnosis
649.13	Obesity complicating pregnancy, childbirth, or the puerperium, antepartum condition or complication	ICD-9-CM	Diagnosis
649.14	Obesity complicating pregnancy, childbirth, or the puerperium, postpartum condition or complication	ICD-9-CM	Diagnosis
649.2	Bariatric surgery status complicating pregnancy, childbirth, or the puerperium	ICD-9-CM	Diagnosis
649.20	Bariatric surgery status complicating pregnancy, childbirth, or the puerperium, unspecified as to episode of care or not applicable	ICD-9-CM	Diagnosis
649.21	Bariatric surgery status complicating pregnancy, childbirth, or the puerperium, delivered, with or without mention of antepartum condition	ICD-9-CM	Diagnosis
649.22	Bariatric surgery status complicating pregnancy, childbirth, or the puerperium, delivered, with mention of postpartum complication	ICD-9-CM	Diagnosis
649.23	Bariatric surgery status complicating pregnancy, childbirth, or the puerperium, antepartum condition or complication	ICD-9-CM	Diagnosis
649.24	Bariatric surgery status complicating pregnancy, childbirth, or the puerperium, postpartum condition or complication	ICD-9-CM	Diagnosis
649.3	Coagulation defects complicating pregnancy, childbirth, or the puerperium	ICD-9-CM	Diagnosis
649.30	Coagulation defects complicating pregnancy, childbirth, or the puerperium, unspecified as to episode of care or not applicable	ICD-9-CM	Diagnosis
649.31	Coagulation defects complicating pregnancy, childbirth, or the puerperium, delivered, with or without mention of antepartum condition	ICD-9-CM	Diagnosis
649.32	Coagulation defects complicating pregnancy, childbirth, or the puerperium, delivered, with mention of postpartum complication	ICD-9-CM	Diagnosis
649.33	Coagulation defects complicating pregnancy, childbirth, or the puerperium, antepartum condition or complication	ICD-9-CM	Diagnosis
649.34	Coagulation defects complicating pregnancy, childbirth, or the puerperium, postpartum condition or complication	ICD-9-CM	Diagnosis
649.4	Epilepsy complicating pregnancy, childbirth, or the puerperium	ICD-9-CM	Diagnosis
649.40	Epilepsy complicating pregnancy, childbirth, or the puerperium, unspecified as to episode of care or not applicable	ICD-9-CM	Diagnosis
649.41	Epilepsy complicating pregnancy, childbirth, or the puerperium, delivered, with or without mention of antepartum condition	ICD-9-CM	Diagnosis

cder_mpl2r_wp008 Page 80 of 223



Code	Description	Code Type	Code Category
649.42	Epilepsy complicating pregnancy, childbirth, or the puerperium, delivered, with mention of postpartum complication	ICD-9-CM	Diagnosis
649.43	Epilepsy complicating pregnancy, childbirth, or the puerperium, antepartum condition or complication	ICD-9-CM	Diagnosis
649.44	Epilepsy complicating pregnancy, childbirth, or the puerperium, postpartum condition or complication	ICD-9-CM	Diagnosis
649.5	Spotting complicating pregnancy	ICD-9-CM	Diagnosis
649.50	Spotting complicating pregnancy, unspecified as to episode of care or not applicable	ICD-9-CM	Diagnosis
649.51	Spotting complicating pregnancy, delivered, with or without mention of antepartum condition	ICD-9-CM	Diagnosis
649.53	Spotting complicating pregnancy, antepartum condition or complication	ICD-9-CM	Diagnosis
649.6	Uterine size date discrepancy	ICD-9-CM	Diagnosis
649.60	Uterine size date discrepancy, unspecified as to episode of care or not applicable	ICD-9-CM	Diagnosis
649.61	Uterine size date discrepancy, delivered, with or without mention of antepartum condition	ICD-9-CM	Diagnosis
649.62	Uterine size date discrepancy, delivered, with mention of postpartum complication	ICD-9-CM	Diagnosis
649.63	Uterine size date discrepancy, antepartum condition or complication	ICD-9-CM	Diagnosis
649.64	Uterine size date discrepancy, postpartum condition or complication	ICD-9-CM	Diagnosis
649.7	Cervical shortening	ICD-9-CM	Diagnosis
649.70	Cervical shortening, unspecified as to episode of care or not applicable	ICD-9-CM	Diagnosis
649.71	Cervical shortening, delivered, with or without mention of antepartum condition	ICD-9-CM	Diagnosis
649.73	Cervical shortening, antepartum condition or complication	ICD-9-CM	Diagnosis
649.8	Onset (spontaneous) of labor after 37 completed weeks of gestation but before 39 completed weeks gestation, with delivery by (planned) cesarean section	ICD-9-CM	Diagnosis
649.81	Onset (spontaneous) of labor after 37 completed weeks of gestation but before 39 completed weeks gestation, with delivery by (planned) cesarean section, delivered, with or without mention of antepartum condition	ICD-9-CM	Diagnosis
649.82	Onset (spontaneous) of labor after 37 completed weeks of gestation but before 39 completed weeks gestation, with delivery by (planned) cesarean section, delivered, with mention of postpartum complication	ICD-9-CM	Diagnosis
650	Normal delivery	ICD-9-CM	Diagnosis
651	Multiple gestation	ICD-9-CM	Diagnosis
651.0	Twin pregnancy	ICD-9-CM	Diagnosis
651.00	Twin pregnancy, unspecified as to episode of care	ICD-9-CM	Diagnosis
651.01	Twin pregnancy, delivered	ICD-9-CM	Diagnosis
651.03	Twin pregnancy, antepartum	ICD-9-CM	Diagnosis
651.1	Triplet pregnancy	ICD-9-CM	Diagnosis
651.10	Triplet pregnancy, unspecified as to episode of care	ICD-9-CM	Diagnosis
651.11	Triplet pregnancy, delivered	ICD-9-CM	Diagnosis
651.13	Triplet pregnancy, antepartum	ICD-9-CM	Diagnosis
651.2	Quadruplet pregnancy	ICD-9-CM	Diagnosis
651.20	Quadruplet pregnancy, unspecified as to episode of care	ICD-9-CM	Diagnosis
651.21	Quadruplet pregnancy, delivered	ICD-9-CM	Diagnosis
651.23	Quadruplet pregnancy, antepartum	ICD-9-CM	Diagnosis

cder_mpl2r_wp008 Page 81 of 223



Code	Description	Code Type	Code Category
651.3	Twin pregnancy with fetal loss and retention of one fetus	ICD-9-CM	Diagnosis
651.30	Twin pregnancy with fetal loss and retention of one fetus, unspecified as to episode of care or not applicable	ICD-9-CM	Diagnosis
651.31	Twin pregnancy with fetal loss and retention of one fetus, delivered	ICD-9-CM	Diagnosis
651.33	Twin pregnancy with fetal loss and retention of one fetus, antepartum	ICD-9-CM	Diagnosis
651.4	Triplet pregnancy with fetal loss and retention of one or more	ICD-9-CM	Diagnosis
651.40	Triplet pregnancy with fetal loss and retention of one or more, unspecified as to episode of care or not applicable	ICD-9-CM	Diagnosis
651.41	Triplet pregnancy with fetal loss and retention of one or more, delivered	ICD-9-CM	Diagnosis
651.43	Triplet pregnancy with fetal loss and retention of one or more, antepartum	ICD-9-CM	Diagnosis
651.5	Quadruplet pregnancy with fetal loss and retention of one or more	ICD-9-CM	Diagnosis
651.50	Quadruplet pregnancy with fetal loss and retention of one or more, unspecified as to episode of care or not applicable	ICD-9-CM	Diagnosis
651.51	Quadruplet pregnancy with fetal loss and retention of one or more, delivered	ICD-9-CM	Diagnosis
651.53	Quadruplet pregnancy with fetal loss and retention of one or more, antepartum	ICD-9-CM	Diagnosis
651.6	Other multiple pregnancy with fetal loss and retention of one or more fetus(es)	ICD-9-CM	Diagnosis
651.60	Other multiple pregnancy with fetal loss and retention of one or more fetus(es), unspecified as to episode of care or not applicable	ICD-9-CM	Diagnosis
651.61	Other multiple pregnancy with fetal loss and retention of one or more fetus(es), delivered	ICD-9-CM	Diagnosis
651.63	Other multiple pregnancy with fetal loss and retention of one or more fetus(es), antepartum	ICD-9-CM	Diagnosis
651.7	Multiple gestation following (elective) fetal reduction	ICD-9-CM	Diagnosis
651.70	Multiple gestation following (elective) fetal reduction, unspecified as to episode of care or not applicable	ICD-9-CM	Diagnosis
651.71	Multiple gestation following (elective) fetal reduction, delivered, with or without mention of antepartum condition	ICD-9-CM	Diagnosis
651.73	Multiple gestation following (elective) fetal reduction, antepartum condition or complication	ICD-9-CM	Diagnosis
651.8	Other specified multiple gestation	ICD-9-CM	Diagnosis
651.80	Other specified multiple gestation, unspecified as to episode of care	ICD-9-CM	Diagnosis
651.81	Other specified multiple gestation, delivered	ICD-9-CM	Diagnosis
651.83	Other specified multiple gestation, antepartum	ICD-9-CM	Diagnosis
651.9	Unspecified multiple gestation	ICD-9-CM	Diagnosis
651.90	Unspecified multiple gestation, unspecified as to episode of care	ICD-9-CM	Diagnosis
651.91	Unspecified multiple gestation, delivered	ICD-9-CM	Diagnosis
651.93	Unspecified multiple gestation, antepartum	ICD-9-CM	Diagnosis
652	Malposition and malpresentation of fetus	ICD-9-CM	Diagnosis
652.0	Unstable lie of fetus	ICD-9-CM	Diagnosis
652.00	Unstable lie of fetus, unspecified as to episode of care	ICD-9-CM	Diagnosis
652.01	Unstable lie of fetus, delivered	ICD-9-CM	Diagnosis
652.03	Unstable lie of fetus, antepartum	ICD-9-CM	Diagnosis
652.1	Breech or other malpresentation successfully converted to cephalic presentation	ICD-9-CM	Diagnosis
652.10	Breech or other malpresentation successfully converted to cephalic presentation, unspecified as to episode of care	ICD-9-CM	Diagnosis

cder_mpl2r_wp008 Page 82 of 223



Code	Description	Code Type	Code Category
652.11	Breech or other malpresentation successfully converted to cephalic presentation,	ICD-9-CM	Diagnosis
	delivered		
652.13	Breech or other malpresentation successfully converted to cephalic presentation,	ICD-9-CM	Diagnosis
	antepartum		
652.2	Breech presentation without mention of version	ICD-9-CM	Diagnosis
652.20	Breech presentation without mention of version, unspecified as to episode of care	ICD-9-CM	Diagnosis
652.21	Breech presentation without mention of version, delivered	ICD-9-CM	Diagnosis
652.23	Breech presentation without mention of version, antepartum	ICD-9-CM	Diagnosis
652.3	Transverse or oblique presentation of fetus	ICD-9-CM	Diagnosis
652.30	Transverse or oblique fetal presentation, unspecified as to episode of care	ICD-9-CM	Diagnosis
652.31	Transverse or oblique fetal presentation, delivered	ICD-9-CM	Diagnosis
652.33	Transverse or oblique fetal presentation, antepartum	ICD-9-CM	Diagnosis
652.4	Fetal face or brow presentation of fetus	ICD-9-CM	Diagnosis
652.40	Fetal face or brow presentation, unspecified as to episode of care	ICD-9-CM	Diagnosis
652.41	Fetal face or brow presentation, delivered	ICD-9-CM	Diagnosis
652.43	Fetal face or brow presentation, antepartum	ICD-9-CM	Diagnosis
652.5	High fetal head at term	ICD-9-CM	Diagnosis
652.50	High fetal head at term, unspecified as to episode of care	ICD-9-CM	Diagnosis
652.51	High fetal head at term, delivered	ICD-9-CM	Diagnosis
652.53	High fetal head at term, antepartum	ICD-9-CM	Diagnosis
652.6	Multiple gestation with malpresentation of one fetus or more	ICD-9-CM	Diagnosis
652.60	Multiple gestation with malpresentation of one fetus or more, unspecified as to episode	ICD-9-CM	Diagnosis
CE2 C4	of care	ICD 0 CM	Diamonia
652.61	Multiple gestation with malpresentation of one fetus or more, delivered	ICD-9-CM	Diagnosis
652.63	Multiple gestation with malpresentation of one fetus or more, antepartum	ICD-9-CM	Diagnosis
652.7	Prolapsed arm of fetus	ICD-9-CM	Diagnosis
652.70 652.71	Prolapsed arm of fetus, unspecified as to episode of care Prolapsed arm of fetus, delivered	ICD-9-CM ICD-9-CM	Diagnosis Diagnosis
652.73	Prolapsed arm of fetus, antepartum condition or complication	ICD-9-CM	Diagnosis
652.8	Other specified malposition or malpresentation of fetus	ICD-9-CM	Diagnosis
652.80	Other specified malposition or malpresentation of fetus, unspecified as to episode of care		Diagnosis
032.00	other specified marposition of marpresentation of fetus, unspecified as to episode of care	ICD-3-CIVI	Diagnosis
652.81	Other specified malposition or malpresentation of fetus, delivered	ICD-9-CM	Diagnosis
652.83	Other specified malposition or malpresentation of fetus, antepartum	ICD-9-CM	Diagnosis
652.9	Unspecified malposition or malpresentation of fetus	ICD-9-CM	Diagnosis
652.90	Unspecified malposition or malpresentation of fetus, unspecified as to episode of care	ICD-9-CM	Diagnosis
652.91	Unspecified malposition or malpresentation of fetus, delivered	ICD-9-CM	Diagnosis
652.93	Unspecified malposition or malpresentation of fetus, antepartum	ICD-9-CM	Diagnosis
653	Disproportion in pregnancy, labor, and delivery	ICD-9-CM	Diagnosis
653.0	Major abnormality of bony pelvis, not further specified, in pregnancy	ICD-9-CM	Diagnosis
653.00	Major abnormality of bony pelvis, not further specified in pregnancy, unspecified as to	ICD-9-CM	Diagnosis
	episode of care		
653.01	Major abnormality of bony pelvis, not further specified, delivered	ICD-9-CM	Diagnosis
653.03	Major abnormality of bony pelvis, not further specified, antepartum	ICD-9-CM	Diagnosis
653.1	Generally contracted pelvis in pregnancy	ICD-9-CM	Diagnosis

cder_mpl2r_wp008 Page 83 of 223



Code	Description	Code Type	Code Category
653.10	Generally contracted pelvis in pregnancy, unspecified as to episode of care in pregnancy	ICD-9-CM	Diagnosis
653.11	Generally contracted pelvis in pregnancy, delivered	ICD-9-CM	Diagnosis
653.13	Generally contracted pelvis in pregnancy, antepartum	ICD-9-CM	Diagnosis
653.2	Inlet contraction of pelvis in pregnancy	ICD-9-CM	Diagnosis
653.20	Inlet contraction of pelvis in pregnancy, unspecified as to episode of care in pregnancy	ICD-9-CM	Diagnosis
653.21	Inlet contraction of pelvis in pregnancy, delivered	ICD-9-CM	Diagnosis
653.23	Inlet contraction of pelvis in pregnancy, antepartum	ICD-9-CM	Diagnosis
653.3	Outlet contraction of pelvis in pregnancy	ICD-9-CM	Diagnosis
653.30	Outlet contraction of pelvis in pregnancy, unspecified as to episode of care in pregnancy	ICD-9-CM	Diagnosis
653.31	Outlet contraction of pelvis in pregnancy, delivered	ICD-9-CM	Diagnosis
653.33	Outlet contraction of pelvis in pregnancy, antepartum	ICD-9-CM	Diagnosis
653.4	Fetopelvic disproportion	ICD-9-CM	Diagnosis
653.40	Fetopelvic disproportion, unspecified as to episode of care	ICD-9-CM	Diagnosis
653.41	Fetopelvic disproportion, delivered	ICD-9-CM	Diagnosis
653.43	Fetopelvic disproportion, antepartum	ICD-9-CM	Diagnosis
653.5	Unusually large fetus causing disproportion	ICD-9-CM	Diagnosis
653.50	Unusually large fetus causing disproportion, unspecified as to episode of care	ICD-9-CM	Diagnosis
653.51	Unusually large fetus causing disproportion, delivered	ICD-9-CM	Diagnosis
653.53	Unusually large fetus causing disproportion, antepartum	ICD-9-CM	Diagnosis
653.6	Hydrocephalic fetus causing disproportion	ICD-9-CM	Diagnosis
653.60	Hydrocephalic fetus causing disproportion, unspecified as to episode of care	ICD-9-CM	Diagnosis
653.61	Hydrocephalic fetus causing disproportion, delivered	ICD-9-CM	Diagnosis
653.63	Hydrocephalic fetus causing disproportion, antepartum	ICD-9-CM	Diagnosis
653.7	Other fetal abnormality causing disproportion	ICD-9-CM	Diagnosis
653.70	Other fetal abnormality causing disproportion, unspecified as to episode of care	ICD-9-CM	Diagnosis
653.71	Other fetal abnormality causing disproportion, delivered	ICD-9-CM	Diagnosis
653.73	Other fetal abnormality causing disproportion, antepartum	ICD-9-CM	Diagnosis
653.8	Fetal disproportion of other origin	ICD-9-CM	Diagnosis
653.80	Fetal disproportion of other origin, unspecified as to episode of care	ICD-9-CM	Diagnosis
653.81	Fetal disproportion of other origin, delivered	ICD-9-CM	Diagnosis
653.83	Fetal disproportion of other origin, antepartum	ICD-9-CM	Diagnosis
653.9	Unspecified fetal disproportion	ICD-9-CM	Diagnosis
653.90	Unspecified fetal disproportion, unspecified as to episode of care	ICD-9-CM	Diagnosis
653.91	Unspecified fetal disproportion, delivered	ICD-9-CM	Diagnosis
653.93	Unspecified fetal disproportion, antepartum	ICD-9-CM	Diagnosis
654	Abnormality of organs and soft tissues of pelvis complicating pregnancy, childbirth, or the puerperium	ICD-9-CM	Diagnosis
654.0	Congenital abnormalities of pregnant uterus complicating pregnancy, childbirth, or the puerperium	ICD-9-CM	Diagnosis
654.00	Congenital abnormalities of pregnant uterus, unspecified as to episode of care	ICD-9-CM	Diagnosis
654.01	Congenital abnormalities of pregnant uterus, delivered	ICD-9-CM	Diagnosis
654.02	Congenital abnormalities of pregnant uterus, delivered, with mention of postpartum	ICD-9-CM	Diagnosis
00 1.02	complication	.55 5 6141	- 100110313

cder_mpl2r_wp008 Page 84 of 223



Code	Description	Code Type	Code Category
654.03	Congenital abnormalities of pregnant uterus, antepartum	ICD-9-CM	Diagnosis
654.04	Congenital abnormalities of uterus, postpartum condition or complication	ICD-9-CM	Diagnosis
654.1	Tumors of body of pregnant uterus	ICD-9-CM	Diagnosis
654.10	Tumors of body of pregnant uterus, unspecified as to episode of care in pregnancy	ICD-9-CM	Diagnosis
654.11	Tumors of body of uterus, delivered	ICD-9-CM	Diagnosis
654.12	Tumors of body of uterus, delivered, with mention of postpartum complication	ICD-9-CM	Diagnosis
654.13	Tumors of body of uterus, antepartum condition or complication	ICD-9-CM	Diagnosis
654.14	Tumors of body of uterus, postpartum condition or complication	ICD-9-CM	Diagnosis
654.2	Previous cesarean section complicating pregnancy, childbirth, or the puerperium	ICD-9-CM	Diagnosis
654.20	Previous cesarean delivery, unspecified as to episode of care or not applicable	ICD-9-CM	Diagnosis
654.21	Previous cesarean delivery, delivered, with or without mention of antepartum condition	ICD-9-CM	Diagnosis
654.23	Previous cesarean delivery, antepartum condition or complication	ICD-9-CM	Diagnosis
654.3	Retroverted and incarcerated gravid uterus	ICD-9-CM	Diagnosis
654.30	Retroverted and incarcerated gravid uterus, unspecified as to episode of care	ICD-9-CM	Diagnosis
654.31	Retroverted and incarcerated gravid uterus, delivered	ICD-9-CM	Diagnosis
654.32	Retroverted and incarcerated gravid uterus, delivered, with mention of postpartum complication	ICD-9-CM	Diagnosis
654.33	Retroverted and incarcerated gravid uterus, antepartum	ICD-9-CM	Diagnosis
654.34	Retroverted and incarcerated gravid uterus, postpartum condition or complication	ICD-9-CM	Diagnosis
654.4	Other abnormalities in shape or position of gravid uterus and of neighboring structures	ICD-9-CM	Diagnosis
654.40	Other abnormalities in shape or position of gravid uterus and of neighboring structures, unspecified as to episode of care	ICD-9-CM	Diagnosis
654.41	Other abnormalities in shape or position of gravid uterus and of neighboring structures, delivered	ICD-9-CM	Diagnosis
654.42	Other abnormalities in shape or position of gravid uterus and of neighboring structures, delivered, with mention of postpartum complication	ICD-9-CM	Diagnosis
654.43	Other abnormalities in shape or position of gravid uterus and of neighboring structures, antepartum	ICD-9-CM	Diagnosis
654.44	Other abnormalities in shape or position of gravid uterus and of neighboring structures, postpartum condition or complication	ICD-9-CM	Diagnosis
654.5	Cervical incompetence complicating pregnancy, childbirth, or the puerperium	ICD-9-CM	Diagnosis
654.50	Cervical incompetence, unspecified as to episode of care in pregnancy	ICD-9-CM	Diagnosis
654.51	Cervical incompetence, delivered	ICD-9-CM	Diagnosis
654.52	Cervical incompetence, delivered, with mention of postpartum complication	ICD-9-CM	Diagnosis
654.53	Cervical incompetence, antepartum condition or complication	ICD-9-CM	Diagnosis
654.54	Cervical incompetence, postpartum condition or complication	ICD-9-CM	Diagnosis
654.6	Other congenital or acquired abnormality of cervix complicating pregnancy, childbirth, or	ICD-9-CM	Diagnosis
	the puerperium		-
654.60	Other congenital or acquired abnormality of cervix, unspecified as to episode of care in pregnancy	ICD-9-CM	Diagnosis
654.61	Other congenital or acquired abnormality of cervix, with delivery	ICD-9-CM	Diagnosis

cder_mpl2r_wp008 Page 85 of 223



Code	Description	Code Type	Code Category
654.62	Other congenital or acquired abnormality of cervix, delivered, with mention of	ICD-9-CM	Diagnosis
654.63	postpartum complication Other congenital or acquired abnormality of cervix, antepartum condition or complication	ICD-9-CM	Diagnosis
654.64	Other congenital or acquired abnormality of cervix, postpartum condition or complication	ICD-9-CM	Diagnosis
654.7	Congenital or acquired abnormality of vagina complicating pregnancy, childbirth, or the puerperium	ICD-9-CM	Diagnosis
654.70	Congenital or acquired abnormality of vagina, unspecified as to episode of care in pregnancy	ICD-9-CM	Diagnosis
654.71	Congenital or acquired abnormality of vagina, with delivery	ICD-9-CM	Diagnosis
654.72	Congenital or acquired abnormality of vagina, delivered, with mention of postpartum complication	ICD-9-CM	Diagnosis
654.73	Congenital or acquired abnormality of vagina, antepartum condition or complication	ICD-9-CM	Diagnosis
654.74	Congenital or acquired abnormality of vagina, postpartum condition or complication	ICD-9-CM	Diagnosis
654.8	Congenital or acquired abnormality of vulva complicating pregnancy, childbirth, or the puerperium	ICD-9-CM	Diagnosis
654.80	Congenital or acquired abnormality of vulva, unspecified as to episode of care in pregnancy	ICD-9-CM	Diagnosis
654.81	Congenital or acquired abnormality of vulva, with delivery	ICD-9-CM	Diagnosis
654.82	Congenital or acquired abnormality of vulva, delivered, with mention of postpartum complication	ICD-9-CM	Diagnosis
654.83	Congenital or acquired abnormality of vulva, antepartum condition or complication	ICD-9-CM	Diagnosis
654.84	Congenital or acquired abnormality of vulva, postpartum condition or complication	ICD-9-CM	Diagnosis
654.9	Other and unspecified abnormality of organs and soft tissues of pelvis complicating pregnancy, childbirth, and the puerperium	ICD-9-CM	Diagnosis
654.90	Other and unspecified abnormality of organs and soft tissues of pelvis, unspecified as to episode of care in pregnancy	ICD-9-CM	Diagnosis
654.91	Other and unspecified abnormality of organs and soft tissues of pelvis, with delivery	ICD-9-CM	Diagnosis
654.92	Other and unspecified abnormality of organs and soft tissues of pelvis, delivered, with mention of postpartum complication	ICD-9-CM	Diagnosis
654.93	Other and unspecified abnormality of organs and soft tissues of pelvis, antepartum condition or complication	ICD-9-CM	Diagnosis
654.94	Other and unspecified abnormality of organs and soft tissues of pelvis, postpartum condition or complication	ICD-9-CM	Diagnosis
655	Known or suspected fetal abnormality affecting management of mother	ICD-9-CM	Diagnosis
655.0	Central nervous system malformation in fetus affecting management of mother	ICD-9-CM	Diagnosis
655.00	Central nervous system malformation in fetus, unspecified as to episode of care in pregnancy	ICD-9-CM	Diagnosis
655.01	Central nervous system malformation in fetus, with delivery	ICD-9-CM	Diagnosis
655.03	Central nervous system malformation in fetus, antepartum	ICD-9-CM	Diagnosis

cder_mpl2r_wp008 Page 86 of 223



Code	Description	Code Type	Code Category
655.1	Chromosomal abnormality in fetus affecting management of mother	ICD-9-CM	Diagnosis
655.10	Chromosomal abnormality in fetus, affecting management of mother, unspecified as to	ICD-9-CM	Diagnosis
	episode of care in pregnancy		
655.11	Chromosomal abnormality in fetus, affecting management of mother, with delivery	ICD-9-CM	Diagnosis
655.13	Chromosomal abnormality in fetus, affecting management of mother, antepartum	ICD-9-CM	Diagnosis
655.2	Hereditary disease in family possibly affecting fetus, affecting management of mother	ICD-9-CM	Diagnosis
655.20	Hereditary disease in family possibly affecting fetus, affecting management of mother, unspecified as to episode of care in pregnancy	ICD-9-CM	Diagnosis
655.21	Hereditary disease in family possibly affecting fetus, affecting management of mother, with delivery	ICD-9-CM	Diagnosis
655.23	Hereditary disease in family possibly affecting fetus, affecting management of mother, antepartum condition or complication	ICD-9-CM	Diagnosis
655.3	Suspected damage to fetus from viral disease in mother, affecting management of mother	ICD-9-CM	Diagnosis
655.30	Suspected damage to fetus from viral disease in mother, affecting management of mother, unspecified as to episode of care in pregnancy	ICD-9-CM	Diagnosis
655.31	Suspected damage to fetus from viral disease in mother, affecting management of mother, with delivery	ICD-9-CM	Diagnosis
655.33	Suspected damage to fetus from viral disease in mother, affecting management of mother, antepartum condition or complication	ICD-9-CM	Diagnosis
655.4	Suspected damage to fetus from other disease in mother, affecting management of mother	ICD-9-CM	Diagnosis
655.40	Suspected damage to fetus from other disease in mother, affecting management of mother, unspecified as to episode of care in pregnancy	ICD-9-CM	Diagnosis
655.41	Suspected damage to fetus from other disease in mother, affecting management of mother, with delivery	ICD-9-CM	Diagnosis
655.43	Suspected damage to fetus from other disease in mother, affecting management of mother, antepartum condition or complication	ICD-9-CM	Diagnosis
655.5	Suspected damage to fetus from drugs, affecting management of mother	ICD-9-CM	Diagnosis
655.50	Suspected damage to fetus from drugs, affecting management of mother, unspecified as to episode of care	ICD-9-CM	Diagnosis
655.51	Suspected damage to fetus from drugs, affecting management of mother, delivered	ICD-9-CM	Diagnosis
655.53	Suspected damage to fetus from drugs, affecting management of mother, antepartum	ICD-9-CM	Diagnosis
655.6	Suspected damage to fetus from radiation, affecting management of mother	ICD-9-CM	Diagnosis
655.60	Suspected damage to fetus from radiation, affecting management of mother, unspecified	ICD-9-CM	Diagnosis
000.00	as to episode of care	ICD-3-CIVI	Diagillosis
655.61	Suspected damage to fetus from radiation, affecting management of mother, delivered	ICD-9-CM	Diagnosis
655.63	Suspected damage to fetus from radiation, affecting management of mother, antepartum condition or complication	ICD-9-CM	Diagnosis
655.7	Decreased fetal movements	ICD-9-CM	Diagnosis
055.7	Decircused retail movements	ICD-J-CIVI	Diagnosis

cder_mpl2r_wp008 Page 87 of 223



Code	Description	Code Type	Code Category
655.70	Decreased fetal movements, unspecified as to episode of care	ICD-9-CM	Diagnosis
655.71	Decreased fetal movements, affecting management of mother, delivered	ICD-9-CM	Diagnosis
655.73	Decreased fetal movements, affecting management of mother, antepartum condition or	ICD-9-CM	Diagnosis
	complication		
655.8	Other known or suspected fetal abnormality, not elsewhere classified, affecting	ICD-9-CM	Diagnosis
CEE 00	management of mother	ICD 0 CM	Diamonto
655.80	Other known or suspected fetal abnormality, not elsewhere classified, affecting management of mother, unspecified as to episode of care	ICD-9-CM	Diagnosis
655.81	Other known or suspected fetal abnormality, not elsewhere classified, affecting	ICD-9-CM	Diagnosis
	management of mother, delivery		
655.83	Other known or suspected fetal abnormality, not elsewhere classified, affecting management of mother, antepartum condition or complication	ICD-9-CM	Diagnosis
655.9	Unspecified fetal abnormality affecting management of mother	ICD-9-CM	Diagnosis
655.90	Unspecified fetal abnormality affecting management of mother, unspecified as to episode		Diagnosis
033.30	of care	102 3 0.01	2105110010
655.91	Unspecified fetal abnormality affecting management of mother, delivery	ICD-9-CM	Diagnosis
655.93	Unspecified fetal abnormality affecting management of mother, antepartum condition or	ICD-9-CM	Diagnosis
	complication		
656	Other known or suspected fetal and placental problems affecting management of mother	ICD-9-CM	Diagnosis
656.0	Fetal-maternal hemorrhage affecting management of mother	ICD-9-CM	Diagnosis
656.00	Fetal-maternal hemorrhage, unspecified as to episode of care in pregnancy	ICD-9-CM	Diagnosis
656.01	Fetal-maternal hemorrhage, with delivery	ICD-9-CM	Diagnosis
656.03	Fetal-maternal hemorrhage, antepartum condition or complication	ICD-9-CM	Diagnosis
656.1	Rhesus isoimmunization affecting management of mother	ICD-9-CM	Diagnosis
656.10	Rhesus isoimmunization unspecified as to episode of care in pregnancy	ICD-9-CM	Diagnosis
656.11	Rhesus isoimmunization affecting management of mother, delivered	ICD-9-CM	Diagnosis
656.13	Rhesus isoimmunization affecting management of mother, antepartum condition	ICD-9-CM	Diagnosis
656.2	Isoimmunization from other and unspecified blood-group incompatibility affecting	ICD-9-CM	Diagnosis
	management of mother		
656.20	Isoimmunization from other and unspecified blood-group incompatibility, unspecified as to episode of care in pregnancy	ICD-9-CM	Diagnosis
656.21	Isoimmunization from other and unspecified blood-group incompatibility, affecting	ICD-9-CM	Diagnosis
	management of mother, delivered		
656.23	Isoimmunization from other and unspecified blood-group incompatibility, affecting	ICD-9-CM	Diagnosis
	management of mother, antepartum		
656.3	Fetal distress affecting management of mother	ICD-9-CM	Diagnosis
656.30	Fetal distress affecting management of mother, unspecified as to episode of care	ICD-9-CM	Diagnosis
656.31	Fetal distress affecting management of mother, delivered	ICD-9-CM	Diagnosis
656.33	Fetal distress affecting management of mother, antepartum	ICD-9-CM	Diagnosis
656.4	Intrauterine death affecting management of mother	ICD-9-CM	Diagnosis
656.40	Intrauterine death affecting management of mother, unspecified as to episode of care	ICD-9-CM	Diagnosis
656.41	Intrauterine death affecting management of mother, delivered	ICD-9-CM	Diagnosis
656.43	Intrauterine death affecting management of mother, antepartum	ICD-9-CM	Diagnosis
656.5	Poor fetal growth affecting management of mother	ICD-9-CM	Diagnosis

cder_mpl2r_wp008 Page 88 of 223



Code	Description	Code Type	Code Category
656.50	Poor fetal growth, affecting management of mother, unspecified as to episode of care	ICD-9-CM	Diagnosis
656.51	Poor fetal growth, affecting management of mother, delivered	ICD-9-CM	Diagnosis
656.53	Poor fetal growth, affecting management of mother, antepartum condition or	ICD-9-CM	Diagnosis
	complication		
656.6	Excessive fetal growth affecting management of mother	ICD-9-CM	Diagnosis
656.60	Excessive fetal growth affecting management of mother, unspecified as to episode of care	ICD-9-CM	Diagnosis
656.61	Excessive fetal growth affecting management of mother, delivered	ICD-9-CM	Diagnosis
656.63	Excessive fetal growth affecting management of mother, antepartum	ICD-9-CM	Diagnosis
656.7	Other placental conditions affecting management of mother	ICD-9-CM	Diagnosis
656.70	Other placental conditions affecting management of mother, unspecified as to episode of care	ICD-9-CM	Diagnosis
656.71	Other placental conditions affecting management of mother, delivered	ICD-9-CM	Diagnosis
656.73	Other placental conditions affecting management of mother, antepartum	ICD-9-CM	Diagnosis
656.8	Other specified fetal and placental problems affecting management of mother	ICD-9-CM	Diagnosis
656.80	Other specified fetal and placental problems affecting management of mother,	ICD-9-CM	Diagnosis
	unspecified as to episode of care		
656.81	Other specified fetal and placental problems affecting management of mother, delivered	ICD-9-CM	Diagnosis
656.83	Other specified fetal and placental problems affecting management of mother,	ICD-9-CM	Diagnosis
	antepartum		
656.9	Unspecified fetal and placental problem affecting management of mother	ICD-9-CM	Diagnosis
656.90	Unspecified fetal and placental problem affecting management of mother, unspecified as	ICD-9-CM	Diagnosis
	to episode of care		
656.91	Unspecified fetal and placental problem affecting management of mother, delivered	ICD-9-CM	Diagnosis
656.03	Unspecified fetal and placental problem affecting management of mother antenartum	ICD-9-CM	Diagnasis
656.93	Unspecified fetal and placental problem affecting management of mother, antepartum	ICD-9-CIVI	Diagnosis
657	Polyhydramnios	ICD-9-CM	Diagnosis
657.0	Polyhydramnios	ICD-9-CM	Diagnosis
657.00	Polyhydramnios, unspecified as to episode of care	ICD-9-CM	Diagnosis
657.01	Polyhydramnios, with delivery	ICD-9-CM	Diagnosis
657.03	Polyhydramnios, antepartum complication	ICD-9-CM	Diagnosis
658	Other problems associated with amniotic cavity and membranes	ICD-9-CM	Diagnosis
658.0	Oligohydramnios	ICD-9-CM	Diagnosis
658.00	Oligohydramnios, unspecified as to episode of care	ICD-9-CM	Diagnosis
658.01	Oligohydramnios, delivered	ICD-9-CM	Diagnosis
658.03	Oligohydramnios, activered	ICD-9-CM	Diagnosis
658.1	Premature rupture of membranes in pregnancy	ICD-9-CM	Diagnosis
658.10	Premature rupture of membranes in pregnancy, unspecified as to episode of care	ICD-9-CM	Diagnosis
658.11	Premature rupture of membranes in pregnancy, delivered	ICD-9-CM	Diagnosis
658.13	Premature rupture of membranes in pregnancy, delivered Premature rupture of membranes in pregnancy, antepartum	ICD-9-CM	Diagnosis
658.2	Delayed delivery after spontaneous or unspecified rupture of membranes	ICD-9-CM	Diagnosis
658.20	Delayed delivery after spontaneous or unspecified rupture of membranes, unspecified as	ICD-9-CIVI	Diagnosis
036.20	to episode of care	ICD-3-CIVI	บเฉราเบราร

cder_mpl2r_wp008 Page 89 of 223



Code	Description	Code Type	Code Category
658.21	Delayed delivery after spontaneous or unspecified rupture of membranes, delivered	ICD-9-CM	Diagnosis
658.23	Delayed delivery after spontaneous or unspecified rupture of membranes, antepartum	ICD-9-CM	Diagnosis
658.3	Delayed delivery after artificial rupture of membranes	ICD-9-CM	Diagnosis
658.30	Delayed delivery after artificial rupture of membranes, unspecified as to episode of care	ICD-9-CM	Diagnosis
658.31	Delayed delivery after artificial rupture of membranes, delivered	ICD-9-CM	Diagnosis
658.33	Delayed delivery after artificial rupture of membranes, antepartum	ICD-9-CM	Diagnosis
658.4	Infection of amniotic cavity	ICD-9-CM	Diagnosis
658.40	Infection of amniotic cavity, unspecified as to episode of care	ICD-9-CM	Diagnosis
658.41	Infection of amniotic cavity, delivered	ICD-9-CM	Diagnosis
658.43	Infection of amniotic cavity, antepartum	ICD-9-CM	Diagnosis
658.8	Other problems associated with amniotic cavity and membranes	ICD-9-CM	Diagnosis
658.80	Other problem associated with amniotic cavity and membranes, unspecified as to episode	ICD-9-CM	Diagnosis
C=0.04	of care	100 0 014	5
658.81	Other problem associated with amniotic cavity and membranes, delivered	ICD-9-CM	Diagnosis
658.83	Other problem associated with amniotic cavity and membranes, antepartum	ICD-9-CM	Diagnosis
658.9	Unspecified problem associated with amniotic cavity and membranes	ICD-9-CM	Diagnosis
658.90	Unspecified problem associated with amniotic cavity and membranes, unspecified as to episode of care	ICD-9-CM	Diagnosis
658.91	Unspecified problem associated with amniotic cavity and membranes, delivered	ICD-9-CM	Diagnosis
658.93	Unspecified problem associated with amniotic cavity and membranes, antepartum	ICD-9-CM	Diagnosis
659	Other indications for care or intervention related to labor and delivery, not elsewhere	ICD-9-CM	Diagnosis
	classified		
659.0	Failed mechanical induction of labor	ICD-9-CM	Diagnosis
659.00	Failed mechanical induction of labor, unspecified as to episode of care	ICD-9-CM	Diagnosis
659.01	Failed mechanical induction of labor, delivered	ICD-9-CM	Diagnosis
659.03	Failed mechanical induction of labor, antepartum	ICD-9-CM	Diagnosis
659.1	Failed medical or unspecified induction of labor	ICD-9-CM	Diagnosis
659.10	Failed medical or unspecified induction of labor, unspecified as to episode of care	ICD-9-CM	Diagnosis
659.11 659.13	Failed medical or unspecified induction of labor, delivered Failed medical or unspecified induction of labor, antepartum	ICD-9-CM ICD-9-CM	Diagnosis
659.2	Maternal pyrexia during labor, unspecified	ICD-9-CM	Diagnosis Diagnosis
659.20	Unspecified maternal pyrexia during labor, unspecified as to episode of care	ICD-9-CM	Diagnosis
659.21	Unspecified maternal pyrexia during labor, delivered	ICD-9-CM	Diagnosis
659.23	Unspecified maternal pyrexia damig labor, delivered	ICD-9-CM	Diagnosis
659.3	Generalized infection during labor	ICD-9-CM	Diagnosis
659.30	Generalized infection during labor, unspecified as to episode of care	ICD-9-CM	Diagnosis
659.31	Generalized infection during labor, delivered	ICD-9-CM	Diagnosis
659.33	Generalized infection during labor, antepartum	ICD-9-CM	Diagnosis
659.4	Grand multiparity, with current pregnancy	ICD-9-CM	Diagnosis
659.40	Grand multiparity with current pregnancy, unspecified as to episode of care	ICD-9-CM	Diagnosis
659.41	Grand multiparity, delivered, with or without mention of antepartum condition	ICD-9-CM	Diagnosis
659.43	Grand multiparity with current pregnancy, antepartum	ICD-9-CM	Diagnosis

cder_mpl2r_wp008 Page 90 of 223



Code	Description	Code Type	Code Category
659.5	Elderly primigravida	ICD-9-CM	Diagnosis
659.50	Elderly primigravida, unspecified as to episode of care	ICD-9-CM	Diagnosis
659.51	Elderly primigravida, delivered	ICD-9-CM	Diagnosis
659.53	Elderly primigravida, antepartum	ICD-9-CM	Diagnosis
659.6	Elderly multigravida	ICD-9-CM	Diagnosis
659.60	Elderly multigravida, unspecified as to episode of care or not applicable	ICD-9-CM	Diagnosis
659.61	Elderly multigravida, delivered, with mention of antepartum condition	ICD-9-CM	Diagnosis
659.63	Elderly multigravida, with antepartum condition or complication	ICD-9-CM	Diagnosis
659.7	Abnormality in fetal heart rate or rhythm	ICD-9-CM	Diagnosis
659.70	Abnormality in fetal heart rate or rhythm, unspecified as to episode of care or not applicable	ICD-9-CM	Diagnosis
659.71	Abnormality in fetal heart rate or rhythm, delivered, with or without mention of antepartum condition	ICD-9-CM	Diagnosis
659.73	Abnormality in fetal heart rate or rhythm, antepartum condition or complication	ICD-9-CM	Diagnosis
659.8	Other specified indications for care or intervention related to labor and delivery	ICD-9-CM	Diagnosis
659.80	Other specified indication for care or intervention related to labor and delivery, unspecified as to episode of care	ICD-9-CM	Diagnosis
659.81	Other specified indication for care or intervention related to labor and delivery, delivered	ICD-9-CM	Diagnosis
659.83	Other specified indication for care or intervention related to labor and delivery, antepartum	ICD-9-CM	Diagnosis
659.9	Unspecified indication for care or intervention related to labor and delivery	ICD-9-CM	Diagnosis
659.90	Unspecified indication for care or intervention related to labor and delivery, unspecified as to episode of care	ICD-9-CM	Diagnosis
659.91	Unspecified indication for care or intervention related to labor and delivery, delivered	ICD-9-CM	Diagnosis
659.93	Unspecified indication for care or intervention related to labor and delivery, antepartum	ICD-9-CM	Diagnosis
660	Obstructed labor	ICD-9-CM	Diagnosis
660.0	Obstruction caused by malposition of fetus at onset of labor	ICD-9-CM	Diagnosis
660.00	Obstruction caused by malposition of fetus at onset of labor, unspecified as to episode of care	ICD-9-CM	Diagnosis
660.01	Obstruction caused by malposition of fetus at onset of labor, delivered	ICD-9-CM	Diagnosis
660.03	Obstruction caused by malposition of fetus at onset of labor, antepartum	ICD-9-CM	Diagnosis
660.1	Obstruction by bony pelvis during labor and delivery	ICD-9-CM	Diagnosis
660.10	Obstruction by bony pelvis during labor and delivery, unspecified as to episode of care	ICD-9-CM	Diagnosis
660.11	Obstruction by bony pelvis during labor and delivery, delivered	ICD-9-CM	Diagnosis
660.13	Obstruction by bony pelvis during labor and delivery, antepartum	ICD-9-CM	Diagnosis
660.2	Obstruction by abnormal pelvic soft tissues during labor and delivery	ICD-9-CM	Diagnosis
660.20	Obstruction by abnormal pelvic soft tissues during labor and delivery, unspecified as to episode of care	ICD-9-CM	Diagnosis
660.21	Obstruction by abnormal pelvic soft tissues during labor and delivery, delivered	ICD-9-CM	Diagnosis
660.23	Obstruction by abnormal pelvic soft tissues during labor and delivery, antepartum	ICD-9-CM	Diagnosis

cder_mpl2r_wp008 Page 91 of 223



Code	Description	Code Type	Code Category
660.3	Deep transverse arrest and persistent occipitoposterior position during labor and delivery		Diagnosis
			· ·
660.30	Deep transverse arrest and persistent occipitoposterior position during labor and delivery,	ICD-9-CM	Diagnosis
	unspecified as to episode of care		
660.31	Deep transverse arrest and persistent occipitoposterior position during labor and deliver,	ICD-9-CM	Diagnosis
	delivered		
660.33	Deep transverse arrest and persistent occipitoposterior position during labor and delivery,	ICD-9-CM	Diagnosis
	antepartum		
660.4	Shoulder (girdle) dystocia during labor and delivery	ICD-9-CM	Diagnosis
660.40	Shoulder (girdle) dystocia during labor and delivery, unspecified as to episode of care	ICD-9-CM	Diagnosis
660.41	Shoulder (girdle) dystocia during labor and deliver, delivered	ICD-9-CM	Diagnosis
660.43	Shoulder (girdle) dystocia during labor and delivery, antepartum	ICD-9-CM	Diagnosis
660.5	Locked twins	ICD-9-CM	Diagnosis
660.50	Locked twins during labor and delivery, unspecified as to episode of care in pregnancy	ICD-9-CM	Diagnosis
660.51	Locked twins, delivered	ICD-9-CM	Diagnosis
660.53	Locked twins, antepartum	ICD-9-CM	Diagnosis
660.6	Unspecified failed trial of labor	ICD-9-CM	Diagnosis
660.60	Unspecified failed trial of labor, unspecified as to episode	ICD-9-CM	Diagnosis
660.61	Unspecified failed trial of labor, delivered	ICD-9-CM	Diagnosis
660.63	Unspecified failed trial of labor, antepartum	ICD-9-CM	Diagnosis
660.7	Unspecified failed forceps or vacuum extractor	ICD-9-CM	Diagnosis
660.70	Unspecified failed forceps or vacuum extractor, unspecified as to episode of care	ICD-9-CM	Diagnosis
660.71	Unspecified failed forceps or vacuum extractor, delivered	ICD-9-CM	Diagnosis
660.73	Failed forceps or vacuum extractor, unspecified, antepartum	ICD-9-CM	Diagnosis
660.8	Other causes of obstructed labor	ICD-9-CM	Diagnosis
660.80	Other causes of obstructed labor, unspecified as to episode of care	ICD-9-CM	Diagnosis
660.81	Other causes of obstructed labor, delivered	ICD-9-CM	Diagnosis
660.83	Other causes of obstructed labor, antepartum	ICD-9-CM	Diagnosis
660.9	Unspecified obstructed labor	ICD-9-CM	Diagnosis
660.90	Unspecified obstructed labor, unspecified as to episode of care	ICD-9-CM	Diagnosis
660.91	Unspecified obstructed labor, with delivery	ICD-9-CM	Diagnosis
660.93	Unspecified obstructed labor, antepartum	ICD-9-CM	Diagnosis
661	Abnormality of forces of labor	ICD-9-CM	Diagnosis
661.0	Primary uterine inertia	ICD-9-CM	Diagnosis
661.00	Primary uterine inertia, unspecified as to episode of care	ICD-9-CM	Diagnosis
661.01	Primary uterine inertia, with delivery		Diagnosis
	· · · · · · · · · · · · · · · · · · ·	ICD-9-CM	•
661.03	Primary uterine inertia, antepartum	ICD-9-CM	Diagnosis
661.1	Secondary uterine inertia	ICD-9-CM	Diagnosis
661.10	Secondary uterine inertia, unspecified as to episode of care	ICD-9-CM	Diagnosis
661.11	Secondary uterine inertia, with delivery	ICD-9-CM	Diagnosis
661.13	Secondary uterine inertia, antepartum	ICD-9-CM	Diagnosis
661.2	Other and unspecified uterine inertia	ICD-9-CM	Diagnosis
661.20	Other and unspecified uterine inertia, unspecified as to episode of care	ICD-9-CM	Diagnosis
661.21	Other and unspecified uterine inertia, with delivery	ICD-9-CM	Diagnosis

cder_mpl2r_wp008 Page 92 of 223



Code	Description	Code Type	Code Category
661.23	Other and unspecified uterine inertia, antepartum	ICD-9-CM	Diagnosis
661.3	Precipitate labor	ICD-9-CM	Diagnosis
661.30	Precipitate labor, unspecified as to episode of care	ICD-9-CM	Diagnosis
661.31	Precipitate labor, with delivery	ICD-9-CM	Diagnosis
661.33	Precipitate labor, antepartum	ICD-9-CM	Diagnosis
661.4	Hypertonic, incoordinate, or prolonged uterine contractions	ICD-9-CM	Diagnosis
661.40	Hypertonic, incoordinate, or prolonged uterine contractions, unspecified as to episode of	ICD-9-CM	Diagnosis
	care		
661.41	Hypertonic, incoordinate, or prolonged uterine contractions, with delivery	ICD-9-CM	Diagnosis
661.43	Hypertonic, incoordinate, or prolonged uterine contractions, antepartum	ICD-9-CM	Diagnosis
661.9	Unspecified abnormality of labor	ICD-9-CM	Diagnosis
661.90	Unspecified abnormality of labor, unspecified as to episode of care	ICD-9-CM	Diagnosis
661.91	Unspecified abnormality of labor, with delivery	ICD-9-CM	Diagnosis
661.93	Unspecified abnormality of labor, antepartum	ICD-9-CM	Diagnosis
662	Long labor	ICD-9-CM	Diagnosis
662.0	Prolonged first stage of labor	ICD-9-CM	Diagnosis
662.00	Prolonged first stage of labor, unspecified as to episode of care	ICD-9-CM	Diagnosis
662.01	Prolonged first stage of labor, delivered	ICD-9-CM	Diagnosis
662.03	Prolonged first stage of labor, antepartum	ICD-9-CM	Diagnosis
662.1	Unspecified prolonged labor	ICD-9-CM	Diagnosis
662.10	Unspecified prolonged labor, unspecified as to episode of care	ICD-9-CM	Diagnosis
662.11	Unspecified prolonged labor, delivered	ICD-9-CM	Diagnosis
662.13	Unspecified prolonged labor, antepartum	ICD-9-CM	Diagnosis
662.2	Prolonged second stage of labor	ICD-9-CM	Diagnosis
662.20	Prolonged second stage of labor, unspecified as to episode of care	ICD-9-CM	Diagnosis
662.21	Prolonged second stage of labor, delivered	ICD-9-CM	Diagnosis
662.23	Prolonged second stage of labor, antepartum	ICD-9-CM	Diagnosis
662.3	Delayed delivery of second twin, triplet, etc.	ICD-9-CM	Diagnosis
662.30	Delayed delivery of second twin, triplet, etc., unspecified as to episode of care	ICD-9-CM	Diagnosis
662.31	Delayed delivery of second twin, triplet, etc., delivered	ICD-9-CM	Diagnosis
662.33	Delayed delivery of second twin, triplet, etc., antepartum	ICD-9-CM	Diagnosis
663	Umbilical cord complications during labor and delivery	ICD-9-CM	Diagnosis
663.0	Prolapse of cord, complicating labor and delivery	ICD-9-CM	Diagnosis
663.00	Prolapse of cord, complicating labor and delivery, unspecified as to episode of care	ICD-9-CM	Diagnosis
663.01	Prolapse of cord, complicating labor and delivery, delivered	ICD-9-CM	Diagnosis
663.03	Prolapse of cord, complicating labor and delivery, antepartum	ICD-9-CM	Diagnosis
663.1	Cord around neck, with compression, complicating labor and delivery	ICD-9-CM	Diagnosis
663.10	Cord around neck, with compression, complicating labor and delivery, unspecified as to episode of care	ICD-9-CM	Diagnosis
663.11	Cord around neck, with compression, complicating labor and delivery, delivered	ICD-9-CM	Diagnosis
663.13	Cord around neck, with compression, complicating labor and delivery, antepartum	ICD-9-CM	Diagnosis
663.2	Other and unspecified cord entanglement, with compression, complicating labor and delivery	ICD-9-CM	Diagnosis

cder_mpl2r_wp008 Page 93 of 223



Code	Description	Code Type	Code Category
663.20	Other and unspecified cord entanglement, with compression, complicating labor and	ICD-9-CM	Diagnosis
	delivery, unspecified as to episode of care		
663.21	Other and unspecified cord entanglement, with compression, complicating labor and delivery, delivered	ICD-9-CM	Diagnosis
663.23	Other and unspecified cord entanglement, with compression, complicating labor and	ICD-9-CM	Diagnosis
	delivery, antepartum		
663.3	Other and unspecified cord entanglement, without mention of compression, complicating labor and delivery	ICD-9-CM	Diagnosis
663.30	Other and unspecified cord entanglement, without mention of compression, complicating labor and delivery, unspecified as to episode of care	ICD-9-CM	Diagnosis
663.31	Other and unspecified cord entanglement, without mention of compression, complicating labor and delivery, delivered	ICD-9-CM	Diagnosis
663.33	Other and unspecified cord entanglement, without mention of compression, complicating labor and delivery, antepartum	ICD-9-CM	Diagnosis
663.4	Short cord complicating labor and delivery	ICD-9-CM	Diagnosis
663.40	Short cord complicating labor and delivery, unspecified as to episode of care	ICD-9-CM	Diagnosis
663.41	Short cord complicating labor and delivery, delivered	ICD-9-CM	Diagnosis
663.43	Short cord complicating labor and delivery, antepartum	ICD-9-CM	Diagnosis
663.5	Vasa previa complicating labor and delivery	ICD-9-CM	Diagnosis
663.50	Vasa previa complicating labor and delivery, unspecified as to episode of care	ICD-9-CM	Diagnosis
663.51	Vasa previa complicating labor and delivery, delivered	ICD-9-CM	Diagnosis
663.53	Vasa previa complicating labor and delivery, antepartum	ICD-9-CM	Diagnosis
663.6	Vascular lesions of cord complicating labor and delivery	ICD-9-CM	Diagnosis
663.60	Vascular lesions of cord complicating labor and delivery, unspecified as to episode of care		Diagnosis
663.61	Vascular lesions of cord complicating labor and delivery, delivered	ICD-9-CM	Diagnosis
663.63	Vascular lesions of cord complicating labor and delivery, antepartum	ICD-9-CM	Diagnosis
663.8	Other umbilical cord complications during labor and delivery	ICD-9-CM	Diagnosis
663.80	Other umbilical cord complications during labor and delivery, unspecified as to episode of care	ICD-9-CM	Diagnosis
663.81	Other umbilical cord complications during labor and delivery, delivered	ICD-9-CM	Diagnosis
663.83	Other umbilical cord complications during labor and delivery, antepartum	ICD-9-CM	Diagnosis
663.9	Unspecified umbilical cord complication during labor and delivery	ICD-9-CM	Diagnosis
663.90	Unspecified umbilical cord complication during labor and delivery, unspecified as to episode of care	ICD-9-CM	Diagnosis
663.91	Unspecified umbilical cord complication during labor and delivery, delivered	ICD-9-CM	Diagnosis
663.93	Unspecified umbilical cord complication during labor and delivery, antepartum	ICD-9-CM	Diagnosis
664	Trauma to perineum and vulva during delivery	ICD-9-CM	Diagnosis
664.0	First-degree perineal laceration during delivery	ICD-9-CM	Diagnosis
664.00	First-degree perineal laceration, unspecified as to episode of care in pregnancy	ICD-9-CM	Diagnosis
664.01	First-degree perineal laceration, with delivery	ICD-9-CM	Diagnosis
664.04	First-degree perineal laceration, postpartum condition or complication	ICD-9-CM	Diagnosis
664.1	Second-degree perineal laceration during delivery	ICD-9-CM	Diagnosis
664.10	Second-degree perineal laceration, unspecified as to episode of care in pregnancy	ICD-9-CM	Diagnosis
664.11	Second-degree perineal laceration, with delivery	ICD-9-CM	Diagnosis
664.14	Second-degree perineal laceration, postpartum condition or complication	ICD-9-CM	Diagnosis

cder_mpl2r_wp008 Page 94 of 223



Code	Description	Code Type	Code Category
664.2	Third-degree perineal laceration during delivery	ICD-9-CM	Diagnosis
664.20	Third-degree perineal laceration, unspecified as to episode of care in pregnancy	ICD-9-CM	Diagnosis
664.21	Third-degree perineal laceration, with delivery	ICD-9-CM	Diagnosis
664.24	Third-degree perineal laceration, postpartum condition or complication	ICD-9-CM	Diagnosis
664.3	Fourth-degree perineal laceration during delivery	ICD-9-CM	Diagnosis
664.30	Fourth-degree perineal laceration, unspecified as to episode of care in pregnancy	ICD-9-CM	Diagnosis
664.31	Fourth-degree perineal laceration, with delivery	ICD-9-CM	Diagnosis
664.34	Fourth-degree perineal laceration, postpartum condition or complication	ICD-9-CM	Diagnosis
664.4	Unspecified perineal laceration during delivery	ICD-9-CM	Diagnosis
664.40	Unspecified perineal laceration, unspecified as to episode of care in pregnancy	ICD-9-CM	Diagnosis
664.41	Unspecified perineal laceration, with delivery	ICD-9-CM	Diagnosis
664.44	Unspecified perineal laceration, postpartum condition or complication	ICD-9-CM	Diagnosis
664.5	Vulvar and perineal hematoma during delivery	ICD-9-CM	Diagnosis
664.50	Vulvar and perineal hematoma, unspecified as to episode of care in pregnancy	ICD-9-CM	Diagnosis
664.51	Vulvar and perineal hematoma, with delivery	ICD-9-CM	Diagnosis
664.54	Vulvar and perineal hematoma, postpartum condition or complication	ICD-9-CM	Diagnosis
664.6	Anal sphincter tear complicating delivery, not associated with third-degree perineal laceration	ICD-9-CM	Diagnosis
664.60	Anal sphincter tear complicating delivery, not associated with third-degree perineal laceration, unspecified as to episode of care or not applicable	ICD-9-CM	Diagnosis
664.61	Anal sphincter tear complicating delivery, not associated with third-degree perineal laceration, delivered, with or without mention of antepartum condition	ICD-9-CM	Diagnosis
664.64	Anal sphincter tear complicating delivery, not associated with third-degree perineal laceration, postpartum condition or complication	ICD-9-CM	Diagnosis
664.8	Other specified trauma to perineum and vulva during delivery	ICD-9-CM	Diagnosis
664.80	Other specified trauma to perineum and vulva, unspecified as to episode of care in pregnancy	ICD-9-CM	Diagnosis
664.81	Other specified trauma to perineum and vulva, with delivery	ICD-9-CM	Diagnosis
664.84	Other specified trauma to perineum and vulva, postpartum condition or complication	ICD-9-CM	Diagnosis
664.9	Unspecified trauma to perineum and vulva during delivery	ICD-9-CM	Diagnosis
664.90	Unspecified trauma to perineum and vulva, unspecified as to episode of care in pregnancy	ICD-9-CM	Diagnosis
664.91	Unspecified trauma to perineum and vulva, with delivery	ICD-9-CM	Diagnosis
664.94	Unspecified trauma to perineum and vulva, postpartum condition or complication	ICD-9-CM	Diagnosis
665	Other obstetrical trauma	ICD-9-CM	Diagnosis
665.0	Rupture of uterus before onset of labor	ICD-9-CM	Diagnosis
665.00	Rupture of uterus before onset of labor, unspecified as to episode of care	ICD-9-CM	Diagnosis
665.01	Rupture of uterus before onset of labor, with delivery	ICD-9-CM	Diagnosis
665.03	Rupture of uterus before onset of labor, antepartum	ICD-9-CM	Diagnosis
665.1	Rupture of uterus during and after labor	ICD-9-CM	Diagnosis
665.10	Rupture of uterus during labor, unspecified as to episode	ICD-9-CM	Diagnosis
665.11	Rupture of uterus during labor, with delivery	ICD-9-CM	Diagnosis
665.2	Obstetrical inversion of uterus	ICD-9-CM	Diagnosis
665.20	Inversion of uterus, unspecified as to episode of care in pregnancy	ICD-9-CM	Diagnosis

cder_mpl2r_wp008 Page 95 of 223



Code	Description	Code Type	Code Category
665.22	Inversion of uterus, delivered with postpartum complication	ICD-9-CM	Diagnosis
665.24	Inversion of uterus, postpartum condition or complication	ICD-9-CM	Diagnosis
665.3	Obstetrical laceration of cervix	ICD-9-CM	Diagnosis
665.30	Laceration of cervix, unspecified as to episode of care in pregnancy	ICD-9-CM	Diagnosis
665.31	Laceration of cervix, with delivery	ICD-9-CM	Diagnosis
665.34	Laceration of cervix, postpartum condition or complication	ICD-9-CM	Diagnosis
665.4	High vaginal laceration during and after labor	ICD-9-CM	Diagnosis
665.40	High vaginal laceration, unspecified as to episode of care in pregnancy	ICD-9-CM	Diagnosis
665.41	High vaginal laceration, with delivery	ICD-9-CM	Diagnosis
665.44	High vaginal laceration, postpartum condition or complication	ICD-9-CM	Diagnosis
665.5	Other obstetrical injury to pelvic organs	ICD-9-CM	Diagnosis
665.50	Other injury to pelvic organs, unspecified as to episode of care in pregnancy	ICD-9-CM	Diagnosis
665.51	Other injury to pelvic organs, with delivery	ICD-9-CM	Diagnosis
665.54	Other injury to pelvic organs, postpartum condition or complication	ICD-9-CM	Diagnosis
665.6	Obstetrical damage to pelvic joints and ligaments	ICD-9-CM	Diagnosis
665.60	Damage to pelvic joints and ligaments, unspecified as to episode of care in pregnancy	ICD-9-CM	Diagnosis
665.61	Damage to pelvic joints and ligaments, with delivery	ICD-9-CM	Diagnosis
665.64	Damage to pelvic joints and ligaments, postpartum condition or complication	ICD-9-CM	Diagnosis
665.7	Obstetrical pelvic hematoma	ICD-9-CM	Diagnosis
665.70	Pelvic hematoma, unspecified as to episode of care	ICD-9-CM	Diagnosis
665.71	Pelvic hematoma, with delivery	ICD-9-CM	Diagnosis
665.72	Pelvic hematoma, delivered with postpartum complication	ICD-9-CM	Diagnosis
665.74	Pelvic hematoma, postpartum condition or complication	ICD-9-CM	Diagnosis
665.8	Other specified obstetrical trauma	ICD-9-CM	Diagnosis
665.80	Other specified obstetrical trauma, unspecified as to episode of care	ICD-9-CM	Diagnosis
665.81	Other specified obstetrical trauma, with delivery	ICD-9-CM	Diagnosis
665.82	Other specified obstetrical trauma, delivered, with postpartum	ICD-9-CM	Diagnosis
665.83	Other specified obstetrical trauma, antepartum	ICD-9-CM	Diagnosis
665.84	Other specified obstetrical trauma, postpartum condition or complication	ICD-9-CM	Diagnosis
665.9	Unspecified obstetrical trauma	ICD-9-CM	Diagnosis
665.90	Unspecified obstetrical trauma, unspecified as to episode of care	ICD-9-CM	Diagnosis
665.91	Unspecified obstetrical trauma, with delivery	ICD-9-CM	Diagnosis
665.92	Unspecified obstetrical trauma, delivered, with postpartum complication	ICD-9-CM	Diagnosis
665.93	Unspecified obstetrical trauma, antepartum	ICD-9-CM	Diagnosis
665.94	Unspecified obstetrical trauma, postpartum condition or complication	ICD-9-CM	Diagnosis
666	Postpartum hemorrhage	ICD-9-CM	Diagnosis
666.0	Third-stage postpartum hemorrhage	ICD-9-CM	Diagnosis
666.00	Third-stage postpartum hemorrhage, unspecified as to episode of care	ICD-9-CM	Diagnosis
666.02	Third-stage postpartum hemorrhage, with delivery	ICD-9-CM	Diagnosis
666.04	Third-stage postpartum hemorrhage, postpartum condition or complication	ICD-9-CM	Diagnosis
666.1	Other immediate postpartum hemorrhage	ICD-9-CM	Diagnosis
666.10	Other immediate postpartum hemorrhage, unspecified as to episode of care	ICD-9-CM	Diagnosis
666.12	Other immediate postpartum hemorrhage, with delivery	ICD-9-CM	Diagnosis
666.14	Other immediate postpartum hemorrhage, postpartum condition or complication	ICD-9-CM	Diagnosis
666.2	Delayed and secondary postpartum hemorrhage	ICD-9-CM	Diagnosis

cder_mpl2r_wp008 Page 96 of 223



Code	Description	Code Type	Code Category
666.20	Delayed and secondary postpartum hemorrhage, unspecified as to episode of care	ICD-9-CM	Diagnosis
666.22	Delayed and secondary postpartum hemorrhage, with delivery	ICD-9-CM	Diagnosis
666.24	Delayed and secondary postpartum hemorrhage, postpartum condition or complication	ICD-9-CM	Diagnosis
666.3	Postpartum coagulation defects	ICD-9-CM	Diagnosis
666.30	Postpartum coagulation defects, unspecified as to episode of care	ICD-9-CM	Diagnosis
666.32	Postpartum coagulation defects, with delivery	ICD-9-CM	Diagnosis
666.34	Postpartum coagulation defects, postpartum condition or complication	ICD-9-CM	Diagnosis
667	Retained placenta or membranes, without hemorrhage	ICD-9-CM	Diagnosis
667.0	Retained placenta without hemorrhage	ICD-9-CM	Diagnosis
667.00	Retained placenta without hemorrhage, unspecified as to episode of care	ICD-9-CM	Diagnosis
667.02	Retained placenta without hemorrhage, with delivery, with mention of postpartum complication	ICD-9-CM	Diagnosis
667.04	Retained placenta without hemorrhage, postpartum condition or complication	ICD-9-CM	Diagnosis
667.1	Retained portions of placenta or membranes, without hemorrhage	ICD-9-CM	Diagnosis
667.10	Retained portions of placenta or membranes, without hemorrhage, unspecified as to episode of care	ICD-9-CM	Diagnosis
667.12	Retained portions of placenta or membranes, without hemorrhage, delivered, with mention of postpartum complication	ICD-9-CM	Diagnosis
667.14	Retained portions of placenta or membranes, without hemorrhage, postpartum condition or complication	ICD-9-CM	Diagnosis
668	Complications of the administration of anesthetic or other sedation in labor and delivery	ICD-9-CM	Diagnosis
668.0	Pulmonary complications of the administration of anesthesia or other sedation in labor and delivery	ICD-9-CM	Diagnosis
668.00	Pulmonary complications of the administration of anesthesia or other sedation in labor and delivery, unspecified as to episode of care	ICD-9-CM	Diagnosis
668.01	Pulmonary complications of the administration of anesthesia or other sedation in labor and delivery, delivered	ICD-9-CM	Diagnosis
668.02	Pulmonary complications of the administration of anesthesia or other sedation in labor and delivery, delivered, with mention of postpartum complication	ICD-9-CM	Diagnosis
668.03	Pulmonary complications of the administration of anesthesia or other sedation in labor and delivery, antepartum	ICD-9-CM	Diagnosis
668.04	Pulmonary complications of the administration of anesthesia or other sedation in labor and delivery, postpartum condition or complication	ICD-9-CM	Diagnosis
668.1	Cardiac complications of the administration of anesthesia or other sedation in labor and delivery	ICD-9-CM	Diagnosis
668.10	Cardiac complications of the administration of anesthesia or other sedation in labor and delivery, unspecified as to episode of care	ICD-9-CM	Diagnosis
668.11	Cardiac complications of the administration of anesthesia or other sedation in labor and delivery, delivered	ICD-9-CM	Diagnosis
668.12	Cardiac complications of the administration of anesthesia or other sedation in labor and delivery, delivered, with mention of postpartum complication	ICD-9-CM	Diagnosis
668.13	Cardiac complications of the administration of anesthesia or other sedation in labor and delivery, antepartum	ICD-9-CM	Diagnosis

cder_mpl2r_wp008 Page 97 of 223



Code	Description	Code Type	Code Category
668.14	Cardiac complications of the administration of anesthesia or other sedation in labor and delivery, postpartum condition or complication	ICD-9-CM	Diagnosis
668.2	Central nervous system complications of the administration of anesthesia or other sedation in labor and delivery	ICD-9-CM	Diagnosis
668.20	Central nervous system complications of the administration of anesthesia or other sedation in labor and delivery, unspecified as to episode of care	ICD-9-CM	Diagnosis
668.21	Central nervous system complications of the administration of anesthesia or other sedation in labor and delivery, delivered	ICD-9-CM	Diagnosis
668.22	Central nervous system complications of the administration of anesthesia or other sedation in labor and delivery, delivered, with mention of postpartum complication	ICD-9-CM	Diagnosis
668.23	Central nervous system complications of the administration of anesthesia or other sedation in labor and delivery, antepartum	ICD-9-CM	Diagnosis
668.24	Central nervous system complications of the administration of anesthesia or other sedation in labor and delivery, postpartum condition or complication	ICD-9-CM	Diagnosis
668.8	Other complications of the administration of anesthesia or other sedation in labor and delivery	ICD-9-CM	Diagnosis
668.80	Other complications of the administration of anesthesia or other sedation in labor and delivery, unspecified as to episode of care	ICD-9-CM	Diagnosis
668.81	Other complications of the administration of anesthesia or other sedation in labor and delivery, delivered	ICD-9-CM	Diagnosis
668.82	Other complications of the administration of anesthesia or other sedation in labor and delivery, delivered, with mention of postpartum complication	ICD-9-CM	Diagnosis
668.83	Other complications of the administration of anesthesia or other sedation in labor and delivery, antepartum	ICD-9-CM	Diagnosis
668.84	Other complications of the administration of anesthesia or other sedation in labor and delivery, postpartum condition or complication	ICD-9-CM	Diagnosis
668.9	Unspecified complication of the administration of anesthesia or other sedation in labor and delivery	ICD-9-CM	Diagnosis
668.90	Unspecified complication of the administration of anesthesia or other sedation in labor and delivery, unspecified as to episode of care	ICD-9-CM	Diagnosis
668.91	Unspecified complication of the administration of anesthesia or other sedation in labor and delivery, delivered	ICD-9-CM	Diagnosis
668.92	Unspecified complication of the administration of anesthesia or other sedation in labor and delivery, delivered, with mention of postpartum complication	ICD-9-CM	Diagnosis
668.93	Unspecified complication of the administration of anesthesia or other sedation in labor and delivery, antepartum	ICD-9-CM	Diagnosis
668.94	Unspecified complication of the administration of anesthesia or other sedation in labor and delivery, postpartum condition or complication	ICD-9-CM	Diagnosis
669	Other complications of labor and delivery, not elsewhere classified	ICD-9-CM	Diagnosis
669.0	Maternal distress	ICD-9-CM	Diagnosis
669.00	Maternal distress complicating labor and delivery, unspecified as to episode of care	ICD-9-CM	Diagnosis
669.01	Maternal distress, with delivery, with or without mention of antepartum condition	ICD-9-CM	Diagnosis
669.02	Maternal distress, with delivery, with mention of postpartum complication	ICD-9-CM	Diagnosis

cder_mpl2r_wp008 Page 98 of 223



Code	Description	Code Type	Code Category
669.03	Maternal distress complicating labor and delivery, antepartum condition or complication	ICD-9-CM	Diagnosis
669.04	Maternal distress complicating labor and delivery, postpartum condition or complication	ICD-9-CM	Diagnosis
669.1	Shock during or following labor and delivery	ICD-9-CM	Diagnosis
669.10	Shock during or following labor and delivery, unspecified as to episode of care	ICD-9-CM	Diagnosis
669.11	Shock during or following labor and delivery, with delivery, with or without mention of	ICD-9-CM	Diagnosis
003.11	antepartum condition	ICD 5 CIVI	Diagnosis
669.12	Shock during or following labor and delivery, with delivery, with mention of postpartum complication	ICD-9-CM	Diagnosis
669.13	Shock during or following labor and delivery, antepartum shock	ICD-9-CM	Diagnosis
669.14	Shock during or following labor and delivery, postpartum condition or complication	ICD-9-CM	Diagnosis
669.2	Maternal hypotension syndrome	ICD-9-CM	Diagnosis
669.20	Maternal hypotension syndrome complicating labor and delivery, unspecified as to episode of care	ICD-9-CM	Diagnosis
669.21	Maternal hypotension syndrome, with delivery, with or without mention of antepartum condition	ICD-9-CM	Diagnosis
669.22	Maternal hypotension syndrome, with delivery, with mention of postpartum complication	ICD-9-CM	Diagnosis
669.23	Maternal hypotension syndrome, antepartum	ICD-9-CM	Diagnosis
669.24	Maternal hypotension syndrome, postpartum condition or complication	ICD-9-CM	Diagnosis
669.3	Acute kidney failure following labor and delivery	ICD-9-CM	Diagnosis
669.30	Acute kidney failure following labor and delivery, unspecified as to episode of care or not applicable	ICD-9-CM	Diagnosis
669.32	Acute kidney failure following labor and delivery, delivered, with mention of postpartum complication	ICD-9-CM	Diagnosis
669.34	Acute kidney failure following labor and delivery, postpartum condition or complication	ICD-9-CM	Diagnosis
669.4	Other complications of obstetrical surgery and procedures	ICD-9-CM	Diagnosis
669.40	Other complications of obstetrical surgery and procedures, unspecified as to episode of	ICD-9-CM	Diagnosis
	care		
669.41	Other complications of obstetrical surgery and procedures, with delivery, with or without mention of antepartum condition	ICD-9-CM	Diagnosis
669.42	Other complications of obstetrical surgery and procedures, with delivery, with mention of postpartum complication	ICD-9-CM	Diagnosis
669.43	Other complications of obstetrical surgery and procedures, antepartum condition or complication	ICD-9-CM	Diagnosis
669.44	Other complications of obstetrical surgery and procedures, postpartum condition or complication	ICD-9-CM	Diagnosis
669.5	Forceps or vacuum extractor delivery without mention of indication	ICD-9-CM	Diagnosis
669.50	Forceps or vacuum extractor delivery without mention of indication, unspecified as to	ICD-9-CM	Diagnosis
	episode of care	.CD 5 CIVI	_
669.51	Forceps or vacuum extractor delivery without mention of indication, delivered, with or without mention of antepartum condition	ICD-9-CM	Diagnosis
669.6	Breech extraction, without mention of indication	ICD-9-CM	Diagnosis

cder_mpl2r_wp008 Page 99 of 223



Code	Description	Code Type	Code Category
669.60	Breech extraction, without mention of indication, unspecified as to episode of care	ICD-9-CM	Diagnosis
669.61	Breech extraction, without mention of indication, delivered, with or without mention of	ICD-9-CM	Diagnosis
	antepartum condition		
669.7	Cesarean delivery, without mention of indication	ICD-9-CM	Diagnosis
669.70	Cesarean delivery, without mention of indication, unspecified as to episode of care	ICD-9-CM	Diagnosis
669.71	Cesarean delivery, without mention of indication, delivered, with or without mention of	ICD-9-CM	Diagnosis
660.0	antepartum condition	ICD 0 CM	Diamania
669.8	Other complications of labor and delivery	ICD-9-CM	Diagnosis
669.80	Other complication of labor and delivery, unspecified as to episode of care	ICD-9-CM	Diagnosis
669.81	Other complication of labor and delivery, delivered, with or without mention of antepartum condition	ICD-9-CM	Diagnosis
669.82	Other complication of labor and delivery, delivered, with mention of postpartum	ICD-9-CM	Diagnosis
003.02	complication	105 5 0111	2146110313
669.83	Other complication of labor and delivery, antepartum condition or complication	ICD-9-CM	Diagnosis
669.84	Other complication of labor and delivery, postpartum condition or complication	ICD-9-CM	Diagnosis
669.9	Unspecified complication of labor and delivery	ICD-9-CM	Diagnosis
669.90	Unspecified complication of labor and delivery, unspecified as to episode of care	ICD-9-CM	Diagnosis
669.91	Unspecified complication of labor and delivery, with delivery, with or without mention of	ICD-9-CM	Diagnosis
	antepartum condition		•
669.92	Unspecified complication of labor and delivery, with delivery, with mention of postpartum	ICD-9-CM	Diagnosis
	complication		
669.93	Unspecified complication of labor and delivery, antepartum condition or complication	ICD-9-CM	Diagnosis
669.94	Unspecified complication of labor and delivery, postpartum condition or complication	ICD-9-CM	Diagnosis
670	Major puerperal infection	ICD-9-CM	Diagnosis
670.0	Major puerperal infection, unspecified	ICD-9-CM	Diagnosis
670.00	Major puerperal infection, unspecified, unspecified as to episode of care or not applicable	ICD-9-CIVI	Diagnosis
670.02	Major puerperal infection, unspecified, delivered, with mention of postpartum	ICD-9-CM	Diagnosis
070.02	complication	ICD-3-CIVI	Diagnosis
670.04	Major puerperal infection, unspecified, postpartum condition or complication	ICD-9-CM	Diagnosis
670.1	Puerperal endometritis	ICD-9-CM	Diagnosis
670.10	Puerperal endometritis, unspecified as to episode of care or not applicable	ICD-9-CM	Diagnosis
670.12	Puerperal endometritis, delivered, with mention of postpartum complication	ICD-9-CM	Diagnosis
670.14	Puerperal endometritis, postpartum condition or complication	ICD-9-CM	Diagnosis
670.2	Puerperal sepsis	ICD-9-CM	Diagnosis
670.20	Puerperal sepsis, unspecified as to episode of care or not applicable	ICD-9-CM	Diagnosis
670.22	Puerperal sepsis, delivered, with mention of postpartum complication	ICD-9-CM	Diagnosis
670.24	Puerperal sepsis, postpartum condition or complication	ICD-9-CM	Diagnosis
670.3	Puerperal septic thrombophlebitis	ICD-9-CM	Diagnosis
670.30	Puerperal septic thrombophlebitis, unspecified as to episode of care or not applicable	ICD-9-CM	Diagnosis

cder_mpl2r_wp008 Page 100 of 223



Code	Description	Code Type	Code Category
670.32	Puerperal septic thrombophlebitis, delivered, with mention of postpartum complication	ICD-9-CM	Diagnosis
670.34	Puerperal septic thrombophlebitis, postpartum condition or complication	ICD-9-CM	Diagnosis
670.8	Other major puerperal infection	ICD-9-CM	Diagnosis
670.80	Other major puerperal infection, unspecified as to episode of care or not applicable	ICD-9-CM	Diagnosis
670.82	Other major puerperal infection, delivered, with mention of postpartum complication	ICD-9-CM	Diagnosis
670.84	Other major puerperal infection, postpartum condition or complication	ICD-9-CM	Diagnosis
671	Venous complications in pregnancy and the puerperium	ICD-9-CM	Diagnosis
671.0	Varicose veins of legs in pregnancy and the puerperium	ICD-9-CM	Diagnosis
671.00	Varicose veins of legs complicating pregnancy and the puerperium, unspecified as to episode of care	ICD-9-CM	Diagnosis
671.01	Varicose veins of legs, with delivery, with or without mention of antepartum condition	ICD-9-CM	Diagnosis
671.02	Varicose veins of legs, with delivery, with mention of postpartum complication	ICD-9-CM	Diagnosis
671.03	Varicose veins of legs, antepartum	ICD-9-CM	Diagnosis
671.04	Varicose veins of legs, postpartum condition or complication	ICD-9-CM	Diagnosis
671.1	Varicose veins of vulva and perineum in pregnancy and the puerperium	ICD-9-CM	Diagnosis
671.10	Varicose veins of vulva and perineum complicating pregnancy and the puerperium, unspecified as to episode of care	ICD-9-CM	Diagnosis
671.11	Varicose veins of vulva and perineum, with delivery, with or without mention of antepartum condition	ICD-9-CM	Diagnosis
671.12	Varicose veins of vulva and perineum, with delivery, with mention of postpartum complication	ICD-9-CM	Diagnosis
671.13	Varicose veins of vulva and perineum, antepartum	ICD-9-CM	Diagnosis
671.14	Varicose veins of vulva and perineum, postpartum condition or complication	ICD-9-CM	Diagnosis
671.2	Superficial thrombophlebitis in pregnancy and the puerperium	ICD-9-CM	Diagnosis
671.20	Superficial thrombophlebitis complicating pregnancy and the puerperium, unspecified as	ICD-9-CM	Diagnosis
	to episode of care		- 100110
671.21	Superficial thrombophlebitis with delivery, with or without mention of antepartum	ICD-9-CM	Diagnosis
	condition		
671.22	Superficial thrombophlebitis with delivery, with mention of postpartum complication	ICD-9-CM	Diagnosis
671.23	Superficial thrombophlebitis, antepartum	ICD-9-CM	Diagnosis
671.24	Superficial thrombophlebitis, postpartum condition or complication	ICD-9-CM	Diagnosis
671.3	Deep phlebothrombosis, antepartum	ICD-9-CM	Diagnosis
671.30	Deep phlebothrombosis, antepartum, unspecified as to episode of care	ICD-9-CM	Diagnosis
671.31	Deep phlebothrombosis, antepartum, with delivery	ICD-9-CM	Diagnosis
671.33	Deep phlebothrombosis, antepartum	ICD-9-CM	Diagnosis
671.4	Deep phlebothrombosis, postpartum	ICD-9-CM	Diagnosis
671.40	Deep phlebothrombosis, postpartum, unspecified as to episode of care	ICD-9-CM	Diagnosis
671.42	Deep phlebothrombosis, postpartum, with delivery	ICD-9-CM	Diagnosis
671.44	Deep phlebothrombosis, postpartum condition or complication	ICD-9-CM	Diagnosis
671.5	Other phlebitis and thrombosis in pregnancy and the puerperium	ICD-9-CM	Diagnosis
	·		

cder_mpl2r_wp008 Page 101 of 223



Code	Description	Code Type	Code Category
671.50	Other phlebitis and thrombosis complicating pregnancy and the puerperium, unspecified as to episode of care	ICD-9-CM	Diagnosis
671.51	Other phlebitis and thrombosis with delivery, with or without mention of antepartum condition	ICD-9-CM	Diagnosis
671.52	Other phlebitis and thrombosis with delivery, with mention of postpartum complication	ICD-9-CM	Diagnosis
671.53	Other antepartum phlebitis and thrombosis	ICD-9-CM	Diagnosis
671.54	Other phlebitis and thrombosis, postpartum condition or complication	ICD-9-CM	Diagnosis
671.8	Other venous complications in pregnancy and the puerperium	ICD-9-CM	Diagnosis
671.80	Other venous complication of pregnancy and the puerperium, unspecified as to episode of care	ICD-9-CM	Diagnosis
671.81	Other venous complication, with delivery, with or without mention of antepartum condition	ICD-9-CM	Diagnosis
671.82	Other venous complication, with delivery, with mention of postpartum complication	ICD-9-CM	Diagnosis
671.83	Other venous complication, antepartum	ICD-9-CM	Diagnosis
671.84	Other venous complications, postpartum condition or complication	ICD-9-CM	Diagnosis
671.9	Unspecified venous complication in pregnancy and the puerperium	ICD-9-CM	Diagnosis
671.90	Unspecified venous complication of pregnancy and the puerperium, unspecified as to episode of care	ICD-9-CM	Diagnosis
671.91	Unspecified venous complication, with delivery, with or without mention of antepartum condition	ICD-9-CM	Diagnosis
671.92	Unspecified venous complication, with delivery, with mention of postpartum complication	ICD-9-CM	Diagnosis
671.93	Unspecified venous complication, antepartum	ICD-9-CM	Diagnosis
671.94	Unspecified venous complication, postpartum condition or complication	ICD-9-CM	Diagnosis
672	Pyrexia of unknown origin during the puerperium	ICD-9-CM	Diagnosis
672.0	Pyrexia of unknown origin during the puerperium	ICD-9-CM	Diagnosis
672.00	Puerperal pyrexia of unknown origin, unspecified as to episode of care	ICD-9-CM	Diagnosis
672.02	Puerperal pyrexia of unknown origin, delivered, with mention of postpartum complication	ICD-9-CM	Diagnosis
672.04	Puerperal pyrexia of unknown origin, postpartum condition or complication	ICD-9-CM	Diagnosis
673	Obstetrical pulmonary embolism	ICD-9-CM	Diagnosis
673.0	Obstetrical air embolism	ICD-9-CM	Diagnosis
673.00	Obstetrical air embolism, unspecified as to episode of care	ICD-9-CM	Diagnosis
673.01	Obstetrical air embolism, with delivery, with or without mention of antepartum condition	ICD-9-CM	Diagnosis
673.02	Obstetrical air embolism, with delivery, with mention of postpartum complication	ICD-9-CM	Diagnosis
673.03	Obstetrical air embolism, antepartum condition or complication	ICD-9-CM	Diagnosis
673.04	Obstetrical air embolism, postpartum condition or complication	ICD-9-CM	Diagnosis
673.1	Amniotic fluid embolism	ICD-9-CM	Diagnosis
673.10	Amniotic fluid embolism, unspecified as to episode of care	ICD-9-CM	Diagnosis
673.11	Amniotic fluid embolism, with delivery, with or without mention of antepartum condition	ICD-9-CM	Diagnosis

cder_mpl2r_wp008 Page 102 of 223



Code	Description	Code Type	Code Category
673.12	Amniotic fluid embolism, with delivery, with mention of postpartum complication	ICD-9-CM	Diagnosis
673.13	Amniotic fluid embolism, antepartum condition or complication	ICD-9-CM	Diagnosis
673.14	Amniotic fluid embolism, postpartum condition or complication	ICD-9-CM	Diagnosis
673.2	Obstetrical blood-clot embolism	ICD-9-CM	Diagnosis
673.20	Obstetrical blood-clot embolism, unspecified as to episode of care	ICD-9-CM	Diagnosis
673.21	Obstetrical blood-clot embolism, with delivery, with or without mention of antepartum condition	ICD-9-CM	Diagnosis
673.22	Obstetrical blood-clot embolism, with mention of postpartum complication	ICD-9-CM	Diagnosis
673.23	Obstetrical blood-clot embolism, antepartum	ICD-9-CM	Diagnosis
673.24	Obstetrical blood-clot embolism, postpartum condition or complication	ICD-9-CM	Diagnosis
673.3	Obstetrical pyemic and septic embolism	ICD-9-CM	Diagnosis
673.30	Obstetrical pyemic and septic embolism, unspecified as to episode of care	ICD-9-CM	Diagnosis
673.31	Obstetrical pyemic and septic embolism, with delivery, with or without mention of antepartum condition	ICD-9-CM	Diagnosis
673.32	Obstetrical pyemic and septic embolism, with delivery, with mention of postpartum complication	ICD-9-CM	Diagnosis
673.33	Obstetrical pyemic and septic embolism, antepartum	ICD-9-CM	Diagnosis
673.34	Obstetrical pyemic and septic embolism, postpartum condition or complication	ICD-9-CM	Diagnosis
673.8	Other obstetrical pulmonary embolism	ICD-9-CM	Diagnosis
673.80	Other obstetrical pulmonary embolism, unspecified as to episode of care	ICD-9-CM	Diagnosis
673.81	Other obstetrical pulmonary embolism, with delivery, with or without mention of antepartum condition	ICD-9-CM	Diagnosis
673.82	Other obstetrical pulmonary embolism, with delivery, with mention of postpartum complication	ICD-9-CM	Diagnosis
673.83	Other obstetrical pulmonary embolism, antepartum	ICD-9-CM	Diagnosis
673.84	Other obstetrical pulmonary embolism, postpartum condition or complication	ICD-9-CM	Diagnosis
674	Other and unspecified complications of the puerperium, not elsewhere classified	ICD-9-CM	Diagnosis
674.0	Cerebrovascular disorders in the puerperium	ICD-9-CM	Diagnosis
674.00	Cerebrovascular disorder occurring in pregnancy, childbirth, or the puerperium, unspecified as to episode of care	ICD-9-CM	Diagnosis
674.01	Cerebrovascular disorder, with delivery, with or without mention of antepartum condition	ICD-9-CM	Diagnosis
674.02	Cerebrovascular disorder, with delivery, with mention of postpartum complication	ICD-9-CM	Diagnosis
674.03	Cerebrovascular disorder, antepartum	ICD-9-CM	Diagnosis
674.04	Cerebrovascular disorders in the puerperium, postpartum condition or complication	ICD-9-CM	Diagnosis
			_
674.1	Disruption of cesarean wound	ICD-9-CM	Diagnosis
674.10	Disruption of cesarean wound, unspecified as to episode of care	ICD-9-CM	Diagnosis
674.12	Disruption of cesarean wound, with delivery, with mention of postpartum complication	ICD-9-CM	Diagnosis
674.14	Disruption of cesarean wound, postpartum condition or complication	ICD-9-CM	Diagnosis
674.2	Disruption of obstetrical perineal wound	ICD-9-CM	Diagnosis
674.20	Disruption of perineal wound, unspecified as to episode of care in pregnancy	ICD-9-CM	Diagnosis

cder_mpl2r_wp008 Page 103 of 223



Code	Description	Code Type	Code Category
674.22	Disruption of perineal wound, with delivery, with mention of postpartum complication	ICD-9-CM	Diagnosis
			o .
674.24	Disruption of perineal wound, postpartum condition or complication	ICD-9-CM	Diagnosis
674.3	Other complications of obstetrical surgical wounds	ICD-9-CM	Diagnosis
674.30	Other complication of obstetrical surgical wounds, unspecified as to episode of care	ICD-9-CM	Diagnosis
0700	emen comprised on case on great meanas, anopes mea as to episode or care		2148.16616
674.32	Other complication of obstetrical surgical wounds, with delivery, with mention of	ICD-9-CM	Diagnosis
	postpartum complication		o .
674.34	Other complications of obstetrical surgical wounds, postpartum condition or complication	ICD-9-CM	Diagnosis
			o .
674.4	Placental polyp	ICD-9-CM	Diagnosis
674.40	Placental polyp, unspecified as to episode of care	ICD-9-CM	Diagnosis
674.42	Placental polyp, with delivery, with mention of postpartum complication	ICD-9-CM	Diagnosis
674.44	Placental polyp, postpartum condition or complication	ICD-9-CM	Diagnosis
674.5	Peripartum cardiomyopathy	ICD-9-CM	Diagnosis
674.50	Peripartum cardiomyopathy, unspecified as to episode of care or not applicable	ICD-9-CM	Diagnosis
674.51	Peripartum cardiomyopathy, delivered, with or without mention of antepartum condition		Diagnosis
074.51	rempartam cardiomyopathy, delivered, with or without mention of antepartam condition	TCD 5 CIVI	Diagnosis
674.52	Peripartum cardiomyopathy, delivered, with mention of postpartum condition	ICD-9-CM	Diagnosis
674.53	Peripartum cardiomyopathy, antepartum condition or complication	ICD-9-CM	Diagnosis
674.54	Peripartum cardiomyopathy, postpartum condition or complication	ICD-9-CM	Diagnosis
674.8	Other complications of the puerperium	ICD-9-CM	Diagnosis
674.80	Other complication of puerperium, unspecified as to episode of care	ICD-9-CM	Diagnosis
674.82	Other complication of puerperium, with delivery, with mention of postpartum	ICD-9-CM	Diagnosis
074.02	complication	ieb 5 civi	Diagnosis
674.84	Other complications of puerperium, postpartum condition or complication	ICD-9-CM	Diagnosis
674.9	Unspecified complications of the puerperium	ICD-9-CM	Diagnosis
674.90	Unspecified complications of puerperium, unspecified as to episode of care	ICD-9-CM	Diagnosis
674.92	Unspecified complications of puerperium, with delivery, with mention of postpartum	ICD-9-CM	Diagnosis
	complication		
674.94	Unspecified complications of puerperium, postpartum condition or complication	ICD-9-CM	Diagnosis
675	Infection of the breast and nipple associated with childbirth	ICD-9-CM	Diagnosis
675.0	Infection of nipple associated with childbirth	ICD-9-CM	Diagnosis
675.00	Infection of nipple associated with childbirth, unspecified as to episode of care	ICD-9-CM	Diagnosis
675.01	Infection of nipple associated with childbirth, delivered, with or without mention of	ICD-9-CM	Diagnosis
	antepartum condition		
675.02	Infection of nipple associated with childbirth, delivered with mention of postpartum	ICD-9-CM	Diagnosis
	complication		
675.03	Infection of nipple, antepartum	ICD-9-CM	Diagnosis
675.04	Infection of nipple, postpartum condition or complication	ICD-9-CM	Diagnosis
675.1	Abscess of breast associated with childbirth	ICD-9-CM	Diagnosis
675.10	Abscess of breast associated with childbirth, unspecified as to episode of care	ICD-9-CM	Diagnosis
675.11	Abscess of breast associated with childbirth, delivered, with or without mention of	ICD-9-CM	Diagnosis
	antepartum condition		
675.12	Abscess of breast associated with childbirth, delivered, with mention of postpartum	ICD-9-CM	Diagnosis
	complication		

cder_mpl2r_wp008 Page 104 of 223



Code	Description	Code Type	Code Category
675.13	Abscess of breast, antepartum	ICD-9-CM	Diagnosis
675.14	Abscess of breast, postpartum condition or complication	ICD-9-CM	Diagnosis
675.2	Nonpurulent mastitis associated with childbirth	ICD-9-CM	Diagnosis
675.20	Nonpurulent mastitis, unspecified as to episode of prenatal or postnatal care	ICD-9-CM	Diagnosis
675.21	Nonpurulent mastitis, delivered, with or without mention of antepartum condition	ICD-9-CM	Diagnosis
675.22	Nonpurulent mastitis, delivered, with mention of postpartum complication	ICD-9-CM	Diagnosis
675.23	Nonpurulent mastitis, antepartum	ICD-9-CM	Diagnosis
675.24	Nonpurulent mastitis, postpartum condition or complication	ICD-9-CM	Diagnosis
675.8	Other specified infection of the breast and nipple associated with childbirth	ICD-9-CM	Diagnosis
675.80	Other specified infection of the breast and nipple associated with childbirth, unspecified	ICD-9-CM	Diagnosis
	as to episode of care		
675.81	Other specified infection of the breast and nipple associated with childbirth, delivered,	ICD-9-CM	Diagnosis
	with or without mention of antepartum condition		
675.82	Other specified infection of the breast and nipple associated with childbirth, delivered,	ICD-9-CM	Diagnosis
	with mention of postpartum complication		
675.83	Other specified infection of the breast and nipple, antepartum	ICD-9-CM	Diagnosis
675.84	Other specified infections of the breast and nipple, postpartum condition or complication	ICD-9-CM	Diagnosis
675.9	Unspecified infection of the breast and nipple associated with childbirth	ICD-9-CM	Diagnosis
675.90	Unspecified infection of the breast and nipple, unspecified as to prenatal or postnatal	ICD-9-CM	Diagnosis
	episode of care		
675.91	Unspecified infection of the breast and nipple, delivered, with or without mention of	ICD-9-CM	Diagnosis
	antepartum condition		
675.92	Unspecified infection of the breast and nipple, delivered, with mention of postpartum	ICD-9-CM	Diagnosis
	complication		
675.93	Unspecified infection of the breast and nipple, antepartum	ICD-9-CM	Diagnosis
675.94	Unspecified infection of the breast and nipple, postpartum condition or complication	ICD-9-CM	Diagnosis
676	Other disorders of the breast associated with childbirth and disorders of lactation	ICD-9-CM	Diagnosis
676.0	Retracted nipple associated with childbirth	ICD-9-CM	Diagnosis
676.00	Retracted nipple, unspecified as to prenatal or postnatal episode of care	ICD-9-CM	Diagnosis
676.01	Retracted nipple, delivered, with or without mention of antepartum condition	ICD-9-CM	Diagnosis
676.02	Retracted nipple, delivered, with mention of postpartum complication	ICD-9-CM	Diagnosis
676.03	Retracted nipple, antepartum condition or complication	ICD-9-CM	Diagnosis
676.04	Retracted nipple, postpartum condition or complication	ICD-9-CM	Diagnosis
676.1	Cracked nipple associated with childbirth	ICD-9-CM	Diagnosis
676.10	Cracked nipple, unspecified as to prenatal or postnatal episode of care	ICD-9-CM	Diagnosis
676.11	Cracked nipple, delivered, with or without mention of antepartum condition	ICD-9-CM	Diagnosis
676.12	Cracked nipple, delivered, with mention of postpartum complication	ICD-9-CM	Diagnosis
676.13	Cracked nipple, antepartum condition or complication	ICD-9-CM	Diagnosis
676.14	Cracked nipple, postpartum condition or complication	ICD-9-CM	Diagnosis
676.2	Engorgement of breasts associated with childbirth	ICD-9-CM	Diagnosis
676.20	Engorgement of breasts, unspecified as to prenatal or postnatal episode of care	ICD-9-CM	Diagnosis
676.21	Engorgement of breasts, delivered, with or without mention of antepartum condition	ICD-9-CM	Diagnosis

cder_mpl2r_wp008 Page 105 of 223



Code	Description	Code Type	Code Category
676.22	Engorgement of breasts, delivered, with mention of postpartum complication	ICD-9-CM	Diagnosis
676.23	Engorgement of breast, antepartum	ICD-9-CM	Diagnosis
676.24	Engorgement of breasts, postpartum condition or complication	ICD-9-CM	Diagnosis
676.3	Other and unspecified disorder of breast associated with childbirth	ICD-9-CM	Diagnosis
676.30	Other and unspecified disorder of breast associated with childbirth, unspecified as to	ICD-9-CM	Diagnosis
	episode of care		
676.31	Other and unspecified disorder of breast associated with childbirth, delivered, with or without mention of antepartum condition	ICD-9-CM	Diagnosis
676.32	Other and unspecified disorder of breast associated with childbirth, delivered, with mention of postpartum complication	ICD-9-CM	Diagnosis
676.33	Other and unspecified disorder of breast associated with childbirth, antepartum condition or complication	ICD-9-CM	Diagnosis
676.34	Other and unspecified disorder of breast associated with childbirth, postpartum condition or complication	ICD-9-CM	Diagnosis
676.4	Failure of lactation	ICD-9-CM	Diagnosis
676.40	Failure of lactation, unspecified as to episode of care	ICD-9-CM	Diagnosis
676.41	Failure of lactation, with delivery, with or without mention of antepartum condition	ICD-9-CM	Diagnosis
676.42	Failure of lactation, with delivery, with mention of postpartum complication	ICD-9-CM	Diagnosis
676.43	Failure of lactation, antepartum condition or complication	ICD-9-CM	Diagnosis
676.44	Failure of lactation, postpartum condition or complication	ICD-9-CM	Diagnosis
676.5	Suppressed lactation	ICD-9-CM	Diagnosis
676.50	Suppressed lactation, unspecified as to episode of care	ICD-9-CM	Diagnosis
676.51	Suppressed lactation, with delivery, with or without mention of antepartum condition	ICD-9-CM	Diagnosis
676.52	Suppressed lactation, with delivery, with mention of postpartum complication	ICD-9-CM	Diagnosis
676.53	Suppressed lactation, antepartum condition or complication	ICD-9-CM	Diagnosis
676.54	Suppressed lactation, postpartum condition or complication	ICD-9-CM	Diagnosis
676.6	Galactorrhea	ICD-9-CM	Diagnosis
676.60	Galactorrhea associated with childbirth, unspecified as to episode of care	ICD-9-CM	Diagnosis
676.61	Galactorrhea, with delivery, with or without mention of antepartum condition	ICD-9-CM	Diagnosis
676.62	Galactorrhea, with delivery, with mention of postpartum complication	ICD-9-CM	Diagnosis
676.63	Galactorrhea, antepartum condition or complication	ICD-9-CM	Diagnosis
676.64	Galactorrhea, postpartum condition or complication	ICD-9-CM	Diagnosis
676.8	Other disorders of lactation	ICD-9-CM	Diagnosis
676.80	Other disorder of lactation, unspecified as to episode of care	ICD-9-CM	Diagnosis
676.81	Other disorder of lactation, with delivery, with or without mention of antepartum condition	ICD-9-CM	Diagnosis
676.82	Other disorder of lactation, with delivery, with mention of postpartum complication	ICD-9-CM	Diagnosis
676.83	Other disorder of lactation, antepartum condition or complication	ICD-9-CM	Diagnosis
676.84	Other disorders of lactation, postpartum condition or complication	ICD-9-CM	Diagnosis
676.9	Unspecified disorder of lactation	ICD-9-CM	Diagnosis
676.90	Unspecified disorder of lactation, unspecified as to episode of care	ICD-9-CM	Diagnosis
676.91	Unspecified disorder of lactation, with delivery, with or without mention of antepartum condition	ICD-9-CM	Diagnosis

cder_mpl2r_wp008 Page 106 of 223



Code	Description	Code Type	Code Category
676.92	Unspecified disorder of lactation, with delivery, with mention of postpartum complication	ICD-9-CM	Diagnosis
676.93	Unspecified disorder of lactation, antepartum condition or complication	ICD-9-CM	Diagnosis
676.94	Unspecified disorder of lactation, postpartum condition or complication	ICD-9-CM	Diagnosis
677	Late effect of complication of pregnancy, childbirth, and the puerperium	ICD-9-CM	Diagnosis
678	Other fetal conditions	ICD-9-CM	Diagnosis
678.0	Fetal hematologic conditions	ICD-9-CM	Diagnosis
678.00	Fetal hematologic conditions, unspecified as to episode of care or not applicable	ICD-9-CM	Diagnosis
678.01	Fetal hematologic conditions, delivered, with or without mention of antepartum condition	ICD-9-CM	Diagnosis
678.03	Fetal hematologic conditions, antepartum condition or complication	ICD-9-CM	Diagnosis
678.1	Fetal conjoined twins	ICD-9-CM	Diagnosis
678.10	Fetal conjoined twins, unspecified as to episode of care or not applicable	ICD-9-CM	Diagnosis
678.11	Fetal conjoined twins, delivered, with or without mention of antepartum condition	ICD-9-CM	Diagnosis
678.13	Fetal conjoined twins, antepartum condition or complication	ICD-9-CM	Diagnosis
679	Complications of in utero procedures	ICD-9-CM	Diagnosis
679.0	Maternal complications from in utero procedure	ICD-9-CM	Diagnosis
679.00	Maternal complications from in utero procedure, unspecified as to episode of care or not applicable	ICD-9-CM	Diagnosis
679.01	Maternal complications from in utero procedure, delivered, with or without mention of antepartum condition	ICD-9-CM	Diagnosis
679.02	Maternal complications from in utero procedure, delivered, with mention of postpartum complication	ICD-9-CM	Diagnosis
679.03	Maternal complications from in utero procedure, antepartum condition or complication	ICD-9-CM	Diagnosis
679.04	Maternal complications from in utero procedure, postpartum condition or complication	ICD-9-CM	Diagnosis
679.1	Fetal complications from in utero procedure	ICD-9-CM	Diagnosis
679.10	Fetal complications from in utero procedure, unspecified as to episode of care or not applicable	ICD-9-CM	Diagnosis
679.11	Fetal complications from in utero procedure, delivered, with or without mention of antepartum condition	ICD-9-CM	Diagnosis
679.12	Fetal complications from in utero procedure, delivered, with mention of postpartum complication	ICD-9-CM	Diagnosis
679.13	Fetal complications from in utero procedure, antepartum condition or complication	ICD-9-CM	Diagnosis
679.14	Fetal complications from in utero procedure, postpartum condition or complication	ICD-9-CM	Diagnosis
V22	Normal pregnancy	ICD-9-CM	Diagnosis
V22.0	Supervision of normal first pregnancy	ICD-9-CM	Diagnosis
V22.1	Supervision of other normal pregnancy	ICD-9-CM	Diagnosis
V22.2	Pregnant state, incidental	ICD-9-CM	Diagnosis
V23	Supervision of high-risk pregnancy	ICD-9-CM	Diagnosis
V23.0	Pregnancy with history of infertility	ICD-9-CM	Diagnosis
V23.1	Pregnancy with history of trophoblastic disease	ICD-9-CM	Diagnosis

cder_mpl2r_wp008 Page 107 of 223



Appendix C. List of International Classification of Diseases, Ninth Revision, Clinical Modification (ICD-9-CM) Diagnosis Codes Used to Define Inclusion and Exclusion Criteria in this Report

Code	Description	Code Type	Code Category
V23.2	Pregnancy with history of abortion	ICD-9-CM	Diagnosis
V23.3	Pregnancy with grand multiparity	ICD-9-CM	Diagnosis
V23.4	Pregnancy with other poor obstetric history	ICD-9-CM	Diagnosis
V23.41	Supervision of pregnancy with history of pre-term labor	ICD-9-CM	Diagnosis
V23.42	Pregnancy with history of ectopic pregnancy	ICD-9-CM	Diagnosis
V23.49	Supervision of pregnancy with other poor obstetric history	ICD-9-CM	Diagnosis
V23.5	Pregnancy with other poor reproductive history	ICD-9-CM	Diagnosis
V23.7	Insufficient prenatal care	ICD-9-CM	Diagnosis
V23.8	Supervision of other high-risk pregnancy	ICD-9-CM	Diagnosis
V23.81	Supervision of high-risk pregnancy of elderly primigravida	ICD-9-CM	Diagnosis
V23.82	Supervision of high-risk pregnancy of elderly multigravida	ICD-9-CM	Diagnosis
V23.83	Supervision of high-risk pregnancy of young primigravida	ICD-9-CM	Diagnosis
V23.84	Supervision of high-risk pregnancy of young multigravida	ICD-9-CM	Diagnosis
V23.85	Supervision of high risk pregnancy, pregnancy resulting from assisted reproductive	ICD-9-CM	Diagnosis
	technology		
V23.86	Supervision of high risk pregnancy, pregnancy with history of in utero procedure during	ICD-9-CM	Diagnosis
	previous pregnancy		
V23.87	Pregnancy with inconclusive fetal viability	ICD-9-CM	Diagnosis
V23.89	Supervision of other high-risk pregnancy	ICD-9-CM	Diagnosis
V23.9	Unspecified high-risk pregnancy	ICD-9-CM	Diagnosis
V28	Encounter for antenatal screening of mother	ICD-9-CM	Diagnosis
V28.0	Screening for chromosomal anomalies by amniocentesis	ICD-9-CM	Diagnosis
V28.1	Screening for raised alpha-fetoprotein levels in amniotic fluid	ICD-9-CM	Diagnosis
V28.2	Other antenatal screening based on amniocentesis	ICD-9-CM	Diagnosis
V28.3	Encounter for routine screening for malformation using ultrasonics	ICD-9-CM	Diagnosis
V28.4	Antenatal screening for fetal growth retardation using ultrasonics	ICD-9-CM	Diagnosis
V28.5	Antenatal screening for isoimmunization	ICD-9-CM	Diagnosis
V28.6	Screening of Streptococcus B	ICD-9-CM	Diagnosis
V28.8	Encounter for other specified antenatal screening	ICD-9-CM	Diagnosis
V28.81	Encounter for fetal anatomic survey	ICD-9-CM	Diagnosis
V28.82	Encounter for screening for risk of pre-term labor	ICD-9-CM	Diagnosis
V28.89	Other specified antenatal screening	ICD-9-CM	Diagnosis
V28.9	Unspecified antenatal screening	ICD-9-CM	Diagnosis

cder_mpl2r_wp008 Page 108 of 223



Appendix D. List of Generic Names of Medical Products Used to Define Inclusion and Exclusion Criteria in this Report

Generic Name

Short-Acting Insulin

insulin regular, human&rel.unt

reg insulin hm/rlse/chbr/ihlr

insulin reg human semi-syn

insulin regular, human

insulin reg, hum s-s buff

insulin regular, beef-pork

insulin regular, human buffered

insulin, beef

insulin,pork

insulin, pork purified

insulin, pork reg. concentrate

insulin aspart

insulin glulisine

insulin lispro

insulin isophane, beef

insulin isophane, beef pure

insulin isophane, pork pure

Anti-Diabetes Medication (Except Short-Acting Insulins)

Saxagliptin

saxagliptin hcl/metformin hcl

saxagliptin hcl

Sitagliptin

sitagliptin phos/metformin hcl

sitagliptin/simvastatin

sitagliptin phosphate

Long-Acting Insulin

hum insulin nph/reg insulin hm

insulin glargine, hum.rec.anlog

insulin nph human semi-syn

insulin nph s-s/reg insuln s-s

insuln asp prt/insulin aspart

nph, human insulin isophane

insulin detemir

insulin npl/insulin lispro

ins zn,bf (p)/ins zn,pk (p)

insul,pk pure/insul nph,pk-p

insulin isophane nph,bf-pk

insulin protamine zinc, beef

insulin protamine zn, beef (p)

insulin protamine zn,bf-pk

insulin protamine zn, pork (p)

insulin zinc beef

insulin zinc ext, beef (p)

insulin zinc extend human rec

insulin zinc extended, beef

insulin zinc extended,bf-pk

cder_mpl2r_wp008 Page 109 of 223



Appendix D. List of Generic Names of Medical Products Used to Define Inclusion and Exclusion Criteria in this Report

Generic Name insulin zinc human rec insulin zinc human semi-syn insulin zinc prompt, beef insulin zinc prompt,bf-pk insulin zinc prompt, pork pure insulin zinc, beef purified insulin zinc, beef-pork insulin zinc, pork purified Pioglitazone alogliptin benz/pioglitzone pioglitazone hcl pioglitazone hcl/metformin hcl pioglitazone hcl/glimepiride Second Generation Sulfonylurea glipizide/metformin hcl glyburide/metformin hcl pioglitazone hcl/glimepiride glimepiride glipizide glyburide glyburide, micronized rosiglitazone/glimepiride Alpha-Glucosidase Inhibitor acarbose miglitol Biguanide metformin/aa comb.#7/hc#125/ch metformin/caff/aa7/hrb125/chol metformin hcl saxagliptin hcl/metformin hcl sitagliptin phos/metformin hcl glipizide/metformin hcl glyburide/metformin hcl alogliptin benz/metformin hcl linagliptin/metformin hcl repaglinide/metformin hcl pioglitazone hcl/metformin hcl rosiglitazone/metformin hcl Other Dipeptidyl Peptidase-4 (DPP-4) Inhibitor

alogliptin benzoate linagliptin alogliptin benz/metformin hcl linagliptin/metformin hcl alogliptin benz/pioglitzone

cder_mpl2r_wp008 Page 110 of 223



Appendix D. List of Generic Names of Medical Products Used to Define Inclusion and Exclusion Criteria in this Report

Generic Name

Meglitinide

nateglinide

repaglinide

repaglinide/metformin hcl

First Generation Sulfonylurea

acetohexamide

chlorpropamide

tolazamide

tolbutamide

Other Thiazolidinedione

rosiglitazone maleate

troglitazone

rosiglitazone/metformin hcl

rosiglitazone/glimepiride

Other Anti-Diabetes Medication (GLP-1 Analogues, Amylin Analog-Types, Canagliflozin)

canagliflozin

exenatide

liraglutide

pramlintide acetate

exenatide microspheres

cder_mpl2r_wp008 Page 111 of 223



Appendix E. List of International Classification of Diseases, Ninth Revision, Clinical Modification (ICD-9-CM) Diagnosis Codes Used to Define Outcome and Outcome Incidence Criteria in this Report

			Code
Code	Description	Code Type	Category
	Acute Myocardial Infarction		
410.00	Acute myocardial infarction of anterolateral wall, episode of care unspecified	ICD-9-CM	Diagnosis
410.01	Acute myocardial infarction of anterolateral wall, initial episode of care	ICD-9-CM	Diagnosis
410.10	Acute myocardial infarction of other anterior wall, episode of care unspecified	ICD-9-CM	Diagnosis
410.11	Acute myocardial infarction of other anterior wall, initial episode of care	ICD-9-CM	Diagnosis
410.20	Acute myocardial infarction of inferolateral wall, episode of care unspecified	ICD-9-CM	Diagnosis
410.21	Acute myocardial infarction of inferolateral wall, initial episode of care	ICD-9-CM	Diagnosis
410.30	Acute myocardial infarction of inferoposterior wall, episode of care unspecified	ICD-9-CM	Diagnosis
410.31	Acute myocardial infarction of inferoposterior wall, initial episode of care	ICD-9-CM	Diagnosis
410.40	Acute myocardial infarction of other inferior wall, episode of care unspecified	ICD-9-CM	Diagnosis
410.41	Acute myocardial infarction of other inferior wall, initial episode of care	ICD-9-CM	Diagnosis
410.50	Acute myocardial infarction of other lateral wall, episode of care unspecified	ICD-9-CM	Diagnosis
410.51	Acute myocardial infarction of other lateral wall, initial episode of care	ICD-9-CM	Diagnosis
410.60	Acute myocardial infarction, true posterior wall infarction, episode of care unspecified	ICD-9-CM	Diagnosis
410.61	Acute myocardial infarction, true posterior wall infarction, initial episode of care	ICD-9-CM	Diagnosis
410.70	Acute myocardial infarction, subendocardial infarction, episode of care unspecified	ICD-9-CM	Diagnosis
410.71	Acute myocardial infarction, subendocardial infarction, initial episode of care	ICD-9-CM	Diagnosis
410.80	Acute myocardial infarction of other specified sites, episode of care unspecified	ICD-9-CM	Diagnosis
410.81	Acute myocardial infarction of other specified sites, initial episode of care	ICD-9-CM	Diagnosis
410.90	Acute myocardial infarction, unspecified site, episode of care unspecified	ICD-9-CM	Diagnosis
410.91	Acute myocardial infarction, unspecified site, initial episode of care	ICD-9-CM	Diagnosis

cder_mpl2r_wp008 Page 112 of 223



Code	Description	Code Type	Code Category
	Cardiovascular Disease		
	Prior Acute Myocardial Infarction (AMI)		
410	Acute myocardial infarction	ICD-9-CM	Diagnosis
410.0	Acute myocardial infarction of anterolateral wall	ICD-9-CM	Diagnosis
410.00	Acute myocardial infarction of anterolateral wall, episode of care unspecified	ICD-9-CM	Diagnosis
410.01	Acute myocardial infarction of anterolateral wall, initial episode of care	ICD-9-CM	Diagnosis
410.02	Acute myocardial infarction of anterolateral wall, subsequent episode of care	ICD-9-CM	Diagnosis
410.1	Acute myocardial infarction of other anterior wall	ICD-9-CM	Diagnosis
410.10	Acute myocardial infarction of other anterior wall, episode of care unspecified	ICD-9-CM	Diagnosis
410.11	Acute myocardial infarction of other anterior wall, initial episode of care	ICD-9-CM	Diagnosis
410.12	Acute myocardial infarction of other anterior wall, subsequent episode of care	ICD-9-CM	Diagnosis
410.2	Acute myocardial infarction of inferolateral wall	ICD-9-CM	Diagnosis
410.20	Acute myocardial infarction of inferolateral wall, episode of care unspecified	ICD-9-CM	Diagnosis
410.21	Acute myocardial infarction of inferolateral wall, initial episode of care	ICD-9-CM	Diagnosis
410.22	Acute myocardial infarction of inferolateral wall, subsequent episode of care	ICD-9-CM	Diagnosis
410.3	Acute myocardial infarction of inferoposterior wall	ICD-9-CM	Diagnosis
410.30	Acute myocardial infarction of inferoposterior wall, episode of care unspecified	ICD-9-CM	Diagnosis
410.31	Acute myocardial infarction of inferoposterior wall, initial episode of care	ICD-9-CM	Diagnosis
410.32	Acute myocardial infarction of inferoposterior wall, subsequent episode of care	ICD-9-CM	Diagnosis
410.52	Acute myocardar imarction of interoposterior wall, subsequent episode of care	ICD-3-CIVI	Diagnosis
410.4	Acute myocardial infarction of other inferior wall	ICD-9-CM	Diagnosis
410.40	Acute myocardial infarction of other inferior wall, episode of care unspecified	ICD-9-CM	Diagnosis
410.41	Acute myocardial infarction of other inferior wall, initial episode of care	ICD-9-CM	Diagnosis
410.42	Acute myocardial infarction of other inferior wall, subsequent episode of care	ICD-9-CM	Diagnosis
410.5	Acute myocardial infarction of other lateral wall	ICD-9-CM	Diagnosis
410.50	Acute myocardial infarction of other lateral wall, episode of care unspecified	ICD-9-CM	Diagnosis
410.51	Acute myocardial infarction of other lateral wall, initial episode of care	ICD-9-CM	Diagnosis
410.52	Acute myocardial infarction of other lateral wall, subsequent episode of care	ICD-9-CM	Diagnosis
410.6	Acute myocardial infarction, true posterior wall infarction	ICD-9-CM	Diagnosis
410.60	Acute myocardial infarction, true posterior wall infarction, episode of care	ICD-9-CM	Diagnosis
410.61	unspecified Acute myocardial infarction, true posterior wall infarction, initial episode of care	ICD-9-CM	Diagnosis

cder_mpl2r_wp008 Page 113 of 223



Code	Description	Code Type	Code Category
410.62	Acute myocardial infarction, true posterior wall infarction, subsequent episode	ICD-9-CM	Diagnosis
	of care		
410.7	Acute myocardial infarction, subendocardial infarction	ICD-9-CM	Diagnosis
410.70	Acute myocardial infarction, subendocardial infarction, episode of care unspecified	ICD-9-CM	Diagnosis
410.71	Acute myocardial infarction, subendocardial infarction, initial episode of care	ICD-9-CM	Diagnosis
410.72	Acute myocardial infarction, subendocardial infarction, subsequent episode of care	ICD-9-CM	Diagnosis
410.8	Acute myocardial infarction of other specified sites	ICD-9-CM	Diagnosis
410.80	Acute myocardial infarction of other specified sites, episode of care unspecified	ICD-9-CM	Diagnosis
410.81	Acute myocardial infarction of other specified sites, initial episode of care	ICD-9-CM	Diagnosis
410.82	Acute myocardial infarction of other specified sites, subsequent episode of care	ICD-9-CM	Diagnosis
410.9	Acute myocardial infarction, unspecified site	ICD-9-CM	Diagnosis
410.90	Acute myocardial infarction, unspecified site, episode of care unspecified	ICD-9-CM	Diagnosis
410.91	Acute myocardial infarction, unspecified site, initial episode of care	ICD-9-CM	Diagnosis
410.92	Acute myocardial infarction, unspecified site, subsequent episode of care	ICD-9-CM	Diagnosis
	Other Ischemic Heart Disease		
411	Other acute and subacute forms of ischemic heart disease	ICD-9-CM	Diagnosis
411.0	Postmyocardial infarction syndrome	ICD-9-CM	Diagnosis
411.1	Intermediate coronary syndrome	ICD-9-CM	Diagnosis
411.8	Other acute and subacute forms of ischemic heart disease	ICD-9-CM	Diagnosis
411.81	Acute coronary occlusion without myocardial infarction	ICD-9-CM	Diagnosis
411.89	Other acute and subacute form of ischemic heart disease	ICD-9-CM	Diagnosis
412	Old myocardial infarction	ICD-9-CM	Diagnosis
413	Angina pectoris	ICD-9-CM	Diagnosis
413.0	Angina decubitus	ICD-9-CM	Diagnosis
413.1	Prinzmetal angina	ICD-9-CM	Diagnosis
413.9	Other and unspecified angina pectoris	ICD-9-CM	Diagnosis
414	Other forms of chronic ischemic heart disease	ICD-9-CM	Diagnosis
414.0	Coronary atherosclerosis	ICD-9-CM	Diagnosis
414.00	Coronary atherosclerosis of unspecified type of vessel, native or graft	ICD-9-CM	Diagnosis
414.01	Coronary atherosclerosis of native coronary artery	ICD-9-CM	Diagnosis
414.02	Coronary atherosclerosis of autologous vein bypass graft	ICD-9-CM	Diagnosis
414.03	Coronary atherosclerosis of nonautologous biological bypass graft	ICD-9-CM	Diagnosis
414.04	Coronary atherosclerosis of artery bypass graft	ICD-9-CM	Diagnosis
414.05	Coronary atherosclerosis of unspecified type of bypass graft	ICD-9-CM	Diagnosis
414.06	Coronary atherosclerosis, of native coronary artery of transplanted heart	ICD-9-CM	Diagnosis
414.07	Coronary atherosclerosis, of bypass graft (artery) (vein) of transplanted heart	ICD-9-CM	Diagnosis
414.1	Aneurysm and dissection of heart	ICD-9-CM	Diagnosis
414.10	Aneurysm of heart	ICD-9-CM	Diagnosis
414.11	Aneurysm of coronary vessels	ICD-9-CM	Diagnosis

cder_mpl2r_wp008 Page 114 of 223



Appendix F. List of International Classification of Diseases, Ninth Revision, Clinical Modification (ICD-9-CM), Current Procedural Terminology, Fourth Edition (CPT-4, Category I-III), and Healthcare Common Procedure Coding System (HCPCS) Diagnosis and Procedure Codes Used to Define Covariates and Subgroup Criteria in this Report

Code	Description	Code Type	Code Category
414.12	Dissection of coronary artery	ICD-9-CM	Diagnosis
414.19	Other aneurysm of heart	ICD-9-CM	Diagnosis
414.2	Chronic total occlusion of coronary artery	ICD-9-CM	Diagnosis
414.3	Coronary atherosclerosis due to lipid rich plaque	ICD-9-CM	Diagnosis
414.4	Coronary atherosclerosis due to calcified coronary lesion	ICD-9-CM	Diagnosis
414.8	Other specified forms of chronic ischemic heart disease	ICD-9-CM	Diagnosis
414.9	Unspecified chronic ischemic heart disease	ICD-9-CM	Diagnosis
	Congestive Heart Failure		
402.01	Malignant hypertensive heart disease with heart failure	ICD-9-CM	Diagnosis
402.11	Benign hypertensive heart disease with heart failure	ICD-9-CM	Diagnosis
402.91	Hypertensive heart disease, unspecified, with heart failure	ICD-9-CM	Diagnosis
404.01	Hypertensive heart and chronic kidney disease, malignant, with heart failure and with chronic kidney disease stage I through stage IV, or unspecified	ICD-9-CM	Diagnosis
404.03	Hypertensive heart and chronic kidney disease, malignant, with heart failure and with chronic kidney disease stage V or end stage renal disease	ICD-9-CM	Diagnosis
404.11	Hypertensive heart and chronic kidney disease, benign, with heart failure and with chronic kidney disease stage I through stage IV, or unspecified	ICD-9-CM	Diagnosis
404.13	Hypertensive heart and chronic kidney disease, benign, with heart failure and chronic kidney disease stage V or end stage renal disease	ICD-9-CM	Diagnosis
404.91	Hypertensive heart and chronic kidney disease, unspecified, with heart failure and with chronic kidney disease stage I through stage IV, or unspecified	ICD-9-CM	Diagnosis
404.93	Hypertensive heart and chronic kidney disease, unspecified, with heart failure and chronic kidney disease stage V or end stage renal disease	ICD-9-CM	Diagnosis
428	Heart failure	ICD-9-CM	Diagnosis
428.0	Congestive heart failure, unspecified	ICD-9-CM	Diagnosis
428.1	Left heart failure	ICD-9-CM	Diagnosis
428.2	Systolic heart failure	ICD-9-CM	Diagnosis
428.20	Unspecified systolic heart failure	ICD-9-CM	Diagnosis
428.21	Acute systolic heart failure	ICD-9-CM	Diagnosis
428.22	Chronic systolic heart failure	ICD-9-CM	Diagnosis
428.23	Acute on chronic systolic heart failure	ICD-9-CM	Diagnosis
428.3	Diastolic heart failure	ICD-9-CM	Diagnosis
428.30	Unspecified diastolic heart failure	ICD-9-CM	Diagnosis
428.31	Acute diastolic heart failure	ICD-9-CM	Diagnosis
428.32	Chronic diastolic heart failure	ICD-9-CM	Diagnosis
428.33	Acute on chronic diastolic heart failure	ICD-9-CM	Diagnosis
428.4	Combined systolic and diastolic heart failure	ICD-9-CM	Diagnosis
	Unspecified combined systolic and diastolic heart failure	ICD-9-CM	Diagnosis
428.40			=
	Acute combined systolic and diastolic heart failure	ICD-9-CM	Diagnosis
428.41	Acute combined systolic and diastolic heart failure Chronic combined systolic and diastolic heart failure	ICD-9-CM ICD-9-CM	Diagnosis Diagnosis
428.40 428.41 428.42 428.43	·		

cder_mpl2r_wp008 Page 115 of 223



402.00 Mailgnant hypertensive heart disease without heart failure ICD-9-CM Diagnosis 402.10 Benign hypertensive heart disease without heart failure ICD-9-CM Diagnosis 402.90 Unspecified hypertensive heart disease without heart failure ICD-9-CM Diagnosis 404.00 Hypertensive heart and chronic kidney disease, malignant, without heart failure ICD-9-CM Diagnosis and with chronic kidney disease stage I through stage IV, or unspecified Hypertensive heart and chronic kidney disease, malignant, without heart failure ICD-9-CM Diagnosis and with chronic kidney disease stage I through stage IV, or unspecified Whypertensive heart and chronic kidney disease, benign, without heart failure and ICD-9-CM Diagnosis with chronic kidney disease stage I through stage IV, or unspecified Whypertensive heart and chronic kidney disease, benign, without heart failure and ICD-9-CM Diagnosis with chronic kidney disease stage IV, or unspecified Whypertensive heart and chronic kidney disease, unspecified, without heart ICD-9-CM Diagnosis failure and with chronic kidney disease stage IV, or unspecified Whypertensive heart and chronic kidney disease, unspecified, without heart ICD-9-CM Diagnosis failure and with chronic kidney disease stage IV or end stage renal disease 404.92 Hypertensive heart and chronic kidney disease, unspecified, without heart ICD-9-CM Diagnosis failure and with chronic kidney disease stage IV or end stage renal disease 420 Acute pericarditis ICD-9-CM Diagnosis (CD-9-CM Diagnosis CD-9-CM Diagnosis CD-9-CM Diagnosis CD-9-CM Diagnosis CD-9-CM Diagnosis CD-9-CM Diagnosis CD-9-CM Diagnosis ICD-9-CM Diagnosis ICD-	Code	Description	Code Type	Code Category
Unspecified hypertensive heart disease without heart failure ICD-9-CM Diagnosis and with chronic kidney disease, malignant, without heart failure ICD-9-CM Diagnosis and with chronic kidney disease stage I through stage IV, or unspecified ICD-9-CM Diagnosis and with chronic kidney disease stage I through stage renal disease ICD-9-CM Diagnosis and with chronic kidney disease stage I word stage renal disease ICD-9-CM Diagnosis with chronic kidney disease stage I word stage renal disease ICD-9-CM Diagnosis with chronic kidney disease stage I word of stage renal disease ICD-9-CM Diagnosis with chronic kidney disease stage I word stage renal disease ICD-9-CM Diagnosis with chronic kidney disease stage I word stage renal disease ICD-9-CM Diagnosis with chronic kidney disease stage I word stage renal disease ICD-9-CM Diagnosis with chronic kidney disease stage I through stage IV, or unspecified ICD-9-CM Diagnosis with chronic kidney disease stage I through stage IV, or unspecified ICD-9-CM Diagnosis dialure and with chronic kidney disease, unspecified, without heart ICD-9-CM Diagnosis dialure and with chronic kidney disease, unspecified, without heart ICD-9-CM Diagnosis dialure and with chronic kidney disease, unspecified, without heart ICD-9-CM Diagnosis I	402.00	Malignant hypertensive heart disease without heart failure	ICD-9-CM	Diagnosis
Hypertensive heart and chronic kidney disease, malignant, without heart failure and with chronic kidney disease stage I through stage IV, or unspecified Hypertensive heart and chronic kidney disease, malignant, without heart failure and ICD-9-CM and with chronic kidney disease stage V or end stage renal disease Hypertensive heart and chronic kidney disease, benign, without heart failure and ICD-9-CM with chronic kidney disease, benign, without heart failure and ICD-9-CM with chronic kidney disease, benign, without heart failure and ICD-9-CM biagnosis with chronic kidney disease, benign, without heart failure and ICD-9-CM biagnosis with chronic kidney disease, unspecified, without heart ICD-9-CM biagnosis failure and with chronic kidney disease, unspecified, without heart ICD-9-CM biagnosis failure and with chronic kidney disease, unspecified, without heart ICD-9-CM biagnosis failure and with chronic kidney disease, unspecified, without heart ICD-9-CM biagnosis failure and with chronic kidney disease stage I through stage IV, or unspecified Acute pericarditis in diseases classified elsewhere ICD-9-CM biagnosis Other and unspecified acute pericarditis ICD-9-CM biagnosis I	402.10	Benign hypertensive heart disease without heart failure	ICD-9-CM	Diagnosis
and with chronic kidney disease stage I through stage IV, or unspecified 404.02 Hypertensive heart and chronic kidney disease, malignant, without heart failure ICD-9-CM and with chronic kidney disease stage V or end stage renal disease 404.10 Hypertensive heart and chronic kidney disease, benign, without heart failure and ICD-9-CM with chronic kidney disease stage I through stage IV, or unspecified 404.12 Hypertensive heart and chronic kidney disease, benign, without heart failure and ICD-9-CM with chronic kidney disease stage I or end stage renal disease 404.90 Hypertensive heart and chronic kidney disease, unspecified, without heart ICD-9-CM Diagnosis failure and with chronic kidney disease, unspecified, without heart ICD-9-CM Diagnosis 404.92 Hypertensive heart and chronic kidney disease, unspecified, without heart ICD-9-CM Diagnosis failure and with chronic kidney disease, unspecified, without heart ICD-9-CM Diagnosis Company of the properties	402.90	Unspecified hypertensive heart disease without heart failure	ICD-9-CM	Diagnosis
404.02 Hypertensive heart and chronic kidney disease, malignant, without heart failure ICD-9-CM and with chronic kidney disease stage V or end stage renal disease 404.10 Hypertensive heart and chronic kidney disease, benign, without heart failure and ICD-9-CM with chronic kidney disease stage I through stage IV, or unspecified 404.12 Hypertensive heart and chronic kidney disease, benign, without heart failure and ICD-9-CM Diagnosis with chronic kidney disease stage V or end stage renal disease 404.90 Hypertensive heart and chronic kidney disease, unspecified, without heart ICD-9-CM Diagnosis failure and with chronic kidney disease stage I through stage IV, or unspecified 404.92 Hypertensive heart and chronic kidney disease, unspecified, without heart ICD-9-CM Diagnosis failure and with chronic kidney disease stage I through stage IV, or unspecified 404.92 Hypertensive heart and chronic kidney disease, unspecified, without heart ICD-9-CM Diagnosis failure and with chronic kidney disease stage V or end stage renal disease 420 Acute pericarditis 420 Acute pericarditis ICD-9-CM Diagnosis ICD-9-CM Diagnosis Other and unspecified acute pericarditis ICD-9-CM Diagnosis ICD-9-CM D	404.00	Hypertensive heart and chronic kidney disease, malignant, without heart failure	ICD-9-CM	Diagnosis
and with chronic kidney disease stage V or end stage renal disease Hypertensive heart and chronic kidney disease, benign, without heart failure and ICD-9-CM with chronic kidney disease stage I through stage IV, or unspecified 404.12 Hypertensive heart and chronic kidney disease, benign, without heart failure and ICD-9-CM with chronic kidney disease stage I with chronic kidney disease stage I through stage IV, or unspecified 404.90 Hypertensive heart and chronic kidney disease, unspecified, without heart failure and with chronic kidney disease stage I through stage IV, or unspecified 404.92 Hypertensive heart and chronic kidney disease, unspecified, without heart failure and with chronic kidney disease stage I through stage IV, or unspecified 404.92 Hypertensive heart and chronic kidney disease, unspecified, without heart failure and with chronic kidney disease stage I through stage IV, or unspecified 404.92 Hypertensive heart and chronic kidney disease, unspecified, without heart failure and with chronic kidney disease stage I through stage IV, or unspecified 404.92 Hypertensive heart and chronic kidney disease, unspecified, without heart failure and with chronic kidney disease stage I through stage IV, or unspecified 404.92 Hypertensive heart and chronic kidney disease, unspecified, without heart ICD-9-CM Diagnosis 420.04 Acute pericarditis 420.05 Acute pericarditis ICD-9-CM Diagnosis 420.09 Other acute pericarditis 420.90 Unspecified acute endocarditis 420.90 Other and subacute endocarditis 421.00 Acute and subacute bacterial endocarditis in diseases classified elsewhere 422.00 Acute myocarditis ICD-9-CM Diagnosis 423.00 Acute myocarditis Ideases classified elsewhere 424.00 Unspecified acute endocarditis 425.00 Acute myocarditis 426.00 Unspecified acute myocarditis 427.00 Other and unspecified acute myocarditis 428.00 Other acute myocarditi		and with chronic kidney disease stage I through stage IV, or unspecified		
with chronic kidney disease stage I through stage IV, or unspecified 404.12 Hypertensive heart and chronic kidney disease, benign, without heart failure and ICD-9-CM with chronic kidney disease stage V or end stage renal disease 404.90 Hypertensive heart and chronic kidney disease, unspecified, without heart all ICD-9-CM plagnosis failure and with chronic kidney disease stage I through stage IV, or unspecified 404.92 Hypertensive heart and chronic kidney disease, unspecified, without heart all ICD-9-CM plagnosis failure and with chronic kidney disease, unspecified, without heart all ICD-9-CM plagnosis failure and with chronic kidney disease, unspecified, without heart all ICD-9-CM plagnosis developed and with chronic kidney disease stage V or end stage renal disease 420 Acute pericarditis ICD-9-CM plagnosis at ICD-9-CM pl	404.02		ICD-9-CM	Diagnosis
with chronic kidney disease stage V or end stage renal disease Hypertensive heart and chronic kidney disease, unspecified, without heart failure and with chronic kidney disease, unspecified, without heart failure and with chronic kidney disease, unspecified, without heart failure and with chronic kidney disease stage I through stage IV, or unspecified 404.92 Hypertensive heart and chronic kidney disease, unspecified, without heart failure and with chronic kidney disease stage V or end stage renal disease 420 Acute pericarditis 420.0 Acute pericarditis in diseases classified elsewhere 420.9 Other and unspecified acute pericarditis 420.9 Unspecified acute pericarditis 420.9 Long pericarditis 420.9 Control Diagnosis 420.9 Other acute pericarditis 420.9 Other acute pericarditis 420.9 Control Diagnosis 421.0 Acute and subacute bacterial endocarditis 421.1 Acute and subacute bacterial endocarditis 421.1 Acute and subacute infective endocarditis in diseases classified elsewhere 421.9 Unspecified acute endocarditis 421.1 Acute and subacute infective endocarditis in diseases classified elsewhere 422.0 Acute myocarditis in diseases classified elsewhere 422.0 Acute myocarditis in diseases classified elsewhere 422.0 Acute myocarditis in diseases classified elsewhere 422.0 Orber and unspecified acute myocarditis 422.9 Other and unspecified acute myocarditis 422.9 Unspecified acute myocarditis 422.9 Unspecified acute myocarditis 422.9 Other acute myocarditis 422.9 Other acute myocarditis 422.9 Other acute myocarditis 423.0 Hemopericardium 424.0 Orber diseases of pericardium 425.0 Orber diseases of pericardium 426.0 Orber diseases of pericardium 427.0 Orber diseases of pericardium 428.0 Other specified diseases of pericardium 429.0 Orber dericardium 420.0 Orber diseases of pericardium 421.0 Orber diseases of pericardium 422	404.10		ICD-9-CM	Diagnosis
failure and with chronic kidney disease stage I through stage IV, or unspecified 404.92 Hypertensive heart and chronic kidney disease, unspecified, without heart failure and with chronic kidney disease stage V or end stage renal disease 420 Acute pericarditis I ICD-9-CM Diagnosis 420.0 Acute pericarditis in diseases classified elsewhere ICD-9-CM Diagnosis 420.9 Other and unspecified acute pericarditis ICD-9-CM Diagnosis 420.91 Acute idiopathic pericarditis ICD-9-CM Diagnosis 420.99 Other acute pericarditis ICD-9-CM Diagnosis 420.99 Other acute pericarditis ICD-9-CM Diagnosis 420.99 Other acute pericarditis ICD-9-CM Diagnosis 421.1 Acute and subacute endocarditis ICD-9-CM Diagnosis 421.1 Acute and subacute bacterial endocarditis ICD-9-CM Diagnosis 421.1 Acute and subacute infective endocarditis In diseases classified elsewhere ICD-9-CM Diagnosis 421.1 Acute and subacute infective endocarditis in diseases classified elsewhere ICD-9-CM Diagnosis 421.9 Unspecified acute endocarditis ICD-9-CM Diagnosis 422.90 Unspecified acute endocarditis ICD-9-CM Diagnosis 422.90 Other and unspecified acute myocarditis ICD-9-CM Diagnosis 422.90 Unspecified acute myocarditis ICD-9-CM Diagnosis 422.91 Idiopathic myocarditis ICD-9-CM Diagnosis 422.92 Septic myocarditis ICD-9-CM Diagnosis 422.93 Toxic myocarditis ICD-9-CM Diagnosis 422.99 Other acute myocarditis ICD-9-CM Diagnosis 422.99 Other acute myocarditis ICD-9-CM Diagnosis 423.0 Hemopericardium ICD-9-CM Diagnosis 423.0 Hemopericardium ICD-9-CM Diagnosis 423.1 Adhesive pericarditis ICD-9-CM Diagnosis 423.2 Constrictive pericarditis ICD-9-CM Diagnosis 423.3 Cardiac tamponade ICD-9-CM Diagnosis 423.9 Unspecified disease of pericardium ICD-9-CM Diagnosis 423.9 Unspecified disease of pe	404.12	· · · · · · · · · · · · · · · · · · ·	ICD-9-CM	Diagnosis
failure and with chronic kidney disease stage V or end stage renal disease 420 Acute pericarditis 420.0 Acute pericarditis in diseases classified elsewhere 1CD-9-CM 20.9 Other and unspecified acute pericarditis 1CD-9-CM 20.9 Diagnosis 20.91 Diagnosis 20.92 Other acute pericarditis 1CD-9-CM 20.93 Diagnosis 20.94 Diagnosis 20.95 Other acute pericarditis 20.96 CM 20.97 Diagnosis 20.99 Other acute pericarditis 20.99 Other acute pericarditis 20.99 Diagnosis 20.99 Other acute pericarditis 20.99 Diagnosis 20.90 Acute and subacute endocarditis 20.99 Diagnosis 20.90 Acute and subacute bacterial endocarditis 20.99 Diagnosis 20.90 Diagnosis 20.90 CM 20.90 Diagnosis	404.90		ICD-9-CM	Diagnosis
Acute pericarditis in diseases classified elsewhere ICD-9-CM Diagnosis	404.92		ICD-9-CM	Diagnosis
420.9Other and unspecified acute pericarditisICD-9-CMDiagnosis420.90Unspecified acute pericarditisICD-9-CMDiagnosis420.91Acute idiopathic pericarditisICD-9-CMDiagnosis420.99Other acute pericarditisICD-9-CMDiagnosis421Acute and subacute endocarditisICD-9-CMDiagnosis421.0Acute and subacute bacterial endocarditisICD-9-CMDiagnosis421.1Acute and subacute infective endocarditis in diseases classified elsewhereICD-9-CMDiagnosis421.9Unspecified acute endocarditisICD-9-CMDiagnosis422.0Acute myocarditis in diseases classified elsewhereICD-9-CMDiagnosis422.0Acute myocarditis in diseases classified elsewhereICD-9-CMDiagnosis422.9Other and unspecified acute myocarditisICD-9-CMDiagnosis422.90Unspecified acute myocarditisICD-9-CMDiagnosis422.91Idiopathic myocarditisICD-9-CMDiagnosis422.92Septic myocarditisICD-9-CMDiagnosis422.93Toxic myocarditisICD-9-CMDiagnosis422.99Other acute myocarditisICD-9-CMDiagnosis423.0HemopericardiumICD-9-CMDiagnosis423.1Adhesive pericarditisICD-9-CMDiagnosis423.2Constrictive pericarditisICD-9-CMDiagnosis423.3Cardiac tamponadeICD-9-CMDiagnosis423.8Other specified diseases of pericardium<	420	Acute pericarditis	ICD-9-CM	Diagnosis
420.90Unspecified acute pericarditisICD-9-CMDiagnosis420.91Acute idiopathic pericarditisICD-9-CMDiagnosis420.99Other acute pericarditisICD-9-CMDiagnosis421Acute and subacute endocarditisICD-9-CMDiagnosis421.0Acute and subacute bacterial endocarditisICD-9-CMDiagnosis421.1Acute and subacute infective endocarditis in diseases classified elsewhereICD-9-CMDiagnosis421.9Unspecified acute endocarditisICD-9-CMDiagnosis422.0Acute myocarditis in diseases classified elsewhereICD-9-CMDiagnosis422.0Acute myocarditis in diseases classified elsewhereICD-9-CMDiagnosis422.9Other and unspecified acute myocarditisICD-9-CMDiagnosis422.90Unspecified acute myocarditisICD-9-CMDiagnosis422.91Idiopathic myocarditisICD-9-CMDiagnosis422.92Septic myocarditisICD-9-CMDiagnosis422.93Toxic myocarditisICD-9-CMDiagnosis422.99Other acute myocarditisICD-9-CMDiagnosis423.0HemopericardiumICD-9-CMDiagnosis423.1Adhesive pericarditisICD-9-CMDiagnosis423.2Constrictive pericarditisICD-9-CMDiagnosis423.3Cardiac tamponadeICD-9-CMDiagnosis423.4Other specified diseases of pericardiumICD-9-CMDiagnosis	420.0		ICD-9-CM	=
420.91Acute idiopathic pericarditisICD-9-CMDiagnosis420.99Other acute pericarditisICD-9-CMDiagnosis421Acute and subacute endocarditisICD-9-CMDiagnosis421.0Acute and subacute bacterial endocarditisICD-9-CMDiagnosis421.1Acute and subacute infective endocarditis in diseases classified elsewhereICD-9-CMDiagnosis421.9Unspecified acute endocarditisICD-9-CMDiagnosis422Acute myocarditisICD-9-CMDiagnosis422.0Acute myocarditis in diseases classified elsewhereICD-9-CMDiagnosis422.9Other and unspecified acute myocarditisICD-9-CMDiagnosis422.90Unspecified acute myocarditisICD-9-CMDiagnosis422.91Idiopathic myocarditisICD-9-CMDiagnosis422.92Septic myocarditisICD-9-CMDiagnosis422.93Toxic myocarditisICD-9-CMDiagnosis422.99Other acute myocarditisICD-9-CMDiagnosis423.90Other diseases of pericardiumICD-9-CMDiagnosis423.0HemopericardiumICD-9-CMDiagnosis423.1Adhesive pericarditisICD-9-CMDiagnosis423.2Constrictive pericarditisICD-9-CMDiagnosis423.3Cardiac tamponadeICD-9-CMDiagnosis423.6Other specified diseases of pericardiumICD-9-CMDiagnosis423.9Unspecified disease of pericardiumICD-9-CMDiagnosis <td>420.9</td> <td>·</td> <td>ICD-9-CM</td> <td>=</td>	420.9	·	ICD-9-CM	=
420.99Other acute pericarditisICD-9-CMDiagnosis421Acute and subacute endocarditisICD-9-CMDiagnosis421.0Acute and subacute bacterial endocarditisICD-9-CMDiagnosis421.1Acute and subacute infective endocarditis in diseases classified elsewhereICD-9-CMDiagnosis421.9Unspecified acute endocarditisICD-9-CMDiagnosis422Acute myocarditisICD-9-CMDiagnosis422.0Acute myocarditis in diseases classified elsewhereICD-9-CMDiagnosis422.9Other and unspecified acute myocarditisICD-9-CMDiagnosis422.90Unspecified acute myocarditisICD-9-CMDiagnosis422.91Idiopathic myocarditisICD-9-CMDiagnosis422.92Septic myocarditisICD-9-CMDiagnosis422.93Toxic myocarditisICD-9-CMDiagnosis422.99Other acute myocarditisICD-9-CMDiagnosis423.0HemopericardiumICD-9-CMDiagnosis423.1Adhesive pericarditisICD-9-CMDiagnosis423.2Constrictive pericarditisICD-9-CMDiagnosis423.3Cardiac tamponadeICD-9-CMDiagnosis423.8Other specified diseases of pericardiumICD-9-CMDiagnosis423.9Unspecified disease of pericardiumICD-9-CMDiagnosis			ICD-9-CM	=
Acute and subacute endocarditis 421.0 Acute and subacute bacterial endocarditis 421.1 Acute and subacute bacterial endocarditis 421.1 Acute and subacute infective endocarditis in diseases classified elsewhere 421.9 Unspecified acute endocarditis 422 Acute myocarditis 423.0 Acute myocarditis in diseases classified elsewhere 424.9 Other and unspecified acute myocarditis 425.9 Other and unspecified acute myocarditis 426.9 Unspecified acute myocarditis 427.9 Unspecified acute myocarditis 428.9 Unspecified acute myocarditis 429.9 Unspecified acute myocarditis 429.9 Septic myocarditis 420.9 Septic myocarditis 420.9 Other acute myocarditis 420.9 Other acute myocarditis 420.9 Other acute myocarditis 420.9 Unspecified acute myocarditis 421.9 Unspecified acute myocarditis 422.9 Other acute myocarditis 423.0 Other diseases of pericardium 424.0 Diagnosis 425.1 Adhesive pericarditis 426.0 Diagnosis 427.0 Constrictive pericarditis 428.0 Other specified diseases of pericardium 429.9 Other specified diseases of pericardium 420.0 Diagnosis 421.0 Diagnosis 422.1 Diagnosis 423.2 Constrictive pericarditis 423.3 Cardiac tamponade 424.5 Unspecified diseases of pericardium 425.6 Unspecified diseases of pericardium 426.9 Unspecified diseases of pericardium 427.0 Diagnosis 428.0 Unspecified diseases of pericardium 429.0 Unspecified diseases of pericardium 420.0 Diagnosis 421.0 Diagnosis 422.0 Diagnosis 423.0 Unspecified diseases of pericardium 423.0 Diagnosis 424.0 Diagnosis	420.91		ICD-9-CM	=
Acute and subacute bacterial endocarditis Acute and subacute infective endocarditis in diseases classified elsewhere ICD-9-CM Diagnosis 421.9 Unspecified acute endocarditis Acute myocarditis Acute myocarditis in diseases classified elsewhere ICD-9-CM Diagnosis 422.0 Acute myocarditis in diseases classified elsewhere ICD-9-CM Diagnosis 422.9 Other and unspecified acute myocarditis ICD-9-CM Diagnosis 422.90 Unspecified acute myocarditis ICD-9-CM Diagnosis 422.91 Idiopathic myocarditis ICD-9-CM Diagnosis 422.92 Septic myocarditis ICD-9-CM Diagnosis 422.93 Toxic myocarditis ICD-9-CM Diagnosis 422.99 Other acute myocarditis ICD-9-CM Diagnosis 423.0 Other diseases of pericardium ICD-9-CM Diagnosis 423.1 Adhesive pericarditis ICD-9-CM Diagnosis 423.2 Constrictive pericarditis ICD-9-CM Diagnosis 423.3 Cardiac tamponade ICD-9-CM Diagnosis Unspecified diseases of pericardium ICD-9-CM Diagnosis Unspecified disease of pericardium ICD-9-CM Diagnosis	420.99			=
421.1Acute and subacute infective endocarditis in diseases classified elsewhereICD-9-CMDiagnosis421.9Unspecified acute endocarditisICD-9-CMDiagnosis422Acute myocarditisICD-9-CMDiagnosis422.0Acute myocarditis in diseases classified elsewhereICD-9-CMDiagnosis422.9Other and unspecified acute myocarditisICD-9-CMDiagnosis422.90Unspecified acute myocarditisICD-9-CMDiagnosis422.91Idiopathic myocarditisICD-9-CMDiagnosis422.92Septic myocarditisICD-9-CMDiagnosis422.93Toxic myocarditisICD-9-CMDiagnosis422.99Other acute myocarditisICD-9-CMDiagnosis423Other diseases of pericardiumICD-9-CMDiagnosis423.0HemopericardiumICD-9-CMDiagnosis423.1Adhesive pericarditisICD-9-CMDiagnosis423.2Constrictive pericarditisICD-9-CMDiagnosis423.3Cardiac tamponadeICD-9-CMDiagnosis423.8Other specified diseases of pericardiumICD-9-CMDiagnosis423.9Unspecified disease of pericardiumICD-9-CMDiagnosis	421		ICD-9-CM	=
421.9Unspecified acute endocarditisICD-9-CMDiagnosis422Acute myocarditisICD-9-CMDiagnosis422.0Acute myocarditis in diseases classified elsewhereICD-9-CMDiagnosis422.9Other and unspecified acute myocarditisICD-9-CMDiagnosis422.90Unspecified acute myocarditisICD-9-CMDiagnosis422.91Idiopathic myocarditisICD-9-CMDiagnosis422.92Septic myocarditisICD-9-CMDiagnosis422.93Toxic myocarditisICD-9-CMDiagnosis422.99Other acute myocarditisICD-9-CMDiagnosis423Other diseases of pericardiumICD-9-CMDiagnosis423.0HemopericardiumICD-9-CMDiagnosis423.1Adhesive pericarditisICD-9-CMDiagnosis423.2Constrictive pericarditisICD-9-CMDiagnosis423.3Cardiac tamponadeICD-9-CMDiagnosis423.8Other specified diseases of pericardiumICD-9-CMDiagnosis423.9Unspecified disease of pericardiumICD-9-CMDiagnosis	421.0	Acute and subacute bacterial endocarditis	ICD-9-CM	=
Acute myocarditis Acute myocarditis in diseases classified elsewhere ICD-9-CM Diagnosis	421.1	Acute and subacute infective endocarditis in diseases classified elsewhere	ICD-9-CM	Diagnosis
Acute myocarditis in diseases classified elsewhere Acute myocarditis in diseases classified elsewhere Acute myocarditis in diseases classified elsewhere Acute myocarditis Acute myo	421.9	Unspecified acute endocarditis	ICD-9-CM	Diagnosis
422.9Other and unspecified acute myocarditisICD-9-CMDiagnosis422.90Unspecified acute myocarditisICD-9-CMDiagnosis422.91Idiopathic myocarditisICD-9-CMDiagnosis422.92Septic myocarditisICD-9-CMDiagnosis422.93Toxic myocarditisICD-9-CMDiagnosis422.99Other acute myocarditisICD-9-CMDiagnosis423Other diseases of pericardiumICD-9-CMDiagnosis423.0HemopericardiumICD-9-CMDiagnosis423.1Adhesive pericarditisICD-9-CMDiagnosis423.2Constrictive pericarditisICD-9-CMDiagnosis423.3Cardiac tamponadeICD-9-CMDiagnosis423.8Other specified diseases of pericardiumICD-9-CMDiagnosis423.9Unspecified disease of pericardiumICD-9-CMDiagnosis	422	Acute myocarditis	ICD-9-CM	Diagnosis
422.90Unspecified acute myocarditisICD-9-CMDiagnosis422.91Idiopathic myocarditisICD-9-CMDiagnosis422.92Septic myocarditisICD-9-CMDiagnosis422.93Toxic myocarditisICD-9-CMDiagnosis422.99Other acute myocarditisICD-9-CMDiagnosis423Other diseases of pericardiumICD-9-CMDiagnosis423.0HemopericardiumICD-9-CMDiagnosis423.1Adhesive pericarditisICD-9-CMDiagnosis423.2Constrictive pericarditisICD-9-CMDiagnosis423.3Cardiac tamponadeICD-9-CMDiagnosis423.8Other specified diseases of pericardiumICD-9-CMDiagnosis423.9Unspecified disease of pericardiumICD-9-CMDiagnosis	422.0	Acute myocarditis in diseases classified elsewhere	ICD-9-CM	Diagnosis
422.91Idiopathic myocarditisICD-9-CMDiagnosis422.92Septic myocarditisICD-9-CMDiagnosis422.93Toxic myocarditisICD-9-CMDiagnosis422.99Other acute myocarditisICD-9-CMDiagnosis423Other diseases of pericardiumICD-9-CMDiagnosis423.0HemopericardiumICD-9-CMDiagnosis423.1Adhesive pericarditisICD-9-CMDiagnosis423.2Constrictive pericarditisICD-9-CMDiagnosis423.3Cardiac tamponadeICD-9-CMDiagnosis423.8Other specified diseases of pericardiumICD-9-CMDiagnosis423.9Unspecified disease of pericardiumICD-9-CMDiagnosis	422.9	Other and unspecified acute myocarditis	ICD-9-CM	Diagnosis
Septic myocarditis Toxic myocar	422.90	Unspecified acute myocarditis	ICD-9-CM	Diagnosis
Toxic myocarditis Toxic myocard	422.91	Idiopathic myocarditis	ICD-9-CM	Diagnosis
Other acute myocarditis Other diseases of pericardium Hemopericardium ICD-9-CM Diagnosis LCD-9-CM Diagnosis	422.92	Septic myocarditis	ICD-9-CM	Diagnosis
Other diseases of pericardium Hemopericardium Adhesive pericarditis Constrictive pericarditis Cardiac tamponade Other specified diseases of pericardium ICD-9-CM Diagnosis	422.93	Toxic myocarditis	ICD-9-CM	Diagnosis
423.0HemopericardiumICD-9-CMDiagnosis423.1Adhesive pericarditisICD-9-CMDiagnosis423.2Constrictive pericarditisICD-9-CMDiagnosis423.3Cardiac tamponadeICD-9-CMDiagnosis423.8Other specified diseases of pericardiumICD-9-CMDiagnosis423.9Unspecified disease of pericardiumICD-9-CMDiagnosis	422.99	Other acute myocarditis	ICD-9-CM	Diagnosis
423.1Adhesive pericarditisICD-9-CMDiagnosis423.2Constrictive pericarditisICD-9-CMDiagnosis423.3Cardiac tamponadeICD-9-CMDiagnosis423.8Other specified diseases of pericardiumICD-9-CMDiagnosis423.9Unspecified disease of pericardiumICD-9-CMDiagnosis	423	Other diseases of pericardium	ICD-9-CM	Diagnosis
423.2Constrictive pericarditisICD-9-CMDiagnosis423.3Cardiac tamponadeICD-9-CMDiagnosis423.8Other specified diseases of pericardiumICD-9-CMDiagnosis423.9Unspecified disease of pericardiumICD-9-CMDiagnosis	423.0	Hemopericardium	ICD-9-CM	Diagnosis
423.3 Cardiac tamponade ICD-9-CM Diagnosis 423.8 Other specified diseases of pericardium ICD-9-CM Diagnosis 423.9 Unspecified disease of pericardium ICD-9-CM Diagnosis	423.1	Adhesive pericarditis	ICD-9-CM	Diagnosis
423.8 Other specified diseases of pericardium ICD-9-CM Diagnosis 423.9 Unspecified disease of pericardium ICD-9-CM Diagnosis	423.2	Constrictive pericarditis	ICD-9-CM	Diagnosis
423.9 Unspecified disease of pericardium ICD-9-CM Diagnosis	423.3	Cardiac tamponade	ICD-9-CM	Diagnosis
·	423.8	Other specified diseases of pericardium	ICD-9-CM	Diagnosis
424 Other diseases of endocardium ICD-9-CM Diagnosis	423.9	Unspecified disease of pericardium	ICD-9-CM	Diagnosis
	424	Other diseases of endocardium	ICD-9-CM	Diagnosis

cder_mpl2r_wp008 Page 116 of 223



Code	Description	Code Type	Code Category
424.0	Mitral valve disorders	ICD-9-CM	Diagnosis
424.1	Aortic valve disorders	ICD-9-CM	Diagnosis
424.2	Tricuspid valve disorders, specified as nonrheumatic	ICD-9-CM	Diagnosis
424.3	Pulmonary valve disorders	ICD-9-CM	Diagnosis
424.9	Endocarditis, valve unspecified	ICD-9-CM	Diagnosis
424.90	Endocarditis, valve unspecified, unspecified cause	ICD-9-CM	Diagnosis
424.91	Endocarditis in diseases classified elsewhere	ICD-9-CM	Diagnosis
424.99	Other endocarditis, valve unspecified	ICD-9-CM	Diagnosis
425	Cardiomyopathy	ICD-9-CM	Diagnosis
425.0	Endomyocardial fibrosis	ICD-9-CM	Diagnosis
425.1	Hypertrophic cardiomyopathy	ICD-9-CM	Diagnosis
425.11	Hypertrophic obstructive cardiomyopathy	ICD-9-CM	Diagnosis
425.18	Other hypertrophic cardiomyopathy	ICD-9-CM	Diagnosis
125.2	Obscure cardiomyopathy of Africa	ICD-9-CM	Diagnosis
125.3	Endocardial fibroelastosis	ICD-9-CM	Diagnosis
425.4	Other primary cardiomyopathies	ICD-9-CM	Diagnosis
425.5	Alcoholic cardiomyopathy	ICD-9-CM	Diagnosis
125.7	Nutritional and metabolic cardiomyopathy	ICD-9-CM	Diagnosis
125.8	Cardiomyopathy in other diseases classified elsewhere	ICD-9-CM	Diagnosis
125.9	Unspecified secondary cardiomyopathy	ICD-9-CM	Diagnosis
126	Conduction disorders	ICD-9-CM	Diagnosis
126.0	Atrioventricular block, complete	ICD-9-CM	Diagnosis
126.1	Atrioventricular block, other and unspecified	ICD-9-CM	Diagnosis
126.10	Unspecified atrioventricular block	ICD-9-CM	Diagnosis
126.11	First degree atrioventricular block	ICD-9-CM	Diagnosis
126.12	Mobitz (type) II atrioventricular block	ICD-9-CM	Diagnosis
426.13	Other second degree atrioventricular block	ICD-9-CM	Diagnosis
126.2	Left bundle branch hemiblock	ICD-9-CM	Diagnosis
126.3	Other left bundle branch block	ICD-9-CM	Diagnosis
126.4	Right bundle branch block	ICD-9-CM	Diagnosis
126.5	Bundle branch block, other and unspecified	ICD-9-CM	Diagnosis
126.50	Unspecified bundle branch block	ICD-9-CM	Diagnosis
426.51	Right bundle branch block and left posterior fascicular block	ICD-9-CM	Diagnosis
426.52	Right bundle branch block and left anterior fascicular block	ICD-9-CM	Diagnosis
126.53	Other bilateral bundle branch block	ICD-9-CM	Diagnosis
126.54	Trifascicular block	ICD-9-CM	Diagnosis
426.6	Other heart block	ICD-9-CM	Diagnosis
126.7	Anomalous atrioventricular excitation	ICD-9-CM	Diagnosis
126.8	Other specified conduction disorders	ICD-9-CM	Diagnosis
426.81	Lown-Ganong-Levine syndrome	ICD-9-CM	Diagnosis
126.82	Long QT syndrome	ICD-9-CM	Diagnosis
126.89	Other specified conduction disorder	ICD-9-CM	Diagnosis
426.9	Unspecified conduction disorder	ICD-9-CM	Diagnosis
427	Cardiac dysrhythmias	ICD-9-CM	Diagnosis
427.0	Paroxysmal supraventricular tachycardia	ICD-9-CM	Diagnosis

cder_mpl2r_wp008 Page 117 of 223



Code	Description	Code Type	Code Category
427.1	Paroxysmal ventricular tachycardia	ICD-9-CM	Diagnosis
427.2	Unspecified paroxysmal tachycardia	ICD-9-CM	Diagnosis
427.3	Atrial fibrillation and flutter	ICD-9-CM	Diagnosis
427.31	Atrial fibrillation	ICD-9-CM	Diagnosis
427.32	Atrial flutter	ICD-9-CM	Diagnosis
427.4	Ventricular fibrillation and flutter	ICD-9-CM	Diagnosis
427.41	Ventricular fibrillation	ICD-9-CM	Diagnosis
427.42	Ventricular flutter	ICD-9-CM	Diagnosis
427.5	Cardiac arrest	ICD-9-CM	Diagnosis
427.6	Premature beats	ICD-9-CM	Diagnosis
427.60	Unspecified premature beats	ICD-9-CM	Diagnosis
427.61	Supraventricular premature beats	ICD-9-CM	Diagnosis
427.69	Other premature beats	ICD-9-CM	Diagnosis
427.8	Other specified cardiac dysrhythmias	ICD-9-CM	Diagnosis
427.81	Sinoatrial node dysfunction	ICD-9-CM	Diagnosis
427.89	Other specified cardiac dysrhythmias	ICD-9-CM	Diagnosis
427.9	Unspecified cardiac dysrhythmia	ICD-9-CM	Diagnosis
429	III-defined descriptions and complications of heart disease	ICD-9-CM	Diagnosis
429.0	Unspecified myocarditis	ICD-9-CM	Diagnosis
429.1	Myocardial degeneration	ICD-9-CM	Diagnosis
429.2	Unspecified cardiovascular disease	ICD-9-CM	Diagnosis
429.3	Cardiomegaly	ICD-9-CM	Diagnosis
429.4	Functional disturbances following cardiac surgery	ICD-9-CM	Diagnosis
429.5	Rupture of chordae tendineae	ICD-9-CM	Diagnosis
429.6	Rupture of papillary muscle	ICD-9-CM	Diagnosis
429.7	Certain sequelae of myocardial infarction, not elsewhere classified	ICD-9-CM	Diagnosis
429.71	Acquired cardiac septal defect	ICD-9-CM	Diagnosis
429.79	Other certain sequelae of myocardial infarction, not elsewhere classified	ICD-9-CM	Diagnosis
429.8	Other ill-defined heart diseases	ICD-9-CM	Diagnosis
429.81	Other disorders of papillary muscle	ICD-9-CM	Diagnosis
429.82	Hyperkinetic heart disease	ICD-9-CM	Diagnosis
429.83	Takotsubo syndrome	ICD-9-CM	Diagnosis
429.89	Other ill-defined heart disease	ICD-9-CM	Diagnosis
429.9	Unspecified heart disease	ICD-9-CM	Diagnosis
440	Atherosclerosis	ICD-9-CM	Diagnosis
440.0	Atherosclerosis of aorta	ICD-9-CM	Diagnosis
440.1	Atherosclerosis of renal artery	ICD-9-CM	Diagnosis
440.2	Atherosclerosis of native arteries of the extremities	ICD-9-CM	Diagnosis
440.20	Atherosclerosis of native arteries of the extremities, unspecified	ICD-9-CM	Diagnosis
440.21	Atherosclerosis of native arteries of the extremities with intermittent claudication	ICD-9-CM	Diagnosis
440.22	Atherosclerosis of native arteries of the extremities with rest pain	ICD-9-CM	Diagnosis
440.23	Atherosclerosis of native arteries of the extremities with ulceration	ICD-9-CM	Diagnosis
440.24	Atherosclerosis of native arteries of the extremities with gangrene	ICD-9-CM	Diagnosis
440.29	Other atherosclerosis of native arteries of the extremities	ICD-9-CM	Diagnosis

cder_mpl2r_wp008 Page 118 of 223



Code	Description	Code Type	Code Category
440.3	Atherosclerosis of bypass graft of extremities	ICD-9-CM	Diagnosis
440.30	Atherosclerosis of unspecified bypass graft of extremities	ICD-9-CM	Diagnosis
440.31	Atherosclerosis of autologous vein bypass graft of extremities	ICD-9-CM	Diagnosis
440.32	Atherosclerosis of nonautologous biological bypass graft of extremities	ICD-9-CM	Diagnosis
440.4	Chronic total occlusion of artery of the extremities	ICD-9-CM	Diagnosis
440.8	Atherosclerosis of other specified arteries	ICD-9-CM	Diagnosis
440.9	Generalized and unspecified atherosclerosis	ICD-9-CM	Diagnosis
	Stroke (Broad Definition)		
430	Subarachnoid hemorrhage	ICD-9-CM	Diagnosis
431	Intracerebral hemorrhage	ICD-9-CM	Diagnosis
432	Other and unspecified intracranial hemorrhage	ICD-9-CM	Diagnosis
432.0	Nontraumatic extradural hemorrhage	ICD-9-CM	Diagnosis
432.1	Subdural hemorrhage	ICD-9-CM	Diagnosis
432.9	Unspecified intracranial hemorrhage	ICD-9-CM	Diagnosis
433	Occlusion and stenosis of precerebral arteries	ICD-9-CM	Diagnosis
433.0	Occlusion and stenosis of basilar artery	ICD-9-CM	Diagnosis
433.00	Occlusion and stenosis of basilar artery without mention of cerebral infarction	ICD-9-CM	Diagnosis
433.01	Occlusion and stenosis of basilar artery with cerebral infarction	ICD-9-CM	Diagnosis
433.1	Occlusion and stenosis of carotid artery	ICD-9-CM	Diagnosis
433.10	Occlusion and stenosis of carotid artery without mention of cerebral infarction	ICD-9-CM	Diagnosis
433.11	Occlusion and stenosis of carotid artery with cerebral infarction	ICD-9-CM	Diagnosis
433.2	Occlusion and stenosis of vertebral artery	ICD-9-CM	Diagnosis
433.20	Occlusion and stenosis of vertebral artery without mention of cerebral infarction	ICD-9-CM	Diagnosis
433.21	Occlusion and stenosis of vertebral artery with cerebral infarction	ICD-9-CM	Diagnosis
433.3	Occlusion and stenosis of multiple and bilateral precerebral arteries	ICD-9-CM	Diagnosis
433.30	Occlusion and stenosis of multiple and bilateral precerebral arteries without mention of cerebral infarction	ICD-9-CM	Diagnosis
433.31	Occlusion and stenosis of multiple and bilateral precerebral arteries with cerebral infarction	ICD-9-CM	Diagnosis
433.8	Occlusion and stenosis of other specified precerebral artery	ICD-9-CM	Diagnosis
433.80	Occlusion and stenosis of other specified precerebral artery without mention of cerebral infarction	ICD-9-CM	Diagnosis
433.81	Occlusion and stenosis of other specified precerebral artery with cerebral infarction	ICD-9-CM	Diagnosis
433.9	Occlusion and stenosis of unspecified precerebral artery	ICD-9-CM	Diagnosis
433.90	Occlusion and stenosis of unspecified precerebral artery without mention of cerebral infarction	ICD-9-CM	Diagnosis
433.91	Occlusion and stenosis of unspecified precerebral artery with cerebral infarction	ICD-9-CM	Diagnosis
434	Occlusion of cerebral arteries	ICD-9-CM	Diagnosis
434.0	Cerebral thrombosis	ICD-9-CM	Diagnosis
434.00	Cerebral thrombosis without mention of cerebral infarction	ICD-9-CM	Diagnosis

cder_mpl2r_wp008 Page 119 of 223



Code	Description	Code Type	Code Category
434.01	Cerebral thrombosis with cerebral infarction	ICD-9-CM	Diagnosis
434.1	Cerebral embolism	ICD-9-CM	Diagnosis
434.10	Cerebral embolism without mention of cerebral infarction	ICD-9-CM	Diagnosis
434.11	Cerebral embolism with cerebral infarction	ICD-9-CM	Diagnosis
434.9	Unspecified cerebral artery occlusion	ICD-9-CM	Diagnosis
434.90	Unspecified cerebral artery occlusion without mention of cerebral infarction	ICD-9-CM	Diagnosis
434.91	Unspecified cerebral artery occlusion with cerebral infarction	ICD-9-CM	Diagnosis
436	Acute, but ill-defined, cerebrovascular disease	ICD-9-CM	Diagnosis
	Stroke (Narrow Definition)		
430	Subarachnoid hemorrhage	ICD-9-CM	Diagnosis
431	Intracerebral hemorrhage	ICD-9-CM	Diagnosis
433.01	Occlusion and stenosis of basilar artery with cerebral infarction	ICD-9-CM	Diagnosis
433.11	Occlusion and stenosis of carotid artery with cerebral infarction	ICD-9-CM	Diagnosis
433.21	Occlusion and stenosis of vertebral artery with cerebral infarction	ICD-9-CM	Diagnosis
433.31	Occlusion and stenosis of multiple and bilateral precerebral arteries with cerebral infarction	ICD-9-CM	Diagnosis
433.81	Occlusion and stenosis of other specified precerebral artery with cerebral infarction	ICD-9-CM	Diagnosis
433.91	Occlusion and stenosis of unspecified precerebral artery with cerebral infarction	ICD-9-CM	Diagnosis
434.01	Cerebral thrombosis with cerebral infarction	ICD-9-CM	Diagnosis
434.11	Cerebral embolism with cerebral infarction	ICD-9-CM	Diagnosis
434.91	Unspecified cerebral artery occlusion with cerebral infarction	ICD-9-CM	Diagnosis
436	Acute, but ill-defined, cerebrovascular disease	ICD-9-CM	Diagnosis
	Peripheral Arterial Disease		
443.9	Unspecified peripheral vascular disease	ICD-9-CM	Diagnosis
	Coronary Revascularization Procedure		
	Coronary Artery Bypass Graft		
33510	Coronary artery bypass, vein only; single coronary venous graft	CPT-4	Procedure
33511	Coronary artery bypass, vein only; 2 coronary venous grafts	CPT-4	Procedure
33512	Coronary artery bypass, vein only; 3 coronary venous grafts	CPT-4	Procedure
33513	Coronary artery bypass, vein only; 4 coronary venous grafts	CPT-4	Procedure
33514	Coronary artery bypass, vein only; 5 coronary venous grafts	CPT-4	Procedure
33516	Coronary artery bypass, vein only; 6 or more coronary venous grafts	CPT-4	Procedure
33517	Coronary artery bypass, using venous graft(s) and arterial graft(s); single vein graft (List separately in addition to code for primary procedure)	CPT-4	Procedure
33518	Coronary artery bypass, using venous graft(s) and arterial graft(s); 2 venous grafts (List separately in addition to code for primary procedure)	CPT-4	Procedure
33519	Coronary artery bypass, using venous graft(s) and arterial graft(s); 3 venous grafts (List separately in addition to code for primary procedure)	CPT-4	Procedure
3351F	Negative screen for depressive symptoms as categorized by using a standardized depression screening/assessment tool (MDD)	CPT-2	Procedure
33520	Coronary Artery Bypass, Nonautogenous Graft (eg, Synthetic Or Cadaver); Single Graft	CPT-4	Procedure

cder_mpl2r_wp008 Page 120 of 223



Code	Description	Code Type	Code Category
33521	Coronary artery bypass, using venous graft(s) and arterial graft(s); 4 venous	CPT-4	Procedure
	grafts (List separately in addition to code for primary procedure)		
33522	Coronary artery bypass, using venous graft(s) and arterial graft(s); 5 venous	CPT-4	Procedure
	grafts (List separately in addition to code for primary procedure)		
33523	Coronary artery bypass, using venous graft(s) and arterial graft(s); 6 or more	CPT-4	Procedure
	venous grafts (List separately in addition to code for primary procedure)		
33525	Coronary Artery Bypass, Nonautogenous Graft (eg, Synthetic Or Cadaver); Two Coronary Grafts	CPT-4	Procedure
33528	Coronary Artery Bypass, Nonautogenous Graft (eg, Synthetic Or Cadaver); Three Or More Coronary Grafts	CPT-4	Procedure
33530	Reoperation, coronary artery bypass procedure or valve procedure, more than 1 month after original operation (List separately in addition to code for primary procedure)	CPT-4	Procedure
33533	Coronary artery bypass, using arterial graft(s); single arterial graft	CPT-4	Procedure
33534	Coronary artery bypass, using arterial graft(s); 2 coronary arterial grafts	CPT-4	Procedure
33535	Coronary artery bypass, using arterial graft(s); 3 coronary arterial grafts	CPT-4	Procedure
33536	Coronary artery bypass, using arterial graft(s); 4 or more coronary arterial grafts	CPT-4	Procedure
33560	Myocardial Operation Combined With Coronary Bypass Procedure	CPT-4	Procedure
33570	CORONARY ANGIOPLASTY W/BYPASS	CPT-4	Procedure
33572	Coronary endarterectomy, open, any method, of left anterior descending, circumflex, or right coronary artery performed in conjunction with coronary artery bypass graft procedure, each vessel (List separately in addition to primary procedure)	CPT-4	Procedure
33575	CORON ANGIOPLSTY W/BYPASS; COMBO W/VASCULARIZAT	CPT-4	Procedure
35600	Harvest of upper extremity artery, 1 segment, for coronary artery bypass	CPT-4	Procedure
	procedure (List separately in addition to code for primary procedure)		
36.10	Aortocoronary bypass for heart revascularization, not otherwise specified	ICD-9-CM	Procedure
36.11	(Aorto)coronary bypass of one coronary artery	ICD-9-CM	Procedure
36.12	(Aorto)coronary bypass of two coronary arteries	ICD-9-CM	Procedure
36.13	(Aorto)coronary bypass of three coronary arteries	ICD-9-CM	Procedure
36.14	(Aorto)coronary bypass of four or more coronary arteries	ICD-9-CM	Procedure
36.15	Single internal mammary-coronary artery bypass	ICD-9-CM	Procedure
36.16	Double internal mammary-coronary artery bypass	ICD-9-CM	Procedure
36.17	Abdominal-coronary artery bypass	ICD-9-CM	Procedure
36.19	Other bypass anastomosis for heart revascularization	ICD-9-CM	Procedure
36.2	Heart revascularization by arterial implant	ICD-9-CM	Procedure
996.03	Mechanical complication due to coronary bypass graft	ICD-9-CM	Diagnosis
S2205	Minimally invasive direct coronary artery bypass surgery involving minithoracotomy or mini-sternotomy surgery, performed under direct vision; using arterial graft(s), single coronary arterial graft	HCPCS	Procedure

cder_mpl2r_wp008 Page 121 of 223



	Description	Code Type	Code Category
S2206	Minimally invasive direct coronary artery bypass surgery involving mini-	HCPCS	Procedure
	thoracotomy or mini-sternotomy surgery, performed under direct vision; using		
	arterial graft(s), 2 coronary arterial grafts		
S2207	Minimally invasive direct coronary artery bypass surgery involving mini-	HCPCS	Procedure
	thoracotomy or mini-sternotomy surgery, performed under direct vision; using		
	venous graft only, single coronary venous graft		
S2208	Minimally invasive direct coronary artery bypass surgery involving mini-	HCPCS	Procedure
	thoracotomy or mini-sternotomy surgery, performed under direct vision; using		
	single arterial and venous graft(s), single venous graft		
S2209	Minimally invasive direct coronary artery bypass surgery involving mini-	HCPCS	Procedure
	thoracotomy or mini-sternotomy surgery, performed under direct vision; using 2		
	arterial grafts and single venous graft		
V45.81	Postprocedural aortocoronary bypass status	ICD-9-CM	Diagnosis
	Percutaneous Coronary Intervention		
00.66	Percutaneous transluminal coronary angioplasty [PTCA]	ICD-9-CM	Procedure
17.55	Transluminal coronary atherectomy	ICD-9-CM	Procedure
36.01	Single vessel percutaneous transluminal coronary angioplasty [PTCA] or coronary	ICD-9-CM	Procedure
	atherectomy without mention of thrombolytic agent		
36.02	Single vessel percutaneous transluminal coronary angioplasty [PTCA] or coronary	ICD-9-CM	Procedure
	atherectomy with thrombolytic agent		
36.03	Open chest coronary artery angioplasty	ICD-9-CM	Procedure
36.04	Intracoronary artery thrombolytic infusion	ICD-9-CM	Procedure
36.05	Multiple vessel (percutaneous) transluminal coronary angioplasty [PTCA] or	ICD-9-CM	Procedure
	coronary atherectomy performed during the same operation, with or without		
	mention of thrombolytic agent		
36.06	Insertion of non-drug-eluting coronary artery stent(s)	ICD-9-CM	Procedure
36.07	Insertion of drug-eluting coronary artery stent(s)	ICD-9-CM	Procedure
36.09	Other removal of coronary artery obstruction	ICD-9-CM	Procedure
37.22	Left heart cardiac catheterization	ICD-9-CM	Procedure
37.23	Combined right and left heart cardiac catheterization	ICD-9-CM	Procedure
88.50	Angiocardiography, not otherwise specified	ICD-9-CM	Procedure
88.51	Angiocardiography of venae cavae	ICD-9-CM	Procedure
88.52	Angiocardiography of right heart structures	ICD-9-CM	Procedure
88.53	Angiocardiography of left heart structures	ICD-9-CM	Procedure
88.54	Combined right and left heart angiocardiography	ICD-9-CM	Procedure
88.55	Coronary arteriography using single catheter	ICD-9-CM	Procedure
88.56	Coronary arteriography using two catheters	ICD-9-CM	Procedure
88.57	Other and unspecified coronary arteriography	ICD-9-CM	Procedure
88.58	Negative-contrast cardiac roentgenography	ICD-9-CM	Procedure
88.59	Intra-operative coronary fluorescence vascular angiography	ICD-9-CM	Procedure
92973	Percutaneous transluminal coronary thrombectomy mechanical (List separately in addition to code for primary procedure)	CPT-4	Procedure
92974	Transcatheter placement of radiation delivery device for subsequent coronary	CPT-4	Procedure
	intravascular brachytherapy (List separately in addition to code for primary		··· -
	procedure)		

cder_mpl2r_wp008 Page 122 of 223



Code	Description	Code Type	Code Category
92977	Thrombolysis, coronary; by intravenous infusion	CPT-4	Procedure
92980	Transcatheter placement of an intracoronary stent(s), percutaneous, with or without other therapeutic intervention, any method; single vessel	CPT-4	Procedure
92981	Transcatheter placement of an intracoronary stent(s), percutaneous, with or without other therapeutic intervention, any method; each additional vessel (List separately in addition to code for primary procedure)	CPT-4	Procedure
92982	Percutaneous transluminal coronary balloon angioplasty; single vessel	CPT-4	Procedure
92984	Percutaneous transluminal coronary balloon angioplasty; each additional vessel (List separately in addition to code for primary procedure)	CPT-4	Procedure
92987	Percutaneous balloon valvuloplasty; mitral valve	CPT-4	Procedure
92995	Percutaneous transluminal coronary atherectomy, by mechanical or other method, with or without balloon angioplasty; single vessel	CPT-4	Procedure
92996	Percutaneous transluminal coronary atherectomy, by mechanical or other method, with or without balloon angioplasty; each additional vessel (List separately in addition to code for primary procedure)	CPT-4	Procedure
G0290	Transcatheter placement of a drug eluting intracoronary stent(s), percutaneous, with or without other therapeutic intervention, any method; single vessel	HCPCS	Procedure
G0291	Transcatheter placement of a drug eluting intracoronary stent(s), percutaneous, with or without other therapeutic intervention, any method; each additional vessel	HCPCS	Procedure
V45.82	Postprocedural percutaneous transluminal coronary angioplasty status	ICD-9-CM	Diagnosis
V45.82	Postprocedural percutaneous transluminal coronary angioplasty status Carotid Revascularization Procedure	ICD-9-CM	Diagnosis
V45.82			Diagnosis
V45.82 00.61	Carotid Revascularization Procedure		Diagnosis Procedure
	Carotid Revascularization Procedure Carotid Endarterectomy, Stenting, Angioplasty or Atherectom	ΙΥ	_
00.61	Carotid Revascularization Procedure Carotid Endarterectomy, Stenting, Angioplasty or Atherectom Percutaneous angioplasty of extracranial vessel(s)	ICD-9-CM	Procedure
00.61 00.63	Carotid Revascularization Procedure Carotid Endarterectomy, Stenting, Angioplasty or Atherectom Percutaneous angioplasty of extracranial vessel(s) Percutaneous insertion of carotid artery stent(s) Transcatheter placement of extracranial vertebral artery stent(s), including	ICD-9-CM ICD-9-CM	Procedure Procedure
00.61 00.63 0075T	Carotid Revascularization Procedure Carotid Endarterectomy, Stenting, Angioplasty or Atherectom Percutaneous angioplasty of extracranial vessel(s) Percutaneous insertion of carotid artery stent(s) Transcatheter placement of extracranial vertebral artery stent(s), including radiologic supervision and interpretation, open or percutaneous; initial vessel Transcatheter placement of extracranial vertebral artery stent(s), including radiologic supervision and interpretation, open or percutaneous; each additional	ICD-9-CM ICD-9-CM CPT Category III CPT Category III	Procedure Procedure Procedure
00.61 00.63 0075T	Carotid Endarterectomy, Stenting, Angioplasty or Atherectom Percutaneous angioplasty of extracranial vessel(s) Percutaneous insertion of carotid artery stent(s) Transcatheter placement of extracranial vertebral artery stent(s), including radiologic supervision and interpretation, open or percutaneous; initial vessel Transcatheter placement of extracranial vertebral artery stent(s), including radiologic supervision and interpretation, open or percutaneous; each additional vessel (List separately in addition to code for primary procedure) Thromboendarterectomy, including patch graft, if performed; carotid, vertebral,	ICD-9-CM ICD-9-CM CPT Category III CPT Category III	Procedure Procedure Procedure Procedure
00.61 00.63 0075T 0076T	Carotid Endarterectomy, Stenting, Angioplasty or Atherectom Percutaneous angioplasty of extracranial vessel(s) Percutaneous insertion of carotid artery stent(s) Transcatheter placement of extracranial vertebral artery stent(s), including radiologic supervision and interpretation, open or percutaneous; initial vessel Transcatheter placement of extracranial vertebral artery stent(s), including radiologic supervision and interpretation, open or percutaneous; each additional vessel (List separately in addition to code for primary procedure) Thromboendarterectomy, including patch graft, if performed; carotid, vertebral, subclavian, by neck incision Reoperation, carotid, thromboendarterectomy, more than 1 month after	IV ICD-9-CM ICD-9-CM CPT Category III CPT Category III	Procedure Procedure Procedure Procedure

cder_mpl2r_wp008 Page 123 of 223



Code	Description	Code Type	Code Category
37215	Transcatheter placement of intravascular stent(s), cervical carotid artery, open or percutaneous, including angioplasty, when performed, and radiological supervision and interpretation; with distal embolic protection	CPT-4	Procedure
37216	Transcatheter placement of intravascular stent(s), cervical carotid artery, open or percutaneous, including angioplasty, when performed, and radiological supervision and interpretation; without distal embolic protection	CPT-4	Procedure
38.11	Endarterectomy of intracranial vessels	ICD-9-CM	Procedure
38.12	Endarterectomy of other vessels of head and neck	ICD-9-CM	Procedure
S2211	Transcatheter placement of intravascular stent(s), carotid artery, percutaneous, unilateral (if performed bilaterally, use-50 modifier)	HCPCS	Procedure
	Carotid Bypass		
39.28	Extracranial-intracranial (EC-IC) vascular bypass	ICD-9-CM	Procedure
	Lower Extremity Revascularization Procedure		
	Lower Extremity Endarterectomy, Stenting, Angioplasty or Arthere	ectomy	
35454	Transluminal balloon angioplasty, open; iliac	CPT-4	Procedure
35456	Transluminal balloon angioplasty, open; femoral-popliteal	CPT-4	Procedure
35459	Transluminal balloon angioplasty, open; tibioperoneal trunk and branches	CPT-4	Procedure
35470	Transluminal balloon angioplasty, percutaneous; tibioperoneal trunk or branches, each vessel	CPT-4	Procedure
35473	Transluminal balloon angioplasty, percutaneous; iliac	CPT-4	Procedure
35474	Transluminal balloon angioplasty, percutaneous; femoral-popliteal	CPT-4	Procedure
35482	Transluminal peripheral atherectomy, open; iliac	CPT-4	Procedure
35483	Transluminal peripheral atherectomy, open; femoral-popliteal	CPT-4	Procedure
35492	Transluminal peripheral atherectomy, percutaneous; iliac	CPT-4	Procedure
35493	Transluminal peripheral atherectomy, percutaneous; femoral-popliteal	CPT-4	Procedure
35495	Transluminal peripheral atherectomy, percutaneous; tibioperoneal trunk and branches	CPT-4	Procedure
37207	Transcatheter placement of an intravascular stent(s) (except coronary, carotid, vertebral, iliac and lower extremity arteries), open; initial vessel	CPT-4	Procedure
37208	Transcatheter placement of an intravascular stent(s) (except coronary, carotid, vertebral, iliac and lower extremity arteries), open; each additional vessel (List separately in addition to code for primary procedure)	CPT-4	Procedure
37220	Revascularization, endovascular, open or percutaneous, iliac artery, unilateral, initial vessel; with transluminal angioplasty	CPT-4	Procedure
37221	Revascularization, endovascular, open or percutaneous, iliac artery, unilateral, initial vessel; with transluminal stent placement(s), includes angioplasty within the same vessel, when performed	CPT-4	Procedure
37222	Revascularization, endovascular, open or percutaneous, iliac artery, each additional ipsilateral iliac vessel; with transluminal angioplasty (List separately in addition to code for primary procedure)	CPT-4	Procedure

cder_mpl2r_wp008 Page 124 of 223



Code	Description	Code Type	Code Category
37223	Revascularization, endovascular, open or percutaneous, iliac artery, each additional ipsilateral iliac vessel; with transluminal stent placement(s), includes angioplasty within the same vessel, when performed (List separately in addition to code for primary procedure)	CPT-4	Procedure
37224	Revascularization, endovascular, open or percutaneous, femoral, popliteal artery(s), unilateral; with transluminal angioplasty	CPT-4	Procedure
37225	Revascularization, endovascular, open or percutaneous, femoral, popliteal artery(s), unilateral; with atherectomy, includes angioplasty within the same vessel, when performed	CPT-4	Procedure
37226	Revascularization, endovascular, open or percutaneous, femoral, popliteal artery(s), unilateral; with transluminal stent placement(s), includes angioplasty within the same vessel, when performed	CPT-4	Procedure
37227	Revascularization, endovascular, open or percutaneous, femoral, popliteal artery(s), unilateral; with transluminal stent placement(s) and atherectomy, includes angioplasty within the same vessel, when performed	CPT-4	Procedure
37228	Revascularization, endovascular, open or percutaneous, tibial, peroneal artery, unilateral, initial vessel; with transluminal angioplasty	CPT-4	Procedure
37229	Revascularization, endovascular, open or percutaneous, tibial, peroneal artery, unilateral, initial vessel; with atherectomy, includes angioplasty within the same vessel, when performed	CPT-4	Procedure
37230	Revascularization, endovascular, open or percutaneous, tibial, peroneal artery, unilateral, initial vessel; with transluminal stent placement(s), includes angioplasty within the same vessel, when performed	CPT-4	Procedure
37231	Revascularization, endovascular, open or percutaneous, tibial, peroneal artery, unilateral, initial vessel; with transluminal stent placement(s) and atherectomy, includes angioplasty within the same vessel, when performed	CPT-4	Procedure
37232	Revascularization, endovascular, open or percutaneous, tibial/peroneal artery, unilateral, each additional vessel; with transluminal angioplasty (List separately in addition to code for primary procedure)	CPT-4	Procedure
37233	Revascularization, endovascular, open or percutaneous, tibial/peroneal artery, unilateral, each additional vessel; with atherectomy, includes angioplasty within the same vessel, when performed (List separately in addition to code for primary procedure)	CPT-4	Procedure
37234	Revascularization, endovascular, open or percutaneous, tibial/peroneal artery, unilateral, each additional vessel; with transluminal stent placement(s), includes angioplasty within the same vessel, when performed (List separately in addition to code for primary procedure)	CPT-4	Procedure
37235	Revascularization, endovascular, open or percutaneous, tibial/peroneal artery, unilateral, each additional vessel; with transluminal stent placement(s) and atherectomy, includes angioplasty within the same vessel, when performed (List separately in addition to code for primary procedure)	CPT-4	Procedure
38.10	Endarterectomy, unspecified site	ICD-9-CM	Procedure

cder_mpl2r_wp008 Page 125 of 223



Code	Description	Code Type	Code Category
38.18	Endarterectomy of lower limb arteries	ICD-9-CM	Procedure
	Lower Extremity Bypass		
35666	Bypass graft, with other than vein; femoral-anterior tibial, posterior tibial, or peroneal artery	CPT-4	Procedure
35351	Thromboendarterectomy, including patch graft, if performed; iliac	CPT-4	Procedure
35355	Thromboendarterectomy, including patch graft, if performed; iliofemoral	CPT-4	Procedure
35361	Thromboendarterectomy, including patch graft, if performed; combined aortoiliac	CPT-4	Procedure
35363	Thromboendarterectomy, including patch graft, if performed; combined aortoiliofemoral	CPT-4	Procedure
35371	Thromboendarterectomy, including patch graft, if performed; common femoral	CPT-4	Procedure
35372	Thromboendarterectomy, including patch graft, if performed; deep (profunda) femoral	CPT-4	Procedure
35521	Bypass graft, with vein; axillary-femoral	CPT-4	Procedure
35533	Bypass graft, with vein; axillary-femoral-femoral	CPT-4	Procedure
35541	Bypass graft, with vein; aortoiliac or bi-iliac	CPT-4	Procedure
35546	Bypass graft, with vein; aortofemoral or bifemoral	CPT-4	Procedure
35548	Bypass graft, with vein; aortoiliofemoral, unilateral	CPT-4	Procedure
35549	Bypass graft, with vein; aortoiliofemoral, bilateral	CPT-4	Procedure
35551	Bypass graft, with vein; aortofemoral-popliteal	CPT-4	Procedure
35556	Bypass graft, with vein; femoral-popliteal	CPT-4	Procedure
35558	Bypass graft, with vein; femoral-femoral	CPT-4	Procedure
35563	Bypass graft, with vein; ilioiliac	CPT-4	Procedure
35565	Bypass graft, with vein; iliofemoral	CPT-4	Procedure
35566	Bypass graft, with vein; femoral-anterior tibial, posterior tibial, peroneal artery or other distal vessels	CPT-4	Procedure
35570	Bypass graft, with vein; tibial-tibial, peroneal-tibial, or tibial/peroneal trunk-tibial	CPT-4	Procedure
35571	Bypass graft, with vein; popliteal-tibial, -peroneal artery or other distal vessels	CPT-4	Procedure
35582	In-situ vein bypass; aortofemoral-popliteal (only femoral-popliteal portion insitu)	CPT-4	Procedure
35583	In-situ vein bypass; femoral-popliteal	CPT-4	Procedure
35585	In-situ vein bypass; femoral-anterior tibial, posterior tibial, or peroneal artery	CPT-4	Procedure
35587	In-situ vein bypass; popliteal-tibial, peroneal	CPT-4	Procedure
35621	Bypass graft, with other than vein; axillary-femoral	CPT-4	Procedure
35623	Bypass graft, with other than vein; axillary-popliteal or -tibial	CPT-4	Procedure
35637	Bypass graft, with other than vein; aortoiliac	CPT-4	Procedure
35638	Bypass graft, with other than vein; aortobi-iliac	CPT-4	Procedure
35641	Bypass graft, with other than vein; aortoiliac or bi-iliac	CPT-4	Procedure
35646	Bypass graft, with other than vein; aortobifemoral	CPT-4	Procedure
35647	Bypass graft, with other than vein; aortofemoral	CPT-4	Procedure
35651	Bypass graft, with other than vein; aortofemoral-popliteal	CPT-4	Procedure
3303I	27 pass brait, with other than vein, auttoremoral populear		rroccuare

cder_mpl2r_wp008 Page 126 of 223



Code	Description	Code Type	Code Category
35654	Bypass graft, with other than vein; axillary-femoral-femoral	CPT-4	Procedure
35656	Bypass graft, with other than vein; femoral-popliteal	CPT-4	Procedure
35661	Bypass graft, with other than vein; femoral-femoral	CPT-4	Procedure
35663	Bypass graft, with other than vein; ilioiliac	CPT-4	Procedure
35665	Bypass graft, with other than vein; iliofemoral	CPT-4	Procedure
35671	Bypass graft, with other than vein; popliteal-tibial or -peroneal artery	CPT-4	Procedure
35681	Bypass graft; composite, prosthetic and vein (List separately in addition to code for primary procedure)	CPT-4	Procedure
35682	Bypass graft; autogenous composite, 2 segments of veins from 2 locations (List separately in addition to code for primary procedure)	CPT-4	Procedure
35683	Bypass graft; autogenous composite, 3 or more segments of vein from 2 or more locations (List separately in addition to code for primary procedure)	CPT-4	Procedure
35879	Revision, lower extremity arterial bypass, without thrombectomy, open; with vein patch angioplasty	CPT-4	Procedure
39.25	Aorta-iliac-femoral bypass	ICD-9-CM	Procedure
39.29	Other (peripheral) vascular shunt or bypass	ICD-9-CM	Procedure
	Lower Extremity Amputation		
27295	Disarticulation of hip	CPT-4	Procedure
27590	Amputation, thigh, through femur, any level;	CPT-4	Procedure
27591	Amputation, thigh, through femur, any level; immediate fitting technique including first cast	CPT-4	Procedure
27592	Amputation, thigh, through femur, any level; open, circular (guillotine)	CPT-4	Procedure
27598	Disarticulation at knee	CPT-4	Procedure
27880	Amputation, leg, through tibia and fibula;	CPT-4	Procedure
27881	Amputation, leg, through tibia and fibula; with immediate fitting technique including application of first cast	CPT-4	Procedure
27882	Amputation, leg, through tibia and fibula; open, circular (guillotine)	CPT-4	Procedure
27888	Amputation, ankle, through malleoli of tibia and fibula (eg, Syme, Pirogoff type procedures), with plastic closure and resection of nerves	CPT-4	Procedure
27889	Ankle disarticulation	CPT-4	Procedure
28800	Amputation, foot; midtarsal (eg, Chopart type procedure)	CPT-4	Procedure
28805	Amputation, foot; transmetatarsal	CPT-4	Procedure
28810	Amputation, metatarsal, with toe, single	CPT-4	Procedure
28820	Amputation, toe; metatarsophalangeal joint	CPT-4	Procedure
28825	Amputation, toe; interphalangeal joint	CPT-4	Procedure
84.10	Lower limb amputation, not otherwise specified	ICD-9-CM	Procedure
84.11	Amputation of toe	ICD-9-CM	Procedure
84.12	Amputation through foot	ICD-9-CM	Procedure
84.13	Disarticulation of ankle	ICD-9-CM	Procedure
84.14	Amputation of ankle through malleoli of tibia and fibula	ICD-9-CM	Procedure
84.15	Other amputation below knee	ICD-9-CM	Procedure
84.16	Disarticulation of knee	ICD-9-CM	Procedure
84.17	Amputation above knee	ICD-9-CM	Procedure
	Comorbidity	<u> </u>	

cder_mpl2r_wp008 Page 127 of 223



Code	Description	Code Type	Code Category
	Asthma		
493	Asthma	ICD-9-CM	Diagnosis
493.0	Extrinsic asthma	ICD-9-CM	Diagnosis
493.00	Extrinsic asthma, unspecified	ICD-9-CM	Diagnosis
493.01	Extrinsic asthma with status asthmaticus	ICD-9-CM	Diagnosis
493.02	Extrinsic asthma, with (acute) exacerbation	ICD-9-CM	Diagnosis
493.1	Intrinsic asthma	ICD-9-CM	Diagnosis
493.10	Intrinsic asthma, unspecified	ICD-9-CM	Diagnosis
493.11	Intrinsic asthma with status asthmaticus	ICD-9-CM	Diagnosis
493.12	Intrinsic asthma, with (acute) exacerbation	ICD-9-CM	Diagnosis
493.2	Chronic obstructive asthma	ICD-9-CM	Diagnosis
493.20	Chronic obstructive asthma, unspecified	ICD-9-CM	Diagnosis
493.21	Chronic obstructive asthma with status asthmaticus	ICD-9-CM	Diagnosis
493.22	Chronic obstructive asthma, with (acute) exacerbation	ICD-9-CM	Diagnosis
493.8	Other forms of asthma	ICD-9-CM	Diagnosis
493.81	Exercise induced bronchospasm	ICD-9-CM	Diagnosis
493.82	Cough variant asthma	ICD-9-CM	Diagnosis
493.9	Unspecified asthma	ICD-9-CM	Diagnosis
493.90	Asthma, unspecified, unspecified status	ICD-9-CM	Diagnosis
493.91	Asthma, unspecified with status asthmaticus	ICD-9-CM	Diagnosis
493.92	Asthma, unspecified, with (acute) exacerbation	ICD-9-CM	Diagnosis
	Cancer (Excluding Non-Melanoma Skin Cancer)		
140	Malignant neoplasm of lip	ICD-9-CM	Diagnosis
140.0	Malignant neoplasm of upper lip, vermilion border	ICD-9-CM	Diagnosis
140.1	Malignant neoplasm of lower lip, vermilion border	ICD-9-CM	Diagnosis
140.3	Malignant neoplasm of upper lip, inner aspect	ICD-9-CM	Diagnosis
140.4	Malignant neoplasm of lower lip, inner aspect	ICD-9-CM	Diagnosis
140.5	Malignant neoplasm of lip, inner aspect, unspecified as to upper or lower	ICD-9-CM	Diagnosis
140.6	Malignant neoplasm of commissure of lip	ICD-9-CM	Diagnosis
140.8	Malignant neoplasm of other sites of lip	ICD-9-CM	Diagnosis
140.9	Malignant neoplasm of lip, vermilion border, unspecified as to upper or lower	ICD-9-CM	Diagnosis
141	Malignant neoplasm of tongue	ICD-9-CM	Diagnosis
141.0	Malignant neoplasm of base of tongue	ICD-9-CM	Diagnosis
141.1	Malignant neoplasm of dorsal surface of tongue	ICD-9-CM	Diagnosis
141.2	Malignant neoplasm of tip and lateral border of tongue	ICD-9-CM	Diagnosis
141.3	Malignant neoplasm of ventral surface of tongue	ICD-9-CM	Diagnosis
141.4	Malignant neoplasm of anterior two-thirds of tongue, part unspecified	ICD-9-CM	Diagnosis
141.5	Malignant neoplasm of junctional zone of tongue	ICD-9-CM	Diagnosis
141.6	Malignant neoplasm of lingual tonsil	ICD-9-CM	Diagnosis
141.8	Malignant neoplasm of other sites of tongue	ICD-9-CM	Diagnosis
141.9	Malignant neoplasm of tongue, unspecified site	ICD-9-CM	Diagnosis
142	Malignant neoplasm of major salivary glands	ICD-9-CM	Diagnosis
142.0	Malignant neoplasm of parotid gland	ICD-9-CM	Diagnosis
142.1	Malignant neoplasm of submandibular gland	ICD-9-CM	Diagnosis
_ T	mangrane reopiasin of sasmanaisalar glana	CD 5 CIVI	PiaPilosis

cder_mpl2r_wp008 Page 128 of 223



Code	Description	Code Type	Code Category
142.2	Malignant neoplasm of sublingual gland	ICD-9-CM	Diagnosis
142.8	Malignant neoplasm of other major salivary glands	ICD-9-CM	Diagnosis
142.9	Malignant neoplasm of salivary gland, unspecified	ICD-9-CM	Diagnosis
143	Malignant neoplasm of gum	ICD-9-CM	Diagnosis
143.0	Malignant neoplasm of upper gum	ICD-9-CM	Diagnosis
143.1	Malignant neoplasm of lower gum	ICD-9-CM	Diagnosis
143.8	Malignant neoplasm of other sites of gum	ICD-9-CM	Diagnosis
143.9	Malignant neoplasm of gum, unspecified site	ICD-9-CM	Diagnosis
144	Malignant neoplasm of floor of mouth	ICD-9-CM	Diagnosis
144.0	Malignant neoplasm of anterior portion of floor of mouth	ICD-9-CM	Diagnosis
144.1	Malignant neoplasm of lateral portion of floor of mouth	ICD-9-CM	Diagnosis
144.8	Malignant neoplasm of other sites of floor of mouth	ICD-9-CM	Diagnosis
144.9	Malignant neoplasm of floor of mouth, part unspecified	ICD-9-CM	Diagnosis
145	Malignant neoplasm of other and unspecified parts of mouth	ICD-9-CM	Diagnosis
145.0	Malignant neoplasm of cheek mucosa	ICD-9-CM	Diagnosis
145.1	Malignant neoplasm of vestibule of mouth	ICD-9-CM	Diagnosis
145.2	Malignant neoplasm of hard palate	ICD-9-CM	Diagnosis
145.3	Malignant neoplasm of soft palate	ICD-9-CM	Diagnosis
145.4	Malignant neoplasm of uvula	ICD-9-CM	Diagnosis
145.5	Malignant neoplasm of palate, unspecified	ICD-9-CM	Diagnosis
145.6	Malignant neoplasm of retromolar area	ICD-9-CM	Diagnosis
145.8	Malignant neoplasm of other specified parts of mouth	ICD-9-CM	Diagnosis
145.9	Malignant neoplasm of mouth, unspecified site	ICD-9-CM	Diagnosis
146	Malignant neoplasm of oropharynx	ICD-9-CM	Diagnosis
146.0	Malignant neoplasm of tonsil	ICD-9-CM	Diagnosis
146.1	Malignant neoplasm of tonsillar fossa	ICD-9-CM	Diagnosis
146.2	Malignant neoplasm of tonsillar pillars (anterior) (posterior)	ICD-9-CM	Diagnosis
146.3	Malignant neoplasm of vallecula	ICD-9-CM	Diagnosis
146.4	Malignant neoplasm of anterior aspect of epiglottis	ICD-9-CM	Diagnosis
146.5	Malignant neoplasm of junctional region of oropharynx	ICD-9-CM	Diagnosis
146.6	Malignant neoplasm of lateral wall of oropharynx	ICD-9-CM	Diagnosis
146.7	Malignant neoplasm of posterior wall of oropharynx	ICD-9-CM	Diagnosis
146.8	Malignant neoplasm of other specified sites of oropharynx	ICD-9-CM	Diagnosis
146.9	Malignant neoplasm of oropharynx, unspecified site	ICD-9-CM	Diagnosis
147	Malignant neoplasm of nasopharynx	ICD-9-CM	Diagnosis
147.0	Malignant neoplasm of superior wall of nasopharynx	ICD-9-CM	Diagnosis
147.1	Malignant neoplasm of posterior wall of nasopharynx	ICD-9-CM	Diagnosis
147.2	Malignant neoplasm of lateral wall of nasopharynx	ICD-9-CM	Diagnosis
147.3	Malignant neoplasm of anterior wall of nasopharynx	ICD-9-CM	Diagnosis
147.8	Malignant neoplasm of other specified sites of nasopharynx	ICD-9-CM	Diagnosis
147.9	Malignant neoplasm of nasopharynx, unspecified site	ICD-9-CM	Diagnosis
148	Malignant neoplasm of hypopharynx	ICD-9-CM	Diagnosis
148.0	Malignant neoplasm of postcricoid region of hypopharynx	ICD-9-CM	Diagnosis
148.1	Malignant neoplasm of pyriform sinus	ICD-9-CM	Diagnosis
148.2	Malignant neoplasm of aryepiglottic fold, hypopharyngeal aspect	ICD-9-CM	Diagnosis

cder_mpl2r_wp008 Page 129 of 223



Code	Description	Code Type	Code Category
148.3	Malignant neoplasm of posterior hypopharyngeal wall	ICD-9-CM	Diagnosis
148.8	Malignant neoplasm of other specified sites of hypopharynx	ICD-9-CM	Diagnosis
148.9	Malignant neoplasm of hypopharynx, unspecified site	ICD-9-CM	Diagnosis
149	Malignant neoplasm of other and ill-defined sites within the lip, oral cavity, and pharynx	ICD-9-CM	Diagnosis
149.0	Malignant neoplasm of pharynx, unspecified	ICD-9-CM	Diagnosis
149.1	Malignant neoplasm of Waldeyer's ring	ICD-9-CM	Diagnosis
149.8	Malignant neoplasm of other sites within the lip and oral cavity	ICD-9-CM	Diagnosis
149.9	Malignant neoplasm of ill-defined sites of lip and oral cavity	ICD-9-CM	Diagnosis
150	Malignant neoplasm of esophagus	ICD-9-CM	Diagnosis
150.0	Malignant neoplasm of cervical esophagus	ICD-9-CM	Diagnosis
150.1	Malignant neoplasm of thoracic esophagus	ICD-9-CM	Diagnosis
150.2	Malignant neoplasm of abdominal esophagus	ICD-9-CM	Diagnosis
150.3	Malignant neoplasm of upper third of esophagus	ICD-9-CM	Diagnosis
150.4	Malignant neoplasm of middle third of esophagus	ICD-9-CM	Diagnosis
150.5	Malignant neoplasm of lower third of esophagus	ICD-9-CM	Diagnosis
150.8	Malignant neoplasm of other specified part of esophagus	ICD-9-CM	Diagnosis
150.9	Malignant neoplasm of esophagus, unspecified site	ICD-9-CM	Diagnosis
151	Malignant neoplasm of stomach	ICD-9-CM	Diagnosis
151.0	Malignant neoplasm of cardia	ICD-9-CM	Diagnosis
151.1	Malignant neoplasm of pylorus	ICD-9-CM	Diagnosis
151.2	Malignant neoplasm of pyloric antrum	ICD-9-CM	Diagnosis
151.3	Malignant neoplasm of fundus of stomach	ICD-9-CM	Diagnosis
151.4	Malignant neoplasm of body of stomach	ICD-9-CM	Diagnosis
151.5	Malignant neoplasm of lesser curvature of stomach, unspecified	ICD-9-CM	Diagnosis
151.6	Malignant neoplasm of greater curvature of stomach, unspecified	ICD-9-CM	Diagnosis
151.8	Malignant neoplasm of other specified sites of stomach	ICD-9-CM	Diagnosis
151.9	Malignant neoplasm of stomach, unspecified site	ICD-9-CM	Diagnosis
152	Malignant neoplasm of small intestine, including duodenum	ICD-9-CM	Diagnosis
152.0	Malignant neoplasm of duodenum	ICD-9-CM	Diagnosis
152.1	Malignant neoplasm of jejunum	ICD-9-CM	Diagnosis
152.2	Malignant neoplasm of ileum	ICD-9-CM	Diagnosis
152.3	Malignant neoplasm of Meckel's diverticulum	ICD-9-CM	Diagnosis
152.8	Malignant neoplasm of other specified sites of small intestine	ICD-9-CM	Diagnosis
152.9	Malignant neoplasm of small intestine, unspecified site	ICD-9-CM	Diagnosis
153	Malignant neoplasm of colon	ICD-9-CM	Diagnosis
153.0	Malignant neoplasm of hepatic flexure	ICD-9-CM	Diagnosis
153.1	Malignant neoplasm of transverse colon	ICD-9-CM	Diagnosis
153.2	Malignant neoplasm of descending colon	ICD-9-CM	Diagnosis
153.3	Malignant neoplasm of sigmoid colon	ICD-9-CM	Diagnosis
153.4	Malignant neoplasm of cecum	ICD-9-CM	Diagnosis
153.5	Malignant neoplasm of appendix	ICD-9-CM	Diagnosis
153.6	Malignant neoplasm of ascending colon	ICD-9-CM	Diagnosis
153.7	Malignant neoplasm of splenic flexure	ICD-9-CM	Diagnosis
153.8	Malignant neoplasm of other specified sites of large intestine	ICD-9-CM	Diagnosis

cder_mpl2r_wp008 Page 130 of 223



Code	Description	Code Type	Code Category
153.9	Malignant neoplasm of colon, unspecified site	ICD-9-CM	Diagnosis
154	Malignant neoplasm of rectum, rectosigmoid junction, and anus	ICD-9-CM	Diagnosis
154.0	Malignant neoplasm of rectosigmoid junction	ICD-9-CM	Diagnosis
154.1	Malignant neoplasm of rectum	ICD-9-CM	Diagnosis
154.2	Malignant neoplasm of anal canal	ICD-9-CM	Diagnosis
154.3	Malignant neoplasm of anus, unspecified site	ICD-9-CM	Diagnosis
154.8	Malignant neoplasm of other sites of rectum, rectosigmoid junction, and anus	ICD-9-CM	Diagnosis
155	Malignant neoplasm of liver and intrahepatic bile ducts	ICD-9-CM	Diagnosis
155.0	Malignant neoplasm of liver, primary	ICD-9-CM	Diagnosis
155.1	Malignant neoplasm of intrahepatic bile ducts	ICD-9-CM	Diagnosis
155.2	Malignant neoplasm of liver, not specified as primary or secondary	ICD-9-CM	Diagnosis
156	Malignant neoplasm of gallbladder and extrahepatic bile ducts	ICD-9-CM	Diagnosis
156.0	Malignant neoplasm of gallbladder	ICD-9-CM	Diagnosis
156.1	Malignant neoplasm of extrahepatic bile ducts	ICD-9-CM	Diagnosis
156.2	Malignant neoplasm of ampulla of Vater	ICD-9-CM	Diagnosis
156.8	Malignant neoplasm of other specified sites of gallbladder and extrahepatic bile ducts	ICD-9-CM	Diagnosis
156.9	Malignant neoplasm of biliary tract, part unspecified site	ICD-9-CM	Diagnosis
157	Malignant neoplasm of pancreas	ICD-9-CM	Diagnosis
157.0	Malignant neoplasm of head of pancreas	ICD-9-CM	Diagnosis
157.1	Malignant neoplasm of body of pancreas	ICD-9-CM	Diagnosis
157.2	Malignant neoplasm of tail of pancreas	ICD-9-CM	Diagnosis
157.3	Malignant neoplasm of pancreatic duct	ICD-9-CM	Diagnosis
157.4	Malignant neoplasm of islets of Langerhans	ICD-9-CM	Diagnosis
157.8	Malignant neoplasm of other specified sites of pancreas	ICD-9-CM	Diagnosis
157.9	Malignant neoplasm of pancreas, part unspecified	ICD-9-CM	Diagnosis
158	Malignant neoplasm of retroperitoneum and peritoneum	ICD-9-CM	Diagnosis
158.0	Malignant neoplasm of retroperitoneum	ICD-9-CM	Diagnosis
158.8	Malignant neoplasm of specified parts of peritoneum	ICD-9-CM	Diagnosis
158.9	Malignant neoplasm of peritoneum, unspecified	ICD-9-CM	Diagnosis
159	Malignant neoplasm of other and ill-defined sites within the digestive organs and peritoneum	ICD-9-CM	Diagnosis
159.0	Malignant neoplasm of intestinal tract, part unspecified	ICD-9-CM	Diagnosis
159.1	Malignant neoplasm of spleen, not elsewhere classified	ICD-9-CM	Diagnosis
159.8	Malignant neoplasm of other sites of digestive system and intra-abdominal organs	ICD-9-CM	Diagnosis
159.9	Malignant neoplasm of ill-defined sites of digestive organs and peritoneum	ICD-9-CM	Diagnosis
160	Malignant neoplasm of nasal cavities, middle ear, and accessory sinuses	ICD-9-CM	Diagnosis
160.0	Malignant neoplasm of nasal cavities	ICD-9-CM	Diagnosis
160.1	Malignant neoplasm of auditory tube, middle ear, and mastoid air cells	ICD-9-CM	Diagnosis
160.2	Malignant neoplasm of maxillary sinus	ICD-9-CM	Diagnosis
160.3	Malignant neoplasm of ethmoidal sinus	ICD-9-CM	Diagnosis
160.4	Malignant neoplasm of frontal sinus	ICD-9-CM	Diagnosis

cder_mpl2r_wp008 Page 131 of 223



Code	Description	Code Type	Code Category
160.5	Malignant neoplasm of sphenoidal sinus	ICD-9-CM	Diagnosis
160.8	Malignant neoplasm of other sites of nasal cavities, middle ear, and accessory sinuses	ICD-9-CM	Diagnosis
160.9	Malignant neoplasm of site of nasal cavities, middle ear, and accessory sinus, unspecified site	ICD-9-CM	Diagnosis
161	Malignant neoplasm of larynx	ICD-9-CM	Diagnosis
161.0	Malignant neoplasm of glottis	ICD-9-CM	Diagnosis
161.1	Malignant neoplasm of supraglottis	ICD-9-CM	Diagnosis
161.2	Malignant neoplasm of subglottis	ICD-9-CM	Diagnosis
161.3	Malignant neoplasm of laryngeal cartilages	ICD-9-CM	Diagnosis
161.8	Malignant neoplasm of other specified sites of larynx	ICD-9-CM	Diagnosis
161.9	Malignant neoplasm of larynx, unspecified site	ICD-9-CM	Diagnosis
162	Malignant neoplasm of trachea, bronchus, and lung	ICD-9-CM	Diagnosis
162.0	Malignant neoplasm of trachea	ICD-9-CM	Diagnosis
162.2	Malignant neoplasm of main bronchus	ICD-9-CM	Diagnosis
162.3	Malignant neoplasm of upper lobe, bronchus, or lung	ICD-9-CM	Diagnosis
162.4	Malignant neoplasm of middle lobe, bronchus, or lung	ICD-9-CM	Diagnosis
162.5	Malignant neoplasm of lower lobe, bronchus, or lung	ICD-9-CM	Diagnosis
162.8	Malignant neoplasm of other parts of bronchus or lung	ICD-9-CM	Diagnosis
162.9	Malignant neoplasm of bronchus and lung, unspecified site	ICD-9-CM	Diagnosis
163	Malignant neoplasm of pleura	ICD-9-CM	Diagnosis
163.0	Malignant neoplasm of parietal pleura	ICD-9-CM	Diagnosis
163.1	Malignant neoplasm of visceral pleura	ICD-9-CM	Diagnosis
163.8	Malignant neoplasm of other specified sites of pleura	ICD-9-CM	Diagnosis
163.9	Malignant neoplasm of pleura, unspecified site	ICD-9-CM	Diagnosis
164	Malignant neoplasm of thymus, heart, and mediastinum	ICD-9-CM	Diagnosis
164.0	Malignant neoplasm of thymus	ICD-9-CM	Diagnosis
164.1	Malignant neoplasm of heart	ICD-9-CM	Diagnosis
164.2	Malignant neoplasm of anterior mediastinum	ICD-9-CM	Diagnosis
164.3	Malignant neoplasm of posterior mediastinum	ICD-9-CM	Diagnosis
164.8	Malignant neoplasm of other parts of mediastinum	ICD-9-CM	Diagnosis
164.9	Malignant neoplasm of mediastinum, part unspecified	ICD-9-CM	Diagnosis
165	Malignant neoplasm of other and ill-defined sites within the respiratory system and intrathoracic organs	ICD-9-CM	Diagnosis
165.0	Malignant neoplasm of upper respiratory tract, part unspecified	ICD-9-CM	Diagnosis
165.8	Malignant neoplasm of other sites within the respiratory system and intrathoracic organs	ICD-9-CM	Diagnosis
165.9	Malignant neoplasm of ill-defined sites within the respiratory system	ICD-9-CM	Diagnosis
170	Malignant neoplasm of bone and articular cartilage	ICD-9-CM	Diagnosis
170.0	Malignant neoplasm of bones of skull and face, except mandible	ICD-9-CM	Diagnosis
170.1	Malignant neoplasm of mandible	ICD-9-CM	Diagnosis
170.2	Malignant neoplasm of vertebral column, excluding sacrum and coccyx	ICD-9-CM	Diagnosis
170.3	Malignant neoplasm of ribs, sternum, and clavicle	ICD-9-CM	Diagnosis
170.4	Malignant neoplasm of scapula and long bones of upper limb	ICD-9-CM	Diagnosis
170.5	Malignant neoplasm of short bones of upper limb	ICD-9-CM	Diagnosis

cder_mpl2r_wp008 Page 132 of 223



Category
nosis
osis
osis
osis
nosis
nosis
nosis
osis
nosis
osis
nosis

cder_mpl2r_wp008 Page 133 of 223



Code	Description	Code Type	Code Category
176.1	Kaposi's sarcoma of soft tissue	ICD-9-CM	Diagnosis
176.2	Kaposi's sarcoma of palate	ICD-9-CM	Diagnosis
176.3	Kaposi's sarcoma of gastrointestinal sites	ICD-9-CM	Diagnosis
176.4	Kaposi's sarcoma of lung	ICD-9-CM	Diagnosis
176.5	Kaposi's sarcoma of lymph nodes	ICD-9-CM	Diagnosis
176.8	Kaposi's sarcoma of other specified sites	ICD-9-CM	Diagnosis
176.9	Kaposi's sarcoma of unspecified site	ICD-9-CM	Diagnosis
179	Malignant neoplasm of uterus, part unspecified	ICD-9-CM	Diagnosis
180	Malignant neoplasm of cervix uteri	ICD-9-CM	Diagnosis
180.0	Malignant neoplasm of endocervix	ICD-9-CM	Diagnosis
180.1	Malignant neoplasm of exocervix	ICD-9-CM	Diagnosis
180.8	Malignant neoplasm of other specified sites of cervix	ICD-9-CM	Diagnosis
180.9	Malignant neoplasm of cervix uteri, unspecified site	ICD-9-CM	Diagnosis
181	Malignant neoplasm of placenta	ICD-9-CM	Diagnosis
182	Malignant neoplasm of body of uterus	ICD-9-CM	Diagnosis
182.0	Malignant neoplasm of corpus uteri, except isthmus	ICD-9-CM	Diagnosis
182.1	Malignant neoplasm of isthmus	ICD-9-CM	Diagnosis
182.8	Malignant neoplasm of other specified sites of body of uterus	ICD-9-CM	Diagnosis
183	Malignant neoplasm of ovary and other uterine adnexa	ICD-9-CM	Diagnosis
183.0	Malignant neoplasm of ovary	ICD-9-CM	Diagnosis
183.2	Malignant neoplasm of fallopian tube	ICD-9-CM	Diagnosis
183.3	Malignant neoplasm of broad ligament of uterus	ICD-9-CM	Diagnosis
183.4	Malignant neoplasm of parametrium of uterus	ICD-9-CM	Diagnosis
183.5	Malignant neoplasm of round ligament of uterus	ICD-9-CM	Diagnosis
183.8	Malignant neoplasm of other specified sites of uterine adnexa	ICD-9-CM	Diagnosis
183.9	Malignant neoplasm of uterine adnexa, unspecified site	ICD-9-CM	Diagnosis
184	Malignant neoplasm of other and unspecified female genital organs	ICD-9-CM	Diagnosis
184.0	Malignant neoplasm of vagina	ICD-9-CM	Diagnosis
184.1	Malignant neoplasm of labia majora	ICD-9-CM	Diagnosis
184.2	Malignant neoplasm of labia minora	ICD-9-CM	Diagnosis
184.3	Malignant neoplasm of clitoris	ICD-9-CM	Diagnosis
184.4	Malignant neoplasm of vulva, unspecified site	ICD-9-CM	Diagnosis
184.8	Malignant neoplasm of other specified sites of female genital organs	ICD-9-CM	Diagnosis
184.9	Malignant neoplasm of female genital organ, site unspecified	ICD-9-CM	Diagnosis
185	Malignant neoplasm of prostate	ICD-9-CM	Diagnosis
186	Malignant neoplasm of testis	ICD-9-CM	Diagnosis
186.0	Malignant neoplasm of undescended testis	ICD-9-CM	Diagnosis
186.9	Malignant neoplasm of other and unspecified testis	ICD-9-CM	Diagnosis
187	Malignant neoplasm of penis and other male genital organs	ICD-9-CM	Diagnosis
187.1	Malignant neoplasm of prepuce	ICD-9-CM	Diagnosis
187.2	Malignant neoplasm of glans penis	ICD-9-CM	Diagnosis
187.3	Malignant neoplasm of body of penis	ICD-9-CM	Diagnosis
187.4	Malignant neoplasm of penis, part unspecified	ICD-9-CM	Diagnosis
187.5	Malignant neoplasm of epididymis	ICD-9-CM	Diagnosis
187.6	Malignant neoplasm of spermatic cord	ICD-9-CM	Diagnosis

cder_mpl2r_wp008 Page 134 of 223



Code	Description	Code Type	Code Category
187.7	Malignant neoplasm of scrotum	ICD-9-CM	Diagnosis
187.8	Malignant neoplasm of other specified sites of male genital organs	ICD-9-CM	Diagnosis
187.9	Malignant neoplasm of male genital organ, site unspecified	ICD-9-CM	Diagnosis
188	Malignant neoplasm of bladder	ICD-9-CM	Diagnosis
188.0	Malignant neoplasm of trigone of urinary bladder	ICD-9-CM	Diagnosis
188.1	Malignant neoplasm of dome of urinary bladder	ICD-9-CM	Diagnosis
188.2	Malignant neoplasm of lateral wall of urinary bladder	ICD-9-CM	Diagnosis
188.3	Malignant neoplasm of anterior wall of urinary bladder	ICD-9-CM	Diagnosis
188.4	Malignant neoplasm of posterior wall of urinary bladder	ICD-9-CM	Diagnosis
188.5	Malignant neoplasm of bladder neck	ICD-9-CM	Diagnosis
188.6	Malignant neoplasm of ureteric orifice	ICD-9-CM	Diagnosis
188.7	Malignant neoplasm of urachus	ICD-9-CM	Diagnosis
188.8	Malignant neoplasm of other specified sites of bladder	ICD-9-CM	Diagnosis
188.9	Malignant neoplasm of bladder, part unspecified	ICD-9-CM	Diagnosis
189	Malignant neoplasm of kidney and other and unspecified urinary organs	ICD-9-CM	Diagnosis
189.0	Malignant neoplasm of kidney, except pelvis	ICD-9-CM	Diagnosis
189.1	Malignant neoplasm of renal pelvis	ICD-9-CM	Diagnosis
189.2	Malignant neoplasm of ureter	ICD-9-CM	Diagnosis
189.3	Malignant neoplasm of urethra	ICD-9-CM	Diagnosis
189.4	Malignant neoplasm of paraurethral glands	ICD-9-CM	Diagnosis
189.8	Malignant neoplasm of other specified sites of urinary organs	ICD-9-CM	Diagnosis
189.9	Malignant neoplasm of urinary organ, site unspecified	ICD-9-CM	Diagnosis
190	Malignant neoplasm of eye	ICD-9-CM	Diagnosis
190.0	Malignant neoplasm of eyeball, except conjunctiva, cornea, retina, and choroid	ICD-9-CM	Diagnosis
190.1	Malignant neoplasm of orbit	ICD-9-CM	Diagnosis
190.2	Malignant neoplasm of lacrimal gland	ICD-9-CM	Diagnosis
190.3	Malignant neoplasm of conjunctiva	ICD-9-CM	Diagnosis
190.4	Malignant neoplasm of cornea	ICD-9-CM	Diagnosis
190.5	Malignant neoplasm of retina	ICD-9-CM	Diagnosis
190.6	Malignant neoplasm of choroid	ICD-9-CM	Diagnosis
190.7	Malignant neoplasm of lacrimal duct	ICD-9-CM	Diagnosis
190.8	Malignant neoplasm of other specified sites of eye	ICD-9-CM	Diagnosis
190.9	Malignant neoplasm of eye, part unspecified	ICD-9-CM	Diagnosis
191	Malignant neoplasm of brain	ICD-9-CM	Diagnosis
191.0	Malignant neoplasm of cerebrum, except lobes and ventricles	ICD-9-CM	Diagnosis
191.1	Malignant neoplasm of frontal lobe of brain	ICD-9-CM	Diagnosis
191.2	Malignant neoplasm of temporal lobe of brain	ICD-9-CM	Diagnosis
191.3	Malignant neoplasm of parietal lobe of brain	ICD-9-CM	Diagnosis
191.4	Malignant neoplasm of occipital lobe of brain	ICD-9-CM	Diagnosis
191.5	Malignant neoplasm of ventricles of brain	ICD-9-CM	Diagnosis
191.6	Malignant neoplasm of cerebellum NOS	ICD-9-CM	Diagnosis
191.7	Malignant neoplasm of brain stem	ICD-9-CM	Diagnosis
191.8	Malignant neoplasm of other parts of brain	ICD-9-CM	Diagnosis

cder_mpl2r_wp008 Page 135 of 223



Code	Description	Code Type	Code Category
192	Malignant neoplasm of other and unspecified parts of nervous system	ICD-9-CM	Diagnosis
192.0	Malignant neoplasm of cranial nerves	ICD-9-CM	Diagnosis
192.1	Malignant neoplasm of cerebral meninges	ICD-9-CM	Diagnosis
192.2	Malignant neoplasm of spinal cord	ICD-9-CM	Diagnosis
192.3	Malignant neoplasm of spinal meninges	ICD-9-CM	Diagnosis
192.8	Malignant neoplasm of other specified sites of nervous system	ICD-9-CM	Diagnosis
192.9	Malignant neoplasm of nervous system, part unspecified	ICD-9-CM	Diagnosis
193	Malignant neoplasm of thyroid gland	ICD-9-CM	Diagnosis
194	Malignant neoplasm of other endocrine glands and related structures	ICD-9-CM	Diagnosis
194.0	Malignant neoplasm of adrenal gland	ICD-9-CM	Diagnosis
194.1	Malignant neoplasm of parathyroid gland	ICD-9-CM	Diagnosis
194.3	Malignant neoplasm of pituitary gland and craniopharyngeal duct	ICD-9-CM	Diagnosis
194.4	Malignant neoplasm of pineal gland	ICD-9-CM	Diagnosis
194.5	Malignant neoplasm of carotid body	ICD-9-CM	Diagnosis
194.6	Malignant neoplasm of aortic body and other paraganglia	ICD-9-CM	Diagnosis
194.8	Malignant neoplasm of other endocrine glands and related structures	ICD-9-CM	Diagnosis
194.9	Malignant neoplasm of endocrine gland, site unspecified	ICD-9-CM	Diagnosis
195	Malignant neoplasm of other and ill-defined sites	ICD-9-CM	Diagnosis
195.0	Malignant neoplasm of head, face, and neck	ICD-9-CM	Diagnosis
195.1	Malignant neoplasm of thorax	ICD-9-CM	Diagnosis
195.2	Malignant neoplasm of abdomen	ICD-9-CM	Diagnosis
195.3	Malignant neoplasm of pelvis	ICD-9-CM	Diagnosis
195.4	Malignant neoplasm of upper limb	ICD-9-CM	Diagnosis
195.5	Malignant neoplasm of lower limb	ICD-9-CM	Diagnosis
195.8	Malignant neoplasm of other specified sites	ICD-9-CM	Diagnosis
196	Secondary and unspecified malignant neoplasm of lymph nodes	ICD-9-CM	Diagnosis
196.0	Secondary and unspecified malignant neoplasm of lymph nodes of head, face, and neck	ICD-9-CM	Diagnosis
196.1	Secondary and unspecified malignant neoplasm of intrathoracic lymph nodes	ICD-9-CM	Diagnosis
196.2	Secondary and unspecified malignant neoplasm of intra-abdominal lymph nodes	ICD-9-CM	Diagnosis
196.3	Secondary and unspecified malignant neoplasm of lymph nodes of axilla and upper limb	ICD-9-CM	Diagnosis
196.5	Secondary and unspecified malignant neoplasm of lymph nodes of inguinal region and lower limb	ICD-9-CM	Diagnosis
196.6	Secondary and unspecified malignant neoplasm of intrapelvic lymph nodes	ICD-9-CM	Diagnosis
196.8	Secondary and unspecified malignant neoplasm of lymph nodes of multiple sites	ICD-9-CM	Diagnosis
196.9	Secondary and unspecified malignant neoplasm of lymph nodes, site unspecified	ICD-9-CM	Diagnosis
197	Secondary malignant neoplasm of respiratory and digestive systems	ICD-9-CM	Diagnosis
197.0	Secondary malignant neoplasm of lung	ICD-9-CM	Diagnosis
197.1	Secondary malignant neoplasm of mediastinum	ICD-9-CM	Diagnosis

cder_mpl2r_wp008 Page 136 of 223



197.2 Secondary malignant neoplasm of pieura 197.3 Secondary malignant neoplasm of small intestine including duodenum 197.4 Secondary malignant neoplasm of small intestine including duodenum 197.5 Secondary malignant neoplasm of small intestine including duodenum 197.6 Secondary malignant neoplasm of large intestine and rectum 197.7 Secondary malignant neoplasm of large intestine and rectum 197.7 Secondary malignant neoplasm of liver 197.8 Secondary malignant neoplasm of liver 197.8 Secondary malignant neoplasm of liver 198.0 Secondary malignant neoplasm of other specified sites 198.0 Secondary malignant neoplasm of their specified sites 198.1 Secondary malignant neoplasm of kidney 198.2 Secondary malignant neoplasm of site urinary organs 198.3 Secondary malignant neoplasm of site urinary organs 198.4 Secondary malignant neoplasm of site urinary organs 198.5 Secondary malignant neoplasm of brain and spinal cord 198.6 Secondary malignant neoplasm of brain and spinal cord 198.7 Secondary malignant neoplasm of other parts of nervous system 198.6 Secondary malignant neoplasm of other parts of nervous system 198.7 Secondary malignant neoplasm of ovary 198.8 Secondary malignant neoplasm of ovary 199.9 Disseminated malignant neoplasm of ovary 199.0 Dissem	Code	Description	Code Type	Code Category
197.4 Secondary malignant neoplasm of small intestine including duodenum ICD-9-CM Diagnosis 197.5 Secondary malignant neoplasm of large intestine and rectum ICD-9-CM Diagnosis 197.6 Secondary malignant neoplasm of retroperitoneum and peritoneum ICD-9-CM Diagnosis 197.7 Secondary malignant neoplasm of other digestive organs and spleen ICD-9-CM Diagnosis 197.8 Secondary malignant neoplasm of other digestive organs and spleen ICD-9-CM Diagnosis 198.0 Secondary malignant neoplasm of other specified sites ICD-9-CM Diagnosis 198.0 Secondary malignant neoplasm of other specified sites ICD-9-CM Diagnosis 198.1 Secondary malignant neoplasm of other urinary organs ICD-9-CM Diagnosis 198.2 Secondary malignant neoplasm of skin ICD-9-CM Diagnosis 198.3 Secondary malignant neoplasm of other urinary organs ICD-9-CM Diagnosis 198.4 Secondary malignant neoplasm of brain and spinal cord ICD-9-CM Diagnosis 198.5 Secondary malignant neoplasm of other parts of nervous system ICD-9-CM Diagnosis 198.5 Secondary malignant neoplasm of other parts of nervous system ICD-9-CM Diagnosis 198.6 Secondary malignant neoplasm of other parts of nervous system ICD-9-CM Diagnosis 198.7 Secondary malignant neoplasm of other specified sites ICD-9-CM Diagnosis 198.8 Secondary malignant neoplasm of other specified sites ICD-9-CM Diagnosis 198.8 Secondary malignant neoplasm of other specified sites ICD-9-CM Diagnosis 198.8 Secondary malignant neoplasm of breast ICD-9-CM Diagnosis 199.0 Disseminated malignant neoplasm of sential organs ICD-9-CM Diagnosis 199.0 Disseminated malignant neoplasm of sential organs ICD-9-CM Diagnosis 199.0 Disseminated malignant neoplasm of pentation of site ICD-9-CM Diagnosis 199.1 Other malignant neoplasm of ther specified sites ICD-9-CM Diagnosis 199.1 Other malignant neoplasm of other specified site ICD-9-CM Diagnosis 199.1 Other malignant neoplasm of other specified site ICD-9-CM Diagnosis 199.1 Other malignant neoplasm of unspecified site ICD-9-CM Diagnosis 199.0 Diagnosis 199.0 Diagnosis 199.0 Diagnosis 199.0 Diagnosis	197.2	Secondary malignant neoplasm of pleura	ICD-9-CM	Diagnosis
197.5Secondary malignant neoplasm of large intestine and rectumICD-9-CMDiagnosis197.6Secondary malignant neoplasm of iretroperitoneum and peritoneumICD-9-CMDiagnosis197.7Secondary malignant neoplasm of liverICD-9-CMDiagnosis197.8Secondary malignant neoplasm of other digestive organs and spleenICD-9-CMDiagnosis198.0Secondary malignant neoplasm of other specified sitesICD-9-CMDiagnosis198.1Secondary malignant neoplasm of kidneyICD-9-CMDiagnosis198.2Secondary malignant neoplasm of brain and spinal cordICD-9-CMDiagnosis198.3Secondary malignant neoplasm of brain and spinal cordICD-9-CMDiagnosis198.4Secondary malignant neoplasm of other parts of nervous systemICD-9-CMDiagnosis198.5Secondary malignant neoplasm of other parts of nervous systemICD-9-CMDiagnosis198.5Secondary malignant neoplasm of ovaryICD-9-CMDiagnosis198.6Secondary malignant neoplasm of ovaryICD-9-CMDiagnosis198.8Secondary malignant neoplasm of adrenal glandICD-9-CMDiagnosis198.81Secondary malignant neoplasm of other specified sitesICD-9-CMDiagnosis198.82Secondary malignant neoplasm of other specified sitesICD-9-CMDiagnosis198.89Secondary malignant neoplasm of other specified sitesICD-9-CMDiagnosis198.80Secondary malignant neoplasm of other specified sitesICD-9-CMDiagnosis199.80 <td< td=""><td>197.3</td><td>Secondary malignant neoplasm of other respiratory organs</td><td>ICD-9-CM</td><td>Diagnosis</td></td<>	197.3	Secondary malignant neoplasm of other respiratory organs	ICD-9-CM	Diagnosis
197.6Secondary malignant neoplasm of retroperitoneum and peritoneumICD-9-CMDiagnosis197.7Secondary malignant neoplasm of other digestive organs and spleenICD-9-CMDiagnosis198.8Secondary malignant neoplasm of other digestive organs and spleenICD-9-CMDiagnosis198.0Secondary malignant neoplasm of other specified sitesICD-9-CMDiagnosis198.1Secondary malignant neoplasm of skinICD-9-CMDiagnosis198.2Secondary malignant neoplasm of skinICD-9-CMDiagnosis198.3Secondary malignant neoplasm of brain and spinal cordICD-9-CMDiagnosis198.4Secondary malignant neoplasm of other parts of nervous systemICD-9-CMDiagnosis198.5Secondary malignant neoplasm of other parts of nervous systemICD-9-CMDiagnosis198.6Secondary malignant neoplasm of bone and bone marrowICD-9-CMDiagnosis198.7Secondary malignant neoplasm of adrenal glandICD-9-CMDiagnosis198.8Secondary malignant neoplasm of other specified sitesICD-9-CMDiagnosis198.8.1Secondary malignant neoplasm of breastICD-9-CMDiagnosis198.8.2Secondary malignant neoplasm of other specified sitesICD-9-CMDiagnosis199.0Disseminated malignant neoplasm of specified sitesICD-9-CMDiagnosis199.1Other malignant neoplasm of unspecified siteICD-9-CMDiagnosis199.2Malignant neoplasm of unspecified siteICD-9-CMDiagnosis199.2Malignan	197.4	Secondary malignant neoplasm of small intestine including duodenum	ICD-9-CM	Diagnosis
197.7 Secondary malignant neoplasm of other digestive organs and spleen ICD-9-CM Diagnosis 197.8 Secondary malignant neoplasm of other digestive organs and spleen ICD-9-CM Diagnosis 198.0 Secondary malignant neoplasm of other specified sites ICD-9-CM Diagnosis 198.1 Secondary malignant neoplasm of other urinary organs ICD-9-CM Diagnosis 198.2 Secondary malignant neoplasm of skin ICD-9-CM Diagnosis 198.3 Secondary malignant neoplasm of other parts of nervous system ICD-9-CM Diagnosis 198.4 Secondary malignant neoplasm of other parts of nervous system ICD-9-CM Diagnosis 198.5 Secondary malignant neoplasm of other parts of nervous system ICD-9-CM Diagnosis 198.6 Secondary malignant neoplasm of ovary ICD-9-CM Diagnosis 198.7 Secondary malignant neoplasm of other specified sites ICD-9-CM Diagnosis 198.8 Secondary malignant neoplasm of breast ICD-9-CM Diagnosis 198.81 Secondary malignant neoplasm of penital organs ICD-9-CM Diagnosis 198.89 Secondary mali	197.5	Secondary malignant neoplasm of large intestine and rectum	ICD-9-CM	Diagnosis
197.8 Secondary malignant neoplasm of other digestive organs and spleen ICD-9-CM Diagnosis 198 Secondary malignant neoplasm of other specified sites ICD-9-CM Diagnosis 198.0 Secondary malignant neoplasm of kidney ICD-9-CM Diagnosis 198.1 Secondary malignant neoplasm of other urinary organs ICD-9-CM Diagnosis 198.2 Secondary malignant neoplasm of brain and spinal cord ICD-9-CM Diagnosis 198.3 Secondary malignant neoplasm of other parts of nervous system ICD-9-CM Diagnosis 198.4 Secondary malignant neoplasm of other and bone marrow ICD-9-CM Diagnosis 198.5 Secondary malignant neoplasm of ovary ICD-9-CM Diagnosis 198.7 Secondary malignant neoplasm of adrenal gland ICD-9-CM Diagnosis 198.81 Secondary malignant neoplasm of other specified sites ICD-9-CM Diagnosis 198.82 Secondary malignant neoplasm of penital organs ICD-9-CM Diagnosis 198.89 Secondary malignant neoplasm of other specified sites ICD-9-CM Diagnosis 199.0 Malignant neoplasm without specifi	197.6	Secondary malignant neoplasm of retroperitoneum and peritoneum	ICD-9-CM	Diagnosis
198Secondary malignant neoplasm of other specified sitesICD-9-CMDiagnosis198.0Secondary malignant neoplasm of kidneyICD-9-CMDiagnosis198.1Secondary malignant neoplasm of other urinary organsICD-9-CMDiagnosis198.2Secondary malignant neoplasm of skinICD-9-CMDiagnosis198.3Secondary malignant neoplasm of brain and spinal cordICD-9-CMDiagnosis198.4Secondary malignant neoplasm of other parts of nervous systemICD-9-CMDiagnosis198.5Secondary malignant neoplasm of bone and bone marrowICD-9-CMDiagnosis198.6Secondary malignant neoplasm of ovaryICD-9-CMDiagnosis198.7Secondary malignant neoplasm of adrenal glandICD-9-CMDiagnosis198.8Secondary malignant neoplasm of other specified sitesICD-9-CMDiagnosis198.8.1Secondary malignant neoplasm of breastICD-9-CMDiagnosis198.8.2Secondary malignant neoplasm of genital organsICD-9-CMDiagnosis198.8.9Secondary malignant neoplasm of other specified sitesICD-9-CMDiagnosis199.0Disseminated malignant neoplasm of other specified sitesICD-9-CMDiagnosis199.1Other malignant neoplasm of unspecified siteICD-9-CMDiagnosis199.2Malignant neoplasm associated with transplanted organICD-9-CMDiagnosis199.1Cymphosarcoma and reticulosarcoma and other specified malignant tumors of lymphact tissueICD-9-CMDiagnosis200.0Reticulosarcom	197.7	Secondary malignant neoplasm of liver	ICD-9-CM	Diagnosis
198.0Secondary malignant neoplasm of kidneyICD-9-CMDiagnosis198.1Secondary malignant neoplasm of other urinary organsICD-9-CMDiagnosis198.2Secondary malignant neoplasm of skinICD-9-CMDiagnosis198.3Secondary malignant neoplasm of brain and spinal cordICD-9-CMDiagnosis198.4Secondary malignant neoplasm of other parts of nervous systemICD-9-CMDiagnosis198.5Secondary malignant neoplasm of bone and bone marrowICD-9-CMDiagnosis198.6Secondary malignant neoplasm of odrers pecified sitesICD-9-CMDiagnosis198.8Secondary malignant neoplasm of adrenal glandICD-9-CMDiagnosis198.8.1Secondary malignant neoplasm of other specified sitesICD-9-CMDiagnosis198.8.2Secondary malignant neoplasm of penital organsICD-9-CMDiagnosis198.8.9Secondary malignant neoplasm of other specified sitesICD-9-CMDiagnosis199.0Disseminated malignant neoplasm of other specified siteICD-9-CMDiagnosis199.1Other malignant neoplasm of unspecified siteICD-9-CMDiagnosis199.2Malignant neoplasm associated with transplanted organICD-9-CMDiagnosis199.1Upmphosarcoma and reticulosarcoma and other specified malignant tumors of ICD-9-CMDiagnosis199.2Katiculosarcoma of Imph nodes of head, face, and neckICD-9-CMDiagnosis200.0Reticulosarcoma of intra-abdominal lymph nodesICD-9-CMDiagnosis200.01Reticulosarc	197.8	Secondary malignant neoplasm of other digestive organs and spleen	ICD-9-CM	Diagnosis
198.1Secondary malignant neoplasm of other urinary organsICD-9-CMDiagnosis198.2Secondary malignant neoplasm of skinICD-9-CMDiagnosis198.3Secondary malignant neoplasm of brain and spinal cordICD-9-CMDiagnosis198.4Secondary malignant neoplasm of other parts of nervous systemICD-9-CMDiagnosis198.5Secondary malignant neoplasm of bone and bone marrowICD-9-CMDiagnosis198.6Secondary malignant neoplasm of ovaryICD-9-CMDiagnosis198.7Secondary malignant neoplasm of adrenal glandICD-9-CMDiagnosis198.8Secondary malignant neoplasm of other specified sitesICD-9-CMDiagnosis198.8.1Secondary malignant neoplasm of breastICD-9-CMDiagnosis198.8.9Secondary malignant neoplasm of other specified sitesICD-9-CMDiagnosis199.0Disseminated malignant neoplasm of other specified sitesICD-9-CMDiagnosis199.1Other malignant neoplasm of unspecified siteICD-9-CMDiagnosis199.2Malignant neoplasm of unspecified siteICD-9-CMDiagnosis200.0Lymphosarcoma and reticulosarcoma and other specified malignant tumors of ICD-9-CMDiagnosis200.0Reticulosarcoma of lymph nodes of head, face, and neckICD-9-CMDiagnosis200.01Reticulosarcoma of intrathoracic lymph nodesICD-9-CMDiagnosis200.02Reticulosarcoma of intrablominal lymph nodesICD-9-CMDiagnosis200.03Reticulosarcoma of lymph nodes of axilla and	198	Secondary malignant neoplasm of other specified sites	ICD-9-CM	Diagnosis
198.2Secondary malignant neoplasm of skinICD-9-CMDiagnosis198.3Secondary malignant neoplasm of brain and spinal cordICD-9-CMDiagnosis198.4Secondary malignant neoplasm of other parts of nervous systemICD-9-CMDiagnosis198.5Secondary malignant neoplasm of bone and bone marrowICD-9-CMDiagnosis198.6Secondary malignant neoplasm of ovaryICD-9-CMDiagnosis198.7Secondary malignant neoplasm of adrenal glandICD-9-CMDiagnosis198.8Secondary malignant neoplasm of other specified sitesICD-9-CMDiagnosis198.81Secondary malignant neoplasm of genital organsICD-9-CMDiagnosis198.89Secondary malignant neoplasm of other specified sitesICD-9-CMDiagnosis199Malignant neoplasm without specification of siteICD-9-CMDiagnosis199.0Disseminated malignant neoplasmICD-9-CMDiagnosis199.1Other malignant neoplasm of unspecified siteICD-9-CMDiagnosis199.2Malignant neoplasm associated with transplanted organICD-9-CMDiagnosis200Lymphosarcoma and reticulosarcoma and other specified malignant tumors of lymphatic tissueICD-9-CMDiagnosis200.00Reticulosarcoma of lymph nodes of head, face, and neckICD-9-CMDiagnosis200.01Reticulosarcoma of intra-abdominal lymph nodesICD-9-CMDiagnosis200.02Reticulosarcoma of lymph nodes of axilla and upper limbICD-9-CMDiagnosis200.05Reticulosarcoma of	198.0	Secondary malignant neoplasm of kidney	ICD-9-CM	Diagnosis
198.3Secondary malignant neoplasm of brain and spinal cordICD-9-CMDiagnosis198.4Secondary malignant neoplasm of other parts of nervous systemICD-9-CMDiagnosis198.5Secondary malignant neoplasm of bone and bone marrowICD-9-CMDiagnosis198.6Secondary malignant neoplasm of ovaryICD-9-CMDiagnosis198.7Secondary malignant neoplasm of adrenal glandICD-9-CMDiagnosis198.8Secondary malignant neoplasm of other specified sitesICD-9-CMDiagnosis198.81Secondary malignant neoplasm of breastICD-9-CMDiagnosis198.89Secondary malignant neoplasm of perital organsICD-9-CMDiagnosis199.0Malignant neoplasm of other specified sitesICD-9-CMDiagnosis199.0Disseminated malignant neoplasmICD-9-CMDiagnosis199.1Other malignant neoplasm of unspecified siteICD-9-CMDiagnosis199.2Malignant neoplasm associated with transplanted organICD-9-CMDiagnosis199.2Malignant neoplasm associated with transplanted organICD-9-CMDiagnosis200.0Reticulosarcoma and reticulosarcoma and other specified malignant tumors of ICD-9-CMDiagnosis200.0Reticulosarcoma of lymph nodes of head, face, and neckICD-9-CMDiagnosis200.01Reticulosarcoma of intrathoracic lymph nodesICD-9-CMDiagnosis200.02Reticulosarcoma of intra-abdominal lymph nodesICD-9-CMDiagnosis200.05Reticulosarcoma of lymph nodes of axilla and upper l	198.1	Secondary malignant neoplasm of other urinary organs	ICD-9-CM	Diagnosis
198.4Secondary malignant neoplasm of other parts of nervous systemICD-9-CMDiagnosis198.5Secondary malignant neoplasm of bone and bone marrowICD-9-CMDiagnosis198.6Secondary malignant neoplasm of ovaryICD-9-CMDiagnosis198.7Secondary malignant neoplasm of other specified sitesICD-9-CMDiagnosis198.8Secondary malignant neoplasm of other specified sitesICD-9-CMDiagnosis198.81Secondary malignant neoplasm of preastICD-9-CMDiagnosis198.82Secondary malignant neoplasm of other specified sitesICD-9-CMDiagnosis199.0Malignant neoplasm without specification of siteICD-9-CMDiagnosis199.1Other malignant neoplasm of unspecified siteICD-9-CMDiagnosis199.2Malignant neoplasm associated with transplanted organICD-9-CMDiagnosis200Lymphosarcoma and reticulosarcoma and other specified malignant tumors of lymphasic tissueICD-9-CMDiagnosis200.0ReticulosarcomaICD-9-CMDiagnosis200.00Reticulosarcoma of lymph nodes of head, face, and neckICD-9-CMDiagnosis200.01Reticulosarcoma of intra-abdominal lymph nodesICD-9-CMDiagnosis200.02Reticulosarcoma of intra-abdominal lymph nodesICD-9-CMDiagnosis200.03Reticulosarcoma of lymph nodes of axilla and upper limbICD-9-CMDiagnosis200.04Reticulosarcoma of lymph nodes of inguinal region and lower limbICD-9-CMDiagnosis200.05Reticulos	198.2	Secondary malignant neoplasm of skin	ICD-9-CM	Diagnosis
198.5Secondary malignant neoplasm of bone and bone marrowICD-9-CMDiagnosis198.6Secondary malignant neoplasm of ovaryICD-9-CMDiagnosis198.7Secondary malignant neoplasm of adrenal glandICD-9-CMDiagnosis198.8Secondary malignant neoplasm of other specified sitesICD-9-CMDiagnosis198.81Secondary malignant neoplasm of breastICD-9-CMDiagnosis198.82Secondary malignant neoplasm of genital organsICD-9-CMDiagnosis198.89Secondary malignant neoplasm of other specified sitesICD-9-CMDiagnosis199.0Disseminated malignant neoplasmICD-9-CMDiagnosis199.1Other malignant neoplasm of unspecified siteICD-9-CMDiagnosis199.2Malignant neoplasm of unspecified siteICD-9-CMDiagnosis200Lymphosarcoma and reticulosarcoma and other specified malignant tumors of lymphasic tissueICD-9-CMDiagnosis200.0ReticulosarcomaICD-9-CMDiagnosis200.00Reticulosarcoma, unspecified site, extranodal and solid organ sitesICD-9-CMDiagnosis200.01Reticulosarcoma of lymph nodes of head, face, and neckICD-9-CMDiagnosis200.02Reticulosarcoma of intra-abdominal lymph nodesICD-9-CMDiagnosis200.03Reticulosarcoma of lymph nodes of axilla and upper limbICD-9-CMDiagnosis200.04Reticulosarcoma of lymph nodes of inguinal region and lower limbICD-9-CMDiagnosis200.05Reticulosarcoma of lymph nodes of inguinal	198.3	Secondary malignant neoplasm of brain and spinal cord	ICD-9-CM	Diagnosis
198.6Secondary malignant neoplasm of ovaryICD-9-CMDiagnosis198.7Secondary malignant neoplasm of adrenal glandICD-9-CMDiagnosis198.8Secondary malignant neoplasm of other specified sitesICD-9-CMDiagnosis198.81Secondary malignant neoplasm of breastICD-9-CMDiagnosis198.82Secondary malignant neoplasm of genital organsICD-9-CMDiagnosis198.89Secondary malignant neoplasm of other specified sitesICD-9-CMDiagnosis199Malignant neoplasm without specification of siteICD-9-CMDiagnosis199.0Disseminated malignant neoplasmICD-9-CMDiagnosis199.1Other malignant neoplasm of unspecified siteICD-9-CMDiagnosis199.2Malignant neoplasm associated with transplanted organICD-9-CMDiagnosis200Lymphosarcoma and reticulosarcoma and other specified malignant tumors of IcD-9-CMDiagnosis200.0ReticulosarcomaICD-9-CMDiagnosis200.00Reticulosarcoma, unspecified site, extranodal and solid organ sitesICD-9-CMDiagnosis200.01Reticulosarcoma of lymph nodes of head, face, and neckICD-9-CMDiagnosis200.02Reticulosarcoma of intra-abdominal lymph nodesICD-9-CMDiagnosis200.03Reticulosarcoma of lymph nodes of axilla and upper limbICD-9-CMDiagnosis200.05Reticulosarcoma of lymph nodes of inguinal region and lower limbICD-9-CMDiagnosis200.06Reticulosarcoma of lymph nodes of multiple sitesI	198.4	Secondary malignant neoplasm of other parts of nervous system	ICD-9-CM	Diagnosis
198.7Secondary malignant neoplasm of adrenal glandICD-9-CMDiagnosis198.8Secondary malignant neoplasm of other specified sitesICD-9-CMDiagnosis198.81Secondary malignant neoplasm of breastICD-9-CMDiagnosis198.82Secondary malignant neoplasm of genital organsICD-9-CMDiagnosis199.89Secondary malignant neoplasm of other specified sitesICD-9-CMDiagnosis199Malignant neoplasm without specification of siteICD-9-CMDiagnosis199.0Disseminated malignant neoplasmICD-9-CMDiagnosis199.1Other malignant neoplasm of unspecified siteICD-9-CMDiagnosis199.2Malignant neoplasm associated with transplanted organICD-9-CMDiagnosis200Lymphosarcoma and reticulosarcoma and other specified malignant tumors of lymphatic tissueICD-9-CMDiagnosis200.0ReticulosarcomaICD-9-CMDiagnosis200.00Reticulosarcoma of lymph nodes of head, face, and neckICD-9-CMDiagnosis200.01Reticulosarcoma of intra-abdominal lymph nodesICD-9-CMDiagnosis200.02Reticulosarcoma of lymph nodes of axilla and upper limbICD-9-CMDiagnosis200.05Reticulosarcoma of lymph nodes of inguinal region and lower limbICD-9-CMDiagnosis200.06Reticulosarcoma of lymph nodes of inguinal region and lower limbICD-9-CMDiagnosis200.07Reticulosarcoma of lymph nodes of multiple sitesICD-9-CMDiagnosis200.08Reticulosarcoma of lymph	198.5	Secondary malignant neoplasm of bone and bone marrow	ICD-9-CM	Diagnosis
198.8Secondary malignant neoplasm of other specified sitesICD-9-CMDiagnosis198.81Secondary malignant neoplasm of breastICD-9-CMDiagnosis198.82Secondary malignant neoplasm of genital organsICD-9-CMDiagnosis198.89Secondary malignant neoplasm of other specified sitesICD-9-CMDiagnosis199Malignant neoplasm without specification of siteICD-9-CMDiagnosis199.0Disseminated malignant neoplasmICD-9-CMDiagnosis199.1Other malignant neoplasm of unspecified siteICD-9-CMDiagnosis199.2Malignant neoplasm associated with transplanted organICD-9-CMDiagnosis200Lymphosarcoma and reticulosarcoma and other specified malignant tumors of lymphatic tissueICD-9-CMDiagnosis200.0ReticulosarcomaICD-9-CMDiagnosis200.00Reticulosarcoma, unspecified site, extranodal and solid organ sitesICD-9-CMDiagnosis200.01Reticulosarcoma of lymph nodes of head, face, and neckICD-9-CMDiagnosis200.02Reticulosarcoma of intrathoracic lymph nodesICD-9-CMDiagnosis200.03Reticulosarcoma of intra-abdominal lymph nodesICD-9-CMDiagnosis200.04Reticulosarcoma of lymph nodes of axilla and upper limbICD-9-CMDiagnosis200.05Reticulosarcoma of lymph nodes of inguinal region and lower limbICD-9-CMDiagnosis200.06Reticulosarcoma of intrapelvic lymph nodesICD-9-CMDiagnosis200.07Reticulosarcoma of lymp	198.6	Secondary malignant neoplasm of ovary	ICD-9-CM	Diagnosis
198.81Secondary malignant neoplasm of breastICD-9-CMDiagnosis198.82Secondary malignant neoplasm of genital organsICD-9-CMDiagnosis198.89Secondary malignant neoplasm of other specified sitesICD-9-CMDiagnosis199Malignant neoplasm without specification of siteICD-9-CMDiagnosis199.0Disseminated malignant neoplasmICD-9-CMDiagnosis199.1Other malignant neoplasm of unspecified siteICD-9-CMDiagnosis200Lymphosarcoma and reticulosarcoma and other specified malignant tumors of lymphatic tissueICD-9-CMDiagnosis200.0ReticulosarcomaICD-9-CMDiagnosis200.00Reticulosarcoma, unspecified site, extranodal and solid organ sitesICD-9-CMDiagnosis200.01Reticulosarcoma of lymph nodes of head, face, and neckICD-9-CMDiagnosis200.02Reticulosarcoma of intrathoracic lymph nodesICD-9-CMDiagnosis200.03Reticulosarcoma of intra-abdominal lymph nodesICD-9-CMDiagnosis200.04Reticulosarcoma of lymph nodes of axilla and upper limbICD-9-CMDiagnosis200.05Reticulosarcoma of lymph nodes of inguinal region and lower limbICD-9-CMDiagnosis200.06Reticulosarcoma of lymph nodes of inguinal region and lower limbICD-9-CMDiagnosis200.07Reticulosarcoma of lymph nodes of multiple sitesICD-9-CMDiagnosis200.1LymphosarcomaICD-9-CMDiagnosis200.1LymphosarcomaICD-9-CMDiagnosis </td <td>198.7</td> <td>Secondary malignant neoplasm of adrenal gland</td> <td>ICD-9-CM</td> <td>Diagnosis</td>	198.7	Secondary malignant neoplasm of adrenal gland	ICD-9-CM	Diagnosis
198.82Secondary malignant neoplasm of genital organsICD-9-CMDiagnosis198.89Secondary malignant neoplasm of other specified sitesICD-9-CMDiagnosis199Malignant neoplasm without specification of siteICD-9-CMDiagnosis199.0Disseminated malignant neoplasmICD-9-CMDiagnosis199.1Other malignant neoplasm of unspecified siteICD-9-CMDiagnosis199.2Malignant neoplasm associated with transplanted organICD-9-CMDiagnosis200Lymphosarcoma and reticulosarcoma and other specified malignant tumors of lymphatic tissueICD-9-CMDiagnosis200.0ReticulosarcomaICD-9-CMDiagnosis200.00Reticulosarcoma of lymph nodes of head, face, and neckICD-9-CMDiagnosis200.01Reticulosarcoma of intrathoracic lymph nodesICD-9-CMDiagnosis200.02Reticulosarcoma of intra-abdominal lymph nodesICD-9-CMDiagnosis200.03Reticulosarcoma of lymph nodes of axilla and upper limbICD-9-CMDiagnosis200.05Reticulosarcoma of lymph nodes of inguinal region and lower limbICD-9-CMDiagnosis200.06Reticulosarcoma of spleenICD-9-CMDiagnosis200.07Reticulosarcoma of lymph nodes of multiple sitesICD-9-CMDiagnosis200.08Reticulosarcoma of lymph nodes of multiple sitesICD-9-CMDiagnosis200.1LymphosarcomaICD-9-CMDiagnosis200.1LymphosarcomaIcD-9-CMDiagnosis200.10Lymphosarcoma	198.8	Secondary malignant neoplasm of other specified sites	ICD-9-CM	Diagnosis
198.89Secondary malignant neoplasm of other specified sitesICD-9-CMDiagnosis199Malignant neoplasm without specification of siteICD-9-CMDiagnosis199.0Disseminated malignant neoplasmICD-9-CMDiagnosis199.1Other malignant neoplasm of unspecified siteICD-9-CMDiagnosis199.2Malignant neoplasm associated with transplanted organICD-9-CMDiagnosis200Lymphosarcoma and reticulosarcoma and other specified malignant tumors of lymphatic tissueICD-9-CMDiagnosis200.0ReticulosarcomaICD-9-CMDiagnosis200.00Reticulosarcoma, unspecified site, extranodal and solid organ sitesICD-9-CMDiagnosis200.01Reticulosarcoma of lymph nodes of head, face, and neckICD-9-CMDiagnosis200.02Reticulosarcoma of intrathoracic lymph nodesICD-9-CMDiagnosis200.03Reticulosarcoma of intra-abdominal lymph nodesICD-9-CMDiagnosis200.04Reticulosarcoma of lymph nodes of axilla and upper limbICD-9-CMDiagnosis200.05Reticulosarcoma of lymph nodes of inguinal region and lower limbICD-9-CMDiagnosis200.06Reticulosarcoma of spleenICD-9-CMDiagnosis200.07Reticulosarcoma of lymph nodes of multiple sitesICD-9-CMDiagnosis200.10LymphosarcomaICD-9-CMDiagnosis200.11Lymphosarcoma of lymph nodes of head, face, and neckICD-9-CMDiagnosis200.11Lymphosarcoma of lymph nodes of head, face, and neckICD-9-	198.81	Secondary malignant neoplasm of breast	ICD-9-CM	Diagnosis
199Malignant neoplasm without specification of siteICD-9-CMDiagnosis199.0Disseminated malignant neoplasmICD-9-CMDiagnosis199.1Other malignant neoplasm of unspecified siteICD-9-CMDiagnosis199.2Malignant neoplasm associated with transplanted organICD-9-CMDiagnosis200Lymphosarcoma and reticulosarcoma and other specified malignant tumors of lymphatic tissueICD-9-CMDiagnosis200.0ReticulosarcomaICD-9-CMDiagnosis200.00Reticulosarcoma, unspecified site, extranodal and solid organ sitesICD-9-CMDiagnosis200.01Reticulosarcoma of lymph nodes of head, face, and neckICD-9-CMDiagnosis200.02Reticulosarcoma of intrathoracic lymph nodesICD-9-CMDiagnosis200.03Reticulosarcoma of intra-abdominal lymph nodesICD-9-CMDiagnosis200.04Reticulosarcoma of lymph nodes of axilla and upper limbICD-9-CMDiagnosis200.05Reticulosarcoma of lymph nodes of inguinal region and lower limbICD-9-CMDiagnosis200.06Reticulosarcoma of intrapelvic lymph nodesICD-9-CMDiagnosis200.07Reticulosarcoma of spleenICD-9-CMDiagnosis200.08Reticulosarcoma of lymph nodes of multiple sitesICD-9-CMDiagnosis200.1LymphosarcomaICD-9-CMDiagnosis200.1Lymphosarcoma, unspecified site, extranodal and solid organ sitesICD-9-CMDiagnosis200.11Lymphosarcoma of lymph nodes of head, face, and neckICD-9-	198.82	Secondary malignant neoplasm of genital organs	ICD-9-CM	Diagnosis
199.0Disseminated malignant neoplasmICD-9-CMDiagnosis199.1Other malignant neoplasm of unspecified siteICD-9-CMDiagnosis199.2Malignant neoplasm associated with transplanted organICD-9-CMDiagnosis200Lymphosarcoma and reticulosarcoma and other specified malignant tumors of lymphatic tissueICD-9-CMDiagnosis200.0ReticulosarcomaICD-9-CMDiagnosis200.00Reticulosarcoma, unspecified site, extranodal and solid organ sitesICD-9-CMDiagnosis200.01Reticulosarcoma of lymph nodes of head, face, and neckICD-9-CMDiagnosis200.02Reticulosarcoma of intrathoracic lymph nodesICD-9-CMDiagnosis200.03Reticulosarcoma of intra-abdominal lymph nodesICD-9-CMDiagnosis200.04Reticulosarcoma of lymph nodes of axilla and upper limbICD-9-CMDiagnosis200.05Reticulosarcoma of lymph nodes of inguinal region and lower limbICD-9-CMDiagnosis200.06Reticulosarcoma of intrapelvic lymph nodesICD-9-CMDiagnosis200.07Reticulosarcoma of spleenICD-9-CMDiagnosis200.08Reticulosarcoma of lymph nodes of multiple sitesICD-9-CMDiagnosis200.1LymphosarcomaICD-9-CMDiagnosis200.10Lymphosarcoma, unspecified site, extranodal and solid organ sitesICD-9-CMDiagnosis200.11Lymphosarcoma of lymph nodes of head, face, and neckICD-9-CMDiagnosis	198.89	Secondary malignant neoplasm of other specified sites	ICD-9-CM	Diagnosis
199.1Other malignant neoplasm of unspecified siteICD-9-CMDiagnosis199.2Malignant neoplasm associated with transplanted organICD-9-CMDiagnosis200Lymphosarcoma and reticulosarcoma and other specified malignant tumors of lymphatic tissueICD-9-CMDiagnosis200.0ReticulosarcomaICD-9-CMDiagnosis200.00Reticulosarcoma, unspecified site, extranodal and solid organ sitesICD-9-CMDiagnosis200.01Reticulosarcoma of lymph nodes of head, face, and neckICD-9-CMDiagnosis200.02Reticulosarcoma of intrathoracic lymph nodesICD-9-CMDiagnosis200.03Reticulosarcoma of intra-abdominal lymph nodesICD-9-CMDiagnosis200.04Reticulosarcoma of lymph nodes of axilla and upper limbICD-9-CMDiagnosis200.05Reticulosarcoma of lymph nodes of inguinal region and lower limbICD-9-CMDiagnosis200.06Reticulosarcoma of spleenICD-9-CMDiagnosis200.07Reticulosarcoma of spleenICD-9-CMDiagnosis200.08Reticulosarcoma of lymph nodes of multiple sitesICD-9-CMDiagnosis200.1LymphosarcomaICD-9-CMDiagnosis200.10Lymphosarcoma, unspecified site, extranodal and solid organ sitesICD-9-CMDiagnosis200.11Lymphosarcoma of lymph nodes of head, face, and neckICD-9-CMDiagnosis	199	Malignant neoplasm without specification of site	ICD-9-CM	Diagnosis
199.2 Malignant neoplasm associated with transplanted organ Lymphosarcoma and reticulosarcoma and other specified malignant tumors of lymphatic tissue 200.0 Reticulosarcoma, unspecified site, extranodal and solid organ sites 200.01 Reticulosarcoma of lymph nodes of head, face, and neck 200.02 Reticulosarcoma of intrathoracic lymph nodes 200.03 Reticulosarcoma of intra-abdominal lymph nodes 200.04 Reticulosarcoma of lymph nodes of axilla and upper limb 200.05 Reticulosarcoma of lymph nodes of inguinal region and lower limb 200.06 Reticulosarcoma of intrapelvic lymph nodes 200.07 Reticulosarcoma of spleen 200.08 Reticulosarcoma of symph nodes of multiple sites 200.1 Lymphosarcoma Lymphosarcoma Lymphosarcoma Lymphosarcoma Lymphosarcoma Lymphosarcoma Lymphosarcoma of lymph nodes of head, face, and neck Lymphosarcoma of lymph nodes of multiple sites Lymphosarcoma Lymphosarcoma Lymphosarcoma of lymph nodes of head, face, and neck Lymphosarcoma of lymph nodes of head, face, and neck Lymphosarcoma of lymph nodes of head, face, and neck Lymphosarcoma of lymph nodes of head, face, and neck Lymphosarcoma of lymph nodes of head, face, and neck Lymphosarcoma of lymph nodes of head, face, and neck Lymphosarcoma of lymph nodes of head, face, and neck Lymphosarcoma of lymph nodes of head, face, and neck Lymphosarcoma Lymphosarcoma of lymph nodes of head, face, and neck Lymphosarcoma of lymph nodes of head, face, and neck Lymphosarcoma of lymph nodes of head, face, and neck Lymphosarcoma of lymph nodes of head, face, and neck Lymphosarcoma of lymph nodes of head, face, and neck Lymphosarcoma of lymph nodes of head, face, and neck Lymphosarcoma of lymph nodes of head, face, and neck Lymphosarcoma of lymph nodes of head, face, and neck Lymphosarcoma of lymph nodes of head, face, and neck Lymphosarcoma of lymph nodes of head, face, and neck Lymphosarcoma of lymph nodes of head, face, and neck Lymphosarcoma of lymph nodes of head, face, and neck Lymphosarcoma of lymph nodes of head, face, and neck Lymphosarcoma of lymph nodes of he	199.0	Disseminated malignant neoplasm	ICD-9-CM	Diagnosis
Lymphosarcoma and reticulosarcoma and other specified malignant tumors of lymphatic tissue 200.0 Reticulosarcoma Reticulosarcoma, unspecified site, extranodal and solid organ sites 200.01 Reticulosarcoma of lymph nodes of head, face, and neck 200.02 Reticulosarcoma of intrathoracic lymph nodes 200.03 Reticulosarcoma of intra-abdominal lymph nodes 200.04 Reticulosarcoma of lymph nodes of axilla and upper limb 200.05 Reticulosarcoma of lymph nodes of inguinal region and lower limb 200.06 Reticulosarcoma of intrapelvic lymph nodes 200.07 Reticulosarcoma of spleen 200.08 Reticulosarcoma of lymph nodes of multiple sites 200.1 Lymphosarcoma Lymphosarcoma Lymphosarcoma, unspecified site, extranodal and solid organ sites Lymphosarcoma of lymph nodes of head, face, and neck LCD-9-CM Diagnosis Diagnosis LCD-9-CM Diagnosis Diagnosis Diagnosis Diagnosis Diagnosis	199.1	Other malignant neoplasm of unspecified site	ICD-9-CM	Diagnosis
lymphatic tissue 200.0 Reticulosarcoma Reticulosarcoma, unspecified site, extranodal and solid organ sites 200.01 Reticulosarcoma of lymph nodes of head, face, and neck 200.02 Reticulosarcoma of intrathoracic lymph nodes 200.03 Reticulosarcoma of intra-abdominal lymph nodes 200.04 Reticulosarcoma of lymph nodes of axilla and upper limb 200.05 Reticulosarcoma of lymph nodes of inguinal region and lower limb 200.06 Reticulosarcoma of intrapelvic lymph nodes 200.07 Reticulosarcoma of spleen 200.08 Reticulosarcoma of lymph nodes of multiple sites 200.10 Lymphosarcoma Lymphosarcoma 1CD-9-CM Diagnosis 200.11 Lymphosarcoma, unspecified site, extranodal and solid organ sites Lymphosarcoma of lymph nodes of head, face, and neck ICD-9-CM Diagnosis Diagnosis Lymphosarcoma of lymph nodes of head, face, and neck ICD-9-CM Diagnosis	199.2	Malignant neoplasm associated with transplanted organ	ICD-9-CM	Diagnosis
200.00Reticulosarcoma, unspecified site, extranodal and solid organ sitesICD-9-CMDiagnosis200.01Reticulosarcoma of lymph nodes of head, face, and neckICD-9-CMDiagnosis200.02Reticulosarcoma of intrathoracic lymph nodesICD-9-CMDiagnosis200.03Reticulosarcoma of intra-abdominal lymph nodesICD-9-CMDiagnosis200.04Reticulosarcoma of lymph nodes of axilla and upper limbICD-9-CMDiagnosis200.05Reticulosarcoma of lymph nodes of inguinal region and lower limbICD-9-CMDiagnosis200.06Reticulosarcoma of intrapelvic lymph nodesICD-9-CMDiagnosis200.07Reticulosarcoma of spleenICD-9-CMDiagnosis200.08Reticulosarcoma of lymph nodes of multiple sitesICD-9-CMDiagnosis200.1LymphosarcomaICD-9-CMDiagnosis200.10Lymphosarcoma, unspecified site, extranodal and solid organ sitesICD-9-CMDiagnosis200.11Lymphosarcoma of lymph nodes of head, face, and neckICD-9-CMDiagnosis	200		ICD-9-CM	Diagnosis
200.00Reticulosarcoma, unspecified site, extranodal and solid organ sitesICD-9-CMDiagnosis200.01Reticulosarcoma of lymph nodes of head, face, and neckICD-9-CMDiagnosis200.02Reticulosarcoma of intrathoracic lymph nodesICD-9-CMDiagnosis200.03Reticulosarcoma of intra-abdominal lymph nodesICD-9-CMDiagnosis200.04Reticulosarcoma of lymph nodes of axilla and upper limbICD-9-CMDiagnosis200.05Reticulosarcoma of lymph nodes of inguinal region and lower limbICD-9-CMDiagnosis200.06Reticulosarcoma of intrapelvic lymph nodesICD-9-CMDiagnosis200.07Reticulosarcoma of spleenICD-9-CMDiagnosis200.08Reticulosarcoma of lymph nodes of multiple sitesICD-9-CMDiagnosis200.1LymphosarcomaICD-9-CMDiagnosis200.10Lymphosarcoma, unspecified site, extranodal and solid organ sitesICD-9-CMDiagnosis200.11Lymphosarcoma of lymph nodes of head, face, and neckICD-9-CMDiagnosis	200.0	Reticulosarcoma	ICD-9-CM	Diagnosis
200.02Reticulosarcoma of intrathoracic lymph nodesICD-9-CMDiagnosis200.03Reticulosarcoma of intra-abdominal lymph nodesICD-9-CMDiagnosis200.04Reticulosarcoma of lymph nodes of axilla and upper limbICD-9-CMDiagnosis200.05Reticulosarcoma of lymph nodes of inguinal region and lower limbICD-9-CMDiagnosis200.06Reticulosarcoma of intrapelvic lymph nodesICD-9-CMDiagnosis200.07Reticulosarcoma of spleenICD-9-CMDiagnosis200.08Reticulosarcoma of lymph nodes of multiple sitesICD-9-CMDiagnosis200.1LymphosarcomaICD-9-CMDiagnosis200.10Lymphosarcoma, unspecified site, extranodal and solid organ sitesICD-9-CMDiagnosis200.11Lymphosarcoma of lymph nodes of head, face, and neckICD-9-CMDiagnosis	200.00	Reticulosarcoma, unspecified site, extranodal and solid organ sites	ICD-9-CM	Diagnosis
200.03Reticulosarcoma of intra-abdominal lymph nodesICD-9-CMDiagnosis200.04Reticulosarcoma of lymph nodes of axilla and upper limbICD-9-CMDiagnosis200.05Reticulosarcoma of lymph nodes of inguinal region and lower limbICD-9-CMDiagnosis200.06Reticulosarcoma of intrapelvic lymph nodesICD-9-CMDiagnosis200.07Reticulosarcoma of spleenICD-9-CMDiagnosis200.08Reticulosarcoma of lymph nodes of multiple sitesICD-9-CMDiagnosis200.1LymphosarcomaICD-9-CMDiagnosis200.10Lymphosarcoma, unspecified site, extranodal and solid organ sitesICD-9-CMDiagnosis200.11Lymphosarcoma of lymph nodes of head, face, and neckICD-9-CMDiagnosis	200.01	Reticulosarcoma of lymph nodes of head, face, and neck	ICD-9-CM	Diagnosis
200.04Reticulosarcoma of lymph nodes of axilla and upper limbICD-9-CMDiagnosis200.05Reticulosarcoma of lymph nodes of inguinal region and lower limbICD-9-CMDiagnosis200.06Reticulosarcoma of intrapelvic lymph nodesICD-9-CMDiagnosis200.07Reticulosarcoma of spleenICD-9-CMDiagnosis200.08Reticulosarcoma of lymph nodes of multiple sitesICD-9-CMDiagnosis200.1LymphosarcomaICD-9-CMDiagnosis200.10Lymphosarcoma, unspecified site, extranodal and solid organ sitesICD-9-CMDiagnosis200.11Lymphosarcoma of lymph nodes of head, face, and neckICD-9-CMDiagnosis	200.02	Reticulosarcoma of intrathoracic lymph nodes	ICD-9-CM	Diagnosis
200.05Reticulosarcoma of lymph nodes of inguinal region and lower limbICD-9-CMDiagnosis200.06Reticulosarcoma of intrapelvic lymph nodesICD-9-CMDiagnosis200.07Reticulosarcoma of spleenICD-9-CMDiagnosis200.08Reticulosarcoma of lymph nodes of multiple sitesICD-9-CMDiagnosis200.1LymphosarcomaICD-9-CMDiagnosis200.10Lymphosarcoma, unspecified site, extranodal and solid organ sitesICD-9-CMDiagnosis200.11Lymphosarcoma of lymph nodes of head, face, and neckICD-9-CMDiagnosis	200.03	Reticulosarcoma of intra-abdominal lymph nodes	ICD-9-CM	Diagnosis
200.06Reticulosarcoma of intrapelvic lymph nodesICD-9-CMDiagnosis200.07Reticulosarcoma of spleenICD-9-CMDiagnosis200.08Reticulosarcoma of lymph nodes of multiple sitesICD-9-CMDiagnosis200.1LymphosarcomaICD-9-CMDiagnosis200.10Lymphosarcoma, unspecified site, extranodal and solid organ sitesICD-9-CMDiagnosis200.11Lymphosarcoma of lymph nodes of head, face, and neckICD-9-CMDiagnosis	200.04	Reticulosarcoma of lymph nodes of axilla and upper limb	ICD-9-CM	Diagnosis
200.07Reticulosarcoma of spleenICD-9-CMDiagnosis200.08Reticulosarcoma of lymph nodes of multiple sitesICD-9-CMDiagnosis200.1LymphosarcomaICD-9-CMDiagnosis200.10Lymphosarcoma, unspecified site, extranodal and solid organ sitesICD-9-CMDiagnosis200.11Lymphosarcoma of lymph nodes of head, face, and neckICD-9-CMDiagnosis	200.05	Reticulosarcoma of lymph nodes of inguinal region and lower limb	ICD-9-CM	Diagnosis
200.08Reticulosarcoma of lymph nodes of multiple sitesICD-9-CMDiagnosis200.1LymphosarcomaICD-9-CMDiagnosis200.10Lymphosarcoma, unspecified site, extranodal and solid organ sitesICD-9-CMDiagnosis200.11Lymphosarcoma of lymph nodes of head, face, and neckICD-9-CMDiagnosis	200.06	Reticulosarcoma of intrapelvic lymph nodes	ICD-9-CM	Diagnosis
200.1LymphosarcomaICD-9-CMDiagnosis200.10Lymphosarcoma, unspecified site, extranodal and solid organ sitesICD-9-CMDiagnosis200.11Lymphosarcoma of lymph nodes of head, face, and neckICD-9-CMDiagnosis	200.07	Reticulosarcoma of spleen	ICD-9-CM	Diagnosis
200.10 Lymphosarcoma, unspecified site, extranodal and solid organ sites ICD-9-CM Diagnosis 200.11 Lymphosarcoma of lymph nodes of head, face, and neck ICD-9-CM Diagnosis	200.08	Reticulosarcoma of lymph nodes of multiple sites	ICD-9-CM	Diagnosis
200.11 Lymphosarcoma of lymph nodes of head, face, and neck ICD-9-CM Diagnosis	200.1	Lymphosarcoma	ICD-9-CM	Diagnosis
	200.10	Lymphosarcoma, unspecified site, extranodal and solid organ sites	ICD-9-CM	Diagnosis
200.12 Lymphosarcoma of intrathoracic lymph nodes ICD-9-CM Diagnosis	200.11	Lymphosarcoma of lymph nodes of head, face, and neck	ICD-9-CM	Diagnosis
	200.12	Lymphosarcoma of intrathoracic lymph nodes	ICD-9-CM	Diagnosis
200.13 Lymphosarcoma of intra-abdominal lymph nodes ICD-9-CM Diagnosis	200.13	Lymphosarcoma of intra-abdominal lymph nodes	ICD-9-CM	Diagnosis
200.14 Lymphosarcoma of lymph nodes of axilla and upper limb ICD-9-CM Diagnosis	200.14	Lymphosarcoma of lymph nodes of axilla and upper limb	ICD-9-CM	Diagnosis
200.15 Lymphosarcoma of lymph nodes of inguinal region and lower limb ICD-9-CM Diagnosis	200.15	Lymphosarcoma of lymph nodes of inguinal region and lower limb	ICD-9-CM	Diagnosis
200.16 Lymphosarcoma of intrapelvic lymph nodes ICD-9-CM Diagnosis	200.16	Lymphosarcoma of intrapelvic lymph nodes	ICD-9-CM	Diagnosis
200.17 Lymphosarcoma of spleen ICD-9-CM Diagnosis	200.17	Lymphosarcoma of spleen	ICD-9-CM	Diagnosis

cder_mpl2r_wp008 Page 137 of 223



Code	Description	Code Type	Code Category
200.18	Lymphosarcoma of lymph nodes of multiple sites	ICD-9-CM	Diagnosis
200.2	Burkitt's tumor or lymphoma	ICD-9-CM	Diagnosis
200.20	Burkitt's tumor or lymphoma, unspecified site, extranodal and solid organ sites	ICD-9-CM	Diagnosis
200.21	Burkitt's tumor or lymphoma of lymph nodes of head, face, and neck	ICD-9-CM	Diagnosis
200.22	Burkitt's tumor or lymphoma of intrathoracic lymph nodes	ICD-9-CM	Diagnosis
200.23	Burkitt's tumor or lymphoma of intra-abdominal lymph nodes	ICD-9-CM	Diagnosis
200.24	Burkitt's tumor or lymphoma of lymph nodes of axilla and upper limb	ICD-9-CM	Diagnosis
200.25	Burkitt's tumor or lymphoma of lymph nodes of inguinal region and lower limb	ICD-9-CM	Diagnosis
200.26	Burkitt's tumor or lymphoma of intrapelvic lymph nodes	ICD-9-CM	Diagnosis
200.27	Burkitt's tumor or lymphoma of spleen	ICD-9-CM	Diagnosis
200.28	Burkitt's tumor or lymphoma of lymph nodes of multiple sites	ICD-9-CM	Diagnosis
200.3	Marginal zone lymphoma	ICD-9-CM	Diagnosis
200.30	Marginal zone lymphoma, unspecified site, extranodal and solid organ sites	ICD-9-CM	Diagnosis
200.31	Marginal zone lymphoma, lymph nodes of head, face, and neck	ICD-9-CM	Diagnosis
200.32	Marginal zone lymphoma, intrathoracic lymph nodes	ICD-9-CM	Diagnosis
200.33	Marginal zone lymphoma, intra-abdominal lymph nodes	ICD-9-CM	Diagnosis
200.34	Marginal zone lymphoma, lymph nodes of axilla and upper limb	ICD-9-CM	Diagnosis
200.35	Marginal zone lymphoma, lymph nodes of inguinal region and lower limb	ICD-9-CM	Diagnosis
200.36	Marginal zone lymphoma, intrapelvic lymph nodes	ICD-9-CM	Diagnosis
200.37	Marginal zone lymphoma, spleen	ICD-9-CM	Diagnosis
200.38	Marginal zone lymphoma, lymph nodes of multiple sites	ICD-9-CM	Diagnosis
200.4	Mantle cell lymphoma	ICD-9-CM	Diagnosis
200.40	Mantle cell lymphoma, unspecified site, extranodal and solid organ sites	ICD-9-CM	Diagnosis
200.41	Mantle cell lymphoma, lymph nodes of head, face, and neck	ICD-9-CM	Diagnosis
200.42	Mantle cell lymphoma, intrathoracic lymph nodes	ICD-9-CM	Diagnosis
200.43	Mantle cell lymphoma, intra-abdominal lymph nodes	ICD-9-CM	Diagnosis
200.44	Mantle cell lymphoma, lymph nodes of axilla and upper limb	ICD-9-CM	Diagnosis
200.45	Mantle cell lymphoma, lymph nodes of inguinal region and lower limb	ICD-9-CM	Diagnosis
200.46	Mantle cell lymphoma, intrapelvic lymph nodes	ICD-9-CM	Diagnosis
200.47	Mantle cell lymphoma, spleen	ICD-9-CM	Diagnosis
200.48	Mantle cell lymphoma, lymph nodes of multiple sites	ICD-9-CM	Diagnosis
200.5	Primary central nervous system lymphoma	ICD-9-CM	Diagnosis
200.50	Primary central nervous system lymphoma, unspecified site, extranodal and solid organ sites	ICD-9-CM	Diagnosis
200.51	Primary central nervous system lymphoma, lymph nodes of head, face, and neck	ICD-9-CM	Diagnosis
200.52	Primary central nervous system lymphoma, intrathoracic lymph nodes	ICD-9-CM	Diagnosis
200.53	Primary central nervous system lymphoma, intra-abdominal lymph nodes	ICD-9-CM	Diagnosis
200.54	Primary central nervous system lymphoma, lymph nodes of axilla and upper limb	ICD-9-CM	Diagnosis

cder_mpl2r_wp008 Page 138 of 223



Code	Description	Code Type	Code Category
200.55	Primary central nervous system lymphoma, lymph nodes of inguinal region and lower limb	ICD-9-CM	Diagnosis
200.56	Primary central nervous system lymphoma, intrapelvic lymph nodes	ICD-9-CM	Diagnosis
200.57	Primary central nervous system lymphoma, spleen	ICD-9-CM	Diagnosis
200.58	Primary central nervous system lymphoma, lymph nodes of multiple sites	ICD-9-CM	Diagnosis
200.6	Anaplastic large cell lymphoma	ICD-9-CM	Diagnosis
200.60	Anaplastic large cell lymphoma, unspecified site, extranodal and solid organ sites	ICD-9-CM	Diagnosis
200.61	Anaplastic large cell lymphoma, lymph nodes of head, face, and neck	ICD-9-CM	Diagnosis
200.62	Anaplastic large cell lymphoma, intrathoracic lymph nodes	ICD-9-CM	Diagnosis
200.63	Anaplastic large cell lymphoma, intra-abdominal lymph nodes	ICD-9-CM	Diagnosis
200.64	Anaplastic large cell lymphoma, lymph nodes of axilla and upper limb	ICD-9-CM	Diagnosis
200.65	Anaplastic large cell lymphoma, lymph nodes of inguinal region and lower limb	ICD-9-CM	Diagnosis
200.66	Anaplastic large cell lymphoma, intrapelvic lymph nodes	ICD-9-CM	Diagnosis
200.67	Anaplastic large cell lymphoma, spleen	ICD-9-CM	Diagnosis
200.68	Anaplastic large cell lymphoma, lymph nodes of multiple sites	ICD-9-CM	Diagnosis
200.7	Large cell lymphoma	ICD-9-CM	Diagnosis
200.70	Large cell lymphoma, unspecified site, extranodal and solid organ sites	ICD-9-CM	Diagnosis
200.71	Large cell lymphoma, lymph nodes of head, face, and neck	ICD-9-CM	Diagnosis
200.72	Large cell lymphoma, intrathoracic lymph nodes	ICD-9-CM	Diagnosis
200.73	Large cell lymphoma, intra-abdominal lymph nodes	ICD-9-CM	Diagnosis
200.74	Large cell lymphoma, lymph nodes of axilla and upper limb	ICD-9-CM	Diagnosis
200.75	Large cell lymphoma, lymph nodes of inguinal region and lower limb	ICD-9-CM	Diagnosis
200.76	Large cell lymphoma, intrapelvic lymph nodes	ICD-9-CM	Diagnosis
200.77	Large cell lymphoma, spleen	ICD-9-CM	Diagnosis
200.78	Large cell lymphoma, lymph nodes of multiple sites	ICD-9-CM	Diagnosis
200.8	Other named variants of lymphosarcoma and reticulosarcoma	ICD-9-CM	Diagnosis
200.80	Other named variants, unspecified site, extranodal and solid organ sites	ICD-9-CM	Diagnosis
200.81	Other named variants of lymphosarcoma and reticulosarcoma of lymph nodes of head, face, and neck		Diagnosis
200.82	Other named variants of lymphosarcoma and reticulosarcoma of intrathoracic lymph nodes	ICD-9-CM	Diagnosis
200.83	Other named variants of lymphosarcoma and reticulosarcoma of intra- abdominal lymph nodes	ICD-9-CM	Diagnosis
200.84	Other named variants of lymphosarcoma and reticulosarcoma of lymph nodes of axilla and upper limb	ICD-9-CM	Diagnosis
200.85	Other named variants of lymphosarcoma and reticulosarcoma of lymph nodes of inguinal region and lower limb	ICD-9-CM	Diagnosis
200.86	Other named variants of lymphosarcoma and reticulosarcoma of intrapelvic lymph nodes	ICD-9-CM	Diagnosis
200.87	Other named variants of lymphosarcoma and reticulosarcoma of spleen	ICD-9-CM	Diagnosis
200.88	Other named variants of lymphosarcoma and reticulosarcoma of lymph nodes of multiple sites	ICD-9-CM	Diagnosis

cder_mpl2r_wp008 Page 139 of 223



Code	Description	Code Type	Code Category
201	Hodgkin's disease	ICD-9-CM	Diagnosis
201.0	Hodgkin's paragranuloma	ICD-9-CM	Diagnosis
201.00	Hodgkin's paragranuloma, unspecified site, extranodal and solid organ sites	ICD-9-CM	Diagnosis
201.01	Hodgkin's paragranuloma of lymph nodes of head, face, and neck	ICD-9-CM	Diagnosis
201.02	Hodgkin's paragranuloma of intrathoracic lymph nodes	ICD-9-CM	Diagnosis
201.03	Hodgkin's paragranuloma of intra-abdominal lymph nodes	ICD-9-CM	Diagnosis
201.04	Hodgkin's paragranuloma of lymph nodes of axilla and upper limb	ICD-9-CM	Diagnosis
201.05	Hodgkin's paragranuloma of lymph nodes of inguinal region and lower limb	ICD-9-CM	Diagnosis
201.06	Hodgkin's paragranuloma of intrapelvic lymph nodes	ICD-9-CM	Diagnosis
201.07	Hodgkin's paragranuloma of spleen	ICD-9-CM	Diagnosis
201.08	Hodgkin's paragranuloma of lymph nodes of multiple sites	ICD-9-CM	Diagnosis
201.1	Hodgkin's granuloma	ICD-9-CM	Diagnosis
201.10	Hodgkin's granuloma, unspecified site, extranodal and solid organ sites	ICD-9-CM	Diagnosis
201.11	Hodgkin's granuloma of lymph nodes of head, face, and neck	ICD-9-CM	Diagnosis
201.12	Hodgkin's granuloma of intrathoracic lymph nodes	ICD-9-CM	Diagnosis
201.13	Hodgkin's granuloma of intra-abdominal lymph nodes	ICD-9-CM	Diagnosis
201.14	Hodgkin's granuloma of lymph nodes of axilla and upper limb	ICD-9-CM	Diagnosis
201.15	Hodgkin's granuloma of lymph nodes of inguinal region and lower limb	ICD-9-CM	Diagnosis
201.16	Hodgkin's granuloma of intrapelvic lymph nodes	ICD-9-CM	Diagnosis
201.17	Hodgkin's granuloma of spleen	ICD-9-CM	Diagnosis
201.18	Hodgkin's granuloma of lymph nodes of multiple sites	ICD-9-CM	Diagnosis
201.2	Hodgkin's sarcoma	ICD-9-CM	Diagnosis
201.20	Hodgkin's sarcoma, unspecified site, extranodal and solid organ sites	ICD-9-CM	Diagnosis
201.21	Hodgkin's sarcoma of lymph nodes of head, face, and neck	ICD-9-CM	Diagnosis
201.22	Hodgkin's sarcoma of intrathoracic lymph nodes	ICD-9-CM	Diagnosis
201.23	Hodgkin's sarcoma of intra-abdominal lymph nodes	ICD-9-CM	Diagnosis
201.24	Hodgkin's sarcoma of lymph nodes of axilla and upper limb	ICD-9-CM	Diagnosis
201.25	Hodgkin's sarcoma of lymph nodes of inguinal region and lower limb	ICD-9-CM	Diagnosis
201.26	Hodgkin's sarcoma of intrapelvic lymph nodes	ICD-9-CM	Diagnosis
201.27	Hodgkin's sarcoma of spleen	ICD-9-CM	Diagnosis
201.28	Hodgkin's sarcoma of lymph nodes of multiple sites	ICD-9-CM	Diagnosis
201.4	Hodgkin's disease, lymphocytic-histiocytic predominance	ICD-9-CM	Diagnosis
201.40	Hodgkin's disease, lymphocytic-histiocytic predominance, unspecified site, extranodal and solid organ sites	ICD-9-CM	Diagnosis
201.41	Hodgkin's disease, lymphocytic-histiocytic predominance of lymph nodes of head, face, and neck	ICD-9-CM	Diagnosis
201.42	Hodgkin's disease, lymphocytic-histiocytic predominance of intrathoracic lymph nodes	ICD-9-CM	Diagnosis
201.43	Hodgkin's disease, lymphocytic-histiocytic predominance of intra-abdominal lymph nodes	ICD-9-CM	Diagnosis
201.44	Hodgkin's disease, lymphocytic-histiocytic predominance of lymph nodes of axilla and upper limb	ICD-9-CM	Diagnosis

cder_mpl2r_wp008 Page 140 of 223



Code	Description	Code Type	Code Category
201.45	Hodgkin's disease, lymphocytic-histiocytic predominance of lymph nodes of inguinal region and lower limb	ICD-9-CM	Diagnosis
201.46	Hodgkin's disease, lymphocytic-histiocytic predominance of intrapelvic lymph nodes	ICD-9-CM	Diagnosis
201.47	Hodgkin's disease, lymphocytic-histiocytic predominance of spleen	ICD-9-CM	Diagnosis
201.48	Hodgkin's disease, lymphocytic-histiocytic predominance of lymph nodes of multiple sites	ICD-9-CM	Diagnosis
201.5	Hodgkin's disease, nodular sclerosis	ICD-9-CM	Diagnosis
201.50	Hodgkin's disease, nodular sclerosis, unspecified site, extranodal and solid organ sites	ICD-9-CM	Diagnosis
201.51	Hodgkin's disease, nodular sclerosis, of lymph nodes of head, face, and neck	ICD-9-CM	Diagnosis
201.52	Hodgkin's disease, nodular sclerosis, of intrathoracic lymph nodes	ICD-9-CM	Diagnosis
201.53	Hodgkin's disease, nodular sclerosis, of intra-abdominal lymph nodes	ICD-9-CM	Diagnosis
201.54	Hodgkin's disease, nodular sclerosis, of lymph nodes of axilla and upper limb	ICD-9-CM	Diagnosis
201.55	Hodgkin's disease, nodular sclerosis, of lymph nodes of inguinal region and lower limb	ICD-9-CM	Diagnosis
201.56	Hodgkin's disease, nodular sclerosis, of intrapelvic lymph nodes	ICD-9-CM	Diagnosis
201.57	Hodgkin's disease, nodular sclerosis, of spleen	ICD-9-CM	Diagnosis
201.58	Hodgkin's disease, nodular sclerosis, of lymph nodes of multiple sites	ICD-9-CM	Diagnosis
201.6	Hodgkin's disease, mixed cellularity	ICD-9-CM	Diagnosis
201.60	Hodgkin's disease, mixed cellularity, unspecified site, extranodal and solid organ sites	ICD-9-CM	Diagnosis
201.61	Hodgkin's disease, mixed cellularity, involving lymph nodes of head, face, and neck	ICD-9-CM	Diagnosis
201.62	Hodgkin's disease, mixed cellularity, of intrathoracic lymph nodes	ICD-9-CM	Diagnosis
201.63	Hodgkin's disease, mixed cellularity, of intra-abdominal lymph nodes	ICD-9-CM	Diagnosis
201.64	Hodgkin's disease, mixed cellularity, of lymph nodes of axilla and upper limb	ICD-9-CM	Diagnosis
201.65	Hodgkin's disease, mixed cellularity, of lymph nodes of inguinal region and lower limb	ICD-9-CM	Diagnosis
201.66	Hodgkin's disease, mixed cellularity, of intrapelvic lymph nodes	ICD-9-CM	Diagnosis
201.67	Hodgkin's disease, mixed cellularity, of spleen	ICD-9-CM	Diagnosis
201.68	Hodgkin's disease, mixed cellularity, of lymph nodes of multiple sites	ICD-9-CM	Diagnosis
201.7	Hodgkin's disease, lymphocytic depletion	ICD-9-CM	Diagnosis
201.70	Hodgkin's disease, lymphocytic depletion, unspecified site, extranodal and solid organ sites	ICD-9-CM	Diagnosis
201.71	Hodgkin's disease, lymphocytic depletion, of lymph nodes of head, face, and neck	ICD-9-CM	Diagnosis
201.72	Hodgkin's disease, lymphocytic depletion, of intrathoracic lymph nodes	ICD-9-CM	Diagnosis
201.73	Hodgkin's disease, lymphocytic depletion, of intra-abdominal lymph nodes	ICD-9-CM	Diagnosis
201.74	Hodgkin's disease, lymphocytic depletion, of lymph nodes of axilla and upper limb	ICD-9-CM	Diagnosis

cder_mpl2r_wp008 Page 141 of 223



Code	Description	Code Type	Code Category
201.75	Hodgkin's disease, lymphocytic depletion, of lymph nodes of inguinal region and lower limb	ICD-9-CM	Diagnosis
201.76	Hodgkin's disease, lymphocytic depletion, of intrapelvic lymph nodes	ICD-9-CM	Diagnosis
201.77	Hodgkin's disease, lymphocytic depletion, of spleen	ICD-9-CM	Diagnosis
201.78	Hodgkin's disease, lymphocytic depletion, of lymph nodes of multiple sites	ICD-9-CM	Diagnosis
201.9	Hodgkin's disease, unspecified type	ICD-9-CM	Diagnosis
201.90	Hodgkin's disease, unspecified type, unspecified site, extranodal and solid organ sites	ICD-9-CM	Diagnosis
201.91	Hodgkin's disease, unspecified type, of lymph nodes of head, face, and neck	ICD-9-CM	Diagnosis
201.92	Hodgkin's disease, unspecified type, of intrathoracic lymph nodes	ICD-9-CM	Diagnosis
201.93	Hodgkin's disease, unspecified type, of intra-abdominal lymph nodes	ICD-9-CM	Diagnosis
201.94	Hodgkin's disease, unspecified type, of lymph nodes of axilla and upper limb	ICD-9-CM	Diagnosis
201.95	Hodgkin's disease, unspecified type, of lymph nodes of inguinal region and lower limb	ICD-9-CM	Diagnosis
201.96	Hodgkin's disease, unspecified type, of intrapelvic lymph nodes	ICD-9-CM	Diagnosis
201.97	Hodgkin's disease, unspecified type, of spleen	ICD-9-CM	Diagnosis
201.98	Hodgkin's disease, unspecified type, of lymph nodes of multiple sites	ICD-9-CM	Diagnosis
202	Other malignant neoplasms of lymphoid and histiocytic tissue	ICD-9-CM	Diagnosis
202.0	Nodular lymphoma	ICD-9-CM	Diagnosis
202.00	Nodular lymphoma, unspecified site, extranodal and solid organ sites	ICD-9-CM	Diagnosis
202.01	Nodular lymphoma of lymph nodes of head, face, and neck	ICD-9-CM	Diagnosis
202.02	Nodular lymphoma of intrathoracic lymph nodes	ICD-9-CM	Diagnosis
202.03	Nodular lymphoma of intra-abdominal lymph nodes	ICD-9-CM	Diagnosis
202.04	Nodular lymphoma of lymph nodes of axilla and upper limb	ICD-9-CM	Diagnosis
202.05	Nodular lymphoma of lymph nodes of inguinal region and lower limb	ICD-9-CM	Diagnosis
202.06	Nodular lymphoma of intrapelvic lymph nodes	ICD-9-CM	Diagnosis
202.07	Nodular lymphoma of spleen	ICD-9-CM	Diagnosis
202.08	Nodular lymphoma of lymph nodes of multiple sites	ICD-9-CM	Diagnosis
202.1	Mycosis fungoides	ICD-9-CM	Diagnosis
202.10	Mycosis fungoides, unspecified site, extranodal and solid organ sites	ICD-9-CM	Diagnosis
202.11	Mycosis fungoides of lymph nodes of head, face, and neck	ICD-9-CM	Diagnosis
202.12	Mycosis fungoides of intrathoracic lymph nodes	ICD-9-CM	Diagnosis
202.13	Mycosis fungoides of intra-abdominal lymph nodes	ICD-9-CM	Diagnosis
202.14	Mycosis fungoides of lymph nodes of axilla and upper limb	ICD-9-CM	Diagnosis
202.15	Mycosis fungoides of lymph nodes of inguinal region and lower limb	ICD-9-CM	Diagnosis
202.16	Mycosis fungoides of intrapelvic lymph nodes	ICD-9-CM	Diagnosis
202.17	Mycosis fungoides of spleen	ICD-9-CM	Diagnosis
202.18	Mycosis fungoides of lymph nodes of multiple sites	ICD-9-CM	Diagnosis
202.2	Sezary's disease	ICD-9-CM	Diagnosis
202.20	Sezary's disease, unspecified site, extranodal and solid organ sites	ICD-9-CM	Diagnosis
202.21	Sezary's disease of lymph nodes of head, face, and neck	ICD-9-CM	Diagnosis
202.22	Sezary's disease of intrathoracic lymph nodes	ICD-9-CM	Diagnosis

cder_mpl2r_wp008 Page 142 of 223



Code	Description	Code Type	Code Category
202.23	Sezary's disease of intra-abdominal lymph nodes	ICD-9-CM	Diagnosis
202.24	Sezary's disease of lymph nodes of axilla and upper limb	ICD-9-CM	Diagnosis
202.25	Sezary's disease of lymph nodes of inguinal region and lower limb	ICD-9-CM	Diagnosis
202.26	Sezary's disease of intrapelvic lymph nodes	ICD-9-CM	Diagnosis
202.27	Sezary's disease of spleen	ICD-9-CM	Diagnosis
202.28	Sezary's disease of lymph nodes of multiple sites	ICD-9-CM	Diagnosis
202.3	Malignant histiocytosis	ICD-9-CM	Diagnosis
202.30	Malignant histiocytosis, unspecified site, extranodal and solid organ sites	ICD-9-CM	Diagnosis
202.31	Malignant histiocytosis of lymph nodes of head, face, and neck	ICD-9-CM	Diagnosis
202.32	Malignant histiocytosis of intrathoracic lymph nodes	ICD-9-CM	Diagnosis
202.33	Malignant histiocytosis of intra-abdominal lymph nodes	ICD-9-CM	Diagnosis
202.34	Malignant histiocytosis of lymph nodes of axilla and upper limb	ICD-9-CM	Diagnosis
202.35	Malignant histiocytosis of lymph nodes of inguinal region and lower limb	ICD-9-CM	Diagnosis
202.36	Malignant histiocytosis of intrapelvic lymph nodes	ICD-9-CM	Diagnosis
202.37	Malignant histiocytosis of spleen	ICD-9-CM	Diagnosis
202.38	Malignant histiocytosis of lymph nodes of multiple sites	ICD-9-CM	Diagnosis
202.4	Leukemic reticuloendotheliosis	ICD-9-CM	Diagnosis
202.40	Leukemic reticuloendotheliosis, unspecified site, extranodal and solid organ sites	ICD-9-CM	Diagnosis
202.41	Leukemic reticuloendotheliosis of lymph nodes of head, face, and neck	ICD-9-CM	Diagnosis
202.42	Leukemic reticuloendotheliosis of intrathoracic lymph nodes	ICD-9-CM	Diagnosis
202.43	Leukemic reticuloendotheliosis of intra-abdominal lymph nodes	ICD-9-CM	Diagnosis
202.44	Leukemic reticuloendotheliosis of lymph nodes of axilla and upper limb	ICD-9-CM	Diagnosis
202.45	Leukemic reticuloendotheliosis of lymph nodes of inguinal region and lower limb	ICD-9-CM	Diagnosis
202.46	Leukemic reticuloendotheliosis of intrapelvic lymph nodes	ICD-9-CM	Diagnosis
202.47	Leukemic reticuloendotheliosis of spleen	ICD-9-CM	Diagnosis
202.48	Leukemic reticuloendotheliosis of lymph nodes of multiple sites	ICD-9-CM	Diagnosis
202.5	Letterer-Siwe disease	ICD-9-CM	Diagnosis
202.50	Letterer-Siwe disease, unspecified site, extranodal and solid organ sites	ICD-9-CM	Diagnosis
202.51	Letterer-Siwe disease of lymph nodes of head, face, and neck	ICD-9-CM	Diagnosis
202.52	Letterer-Siwe disease of intrathoracic lymph nodes	ICD-9-CM	Diagnosis
202.53	Letterer-Siwe disease of intra-abdominal lymph nodes	ICD-9-CM	Diagnosis
202.54	Letterer-Siwe disease of lymph nodes of axilla and upper limb	ICD-9-CM	Diagnosis
202.55	Letterer-Siwe disease of lymph nodes of inguinal region and lower limb	ICD-9-CM	Diagnosis
202.56	Letterer-Siwe disease of intrapelvic lymph nodes	ICD-9-CM	Diagnosis
202.57	Letterer-Siwe disease of spleen	ICD-9-CM	Diagnosis
202.58	Letterer-Siwe disease of lymph nodes of multiple sites	ICD-9-CM	Diagnosis
202.6	Malignant mast cell tumors	ICD-9-CM	Diagnosis
202.60	Malignant mast cell tumors, unspecified site, extranodal and solid organ sites	ICD-9-CM	Diagnosis
202.61	Malignant mast cell tumors of lymph nodes of head, face, and neck	ICD-9-CM	Diagnosis
202.62	Malignant mast cell tumors of intrathoracic lymph nodes	ICD-9-CM	Diagnosis
202.63	Malignant mast cell tumors of intra-abdominal lymph nodes	ICD-9-CM	Diagnosis
202.64	Malignant mast cell tumors of lymph nodes of axilla and upper limb	ICD-9-CM	Diagnosis

cder_mpl2r_wp008 Page 143 of 223



Code	Description	Code Type	Code Category
202.65	Malignant mast cell tumors of lymph nodes of inguinal region and lower limb	ICD-9-CM	Diagnosis
202.66	Malignant mast cell tumors of intrapelvic lymph nodes	ICD-9-CM	Diagnosis
202.67	Malignant mast cell tumors of spleen	ICD-9-CM	Diagnosis
202.68	Malignant mast cell tumors of lymph nodes of multiple sites	ICD-9-CM	Diagnosis
202.7	Peripheral T-cell lymphoma	ICD-9-CM	Diagnosis
202.70	Peripheral T-cell lymphoma, unspecified site, extranodal and solid organ sites	ICD-9-CM	Diagnosis
202.71	Peripheral T-cell lymphoma, lymph nodes of head, face, and neck	ICD-9-CM	Diagnosis
202.72	Peripheral T-cell lymphoma, intrathoracic lymph nodes	ICD-9-CM	Diagnosis
202.73	Peripheral T-cell lymphoma, intra-abdominal lymph nodes	ICD-9-CM	Diagnosis
202.74	Peripheral T-cell lymphoma, lymph nodes of axilla and upper limb	ICD-9-CM	Diagnosis
202.75	Peripheral T-cell lymphoma, lymph nodes of inguinal region and lower limb	ICD-9-CM	Diagnosis
202.76	Peripheral T-cell lymphoma, intrapelvic lymph nodes	ICD-9-CM	Diagnosis
202.77	Peripheral T-cell lymphoma, spleen	ICD-9-CM	Diagnosis
202.78	Peripheral T-cell lymphoma, lymph nodes of multiple sites	ICD-9-CM	Diagnosis
202.8	Other malignant lymphomas	ICD-9-CM	Diagnosis
202.80	Other malignant lymphomas, unspecified site, extranodal and solid organ sites	ICD-9-CM	Diagnosis
202.81	Other malignant lymphomas of lymph nodes of head, face, and neck	ICD-9-CM	Diagnosis
202.82	Other malignant lymphomas of intrathoracic lymph nodes	ICD-9-CM	Diagnosis
202.83	Other malignant lymphomas of intra-abdominal lymph nodes	ICD-9-CM	Diagnosis
202.84	Other malignant lymphomas of lymph nodes of axilla and upper limb	ICD-9-CM	Diagnosis
202.85	Other malignant lymphomas of lymph nodes of inguinal region and lower limb	ICD-9-CM	Diagnosis
202.86	Other malignant lymphomas of intrapelvic lymph nodes	ICD-9-CM	Diagnosis
202.87	Other malignant lymphomas of spleen	ICD-9-CM	Diagnosis
202.88	Other malignant lymphomas of lymph nodes of multiple sites	ICD-9-CM	Diagnosis
202.9	Other and unspecified malignant neoplasms of lymphoid and histiocytic tissue	ICD-9-CM	Diagnosis
202.90	Other and unspecified malignant neoplasms of lymphoid and histiocytic tissue,	ICD-9-CM	Diagnosis
	unspecified site, extranodal and solid organ sites		
202.91	Other and unspecified malignant neoplasms of lymphoid and histiocytic tissue of	ICD-9-CM	Diagnosis
	lymph nodes of head, face, and neck		
202.92	Other and unspecified malignant neoplasms of lymphoid and histiocytic tissue of	ICD-9-CM	Diagnosis
	intrathoracic lymph nodes		
202.93	Other and unspecified malignant neoplasms of lymphoid and histiocytic tissue of	ICD-9-CM	Diagnosis
	intra-abdominal lymph nodes		
202.94	Other and unspecified malignant neoplasms of lymphoid and histiocytic tissue of	ICD-9-CM	Diagnosis
	lymph nodes of axilla and upper limb		
202.95	Other and unspecified malignant neoplasms of lymphoid and histiocytic tissue of	ICD-9-CM	Diagnosis
	lymph nodes of inguinal region and lower limb		
202.96	Other and unspecified malignant neoplasms of lymphoid and histiocytic tissue of	ICD-9-CM	Diagnosis
	intrapelvic lymph nodes		

cder_mpl2r_wp008 Page 144 of 223



spleen 202.98 Other and unspecified malignant neoplasms of lymphoid and histiocytic tissue of ICD-9-CM Diagnosis lymph nodes of multiple sites 203 Multiple myeloma and immunoproliferative neoplasms ICD-9-CM Diagnosis 203.0 Multiple myeloma, without mention of having achieved remission ICD-9-CM Diagnosis 203.0.1 Multiple myeloma in remission ICD-9-CM Diagnosis 203.0.2 Multiple myeloma in remission ICD-9-CM Diagnosis 203.1.1 Plasma cell leukemia in remission ICD-9-CM Diagnosis 203.1.2 Plasma cell leukemia, without mention of having achieved remission ICD-9-CM Diagnosis 203.1.1 Plasma cell leukemia, in relapse ICD-9-CM Diagnosis 203.1.2 Plasma cell leukemia in remission ICD-9-CM Diagnosis 203.1.2 Plasma cell leukemia, in relapse ICD-9-CM Diagnosis 203.1.2 Plasma cell leukemia, in relapse ICD-9-CM Diagnosis 203.8.0 Other immunoproliferative neoplasms, without mention of having achieved ICD-9-CM Diagnosis 203.8.0 Other immunoproliferative neoplasms, without mention of having achieved ICD-9-CM Diagnosis 203.8.1 Other immunoproliferative neoplasms, in relapse ICD-9-CM Diagnosis 203.8.2 Other immunoproliferative neoplasms, in relapse ICD-9-CM Diagnosis 204.0 Acute lymphoid leukemia 204.1 Chronic lymphoid leukemia, in relapse 204.1 Chronic lymphoid leukemia, in relapse 204.2 Acute lymphoid leukemia, in relapse 204.1 Chronic lymphoid leukemia, without mention of having achieved remission 205.9 CM Diagnosis 204.1 Chronic lymphoid leukemia, in relapse 204.1 Chronic lymphoid leukemia in remission 205.9 CM Diagnosis 204.1 Chronic lymphoid leukemia in remission 205.9 CM Diagnosis 204.1 Chronic lymphoid leukemia in remission 206.9 CM Diagnosis 204.1 Chronic lymphoid leukemia in remission 206.9 CM Diagnosis 204.1 Chronic lymphoid leukemia in remission 206.9 CM Diagnosis 204.2 Subacute lymphoid leukemia in remission 207.9 CM Diagnosis 208.2 Other lymphoid leukemia in remis	Code	Description	Code Type	Code Category
Other and unspecified malignant neoplasms of lymphoid and histiocytic tissue of ICD-9-CM lymph nodes of multiple sites 203 Multiple myeloma and immunoproliferative neoplasms ICD-9-CM Diagnosis 203.0 Multiple myeloma and immunoproliferative neoplasms ICD-9-CM Diagnosis 203.0 Multiple myeloma, without mention of having achieved remission ICD-9-CM Diagnosis 203.01 Multiple myeloma, in reliapse ICD-9-CM Diagnosis 203.02 Multiple myeloma, in reliapse ICD-9-CM Diagnosis 203.03 Multiple myeloma, in reliapse ICD-9-CM Diagnosis 203.10 Plasma cell leukemia, without mention of having achieved remission ICD-9-CM Diagnosis 203.11 Plasma cell leukemia, in reliapse ICD-9-CM Diagnosis 203.12 Plasma cell leukemia in remission ICD-9-CM Diagnosis 203.13 Plasma cell leukemia, in relapse ICD-9-CM Diagnosis 203.14 Plasma cell leukemia, in relapse ICD-9-CM Diagnosis 203.15 Other immunoproliferative neoplasms ICD-9-CM Diagnosis 203.16 Other immunoproliferative neoplasms, without mention of having achieved ICD-9-CM Diagnosis 203.80 Other immunoproliferative neoplasms in remission ICD-9-CM Diagnosis 203.81 Other immunoproliferative neoplasms in remission ICD-9-CM Diagnosis 203.82 Other immunoproliferative neoplasms in remission ICD-9-CM Diagnosis 204.04 Other immunoproliferative neoplasms in remission ICD-9-CM Diagnosis 204.05 Other immunoproliferative neoplasms in remission ICD-9-CM Diagnosis 204.06 Acute lymphoid leukemia IcD-9-CM Diagnosis 204.07 Other immunoproliferative neoplasms in remission ICD-9-CM Diagnosis 204.08 Other immunoproliferative neoplasms in remission ICD-9-CM Diagnosis 204.01 Acute lymphoid leukemia in remission ICD-9-CM Diagnosis 204.02 Other immunoproliferative neoplasms in remission ICD-9-CM Diagnosis 204.03 Other lymphoid leukemia in remission ICD-9-CM Diagnosis 204.04 Other lymphoid leukemia in remission ICD-9-CM Diagnosis 204.11 Chronic lymphoid leukemia in remission ICD-9-CM Diagnosis 204.12 Other lymphoid leukemia, without mention of having achieved remission ICD-9-CM Diagnosis 204.12 Subacute lymphoid leuk	202.97	Other and unspecified malignant neoplasms of lymphoid and histiocytic tissue of	ICD-9-CM	Diagnosis
Imph nodes of multiple sites CD-9-CM Diagnosis		spleen		
Multiple myeloma and immunoproliferative neoplasms ICD-9-CM Diagnosis 203.0 Multiple myeloma ICD-9-CM Diagnosis 203.00 Multiple myeloma, without mention of having achieved remission ICD-9-CM Diagnosis 203.01 Multiple myeloma, in relapse ICD-9-CM Diagnosis 203.02 Multiple myeloma, in relapse ICD-9-CM Diagnosis 203.10 Plasma cell leukemia and in remission ICD-9-CM Diagnosis 203.11 Plasma cell leukemia, without mention of having achieved remission ICD-9-CM Diagnosis 203.11 Plasma cell leukemia, in relapse ICD-9-CM Diagnosis 203.12 Plasma cell leukemia, in relapse ICD-9-CM Diagnosis 203.13 Plasma cell leukemia, in relapse ICD-9-CM Diagnosis 203.14 Plasma cell leukemia, in relapse ICD-9-CM Diagnosis 203.15 Plasma cell leukemia, in relapse ICD-9-CM Diagnosis 203.16 Diagnosis ICD-9-CM Diagnosis 203.17 Plasma cell leukemia, in relapse ICD-9-CM Diagnosis 203.18 Other immunoproliferative neoplasms, without mention of having achieved ICD-9-CM Diagnosis 203.22 Dither immunoproliferative neoplasms, in relapse ICD-9-CM Diagnosis 203.22 Other immunoproliferative neoplasms, in relapse ICD-9-CM Diagnosis 204.00 Acute lymphoid leukemia ICD-9-CM Diagnosis 204.01 Acute lymphoid leukemia ICD-9-CM Diagnosis 204.02 Acute lymphoid leukemia, without mention of having achieved remission ICD-9-CM Diagnosis 204.01 Acute lymphoid leukemia, in relapse ICD-9-CM Diagnosis 204.01 Acute lymphoid leukemia, without mention of having achieved remission ICD-9-CM Diagnosis 204.11 Chronic lymphoid leukemia in remission ICD-9-CM Diagnosis 204.12 Chronic lymphoid leukemia, without mention of having achieved remission ICD-9-CM Diagnosis 204.12 Chronic lymphoid leukemia in remission ICD-9-CM Diagnosis 204.22 Subacute lymphoid leukemia in remission ICD-9-CM Diagnosis 204.23 Subacute lymphoid leukemia in remission ICD-9-CM Diagnosis 204.24 Ot	202.98	Other and unspecified malignant neoplasms of lymphoid and histiocytic tissue of	ICD-9-CM	Diagnosis
203.0 Multiple myeloma 203.00 Multiple myeloma, without mention of having achieved remission 203.01 Multiple myeloma in remission 203.02 Multiple myeloma in remission 203.02 Multiple myeloma, in relapse 203.03 Multiple myeloma, in relapse 203.10 Plasma cell leukemia 203.11 Plasma cell leukemia in remission 203.12 Plasma cell leukemia, without mention of having achieved remission 203.12 Plasma cell leukemia, in relapse 203.13 Plasma cell leukemia in remission 203.14 Plasma cell leukemia, in relapse 203.15 Plasma cell leukemia, in relapse 203.16 Plasma cell leukemia, in relapse 203.17 Plasma cell leukemia, in relapse 203.18 Other immunoproliferative neoplasms 203.80 Other immunoproliferative neoplasms, without mention of having achieved 203.81 Other immunoproliferative neoplasms, in relapse 203.82 Other immunoproliferative neoplasms, in relapse 203.82 Other immunoproliferative neoplasms, in relapse 204 Lymphoid leukemia 204.01 Acute lymphoid leukemia 205.02 Acute lymphoid leukemia 206.03 Acute lymphoid leukemia in remission 207.04 Acute lymphoid leukemia in remission 208.04 Acute lymphoid leukemia, without mention of having achieved remission 208.05 Acute lymphoid leukemia, in relapse 208.06 Acute lymphoid leukemia, in relapse 208.07 Acute lymphoid leukemia, in relapse 208.08 Acute lymphoid leukemia, in relapse 208.09 Acute lymphoid leukemia in remission 208.01 Chronic lymphoid leukemia in remission 208.02 Acute lymphoid leukemia, in relapse 208.03 Diagnosis 208.04 Acute lymphoid leukemia, in relapse 208.05 Acute lymphoid leukemia in remission 208.06 Acute lymphoid leukemia in remission 208.07 Acute lymphoid leukemia in remission 208.08 Acute lymphoid leukemia in remission 208.09 Acute lymphoid leukemia in remission 208.00 Acute lymphoid leukemia in remission 209.00 Acute lymphoid leukemia 209.00		lymph nodes of multiple sites		
203.00 Multiple myeloma, without mention of having achieved remission ICD-9-CM Diagnosis 203.01 Multiple myeloma in remission ICD-9-CM Diagnosis 203.02 Multiple myeloma, in relapse ICD-9-CM Diagnosis 203.1 Plasma cell leukemia (ICD-9-CM Diagnosis 203.1 Plasma cell leukemia (ICD-9-CM Diagnosis 203.10 Plasma cell leukemia in remission ICD-9-CM Diagnosis 203.11 Plasma cell leukemia, in relapse ICD-9-CM Diagnosis 203.12 Plasma cell leukemia, in relapse ICD-9-CM Diagnosis 203.12 Plasma cell leukemia, in relapse ICD-9-CM Diagnosis 203.80 Other immunoproliferative neoplasms ICD-9-CM Diagnosis 203.80 Other immunoproliferative neoplasms ICD-9-CM Diagnosis remission ICD-9-CM Diagnosis 203.82 Other immunoproliferative neoplasms, in relapse ICD-9-CM Diagnosis 203.82 Other immunoproliferative neoplasms, in relapse ICD-9-CM Diagnosis 204.1 Lymphoid leukemia ICD-9-CM Diagnosis 204.1 Lymphoid leukemia ICD-9-CM Diagnosis 204.0 Acute lymphoid leukemia ICD-9-CM Diagnosis 204.0 Acute lymphoid leukemia, without mention of having achieved remission ICD-9-CM Diagnosis 204.0 Acute lymphoid leukemia, in relapse ICD-9-CM Diagnosis 204.1 Chronic lymphoid leukemia, in relapse ICD-9-CM Diagnosis 204.1 Chronic lymphoid leukemia, in relapse ICD-9-CM Diagnosis 204.1 Chronic lymphoid leukemia, without mention of having achieved remission ICD-9-CM Diagnosis 204.1 Chronic lymphoid leukemia, without mention of having achieved remission ICD-9-CM Diagnosis 204.1 Chronic lymphoid leukemia, in relapse ICD-9-CM Diagnosis 204.1 Chronic lymphoid leukemia, in relapse ICD-9-CM Diagnosis 204.1 Chronic lymphoid leukemia, in relapse ICD-9-CM Diagnosis 204.2 Subacute lymphoid leukemia, in relapse ICD-9-CM Diagnosis 204.8 Other lymphoid leukemia, in relapse ICD-9-CM Diagnosis 204.8 Other lymphoid leukemia in remission ICD-9-CM Diagnosis 204.8 Other lymphoid leukemia in re	203	Multiple myeloma and immunoproliferative neoplasms	ICD-9-CM	Diagnosis
203.01 Multiple myeloma in remission ICD-9-CM Diagnosis 203.02 Multiple myeloma, in relapse ICD-9-CM Diagnosis 203.10 Plasma cell leukemia ICD-9-CM Diagnosis 203.11 Plasma cell leukemia in remission ICD-9-CM Diagnosis 203.12 Other immunoproliferative neoplasms ICD-9-CM Diagnosis 203.80 Other immunoproliferative neoplasms, without mention of having achieved ICD-9-CM Diagnosis 203.81 Other immunoproliferative neoplasms, in relapse ICD-9-CM Diagnosis 204.02 Lymphoid leukemia ICD-9-CM Diagnosis 204.03 Acute lymphoid leukemia ICD-9-CM Diagnosis 204.04.0 Acute lymphoid leukemia, in relapse ICD-9-CM Diagnosis 204.01 Acute lymphoid leukemia, in relapse ICD-9-CM Diagnosis 204.02 Acute lymphoid leukemia, in relapse ICD-9-CM Diagnosis 204.11 Chronic lymphoid leukemia, without mention of having achieved remission ICD-9-CM	203.0	Multiple myeloma	ICD-9-CM	Diagnosis
203.02 Multiple myeloma, in relapse 203.10 Plasma cell leukemia 203.11 Plasma cell leukemia 203.11 Plasma cell leukemia 203.11 Plasma cell leukemia, without mention of having achieved remission 203.12 Plasma cell leukemia, in remission 203.12 Plasma cell leukemia, in relapse 203.8 Other immunoproliferative neoplasms 203.80 Other immunoproliferative neoplasms, without mention of having achieved 203.81 Other immunoproliferative neoplasms, without mention of having achieved 203.82 Other immunoproliferative neoplasms, in relapse 203.83 Other immunoproliferative neoplasms, in relapse 204. Upmphoid leukemia 205. Other immunoproliferative neoplasms, in relapse 206. Upmphoid leukemia 207. Other immunoproliferative neoplasms, in relapse 207. Other immunoproliferative neoplasms, in relapse 208. Other immunoproliferative neoplasms, in relapse 209. Other immunoproliferative neoplasms, without mention of having achieved remission 209. Other immunoproliferative neoplasms, in relapse 20	203.00	Multiple myeloma, without mention of having achieved remission	ICD-9-CM	Diagnosis
203.10 Plasma cell leukemia (CD-9-CM Diagnosis 203.10 Plasma cell leukemia, without mention of having achieved remission (CD-9-CM Diagnosis 203.11 Plasma cell leukemia in remission (CD-9-CM Diagnosis 203.12 Plasma cell leukemia, in relapse (CD-9-CM Diagnosis 203.80 Other immunoproliferative neoplasms (CD-9-CM Diagnosis 203.80 Other immunoproliferative neoplasms, without mention of having achieved (CD-9-CM Diagnosis remission (CD-9-CM Diagnosis 203.81 Other immunoproliferative neoplasms, in relapse (CD-9-CM Diagnosis 203.82 Other immunoproliferative neoplasms, in relapse (CD-9-CM Diagnosis 203.82 Other immunoproliferative neoplasms, in relapse (CD-9-CM Diagnosis 204.02 Acute lymphoid leukemia (CD-9-CM Diagnosis 204.00 Acute lymphoid leukemia, without mention of having achieved remission (CD-9-CM Diagnosis 204.01 Acute lymphoid leukemia in remission (CD-9-CM Diagnosis 204.02 Acute lymphoid leukemia in remission (CD-9-CM Diagnosis 204.02 Acute lymphoid leukemia in remission (CD-9-CM Diagnosis 204.11 Chronic lymphoid leukemia, without mention of having achieved remission (CD-9-CM Diagnosis 204.10 Chronic lymphoid leukemia, without mention of having achieved remission (CD-9-CM Diagnosis 204.11 Chronic lymphoid leukemia, without mention of having achieved remission (CD-9-CM Diagnosis 204.12 Chronic lymphoid leukemia, in relapse (CD-9-CM Diagnosis 204.13 Subacute lymphoid leukemia, in relapse (CD-9-CM Diagnosis 204.20 Subacute lymphoid leukemia in remission (CD-9-CM Diagnosis 204.21 Subacute lymphoid leukemia, in relapse (CD-9-CM Diagnosis 204.22 Subacute lymphoid leukemia in remission (CD-9-CM Diagnosis 204.23 Subacute lymphoid leukemia, without mention of having achieved remission (CD-9-CM Diagnosis 204.80 Other lymphoid leukemia in remission (CD-9-CM Diagnosis 204.81 Other lymphoid leukemia, without mention of having achieved remission (CD-9-CM Diagnosis 204.82 Other lymphoid leukemia, in relapse (CD-9-CM Diagnosis 204.83 Other lymphoid leukemia, without mention of having achieved remission (CD-9-CM Diagnosis 204.9	203.01	Multiple myeloma in remission	ICD-9-CM	Diagnosis
203.10 Plasma cell leukemia, without mention of having achieved remission ICD-9-CM Diagnosis 203.11 Plasma cell leukemia in remission ICD-9-CM Diagnosis 203.12 Plasma cell leukemia, in relapse ICD-9-CM Diagnosis 203.8 Other immunoproliferative neoplasms ICD-9-CM Diagnosis 203.80 Other immunoproliferative neoplasms, without mention of having achieved ICD-9-CM Diagnosis 203.81 Other immunoproliferative neoplasms in remission ICD-9-CM Diagnosis 203.82 Other immunoproliferative neoplasms, in relapse ICD-9-CM Diagnosis 204.01 Acute lymphoid leukemia ICD-9-CM Diagnosis 204.02 Acute lymphoid leukemia ICD-9-CM Diagnosis 204.03 Acute lymphoid leukemia, without mention of having achieved remission ICD-9-CM Diagnosis 204.01 Acute lymphoid leukemia, in relapse ICD-9-CM Diagnosis 204.10 Chronic lymphoid leukemia, in relapse ICD-9-CM Diagnosis 204.11 Chronic lymphoid leukemia ICD-9-CM Diagnosis 204.12 Chronic lymphoid leukemia, without mention of having achieved remission<	203.02	Multiple myeloma, in relapse	ICD-9-CM	Diagnosis
203.11 Plasma cell leukemia in remission ICD-9-CM Diagnosis 203.12 Plasma cell leukemia, in relapse ICD-9-CM Diagnosis 203.8 Other immunoproliferative neoplasms ICD-9-CM Diagnosis 203.80 Other immunoproliferative neoplasms, without mention of having achieved ICD-9-CM Diagnosis remission Other immunoproliferative neoplasms, without mention of having achieved ICD-9-CM Diagnosis 203.82 Other immunoproliferative neoplasms in remission ICD-9-CM Diagnosis 203.82 Other immunoproliferative neoplasms, in relapse ICD-9-CM Diagnosis 204. Lymphoid leukemia ICD-9-CM Diagnosis 204. O Acute lymphoid leukemia ICD-9-CM Diagnosis 204.0 Acute lymphoid leukemia ICD-9-CM Diagnosis 204.00 Acute lymphoid leukemia, without mention of having achieved remission ICD-9-CM Diagnosis 204.01 Acute lymphoid leukemia, in relapse ICD-9-CM Diagnosis 204.10 Chronic lymphoid leukemia, in relapse ICD-9-CM Diagnosis 204.11 Chronic lymphoid leukemia, without mention of having achieved remission ICD-9-CM Diagnosis 204.10 Chronic lymphoid leukemia, without mention of having achieved remission ICD-9-CM Diagnosis 204.11 Chronic lymphoid leukemia in remission ICD-9-CM Diagnosis 204.12 Chronic lymphoid leukemia in remission ICD-9-CM Diagnosis 204.12 Subacute lymphoid leukemia in relapse ICD-9-CM Diagnosis 204.20 Subacute lymphoid leukemia, without mention of having achieved remission ICD-9-CM Diagnosis 204.21 Subacute lymphoid leukemia, in relapse ICD-9-CM Diagnosis 204.22 Subacute lymphoid leukemia in remission ICD-9-CM Diagnosis 204.80 Other lymphoid leukemia, in relapse ICD-9-CM Diagnosis 204.81 Other lymphoid leukemia, without mention of having achieved remission ICD-9-CM Diagnosis 204.80 Other lymphoid leukemia, without mention of having achieved remission ICD-9-CM Diagnosis 204.81 Other lymphoid leukemia, without mention of having achieved remission ICD-9-CM Diagnosis 204.80 Unspecified lymphoid leukemia in remission ICD-9-CM Diagnosis 204.80 Unspecified lymphoid leukemia in remission ICD-9-CM Diagnosis 204.90 Unspecified lymphoid leukemia in remissi	203.1	Plasma cell leukemia	ICD-9-CM	Diagnosis
203.12 Plasma cell leukemia, in relapse ICD-9-CM Diagnosis 203.8 Other immunoproliferative neoplasms ICD-9-CM Diagnosis 203.80 Other immunoproliferative neoplasms, without mention of having achieved remission ICD-9-CM Diagnosis 203.81 Other immunoproliferative neoplasms in remission ICD-9-CM Diagnosis 203.82 Other immunoproliferative neoplasms, in relapse ICD-9-CM Diagnosis 204 Lymphoid leukemia ICD-9-CM Diagnosis 204.00 Acute lymphoid leukemia ICD-9-CM Diagnosis 204.01 Acute lymphoid leukemia, without mention of having achieved remission ICD-9-CM Diagnosis 204.02 Acute lymphoid leukemia, in relapse ICD-9-CM Diagnosis 204.03 Acute lymphoid leukemia, in relapse ICD-9-CM Diagnosis 204.04 Chronic lymphoid leukemia, in relapse ICD-9-CM Diagnosis 204.10 Chronic lymphoid leukemia, without mention of having achieved remission ICD-9-CM Diagnosis 204.11 Chronic lymphoid leukemia, in relapse ICD-9-CM Diagnosis 204.22 Subacute lymphoid leukemia, without mention of having achieved remission ICD-9-CM Diagnosis 204.23 Subacute lymphoid leukemia, in relapse ICD-9-	203.10	Plasma cell leukemia, without mention of having achieved remission	ICD-9-CM	Diagnosis
203.8 Other immunoproliferative neoplasms ICD-9-CM Diagnosis 203.80 Other immunoproliferative neoplasms, without mention of having achieved remission ICD-9-CM Diagnosis remission 203.81 Other immunoproliferative neoplasms in remission ICD-9-CM Diagnosis Diagnosis 203.82 Other immunoproliferative neoplasms, in relapse ICD-9-CM Diagnosis Diagnosis 204.0 Lymphoid leukemia ICD-9-CM Diagnosis Diagnosis 204.0.0 Acute lymphoid leukemia, without mention of having achieved remission ICD-9-CM Diagnosis Diagnosis 204.0.1 Acute lymphoid leukemia, in relapse ICD-9-CM Diagnosis Diagnosis 204.0.2 Acute lymphoid leukemia, in relapse ICD-9-CM Diagnosis Diagnosis 204.1.1 Chronic lymphoid leukemia, without mention of having achieved remission ICD-9-CM Diagnosis 204.1.2 Chronic lymphoid leukemia, in relapse ICD-9-CM Diagnosis 204.2.1 Subacute lymphoid leukemia, in relapse ICD-9-CM Diagnosis 204.2.1 Subacute lymphoid leukemia, without mention of having achieved remission ICD-9-CM Diagnosis 204.2.1 Subacute lymphoid leukemia, in relapse ICD-9-	203.11	Plasma cell leukemia in remission	ICD-9-CM	Diagnosis
Other immunoproliferative neoplasms, without mention of having achieved remission Other immunoproliferative neoplasms in remission Other immunoproliferative neoplasms, in relapse Other immunoproliferative neoplasms, in relapse CD-9-CM Diagnosis Di	203.12	Plasma cell leukemia, in relapse	ICD-9-CM	Diagnosis
remission 203.81 Other immunoproliferative neoplasms in remission ICD-9-CM Diagnosis 203.82 Other immunoproliferative neoplasms, in relapse ICD-9-CM Diagnosis 204 Lymphoid leukemia ICD-9-CM Diagnosis 204.0 Acute lymphoid leukemia ICD-9-CM Diagnosis 204.0 Acute lymphoid leukemia, without mention of having achieved remission ICD-9-CM Diagnosis 204.01 Acute lymphoid leukemia in remission ICD-9-CM Diagnosis 204.02 Acute lymphoid leukemia, in relapse ICD-9-CM Diagnosis 204.10 Chronic lymphoid leukemia in remission ICD-9-CM Diagnosis 204.11 Chronic lymphoid leukemia in remission ICD-9-CM Diagnosis 204.12 Chronic lymphoid leukemia, without mention of having achieved remission ICD-9-CM Diagnosis 204.11 Chronic lymphoid leukemia in remission ICD-9-CM Diagnosis 204.12 Chronic lymphoid leukemia, in relapse ICD-9-CM Diagnosis 204.2 Subacute lymphoid leukemia In remission ICD-9-CM Diagnosis 204.2 Subacute lymphoid leukemia, without mention of having achieved remission ICD-9-CM Diagnosis 204.2 Subacute lymphoid leukemia in remission ICD-9-CM Diagnosis 204.2 Subacute lymphoid leukemia in remission ICD-9-CM Diagnosis 204.2 Subacute lymphoid leukemia in remission ICD-9-CM Diagnosis 204.2 Other lymphoid leukemia in remission ICD-9-CM Diagnosis 204.2 Other lymphoid leukemia in remission ICD-9-CM Diagnosis 204.3 Other lymphoid leukemia in remission ICD-9-CM Diagnosis 204.4 Unspecified lymphoid leukemia in remission ICD-9-CM Diagnosis 204.9 Unspecified lymphoid leukemia, without mention of having achieved remission ICD-9-CM Diagnosis 204.9 Unspecified lymphoid leukemia, in relapse ICD-9-CM Diagnosis 205 Myeloid leukemia ICD-9-CM Diagnosis 205 Myeloid leukemia ICD-9-CM Diagnosis 205 Myeloid leukemia	203.8	Other immunoproliferative neoplasms	ICD-9-CM	Diagnosis
203.81 Other immunoproliferative neoplasms in remission ICD-9-CM Diagnosis 203.82 Other immunoproliferative neoplasms, in relapse ICD-9-CM Diagnosis 204. Lymphoid leukemia ICD-9-CM Diagnosis 204.0 Acute lymphoid leukemia ICD-9-CM Diagnosis 204.0 Acute lymphoid leukemia, without mention of having achieved remission ICD-9-CM Diagnosis 204.01 Acute lymphoid leukemia in remission ICD-9-CM Diagnosis 204.02 Acute lymphoid leukemia, in relapse ICD-9-CM Diagnosis 204.1 Chronic lymphoid leukemia in remission ICD-9-CM Diagnosis 204.1 Chronic lymphoid leukemia, without mention of having achieved remission ICD-9-CM Diagnosis 204.1 Chronic lymphoid leukemia, without mention of having achieved remission ICD-9-CM Diagnosis 204.1 Chronic lymphoid leukemia, in relapse ICD-9-CM Diagnosis 204.1 Chronic lymphoid leukemia in remission ICD-9-CM Diagnosis 204.2 Subacute lymphoid leukemia in remission ICD-9-CM Diagnosis 204.2 Subacute lymphoid leukemia ICD-9-CM Diagnosis 204.2 Subacute lymphoid leukemia, without mention of having achieved remission ICD-9-CM Diagnosis 204.2 Subacute lymphoid leukemia, in relapse ICD-9-CM Diagnosis 204.2 Subacute lymphoid leukemia in remission ICD-9-CM Diagnosis 204.8 Other lymphoid leukemia, without mention of having achieved remission ICD-9-CM Diagnosis 204.8 Other lymphoid leukemia, without mention of having achieved remission ICD-9-CM Diagnosis 204.8 Other lymphoid leukemia, in relapse ICD-9-CM Diagnosis 204.8 Unspecified lymphoid leukemia in remission ICD-9-CM Diagnosis 204.9 Unspecified lymphoid leukemia in remission ICD-9-CM Diagnosis 204.9 Unspecified lymphoid leukemia in remission ICD-9-CM Diagnosis 204.9 Unspecified lymphoid leukemia, in relapse ICD-9-CM Diagnosis 204.9 Unspecified lymphoid leukemia, in relapse ICD-9-CM Diagnosis 205.0 Myeloid leukemia	203.80	Other immunoproliferative neoplasms, without mention of having achieved	ICD-9-CM	Diagnosis
203.82Other immunoproliferative neoplasms, in relapseICD-9-CMDiagnosis204Lymphoid leukemiaICD-9-CMDiagnosis204.0Acute lymphoid leukemiaICD-9-CMDiagnosis204.00Acute lymphoid leukemia, without mention of having achieved remissionICD-9-CMDiagnosis204.01Acute lymphoid leukemia in remissionICD-9-CMDiagnosis204.02Acute lymphoid leukemia, in relapseICD-9-CMDiagnosis204.1Chronic lymphoid leukemiaICD-9-CMDiagnosis204.10Chronic lymphoid leukemia, without mention of having achieved remissionICD-9-CMDiagnosis204.11Chronic lymphoid leukemia in remissionICD-9-CMDiagnosis204.12Chronic lymphoid leukemia, in relapseICD-9-CMDiagnosis204.2Subacute lymphoid leukemia, without mention of having achieved remissionICD-9-CMDiagnosis204.20Subacute lymphoid leukemia, without mention of having achieved remissionICD-9-CMDiagnosis204.21Subacute lymphoid leukemia in remissionICD-9-CMDiagnosis204.22Subacute lymphoid leukemia, in relapseICD-9-CMDiagnosis204.80Other lymphoid leukemia, without mention of having achieved remissionICD-9-CMDiagnosis204.81Other lymphoid leukemia, in relapseICD-9-CMDiagnosis204.82Other lymphoid leukemia, without mention of having achieved remissionICD-9-CMDiagnosis204.83Other lymphoid leukemia, in relapseICD-9-CMDiagnosis <td></td> <td>remission</td> <td></td> <td></td>		remission		
204Lymphoid leukemiaICD-9-CMDiagnosis204.0Acute lymphoid leukemiaICD-9-CMDiagnosis204.00Acute lymphoid leukemia, without mention of having achieved remissionICD-9-CMDiagnosis204.01Acute lymphoid leukemia in remissionICD-9-CMDiagnosis204.02Acute lymphoid leukemia, in relapseICD-9-CMDiagnosis204.11Chronic lymphoid leukemiaICD-9-CMDiagnosis204.10Chronic lymphoid leukemia, without mention of having achieved remissionICD-9-CMDiagnosis204.11Chronic lymphoid leukemia in remissionICD-9-CMDiagnosis204.12Chronic lymphoid leukemia, in relapseICD-9-CMDiagnosis204.2.Subacute lymphoid leukemia, without mention of having achieved remissionICD-9-CMDiagnosis204.2.1Subacute lymphoid leukemia, in relapseICD-9-CMDiagnosis204.2.2Subacute lymphoid leukemia, in relapseICD-9-CMDiagnosis204.2.2Subacute lymphoid leukemiaICD-9-CMDiagnosis204.8.0Other lymphoid leukemiaICD-9-CMDiagnosis204.8.1Other lymphoid leukemia, without mention of having achieved remissionICD-9-CMDiagnosis204.8.2Other lymphoid leukemia, in relapseICD-9-CMDiagnosis204.8.1Other lymphoid leukemia, in relapseICD-9-CMDiagnosis204.9.2Unspecified lymphoid leukemiaICD-9-CMDiagnosis204.9.3Unspecified lymphoid leukemia, without mention of having achieved remi	203.81	Other immunoproliferative neoplasms in remission	ICD-9-CM	Diagnosis
204.00 Acute lymphoid leukemia ICD-9-CM Diagnosis 204.00 Acute lymphoid leukemia, without mention of having achieved remission ICD-9-CM Diagnosis 204.01 Acute lymphoid leukemia in remission ICD-9-CM Diagnosis 204.02 Acute lymphoid leukemia, in relapse ICD-9-CM Diagnosis 204.11 Chronic lymphoid leukemia ICD-9-CM Diagnosis 204.10 Chronic lymphoid leukemia, without mention of having achieved remission ICD-9-CM Diagnosis 204.10 Chronic lymphoid leukemia in remission ICD-9-CM Diagnosis 204.11 Chronic lymphoid leukemia in remission ICD-9-CM Diagnosis 204.12 Chronic lymphoid leukemia, in relapse ICD-9-CM Diagnosis 204.21 Subacute lymphoid leukemia ICD-9-CM Diagnosis 204.20 Subacute lymphoid leukemia, without mention of having achieved remission ICD-9-CM Diagnosis 204.21 Subacute lymphoid leukemia, in relapse ICD-9-CM Diagnosis 204.22 Subacute lymphoid leukemia, in relapse ICD-9-CM Diagnosis 204.23 Subacute lymphoid leukemia in remission ICD-9-CM Diagnosis 204.24 Subacute lymphoid leukemia in remission ICD-9-CM Diagnosis 204.25 Other lymphoid leukemia in remission ICD-9-CM Diagnosis 204.26 Other lymphoid leukemia in remission ICD-9-CM Diagnosis 204.27 Other lymphoid leukemia in remission ICD-9-CM Diagnosis 204.28 Other lymphoid leukemia in remission ICD-9-CM Diagnosis 204.29 Unspecified lymphoid leukemia in remission ICD-9-CM Diagnosis 204.90 Unspecified lymphoid leukemia, without mention of having achieved remission ICD-9-CM Diagnosis 204.91 Unspecified lymphoid leukemia, without mention of having achieved remission ICD-9-CM Diagnosis 204.91 Unspecified lymphoid leukemia, in relapse ICD-9-CM Diagnosis 204.91 Unspecified lymphoid leukemia, in relapse ICD-9-CM Diagnosis 205 Myeloid leukemia ICD-9-CM Diagnosis ICD-9-CM Diagnosis 205 Myeloid leukemia ICD-9-CM Diagnosis ICD-9-CM Diagnosis 205 Myeloid leukemia ICD-9-CM Diagnosis ICD-9-CM Diagnosis 205.00 Acute myeloid leukemia ICD-9-CM Diagnosis ICD-9-CM Diagnosis 205.00 Acute myeloid leukemia	203.82	Other immunoproliferative neoplasms, in relapse	ICD-9-CM	Diagnosis
204.00 Acute lymphoid leukemia, without mention of having achieved remission ICD-9-CM Diagnosis 204.01 Acute lymphoid leukemia in remission ICD-9-CM Diagnosis 204.02 Acute lymphoid leukemia, in relapse ICD-9-CM Diagnosis 204.1 Chronic lymphoid leukemia ICD-9-CM Diagnosis 204.10 Chronic lymphoid leukemia, without mention of having achieved remission ICD-9-CM Diagnosis 204.11 Chronic lymphoid leukemia in remission ICD-9-CM Diagnosis 204.12 Chronic lymphoid leukemia, in relapse ICD-9-CM Diagnosis 204.2 Subacute lymphoid leukemia in remission ICD-9-CM Diagnosis 204.2 Subacute lymphoid leukemia, without mention of having achieved remission ICD-9-CM Diagnosis 204.20 Subacute lymphoid leukemia, without mention of having achieved remission ICD-9-CM Diagnosis 204.21 Subacute lymphoid leukemia, in relapse ICD-9-CM Diagnosis 204.22 Subacute lymphoid leukemia, in relapse ICD-9-CM Diagnosis 204.22 Subacute lymphoid leukemia, in relapse ICD-9-CM Diagnosis 204.23 Other lymphoid leukemia, without mention of having achieved remission ICD-9-CM Diagnosis 204.80 Other lymphoid leukemia, without mention of having achieved remission ICD-9-CM Diagnosis 204.81 Other lymphoid leukemia in remission ICD-9-CM Diagnosis 204.82 Other lymphoid leukemia in remission ICD-9-CM Diagnosis 204.90 Unspecified lymphoid leukemia in remission ICD-9-CM Diagnosis 204.90 Unspecified lymphoid leukemia, without mention of having achieved remission ICD-9-CM Diagnosis 204.91 Unspecified lymphoid leukemia, in relapse ICD-9-CM Diagnosis 204.92 Unspecified lymphoid leukemia, in relapse ICD-9-CM Diagnosis 205 Myeloid leukemia ICD-9-CM Diagnosis ICD-9-CM Diagnosis 205 Myeloid leukemia ICD-9-CM Diagnosis ICD-9-CM Diagnosis 205 Myeloid leukemia ICD-9-CM Diagnosis ICD-9-CM Diagnosis 205.0 Acute myeloid leukemia ICD-9-CM Diagnosis	204	Lymphoid leukemia	ICD-9-CM	Diagnosis
204.01 Acute lymphoid leukemia in remission 204.02 Acute lymphoid leukemia, in relapse 204.1 Chronic lymphoid leukemia 204.10 Chronic lymphoid leukemia, without mention of having achieved remission 204.11 Chronic lymphoid leukemia, without mention of having achieved remission 204.11 Chronic lymphoid leukemia in remission 204.12 Chronic lymphoid leukemia, in relapse 204.2 Subacute lymphoid leukemia 204.2 Subacute lymphoid leukemia, without mention of having achieved remission 204.2 Subacute lymphoid leukemia, without mention of having achieved remission 204.2 Subacute lymphoid leukemia, without mention of having achieved remission 204.2 Subacute lymphoid leukemia in remission 204.2 Subacute lymphoid leukemia in remission 204.2 Subacute lymphoid leukemia, in relapse 204.2 Subacute lymphoid leukemia 204.8 Other lymphoid leukemia 204.8 Other lymphoid leukemia 204.8 Other lymphoid leukemia, without mention of having achieved remission 204.8 Other lymphoid leukemia in remission 204.9 Unspecified lymphoid leukemia 204.9 Unspecified lymphoid leukemia, without mention of having achieved remission 204.9 Unspecified lymphoid leukemia 204.9 Unspecified lymphoid leukemia, without mention of having achieved remission 204.9 Unspecified lymphoid leukemia in remission 204.9 Unspecified lymphoid leukemia, in relapse 205.0 Myeloid leukemia 206.9 CM Diagnosis 206.0 Acute myeloid leukemia	204.0	Acute lymphoid leukemia	ICD-9-CM	Diagnosis
Acute lymphoid leukemia, in relapse ICD-9-CM Diagnosis Chronic lymphoid leukemia ICD-9-CM Diagnosis CO4.1 Chronic lymphoid leukemia, without mention of having achieved remission ICD-9-CM Diagnosis CO4.11 Chronic lymphoid leukemia in remission ICD-9-CM Diagnosis CO4.11 Chronic lymphoid leukemia in remission ICD-9-CM Diagnosis CO4.12 Chronic lymphoid leukemia, in relapse ICD-9-CM Diagnosis CO4.2 Subacute lymphoid leukemia in remission ICD-9-CM Diagnosis CO4.2 Subacute lymphoid leukemia, without mention of having achieved remission ICD-9-CM Diagnosis CO4.2 Subacute lymphoid leukemia in remission ICD-9-CM Diagnosis CO4.2 Subacute lymphoid leukemia, in relapse ICD-9-CM Diagnosis CO4.2 Subacute lymphoid leukemia, in relapse ICD-9-CM Diagnosis CO4.8 Other lymphoid leukemia in remission ICD-9-CM Diagnosis CO4.8 Other lymphoid leukemia, without mention of having achieved remission ICD-9-CM Diagnosis CO4.8 Other lymphoid leukemia in remission ICD-9-CM Diagnosis CO4.8 Other lymphoid leukemia, in relapse ICD-9-CM Diagnosis CO4.8 Other lymphoid leukemia, without mention of having achieved remission ICD-9-CM Diagnosis CO4.9 Unspecified lymphoid leukemia in remission ICD-9-CM Diagnosis CO4.9 Unspecified lymphoid leukemia, without mention of having achieved remission ICD-9-CM Diagnosis CO4.9 Unspecified lymphoid leukemia in remission ICD-9-CM Diagnosis CO4.9 Unspecified lymphoid leukemia, in relapse ICD-9-CM Diagnosis CO4.9 Unspecified lymphoid leukemia, in relapse ICD-9-CM Diagnosis CO5-0 Myeloid leukemia ICD-9-CM Diagnosis ICD-9-CM Diagnosis CO5-0 Myeloid leukemia ICD-9-CM Diagnosis ICD-9-CM Diagnosis CO5-0 Myeloid leukemia ICD-9-CM Diagnosis ICD-9-CM	204.00	Acute lymphoid leukemia, without mention of having achieved remission	ICD-9-CM	Diagnosis
204.1 Chronic lymphoid leukemia 204.10 Chronic lymphoid leukemia, without mention of having achieved remission 204.11 Chronic lymphoid leukemia in remission 204.12 Chronic lymphoid leukemia, in relapse 204.2 Subacute lymphoid leukemia 204.2 Subacute lymphoid leukemia 204.20 Subacute lymphoid leukemia, without mention of having achieved remission 204.21 Subacute lymphoid leukemia in remission 204.22 Subacute lymphoid leukemia, in relapse 204.23 Subacute lymphoid leukemia, in relapse 204.24 Subacute lymphoid leukemia, in relapse 204.25 Subacute lymphoid leukemia 204.26 Subacute lymphoid leukemia 204.27 Subacute lymphoid leukemia 204.88 Other lymphoid leukemia 204.80 Other lymphoid leukemia, without mention of having achieved remission 204.81 Other lymphoid leukemia in remission 204.82 Other lymphoid leukemia 204.83 Unspecified lymphoid leukemia 204.94 Unspecified lymphoid leukemia 204.90 Unspecified lymphoid leukemia 204.91 Unspecified lymphoid leukemia in remission 204.92 Unspecified lymphoid leukemia, in relapse 205 Myeloid leukemia 205 Myeloid leukemia 206.9-CM Diagnosis 205 Myeloid leukemia 206.9-CM Diagnosis 206.0 Acute myeloid leukemia 207.9-CM Diagnosis 208.0 Diagnosis 208.0 Diagnosis	204.01	Acute lymphoid leukemia in remission	ICD-9-CM	Diagnosis
204.10 Chronic lymphoid leukemia, without mention of having achieved remission ICD-9-CM Diagnosis 204.11 Chronic lymphoid leukemia in remission ICD-9-CM Diagnosis 204.12 Chronic lymphoid leukemia, in relapse ICD-9-CM Diagnosis 204.2 Subacute lymphoid leukemia ICD-9-CM Diagnosis 204.20 Subacute lymphoid leukemia, without mention of having achieved remission ICD-9-CM Diagnosis 204.21 Subacute lymphoid leukemia in remission ICD-9-CM Diagnosis 204.22 Subacute lymphoid leukemia, in relapse ICD-9-CM Diagnosis 204.8 Other lymphoid leukemia ICD-9-CM Diagnosis 204.8 Other lymphoid leukemia, without mention of having achieved remission ICD-9-CM Diagnosis 204.8 Other lymphoid leukemia, without mention of having achieved remission ICD-9-CM Diagnosis 204.8 Other lymphoid leukemia, in relapse ICD-9-CM Diagnosis 204.8 Other lymphoid leukemia, in relapse ICD-9-CM Diagnosis 204.9 Unspecified lymphoid leukemia 204.9 Unspecified lymphoid leukemia in remission ICD-9-CM Diagnosis 204.9 Unspecified lymphoid leukemia, without mention of having achieved remission ICD-9-CM Diagnosis 204.9 Unspecified lymphoid leukemia, in relapse ICD-9-CM Diagnosis 204.9 Unspecified lymphoid leukemia, in relapse ICD-9-CM Diagnosis 205 Myeloid leukemia ICD-9-CM Diagnosis 205 Myeloid leukemia ICD-9-CM Diagnosis 205 Myeloid leukemia ICD-9-CM Diagnosis	204.02	Acute lymphoid leukemia, in relapse	ICD-9-CM	Diagnosis
204.11 Chronic lymphoid leukemia in remission 204.12 Chronic lymphoid leukemia, in relapse 204.2 Subacute lymphoid leukemia 204.20 Subacute lymphoid leukemia, without mention of having achieved remission 204.21 Subacute lymphoid leukemia in remission 204.22 Subacute lymphoid leukemia, in relapse 204.23 Subacute lymphoid leukemia, in relapse 204.24 Subacute lymphoid leukemia, in relapse 204.25 Subacute lymphoid leukemia, in relapse 204.26 Other lymphoid leukemia 204.80 Other lymphoid leukemia, without mention of having achieved remission 204.81 Other lymphoid leukemia in remission 204.82 Other lymphoid leukemia, in relapse 204.83 Other lymphoid leukemia, in relapse 204.84 Other lymphoid leukemia, without mention of having achieved remission 204.81 Other lymphoid leukemia, in relapse 204.82 Other lymphoid leukemia, without mention of having achieved remission 204.99 Unspecified lymphoid leukemia 204.90 Unspecified lymphoid leukemia, without mention of having achieved remission 204.91 Unspecified lymphoid leukemia in remission 204.92 Unspecified lymphoid leukemia, in relapse 205 Myeloid leukemia 206.9-CM Diagnosis 207.9-CM Diagnosis 208.0-CM Diagnosis 208.0-CM Diagnosis 208.0-CM Diagnosis 209.0-CM Diagnosis	204.1	Chronic lymphoid leukemia	ICD-9-CM	Diagnosis
Chronic lymphoid leukemia, in relapse 204.2 Subacute lymphoid leukemia 204.20 Subacute lymphoid leukemia, without mention of having achieved remission 204.21 Subacute lymphoid leukemia in remission 204.22 Subacute lymphoid leukemia, in relapse 204.23 Subacute lymphoid leukemia, in relapse 204.24 Subacute lymphoid leukemia, in relapse 204.25 Subacute lymphoid leukemia, in relapse 204.86 Other lymphoid leukemia, without mention of having achieved remission 204.87 ICD-9-CM 204.88 Diagnosis 204.89 Other lymphoid leukemia in remission 204.80 Other lymphoid leukemia in remission 204.81 Other lymphoid leukemia, in relapse 204.82 Other lymphoid leukemia 204.90 Unspecified lymphoid leukemia 204.90 Unspecified lymphoid leukemia, without mention of having achieved remission 204.91 Unspecified lymphoid leukemia in remission 204.92 Unspecified lymphoid leukemia, in relapse 205 Myeloid leukemia 206.9-CM 20	204.10	Chronic lymphoid leukemia, without mention of having achieved remission	ICD-9-CM	Diagnosis
Subacute lymphoid leukemia 204.20 Subacute lymphoid leukemia, without mention of having achieved remission 1CD-9-CM 1CD-9-C	204.11	Chronic lymphoid leukemia in remission	ICD-9-CM	Diagnosis
Subacute lymphoid leukemia, without mention of having achieved remission 204.21 Subacute lymphoid leukemia in remission 204.22 Subacute lymphoid leukemia, in relapse 204.8 Other lymphoid leukemia 204.80 Other lymphoid leukemia, without mention of having achieved remission 204.81 Other lymphoid leukemia in remission 204.82 Other lymphoid leukemia, in relapse 204.83 Other lymphoid leukemia, in relapse 204.84 Other lymphoid leukemia, in relapse 204.90 Unspecified lymphoid leukemia 204.90 Unspecified lymphoid leukemia, without mention of having achieved remission 204.91 Unspecified lymphoid leukemia in remission 204.92 Unspecified lymphoid leukemia, in relapse 205.0 Acute myeloid leukemia 206.05 Subacute lymphoid leukemia in remission 207.9-CM 208.06 Diagnosis 208.07 Diagnosis 209.07 Diagnosis 209.07 Diagnosis 200.07 Diagnosis	204.12	Chronic lymphoid leukemia, in relapse	ICD-9-CM	Diagnosis
204.21 Subacute lymphoid leukemia in remission ICD-9-CM Diagnosis 204.22 Subacute lymphoid leukemia, in relapse ICD-9-CM Diagnosis 204.8 Other lymphoid leukemia ICD-9-CM Diagnosis 204.80 Other lymphoid leukemia, without mention of having achieved remission ICD-9-CM Diagnosis 204.81 Other lymphoid leukemia in remission ICD-9-CM Diagnosis 204.82 Other lymphoid leukemia, in relapse ICD-9-CM Diagnosis 204.9 Unspecified lymphoid leukemia ICD-9-CM Diagnosis 204.90 Unspecified lymphoid leukemia, without mention of having achieved remission ICD-9-CM Diagnosis 204.91 Unspecified lymphoid leukemia in remission ICD-9-CM Diagnosis 204.92 Unspecified lymphoid leukemia, in relapse ICD-9-CM Diagnosis 205 Myeloid leukemia ICD-9-CM Diagnosis 205 Myeloid leukemia ICD-9-CM Diagnosis 205 Acute myeloid leukemia	204.2	Subacute lymphoid leukemia	ICD-9-CM	Diagnosis
Subacute lymphoid leukemia, in relapse Other lymphoid leukemia Other lymphoid leukemia, without mention of having achieved remission Other lymphoid leukemia, without mention of having achieved remission Other lymphoid leukemia in remission Other lymphoid leukemia in remission Other lymphoid leukemia, in relapse Other lymphoid leukemia, in relapse ICD-9-CM Diagnosis Other lymphoid leukemia, in relapse ICD-9-CM Diagnosis Other lymphoid leukemia, without mention of having achieved remission ICD-9-CM Diagnosis Other lymphoid leukemia Unspecified lymphoid leukemia, without mention of having achieved remission ICD-9-CM Diagnosis Other lymphoid leukemia in remission ICD-9-CM Diagnosis	204.20	Subacute lymphoid leukemia, without mention of having achieved remission	ICD-9-CM	Diagnosis
Other lymphoid leukemia Other lymphoid leukemia, without mention of having achieved remission Other lymphoid leukemia, without mention of having achieved remission ICD-9-CM Diagnosis Other lymphoid leukemia in remission Other lymphoid leukemia, in relapse Other lymphoid leukemia, in relapse Unspecified lymphoid leukemia Unspecified lymphoid leukemia, without mention of having achieved remission ICD-9-CM Diagnosis Other lymphoid leukemia ICD-9-CM Diagnosis Unspecified lymphoid leukemia, without mention of having achieved remission ICD-9-CM Diagnosis Unspecified lymphoid leukemia in remission Unspecified lymphoid leukemia, in relapse ICD-9-CM Diagnosis Other lymphoid leukemia ICD-9-CM Diagnosis ICD-9-CM Diagnosis Other lymphoid leukemia ICD-9-CM Diagnosis ICD-9-CM Diagnosis ICD-9-CM Diagnosis ICD-9-CM Diagnosis	204.21	Subacute lymphoid leukemia in remission	ICD-9-CM	Diagnosis
Other lymphoid leukemia, without mention of having achieved remission Other lymphoid leukemia in remission Other lymphoid leukemia in remission Other lymphoid leukemia, in relapse Other lymphoid leukemia, in relapse ICD-9-CM Diagnosis Other lymphoid leukemia, in relapse Unspecified lymphoid leukemia Unspecified lymphoid leukemia, without mention of having achieved remission ICD-9-CM Diagnosis Other lymphoid leukemia ICD-9-CM Diagnosis Unspecified lymphoid leukemia in remission ICD-9-CM Diagnosis Unspecified lymphoid leukemia, in relapse Unspecified lymphoid leukemia, in relapse ICD-9-CM Diagnosis Other lymphoid leukemia ICD-9-CM Diagnosis Other lymphoid leukemia in remission ICD-9-CM Diagnosis Other lymphoid leukemia in relapse	204.22	Subacute lymphoid leukemia, in relapse	ICD-9-CM	Diagnosis
Other lymphoid leukemia in remission Other lymphoid leukemia, in relapse Other lymphoid leukemia, in relapse Unspecified lymphoid leukemia Unspecified lymphoid leukemia, without mention of having achieved remission Unspecified lymphoid leukemia, without mention of having achieved remission Unspecified lymphoid leukemia in remission Unspecified lymphoid leukemia in remission Unspecified lymphoid leukemia, in relapse Unspecified lymphoid leukemia, in relapse Unspecified lymphoid leukemia Unspecified lymphoid leukemia Unspecified lymphoid leukemia Unspecified lymphoid leukemia, in relapse Unspecified lymphoid leukemia Unspecified lymphoid leukemia in remission Unspecified lymphoid leukemia in r	204.8	Other lymphoid leukemia	ICD-9-CM	Diagnosis
Other lymphoid leukemia, in relapse Unspecified lymphoid leukemia Unspecified lymphoid leukemia, without mention of having achieved remission Unspecified lymphoid leukemia, without mention of having achieved remission Unspecified lymphoid leukemia in remission Unspecified lymphoid leukemia in remission Unspecified lymphoid leukemia, in relapse Unspecified lymphoid leukemia Unspecified lymphoid leukemia, in relapse Unspecified lymphoid leukemia in remission	204.80	Other lymphoid leukemia, without mention of having achieved remission	ICD-9-CM	Diagnosis
Unspecified lymphoid leukemia ICD-9-CM Diagnosis Unspecified lymphoid leukemia, without mention of having achieved remission ICD-9-CM Diagnosis Unspecified lymphoid leukemia in remission ICD-9-CM Diagnosis Unspecified lymphoid leukemia, in relapse ICD-9-CM Diagnosis Myeloid leukemia ICD-9-CM Diagnosis Acute myeloid leukemia ICD-9-CM Diagnosis	204.81	Other lymphoid leukemia in remission	ICD-9-CM	Diagnosis
Unspecified lymphoid leukemia, without mention of having achieved remission ICD-9-CM Diagnosis Unspecified lymphoid leukemia in remission ICD-9-CM Diagnosis Unspecified lymphoid leukemia, in relapse ICD-9-CM Diagnosis Myeloid leukemia ICD-9-CM Diagnosis Acute myeloid leukemia ICD-9-CM Diagnosis	204.82	Other lymphoid leukemia, in relapse	ICD-9-CM	Diagnosis
204.91 Unspecified lymphoid leukemia in remission ICD-9-CM Diagnosis 204.92 Unspecified lymphoid leukemia, in relapse ICD-9-CM Diagnosis 205 Myeloid leukemia ICD-9-CM Diagnosis 205.0 Acute myeloid leukemia ICD-9-CM Diagnosis	204.9	Unspecified lymphoid leukemia	ICD-9-CM	Diagnosis
204.92 Unspecified lymphoid leukemia, in relapse ICD-9-CM Diagnosis 205 Myeloid leukemia ICD-9-CM Diagnosis 205.0 Acute myeloid leukemia ICD-9-CM Diagnosis	204.90	Unspecified lymphoid leukemia, without mention of having achieved remission	ICD-9-CM	Diagnosis
205 Myeloid leukemia ICD-9-CM Diagnosis 205.0 Acute myeloid leukemia ICD-9-CM Diagnosis	204.91	Unspecified lymphoid leukemia in remission	ICD-9-CM	Diagnosis
205.0 Acute myeloid leukemia ICD-9-CM Diagnosis	204.92	Unspecified lymphoid leukemia, in relapse	ICD-9-CM	Diagnosis
,	205	Myeloid leukemia	ICD-9-CM	Diagnosis
205.00 Acute myeloid leukemia, without mention of having achieved remission ICD-9-CM Diagnosis	205.0	Acute myeloid leukemia	ICD-9-CM	Diagnosis
	205.00	Acute myeloid leukemia, without mention of having achieved remission	ICD-9-CM	Diagnosis

cder_mpl2r_wp008 Page 145 of 223



Code	Description	Code Type	Code Category
205.01	Acute myeloid leukemia in remission	ICD-9-CM	Diagnosis
205.02	Acute myeloid leukemia, in relapse	ICD-9-CM	Diagnosis
205.1	Chronic myeloid leukemia	ICD-9-CM	Diagnosis
205.10	Chronic myeloid leukemia, without mention of having achieved remission	ICD-9-CM	Diagnosis
205.11	Chronic myeloid leukemia in remission	ICD-9-CM	Diagnosis
205.12	Chronic myeloid leukemia, in relapse	ICD-9-CM	Diagnosis
205.2	Subacute myeloid leukemia	ICD-9-CM	Diagnosis
205.20	Subacute myeloid leukemia, without mention of having achieved remission	ICD-9-CM	Diagnosis
205.21	Subacute myeloid leukemia in remission	ICD-9-CM	Diagnosis
205.22	Subacute myeloid leukemia, in relapse	ICD-9-CM	Diagnosis
205.3	Myeloid sarcoma	ICD-9-CM	Diagnosis
205.30	Myeloid sarcoma, without mention of having achieved remission	ICD-9-CM	Diagnosis
205.31	Myeloid sarcoma in remission	ICD-9-CM	Diagnosis
205.32	Myeloid sarcoma, in relapse	ICD-9-CM	Diagnosis
205.8	Other myeloid leukemia	ICD-9-CM	Diagnosis
205.80	Other myeloid leukemia, without mention of having achieved remission	ICD-9-CM	Diagnosis
205.81	Other myeloid leukemia in remission	ICD-9-CM	Diagnosis
205.82	Other myeloid leukemia, in relapse	ICD-9-CM	Diagnosis
205.9	Unspecified myeloid leukemia	ICD-9-CM	Diagnosis
205.90	Unspecified myeloid leukemia, without mention of having achieved remission	ICD-9-CM	Diagnosis
205.91	Unspecified myeloid leukemia in remission	ICD-9-CM	Diagnosis
205.92	Unspecified myeloid leukemia, in relapse	ICD-9-CM	Diagnosis
206	Monocytic leukemia	ICD-9-CM	Diagnosis
206.0	Acute monocytic leukemia	ICD-9-CM	Diagnosis
206.00	Acute monocytic leukemia, without mention of having achieved remission	ICD-9-CM	Diagnosis
206.01	Acute monocytic leukemia in remission	ICD-9-CM	Diagnosis
206.02	Acute monocytic leukemia, in relapse	ICD-9-CM	Diagnosis
206.1	Chronic monocytic leukemia	ICD-9-CM	Diagnosis
206.10	Chronic monocytic leukemia, without mention of having achieved remission	ICD-9-CM	Diagnosis
206.11	Chronic monocytic leukemia in remission	ICD-9-CM	Diagnosis
206.12	Chronic monocytic leukemia, in relapse	ICD-9-CM	Diagnosis
206.2	Subacute monocytic leukemia	ICD-9-CM	Diagnosis
206.20	Subacute monocytic leukemia, without mention of having achieved remission	ICD-9-CM	Diagnosis
206.21	Subacute monocytic leukemia in remission	ICD-9-CM	Diagnosis
206.22	Subacute monocytic leukemia, in relapse	ICD-9-CM	Diagnosis
206.8	Other monocytic leukemia	ICD-9-CM	Diagnosis
206.80	Other monocytic leukemia, without mention of having achieved remission	ICD-9-CM	Diagnosis
206.81	Other monocytic leukemia in remission	ICD-9-CM	Diagnosis

cder_mpl2r_wp008 Page 146 of 223



Code	Description	Code Type	Code Category
206.82	Other monocytic leukemia, in relapse	ICD-9-CM	Diagnosis
206.9	Unspecified monocytic leukemia	ICD-9-CM	Diagnosis
206.90	Unspecified monocytic leukemia, without mention of having achieved remission	ICD-9-CM	Diagnosis
206.91	Unspecified monocytic leukemia in remission	ICD-9-CM	Diagnosis
206.92	Unspecified monocytic leukemia, in relapse	ICD-9-CM	Diagnosis
207	Other specified leukemia	ICD-9-CM	Diagnosis
207.0	Acute erythremia and erythroleukemia	ICD-9-CM	Diagnosis
207.00	Acute erythremia and erythroleukemia, without mention of having achieved remission	ICD-9-CM	Diagnosis
207.01	Acute erythremia and erythroleukemia in remission	ICD-9-CM	Diagnosis
207.02	Acute erythremia and erythroleukemia, in relapse	ICD-9-CM	Diagnosis
207.1	Chronic erythremia	ICD-9-CM	Diagnosis
207.10	Chronic erythremia, without mention of having achieved remission	ICD-9-CM	Diagnosis
207.11	Chronic erythremia in remission	ICD-9-CM	Diagnosis
207.12	Chronic erythremia, in relapse	ICD-9-CM	Diagnosis
207.2	Megakaryocytic leukemia	ICD-9-CM	Diagnosis
207.20	Megakaryocytic leukemia, without mention of having achieved remission	ICD-9-CM	Diagnosis
207.21	Megakaryocytic leukemia in remission	ICD-9-CM	Diagnosis
207.22	Megakaryocytic leukemia, in relapse	ICD-9-CM	Diagnosis
207.8	Other specified leukemia	ICD-9-CM	Diagnosis
207.80	Other specified leukemia, without mention of having achieved remission	ICD-9-CM	Diagnosis
207.81	Other specified leukemia in remission	ICD-9-CM	Diagnosis
207.82	Other specified leukemia, in relapse	ICD-9-CM	Diagnosis
208	Leukemia of unspecified cell type	ICD-9-CM	Diagnosis
208.0	Acute leukemia of unspecified cell type	ICD-9-CM	Diagnosis
208.00	Acute leukemia of unspecified cell type, without mention of having achieved remission	ICD-9-CM	Diagnosis
208.01	Acute leukemia of unspecified cell type in remission	ICD-9-CM	Diagnosis
208.02	Acute leukemia of unspecified cell type, in relapse	ICD-9-CM	Diagnosis
208.1	Chronic leukemia of unspecified cell type	ICD-9-CM	Diagnosis
208.10	Chronic leukemia of unspecified cell type, without mention of having achieved remission	ICD-9-CM	Diagnosis
208.11	Chronic leukemia of unspecified cell type in remission	ICD-9-CM	Diagnosis
208.12	Chronic leukemia of unspecified cell type, in relapse	ICD-9-CM	Diagnosis
208.2	Subacute leukemia of unspecified cell type	ICD-9-CM	Diagnosis
208.20	Subacute leukemia of unspecified cell type, without mention of having achieved remission	ICD-9-CM	Diagnosis
208.21	Subactue leukemia of unspecified cell type in remission	ICD-9-CM	Diagnosis
208.22	Subacute leukemia of unspecified cell type, in relapse	ICD-9-CM	Diagnosis
208.8	Other leukemia of unspecified cell type	ICD-9-CM	Diagnosis
208.80	Other leukemia of unspecified cell type, without mention of having achieved remission	ICD-9-CM	Diagnosis
208.81	Other leukemia of unspecified cell type in remission	ICD-9-CM	Diagnosis
208.82	Other leukemia of unspecified cell type, in relapse	ICD-9-CM	Diagnosis

cder_mpl2r_wp008 Page 147 of 223



Code	Description	Code Type	Code Category
208.9	Unspecified leukemia	ICD-9-CM	Diagnosis
208.90	Unspecified leukemia, without mention of having achieved remission	ICD-9-CM	Diagnosis
208.91	Unspecified leukemia in remission	ICD-9-CM	Diagnosis
208.92	Unspecified leukemia, in relapse	ICD-9-CM	Diagnosis
209	Neuroendocrine tumors	ICD-9-CM	Diagnosis
209.0	Malignant carcinoid tumors of the small intestine	ICD-9-CM	Diagnosis
209.00	Malignant carcinoid tumor of the small intestine, unspecified portion	ICD-9-CM	Diagnosis
209.01	Malignant carcinoid tumor of the duodenum	ICD-9-CM	Diagnosis
209.02	Malignant carcinoid tumor of the jejunum	ICD-9-CM	Diagnosis
209.03	Malignant carcinoid tumor of the ileum	ICD-9-CM	Diagnosis
209.1	Malignant carcinoid tumors of the appendix, large intestine, and rectum	ICD-9-CM	Diagnosis
209.10	Malignant carcinoid tumor of the large intestine, unspecified portion	ICD-9-CM	Diagnosis
209.11	Malignant carcinoid tumor of the appendix	ICD-9-CM	Diagnosis
209.12	Malignant carcinoid tumor of the cecum	ICD-9-CM	Diagnosis
209.13	Malignant carcinoid tumor of the ascending colon	ICD-9-CM	Diagnosis
209.14	Malignant carcinoid tumor of the transverse colon	ICD-9-CM	Diagnosis
209.15	Malignant carcinoid tumor of the descending colon	ICD-9-CM	Diagnosis
209.16	Malignant carcinoid tumor of the sigmoid colon	ICD-9-CM	Diagnosis
209.17	Malignant carcinoid tumor of the rectum	ICD-9-CM	Diagnosis
209.2	Malignant carcinoid tumors of other and unspecified sites	ICD-9-CM	Diagnosis
209.20	Malignant carcinoid tumor of unknown primary site	ICD-9-CM	Diagnosis
209.21	Malignant carcinoid tumor of the bronchus and lung	ICD-9-CM	Diagnosis
209.22	Malignant carcinoid tumor of the thymus	ICD-9-CM	Diagnosis
209.23	Malignant carcinoid tumor of the stomach	ICD-9-CM	Diagnosis
209.24	Malignant carcinoid tumor of the kidney	ICD-9-CM	Diagnosis
209.25	Malignant carcinoid tumor of foregut, not otherwise specified	ICD-9-CM	Diagnosis
209.26	Malignant carcinoid tumor of midgut, not otherwise specified	ICD-9-CM	Diagnosis
209.27	Malignant carcinoid tumor of hindgut, not otherwise specified	ICD-9-CM	Diagnosis
209.29	Malignant carcinoid tumor of other sites	ICD-9-CM	Diagnosis
209.3	Malignant poorly differentiated neuroendocrine tumors	ICD-9-CM	Diagnosis
209.30	Malignant poorly differentiated neuroendocrine carcinoma, any site	ICD-9-CM	Diagnosis
209.31	Merkel cell carcinoma of the face	ICD-9-CM	Diagnosis
209.32	Merkel cell carcinoma of the scalp and neck	ICD-9-CM	Diagnosis
209.33	Merkel cell carcinoma of the upper limb	ICD-9-CM	Diagnosis
209.34	Merkel cell carcinoma of the lower limb	ICD-9-CM	Diagnosis
209.35	Merkel cell carcinoma of the trunk	ICD-9-CM	Diagnosis
209.36	Merkel cell carcinoma of other sites	ICD-9-CM	Diagnosis
209.7	Secondary neuroendocrine tumors	ICD-9-CM	Diagnosis
209.70	Secondary neuroendocrine tumor, unspecified site	ICD-9-CM	Diagnosis
209.71	Secondary neuroendocrine tumor of distant lymph nodes	ICD-9-CM	Diagnosis
209.72	Secondary neuroendocrine tumor of liver	ICD-9-CM	Diagnosis
209.73	Secondary neuroendocrine tumor of bone	ICD-9-CM	Diagnosis
209.74	Secondary neuroendocrine tumor of peritoneum	ICD-9-CM	Diagnosis
209.75	Secondary Merkel cell carcinoma	ICD-9-CM	Diagnosis
209.79	Secondary neuroendocrine tumor of other sites	ICD-9-CM	Diagnosis

cder_mpl2r_wp008 Page 148 of 223



Code	Description	Code Type	Code Category
	Chronic Kidney Disease (Excluding End Stage Renal Disease	e)	
585.1	Chronic kidney disease, Stage I	ICD-9-CM	Diagnosis
585.2	Chronic kidney disease, Stage II (mild)	ICD-9-CM	Diagnosis
585.3	Chronic kidney disease, Stage III (moderate)	ICD-9-CM	Diagnosis
585.4	Chronic kidney disease, Stage IV (severe)	ICD-9-CM	Diagnosis
G0420	Face-to-face educational services related to the care of chronic kidney disease; individual, per session, per one hour	HCPCS	Procedure
G0421	Face-to-face educational services related to the care of chronic kidney disease; group, per session, per one hour	HCPCS	Procedure
G8487	I intend to report the chronic kidney disease (CKD) measures group	HCPCS	Procedure
G8771	Documentation of diagnosis of chronic kidney disease	HCPCS	Procedure
	Chronic Obstructive Pulmonary Disease		
491	Chronic bronchitis	ICD-9-CM	Diagnosis
491.0	Simple chronic bronchitis	ICD-9-CM	Diagnosis
491.1	Mucopurulent chronic bronchitis	ICD-9-CM	Diagnosis
491.2	Obstructive chronic bronchitis	ICD-9-CM	Diagnosis
491.20	Obstructive chronic bronchitis, without exacerbation	ICD-9-CM	Diagnosis
491.21	Obstructive chronic bronchitis, with (acute) exacerbation	ICD-9-CM	Diagnosis
491.22	Obstructive chronic bronchitis with acute bronchitis	ICD-9-CM	Diagnosis
491.8	Other chronic bronchitis	ICD-9-CM	Diagnosis
491.9	Unspecified chronic bronchitis	ICD-9-CM	Diagnosis
492	Emphysema	ICD-9-CM	Diagnosis
492.0	Emphysematous bleb	ICD-9-CM	Diagnosis
492.8	Other emphysema	ICD-9-CM	Diagnosis
496	Chronic airway obstruction, not elsewhere classified	ICD-9-CM	Diagnosis
	Dementia		<u> </u>
290.0	Senile dementia, uncomplicated	ICD-9-CM	Diagnosis
290.1	Presenile dementia	ICD-9-CM	Diagnosis
290.10	Presenile dementia, uncomplicated	ICD-9-CM	Diagnosis
290.11	Presenile dementia with delirium	ICD-9-CM	Diagnosis
290.12	Presenile dementia with delusional features	ICD-9-CM	Diagnosis
290.13	Presenile dementia with depressive features	ICD-9-CM	Diagnosis
290.2	Senile dementia with delusional or depressive features	ICD-9-CM	Diagnosis
290.20	Senile dementia with delusional features	ICD-9-CM	Diagnosis
290.21	Senile dementia with depressive features	ICD-9-CM	Diagnosis
290.3	Senile dementia with delirium	ICD-9-CM	Diagnosis
290.4	Vascular dementia	ICD-9-CM	Diagnosis
290.40	Vascular dementia, uncomplicated	ICD-9-CM	Diagnosis
290.41	Vascular dementia, with delirium	ICD-9-CM	Diagnosis
290.42	Vascular dementia, with delusions	ICD-9-CM	Diagnosis
290.43	Vascular dementia, with depressed mood	ICD-9-CM	Diagnosis
291.2	Alcohol-induced persisting dementia	ICD-9-CM	Diagnosis
292.82	Drug-induced persisting dementia	ICD-9-CM	Diagnosis
294.0	Amnestic disorder in conditions classified elsewhere	ICD-9-CM	Diagnosis
294.1	Dementia in conditions classified elsewhere	ICD-9-CM	Diagnosis

cder_mpl2r_wp008 Page 149 of 223



Code	Description	Code Type	Code Category
294.10	Dementia in conditions classified elsewhere without behavioral disturbance	ICD-9-CM	Diagnosis
294.11	Dementia in conditions classified elsewhere with behavioral disturbance	ICD-9-CM	Diagnosis
294.8	Other persistent mental disorders due to conditions classified elsewhere	ICD-9-CM	Diagnosis
331.0	Alzheimer's disease	ICD-9-CM	Diagnosis
331.1	Frontotemporal dementia	ICD-9-CM	Diagnosis
331.11	Pick's disease	ICD-9-CM	Diagnosis
331.19	Other frontotemporal dementia	ICD-9-CM	Diagnosis
331.2	Senile degeneration of brain	ICD-9-CM	Diagnosis
331.7	Cerebral degeneration in diseases classified elsewhere	ICD-9-CM	Diagnosis
331.8	Other cerebral degeneration	ICD-9-CM	Diagnosis
331.81	Reye's syndrome	ICD-9-CM	Diagnosis
331.82	Dementia with Lewy bodies	ICD-9-CM	Diagnosis
331.83	Mild cognitive impairment, so stated	ICD-9-CM	Diagnosis
331.89	Other cerebral degeneration	ICD-9-CM	Diagnosis
331.9	Unspecified cerebral degeneration	ICD-9-CM	Diagnosis
797	Senility without mention of psychosis	ICD-9-CM	Diagnosis
	Depression		
296.2	Major depressive disorder, single episode	ICD-9-CM	Diagnosis
296.20	Major depressive disorder, single episode, unspecified	ICD-9-CM	Diagnosis
296.21	Major depressive disorder, single episode, mild	ICD-9-CM	Diagnosis
296.22	Major depressive disorder, single episode, moderate	ICD-9-CM	Diagnosis
296.23	Major depressive disorder, single episode, severe, without mention of psychotic behavior	ICD-9-CM	Diagnosis
296.24	Major depressive disorder, single episode, severe, specified as with psychotic behavior	ICD-9-CM	Diagnosis
296.25	Major depressive disorder, single episode, in partial or unspecified remission	ICD-9-CM	Diagnosis
296.26	Major depressive disorder, single episode in full remission	ICD-9-CM	Diagnosis
296.3	Major depressive disorder, recurrent episode	ICD-9-CM	Diagnosis
296.30	Major depressive disorder, recurrent episode, unspecified	ICD-9-CM	Diagnosis
296.31	Major depressive disorder, recurrent episode, mild	ICD-9-CM	Diagnosis
296.32	Major depressive disorder, recurrent episode, moderate	ICD-9-CM	Diagnosis
296.33	Major depressive disorder, recurrent episode, severe, without mention of	ICD-9-CM	Diagnosis
	psychotic behavior		o o
296.34	Major depressive disorder, recurrent episode, severe, specified as with psychotic behavior	ICD-9-CM	Diagnosis
296.35	Major depressive disorder, recurrent episode, in partial or unspecified remission	ICD-9-CM	Diagnosis
296.36	Major depressive disorder, recurrent episode, in full remission	ICD-9-CM	Diagnosis
300.4	Dysthymic disorder	ICD-9-CM	Diagnosis
311	Depressive disorder, not elsewhere classified	ICD-9-CM	Diagnosis
	End Stage Renal Disease		<u> </u>
36145	Introduction of needle or intracatheter; arteriovenous shunt created for dialysis (cannula, fistula, or graft)	CPT-4	Procedure

cder_mpl2r_wp008 Page 150 of 223



Code	Description	Code Type	Code Category
36800	Insertion of cannula for hemodialysis, other purpose (separate procedure); vein	CPT-4	Procedure
	to vein		
36810	Insertion of cannula for hemodialysis, other purpose (separate procedure); arteriovenous, external (Scribner type)	CPT-4	Procedure
36815	Insertion of cannula for hemodialysis, other purpose (separate procedure); arteriovenous, external revision, or closure	CPT-4	Procedure
36825	Creation of arteriovenous fistula by other than direct arteriovenous anastomosis (separate procedure); autogenous graft	CPT-4	Procedure
36830	Creation of arteriovenous fistula by other than direct arteriovenous anastomosis (separate procedure); nonautogenous graft (eg, biological collagen, thermoplastic graft)	CPT-4	Procedure
36831	Thrombectomy, open, arteriovenous fistula without revision, autogenous or nonautogenous dialysis graft (separate procedure)	CPT-4	Procedure
36832	Revision, open, arteriovenous fistula; without thrombectomy, autogenous or nonautogenous dialysis graft (separate procedure)	CPT-4	Procedure
36833	Revision, open, arteriovenous fistula; with thrombectomy, autogenous or nonautogenous dialysis graft (separate procedure)	CPT-4	Procedure
38.95	Venous catheterization for renal dialysis	ICD-9-CM	Procedure
39.27	Arteriovenostomy for renal dialysis	ICD-9-CM	Procedure
39.42	Revision of arteriovenous shunt for renal dialysis	ICD-9-CM	Procedure
39.43	Removal of arteriovenous shunt for renal dialysis	ICD-9-CM	Procedure
39.53	Repair of arteriovenous fistula	ICD-9-CM	Procedure
39.93	Insertion of vessel-to-vessel cannula	ICD-9-CM	Procedure
39.94	Replacement of vessel-to-vessel cannula	ICD-9-CM	Procedure
39.95	Hemodialysis	ICD-9-CM	Procedure
458.21	Hypotension of hemodialysis	ICD-9-CM	Diagnosis
50323	Backbench standard preparation of cadaver donor renal allograft prior to transplantation, including dissection and removal of perinephric fat, diaphragmatic and retroperitoneal attachments, excision of adrenal gland, and preparation of ureter(s), renal vein(s), and renal artery(s), ligating branches, as necessary	CPT-4	Procedure
50325	Backbench standard preparation of living donor renal allograft (open or laparoscopic) prior to transplantation, including dissection and removal of perinephric fat and preparation of ureter(s), renal vein(s), and renal artery(s), ligating branches, as necessary	CPT-4	Procedure
50327	Backbench reconstruction of cadaver or living donor renal allograft prior to transplantation; venous anastomosis, each	CPT-4	Procedure
50328	Backbench reconstruction of cadaver or living donor renal allograft prior to transplantation; arterial anastomosis, each	CPT-4	Procedure
50329	Backbench reconstruction of cadaver or living donor renal allograft prior to transplantation; ureteral anastomosis, each	CPT-4	Procedure
50340	Recipient nephrectomy (separate procedure)	CPT-4	Procedure
50341	Recipient Nephrectomy (separate Procedure)	CPT-4	Procedure
50360	Renal allotransplantation, implantation of graft; without recipient nephrectomy	CPT-4	Procedure

cder_mpl2r_wp008 Page 151 of 223



Code	Description	Code Type	Code Category
50365	Renal allotransplantation, implantation of graft; with recipient nephrectomy	CPT-4	Procedure
T0266	Danal Hamatransplantation Implantation Of Craft	CDT 4	Dragadura
50366	Renal Homotransplantation, Implantation Of Graft	CPT-4	Procedure
54.98	Peritoneal dialysis	ICD-9-CM	Procedure
55.6	Transplant of kidney	ICD-9-CM	Procedure
55.61	Renal autotransplantation	ICD-9-CM	Procedure
55.69	Other kidney transplantation	ICD-9-CM	Procedure
585.5	Chronic kidney disease, Stage V	ICD-9-CM	Diagnosis
585.6	End stage renal disease	ICD-9-CM	Diagnosis
90918	End-stage renal disease (ESRD) related services per full month; for patients younger than two years of age to include monitoring for the adequacy of nutrition, assessment of growth and development, and counseling of parents	CPT-4	Procedure
90919	End-stage renal disease (ESRD) related services per full month; for patients between two and eleven years of age to include monitoring for the adequacy of nutrition, assessment of growth and development, and counseling of parents	CPT-4	Procedure
90920	End-stage renal disease (ESRD) related services per full month; for patients between twelve and nineteen years of age to include monitoring for the adequacy of nutrition, assessment of growth and development, and counseling of parents	CPT-4	Procedure
90921	End-stage renal disease (ESRD) related services per full month; for patients twenty years of age and older	CPT-4	Procedure
90922	End-stage renal disease (ESRD) related services (less than full month), per day; for patients younger than two years of age	CPT-4	Procedure
90923	End-stage renal disease (ESRD) related services (less than full month), per day; for patients between two and eleven years of age	CPT-4	Procedure
90924	End-stage renal disease (ESRD) related services (less than full month), per day; for patients between twelve and nineteen years of age	CPT-4	Procedure
90925	End-stage renal disease (ESRD) related services (less than full month), per day; for patients twenty years of age and older	CPT-4	Procedure
90935	Hemodialysis procedure with single evaluation by a physician or other qualified health care professional	CPT-4	Procedure
90937	Hemodialysis procedure requiring repeated evaluation(s) with or without substantial revision of dialysis prescription	CPT-4	Procedure
90939	Hemodialysis access flow study to determine blood flow in grafts and arteriovenous fistulae by an indicator dilution method, hook-up; transcutaneous measurement and disconnection	CPT-4	Procedure
90940	Hemodialysis access flow study to determine blood flow in grafts and arteriovenous fistulae by an indicator method	CPT-4	Procedure
90941	Hemodialysis, For Acute Renal Failure And Or Intoxication,	CPT-4	Procedure
90942	Hemodialysis, For Acute Renal Failure And Or Intoxication,	CPT-4	Procedure
90943	Hemodialysis, For Acute Renal Failure And Or Intoxication,	CPT-4	Procedure
90944	Hemodialysis, For Acute Renal Failure And Or Intoxication,	CPT-4	Procedure

cder_mpl2r_wp008 Page 152 of 223



Code	Description	Code Type	Code Category
90945	Dialysis procedure other than hemodialysis (eg, peritoneal dialysis, hemofiltration, or other continuous renal replacement therapies), with single evaluation by a physician or other qualified health care professional	CPT-4	Procedure
90947	Dialysis procedure other than hemodialysis (eg, peritoneal dialysis, hemofiltration, or other continuous renal replacement therapies) requiring repeated evaluations by a physician or other qualified health care professional, with or without substantial revision of dialysis prescription	CPT-4	Procedure
90951	End-stage renal disease (ESRD) related services monthly, for patients younger than 2 years of age to include monitoring for the adequacy of nutrition, assessment of growth and development, and counseling of parents; with 4 or more face-to-face visits by a physician or other qualified health care professional per month	CPT-4	Procedure
90952	End-stage renal disease (ESRD) related services monthly, for patients younger than 2 years of age to include monitoring for the adequacy of nutrition, assessment of growth and development, and counseling of parents; with 2-3 face-to-face visits by a physician or other qualified health care professional per month	CPT-4	Procedure
90953	End-stage renal disease (ESRD) related services monthly, for patients younger than 2 years of age to include monitoring for the adequacy of nutrition, assessment of growth and development, and counseling of parents; with 1 face-to-face visit by a physician or other qualified health care professional per month	CPT-4	Procedure
90954	End-stage renal disease (ESRD) related services monthly, for patients 2-11 years of age to include monitoring for the adequacy of nutrition, assessment of growth and development, and counseling of parents; with 4 or more face-to-face visits by a physician or other qualified health care professional per month		Procedure
90955	End-stage renal disease (ESRD) related services monthly, for patients 2-11 years of age to include monitoring for the adequacy of nutrition, assessment of growth and development, and counseling of parents; with 2-3 face-to-face visits by a physician or other qualified health care professional per month		Procedure
90956	End-stage renal disease (ESRD) related services monthly, for patients 2-11 years of age to include monitoring for the adequacy of nutrition, assessment of growth and development, and counseling of parents; with 1 face-to-face visit by a physician or other qualified health care professional per month		Procedure
90957	End-stage renal disease (ESRD) related services monthly, for patients 12-19 years of age to include monitoring for the adequacy of nutrition, assessment of growth and development, and counseling of parents; with 4 or more face-to-face visits by a physician or other qualified health care professional per month		Procedure

cder_mpl2r_wp008 Page 153 of 223



Code	Description	Code Type	Code Category
90958	End-stage renal disease (ESRD) related services monthly, for patients 12-19 years of age to include monitoring for the adequacy of nutrition, assessment of growth and development, and counseling of parents; with 2-3 face-to-face visits by a physician or other qualified health care professional per month		Procedure
90959	End-stage renal disease (ESRD) related services monthly, for patients 12-19 years of age to include monitoring for the adequacy of nutrition, assessment of growth and development, and counseling of parents; with 1 face-to-face visit by a physician or other qualified health care professional per month		Procedure
90960	End-stage renal disease (ESRD) related services monthly, for patients 20 years of age and older; with 4 or more face-to-face visits by a physician or other qualified health care professional per month	CPT-4	Procedure
90961	End-stage renal disease (ESRD) related services monthly, for patients 20 years of age and older; with 2-3 face-to-face visits by a physician or other qualified health care professional per month	CPT-4	Procedure
90962	End-stage renal disease (ESRD) related services monthly, for patients 20 years of age and older; with 1 face-to-face visit by a physician or other qualified health care professional per month	CPT-4	Procedure
90963	End-stage renal disease (ESRD) related services for home dialysis per full month, for patients younger than 2 years of age to include monitoring for the adequacy of nutrition, assessment of growth and development, and counseling of parents	CPT-4	Procedure
90964	End-stage renal disease (ESRD) related services for home dialysis per full month, for patients 2-11 years of age to include monitoring for the adequacy of nutrition, assessment of growth and development, and counseling of parents	CPT-4	Procedure
90965	End-stage renal disease (ESRD) related services for home dialysis per full month, for patients 12-19 years of age to include monitoring for the adequacy of nutrition, assessment of growth and development, and counseling of parents	CPT-4	Procedure
90966	End-stage renal disease (ESRD) related services for home dialysis per full month, for patients 20 years of age and older	CPT-4	Procedure
90967	End-stage renal disease (ESRD) related services for dialysis less than a full month of service, per day; for patients younger than 2 years of age	CPT-4	Procedure
90968	End-stage renal disease (ESRD) related services for dialysis less than a full month of service, per day; for patients 2-11 years of age	CPT-4	Procedure
90969	End-stage renal disease (ESRD) related services for dialysis less than a full month of service, per day; for patients 12-19 years of age	CPT-4	Procedure
90970	End-stage renal disease (ESRD) related services for dialysis less than a full month of service, per day; for patients 20 years of age and older	CPT-4	Procedure
90976	Peritoneal Dialysis For End-stage Renal Disease (esrd),	CPT-4	Procedure
90977	Peritoneal Dialysis For End-stage Renal Disease (esrd),	CPT-4	Procedure
90978	Peritoneal Dialysis For End-stage Renal Disease (esrd),	CPT-4	Procedure
90979	Peritoneal Dialysis For End-stage Renal Disease (esrd),	CPT-4	Procedure

cder_mpl2r_wp008 Page 154 of 223



Code	Description	Code Type	Code Category
90982	Peritoneal Dialysis For End-stage Renal Disease (esrd),	CPT-4	Procedure
90983	Peritoneal Dialysis For End-stage Renal Disease (esrd),	CPT-4	Procedure
90984	Peritoneal Dialysis For End-stage Renal Disease (esrd),	CPT-4	Procedure
90985	Peritoneal Dialysis For End-stage Renal Disease (esrd),	CPT-4	Procedure
90989	Dialysis training, patient, including helper where applicable, any mode, completed course	CPT-4	Procedure
90993	Dialysis training, patient, including helper where applicable, any mode, course not completed, per training session	CPT-4	Procedure
90995	End Stage Renal Disease (esrd) Related Services, Per Full Month	CPT-4	Procedure
90996	Continuous Arteriovenous Hemofiltration (cavh) (per Day)	CPT-4	Procedure
90997	Hemoperfusion (eg, with activated charcoal or resin)	CPT-4	Procedure
90998	End Stage Renal Disease (esrd) Related Services (less Than Full Month), Per Day	CPT-4	Procedure
90999	Unlisted dialysis procedure, inpatient or outpatient	CPT-4	Procedure
93990	Duplex scan of hemodialysis access (including arterial inflow, body of access and venous outflow)	CPT-4	Procedure
99512	Home visit for hemodialysis	CPT-4	Procedure
996.56	Mechanical complications due to peritoneal dialysis catheter	ICD-9-CM	Diagnosis
996.68	Infection and inflammatory reaction due to peritoneal dialysis catheter	ICD-9-CM	Diagnosis
996.73	Other complications due to renal dialysis device, implant, and graft	ICD-9-CM	Diagnosis
A4653	Peritoneal dialysis catheter anchoring device, belt, each	HCPCS	Procedure
A4656	Needle, any size, each	HCPCS	Procedure
A4657	Syringe, with or without needle, each	HCPCS	Procedure
A4670	Automatic blood pressure monitor	HCPCS	Procedure
A4671	Disposable cycler set used with cycler dialysis machine, each	HCPCS	Procedure
A4672	Drainage extension line, sterile, for dialysis, each	HCPCS	Procedure
A4673	Extension line with easy lock connectors, used with dialysis	HCPCS	Procedure
A4674	Chemicals/antiseptics solution used to clean/sterilize dialysis equipment, per 8 oz	HCPCS	Procedure
A4680	Activated carbon filter for hemodialysis, each	HCPCS	Procedure
A4706	Bicarbonate concentrate, solution, for hemodialysis, per gallon	HCPCS	Procedure
A4707	Bicarbonate concentrate, powder, for hemodialysis, per packet	HCPCS	Procedure
A4708	Acetate concentrate solution, for hemodialysis, per gallon	HCPCS	Procedure
A4709	Acid concentrate, solution, for hemodialysis, per gallon	HCPCS	Procedure
A4712	Water, sterile, for injection, per 10 ml	HCPCS	Procedure
A4714	Treated water (deionized, distilled, or reverse osmosis) for peritoneal dialysis, per gallon	HCPCS	Procedure
A4719	"Y set" tubing for peritoneal dialysis	HCPCS	Procedure
A4720	Dialysate solution, any concentration of dextrose, fluid volume greater than 249 cc, but less than or equal to 999 cc, for peritoneal dialysis	HCPCS	Procedure
A4721	Dialysate solution, any concentration of dextrose, fluid volume greater than 999 cc but less than or equal to 1999 cc, for peritoneal dialysis	HCPCS	Procedure
A4722	Dialysate solution, any concentration of dextrose, fluid volume greater than 1999 cc but less than or equal to 2999 cc, for peritoneal dialysis	HCPCS	Procedure

cder_mpl2r_wp008 Page 155 of 223



Code	Description	Code Type	Code Category
A4723	Dialysate solution, any concentration of dextrose, fluid volume greater than 2999 cc but less than or equal to 3999 cc, for peritoneal dialysis	HCPCS	Procedure
A4724	Dialysate solution, any concentration of dextrose, fluid volume greater than 3999 cc but less than or equal to 4999 cc, for peritoneal dialysis	HCPCS	Procedure
A4725	Dialysate solution, any concentration of dextrose, fluid volume greater than 4999 cc but less than or equal to 5999 cc, for peritoneal dialysis	HCPCS	Procedure
A4726	Dialysate solution, any concentration of dextrose, fluid volume greater than 5999 cc, for peritoneal dialysis	HCPCS	Procedure
A4728	Dialysate solution, nondextrose containing, 500 ml	HCPCS	Procedure
A4730	Fistula cannulation set for hemodialysis, each	HCPCS	Procedure
A4736	Topical anesthetic, for dialysis, per g	HCPCS	Procedure
A4737	Injectable anesthetic, for dialysis, per 10 ml	HCPCS	Procedure
A4740	Shunt accessory, for hemodialysis, any type, each	HCPCS	Procedure
A4750	Blood tubing, arterial or venous, for hemodialysis, each	HCPCS	Procedure
A4755	Blood tubing, arterial and venous combined, for hemodialysis, each	HCPCS	Procedure
A4760	Dialysate solution test kit, for peritoneal dialysis, any type, each	HCPCS	Procedure
A4765	Dialysate concentrate, powder, additive for peritoneal dialysis, per packet	HCPCS	Procedure
A4766	Dialysate concentrate, solution, additive for peritoneal dialysis, per 10 ml	HCPCS	Procedure
A4770	Blood collection tube, vacuum, for dialysis, per 50	HCPCS	Procedure
A4771	Serum clotting time tube, for dialysis, per 50	HCPCS	Procedure
A4773	Occult blood test strips, for dialysis, per 50	HCPCS	Procedure
A4774	Ammonia test strips, for dialysis, per 50	HCPCS	Procedure
A4802	Protamine sulfate, for hemodialysis, per 50 mg	HCPCS	Procedure
A4860	Disposable catheter tips for peritoneal dialysis, per 10	HCPCS	Procedure
A4870	Plumbing and/or electrical work for home hemodialysis equipment	HCPCS	Procedure
A4890	Contracts, repair and maintenance, for hemodialysis equipment	HCPCS	Procedure
A4911	Drain bag/bottle, for dialysis, each	HCPCS	Procedure
A4913	Miscellaneous dialysis supplies, not otherwise specified	HCPCS	Procedure
A4918	Venous pressure clamp, for hemodialysis, each	HCPCS	Procedure
A4928	Surgical mask, per 20	HCPCS	Procedure
A4929	Tourniquet for dialysis, each	HCPCS	Procedure
C1881	Dialysis access system (implantable)	HCPCS	Procedure
E1500	Centrifuge, for dialysis	HCPCS	Procedure
E1520	Heparin infusion pump for hemodialysis	HCPCS	Procedure
E1530	Air bubble detector for hemodialysis, each, replacement	HCPCS	Procedure
E1540	Pressure alarm for hemodialysis, each, replacement	HCPCS	Procedure
E1550	Bath conductivity meter for hemodialysis, each	HCPCS	Procedure
E1560	Blood leak detector for hemodialysis, each, replacement	HCPCS	Procedure
E1570	Adjustable chair, for ESRD patients	HCPCS	Procedure
E1575	Transducer protectors/fluid barriers, for hemodialysis, any size, per 10	HCPCS	Procedure
E1580	Unipuncture control system for hemodialysis	HCPCS	Procedure
E1600	Delivery and/or installation charges for hemodialysis equipment	HCPCS	Procedure
E1610	Reverse osmosis water purification system, for hemodialysis	HCPCS	Procedure
E1615	Deionizer water purification system, for hemodialysis	HCPCS	Procedure
E1620	Blood pump for hemodialysis, replacement	HCPCS	Procedure

cder_mpl2r_wp008 Page 156 of 223



Code	Description	Code Type	Code Category
E1625	Water softening system, for hemodialysis	HCPCS	Procedure
E1634	Peritoneal dialysis clamps, each	HCPCS	Procedure
E1635	Compact (portable) travel hemodialyzer system	HCPCS	Procedure
E1636	Sorbent cartridges, for hemodialysis, per 10	HCPCS	Procedure
E1637	Hemostats, each	HCPCS	Procedure
E1638	Heating pad, for peritoneal dialysis, any size, each	HCPCS	Procedure
E1639	Scale, each	HCPCS	Procedure
E1699	Dialysis equipment, not otherwise specified	HCPCS	Procedure
G0257	Unscheduled or emergency dialysis treatment for an ESRD patient in a hospital	HCPCS	Procedure
	outpatient department that is not certified as an ESRD facility		
G0308	ESRD related services during the course of treatment, for patients under 2 years of age to include monitoring for the adequacy of nutrition, assessment of growth and development, and counseling of parents; with 4 or more face-to-face physician visits per month.		Procedure
G0309	ESRD related services during the course of treatment, for patients under 2 years of age to include monitoring for the adequacy of nutrition, assessment of growth and development, and counseling of parents; with 2 or 3 face-to-face physician visits per month.		Procedure
G0310	ESRD related services during the course of treatment, for patients under 2 years of age to include monitoring for the adequacy of nutrition, assessment of growth and development, and counseling of parents; with 1 face-to-face physician visit per month		Procedure
G0311	ESRD related services during the course of treatment, for patients between 2 and 11 years of age to include monitoring for the adequacy of nutrition, assessment of growth and development, and counseling of parents; with 4 or more face-to-face physician visits per month	HCPCS	Procedure
G0312	ESRD related services during the course of treatment, for patients between 2 and 11 years of age to include monitoring for the adequacy of nutrition, assessment of growth and development, and counseling of parents; with 2 or 3 face-to-face physician visits per month	HCPCS	Procedure
G0313	ESRD related services during the course of treatment, for patients between 2 and 11 years of age to include monitoring for the adequacy of nutrition, assessment of growth and development, and counseling of parents; with 1 face-to-face physician visit per month	HCPCS	Procedure
G0314	ESRD related services during the course of treatment, for patients between 12 and 19 years of age to include monitoring for the adequacy of nutrition, assessment of growth and development, and counseling of parents; with 4 or more face-to-face physician visits per month	HCPCS	Procedure
G0315	End Stage Renal disease (ESRD) related services during the course of treatment, for patients between 12 and 19 years of age to include monitoring for the adequacy of nutrition, assessment of growth and development, and counseling of parents; with two or three face-to-face physician visits per month	HCPCS	Procedure

cder_mpl2r_wp008 Page 157 of 223



Code	Description	Code Type	Code Category
G0316	End Stage Renal disease (ESRD) related services during the course of treatment, for patients between 12 and 19 years of age to include monitoring for the adequacy of nutrition, assessment of growth and development, and counseling of parents; with one face-to-face physician visit per month	HCPCS	Procedure
G0317	End Stage Renal disease (ESRD) related services during the course of treatment, for patients 20 years of age and over; with four or more face-to-face physician visits per month	HCPCS	Procedure
G0318	ESRD related services during the course of treatment, for patients 20 years of age and over; with 2 or 3 face-to-face physician visits per month	HCPCS	Procedure
G0319	End Stage Renal disease (ESRD) related services during the course of treatment, for patients 20 years of age and over; with one face-to-face physician visit per month	HCPCS	Procedure
G0320	ESRD related services for home dialysis patients per full month; for patients under 2 years of age to include monitoring for adequacy of nutrition, assessment of growth and development, and counseling of parents	HCPCS	Procedure
G0321	ESRD related services for home dialysis patients per full month; for patients 2 to 11 years of age to include monitoring for adequacy of nutrition, assessment of growth and development, and counseling of parents	HCPCS	Procedure
G0322	End Stage Renal disease (ESRD) related services for home dialysis patients per full month; for patients 12 to 19 years of age to include monitoring for adequacy of nutrition, assessment of growth and development, and counseling of parents	HCPCS	Procedure
G0323	End Stage Renal disease (ESRD) related services for home dialysis patients per full month; for patients 20 years of age and older	HCPCS	Procedure
G0324	ESRD related services for home dialysis (less than full month), per day; for patients under 2 years of age	HCPCS	Procedure
G0325	ESRD related services for home dialysis (less than full month), per day; for patients between 2 and 11 years of age	HCPCS	Procedure
G0326	ESRD related services for home dialysis (less than full month), per day; for patients between twelve and nineteen years of age	HCPCS	Procedure
G0327	ESRD related services for home dialysis (less than full month), per day; for patients twenty years of age and over	HCPCS	Procedure
G8727	Patient receiving hemodialysis, peritoneal dialysis or kidney transplantation	HCPCS	Procedure
G9013	ESRD demo basic bundle Level I	HCPCS	Procedure
G9014	ESRD demo expanded bundle including venous access and related services	HCPCS	Procedure
J0635	Injection, calcitriol, 1 mcg amp.	HCPCS	Procedure
J0636	Injection, calcitriol, 0.1 mcg	HCPCS	Procedure
S2065	Simultaneous pancreas kidney transplantation	HCPCS	Procedure

cder_mpl2r_wp008 Page 158 of 223



Appendix F. List of International Classification of Diseases, Ninth Revision, Clinical Modification (ICD-9-CM), Current Procedural Terminology, Fourth Edition (CPT-4, Category I-III), and Healthcare Common Procedure Coding System (HCPCS) Diagnosis and Procedure Codes Used to Define Covariates and Subgroup Criteria in this Report

Code	Description	Code Type	Code Category
S9335	Home therapy, hemodialysis; administrative services, professional pharmacy	HCPCS	Procedure
	services, care coordination, and all necessary supplies and equipment (drugs and nursing services coded separately), per diem		
S9339	Home therapy; peritoneal dialysis, administrative services, professional	HCPCS	Procedure
	pharmacy services, care coordination and all necessary supplies and equipment		
	(drugs and nursing visits coded separately), per diem		
V42.0	Kidney replaced by transplant	ICD-9-CM	Diagnosis
V45.1	Renal dialysis status	ICD-9-CM	Diagnosis
V45.11	Renal dialysis status	ICD-9-CM	Diagnosis
V45.12	Noncompliance with renal dialysis	ICD-9-CM	Diagnosis
V56	Encounter for dialysis and dialysis catheter care	ICD-9-CM	Diagnosis
V56.0	Encounter for extracorporeal dialysis	ICD-9-CM	Diagnosis
V56.1	Fitting and adjustment of extracorporeal dialysis catheter	ICD-9-CM	Diagnosis
V56.2	Fitting and adjustment of peritoneal dialysis catheter	ICD-9-CM	Diagnosis
V56.3	Encounter for adequacy testing for dialysis	ICD-9-CM	Diagnosis
V56.31	Encounter for adequacy testing for hemodialysis	ICD-9-CM	Diagnosis
V56.32	Encounter for adequacy testing for peritoneal dialysis	ICD-9-CM	Diagnosis
V56.8	Encounter other dialysis	ICD-9-CM	Diagnosis
	Fracture		
733.1	Pathologic fracture	ICD-9-CM	Diagnosis
733.10	Pathologic fracture, unspecified site	ICD-9-CM	Diagnosis
733.11	Pathologic fracture of humerus	ICD-9-CM	Diagnosis
733.12	Pathologic fracture of distal radius and ulna	ICD-9-CM	Diagnosis
733.13	Pathologic fracture of vertebrae	ICD-9-CM	Diagnosis
733.14	Pathologic fracture of neck of femur	ICD-9-CM	Diagnosis
733.15	Pathologic fracture of other specified part of femur	ICD-9-CM	Diagnosis
733.16	Pathologic fracture of tibia and fibula	ICD-9-CM	Diagnosis
733.19	Pathologic fracture of other specified site	ICD-9-CM	Diagnosis
733.93	Stress fracture of tibia or fibula	ICD-9-CM	Diagnosis
733.94	Stress fracture of the metatarsals	ICD-9-CM	Diagnosis
733.95	Stress fracture of other bone	ICD-9-CM	Diagnosis
733.96	Stress fracture of femoral neck	ICD-9-CM	Diagnosis
733.97	Stress fracture of shaft of femur	ICD-9-CM	Diagnosis
733.98	Stress fracture of pelvis	ICD-9-CM	Diagnosis
79.01	Closed reduction of fracture of humerus without internal fixation	ICD-9-CM	Procedure
79.02	Closed reduction of fracture of radius and ulna without internal fixation	ICD-9-CM	Procedure
79.03	Closed reduction of fracture of carpals and metacarpals without internal fixation	ICD-9-CM	Procedure
79.05	Closed reduction of fracture of femur without internal fixation	ICD-9-CM	Procedure
79.06	Closed reduction of fracture of tibia and fibula without internal fixation	ICD-9-CM	Procedure
79.07	Closed reduction of fracture of tarsals and metatarsals without internal fixation	ICD-9-CM	Procedure
79.11	Closed reduction of fracture of humerus with internal fixation	ICD-9-CM	Procedure
79.12	Closed reduction of fracture of radius and ulna with internal fixation	ICD-9-CM	Procedure

cder_mpl2r_wp008 Page 159 of 223



Code	Description	Code Type	Code Category
79.13	Closed reduction of fracture of carpals and metacarpals with internal fixation	ICD-9-CM	Procedure
79.15	Closed reduction of fracture of femur with internal fixation	ICD-9-CM	Procedure
79.16	Closed reduction of fracture of tibia and fibula with internal fixation	ICD-9-CM	Procedure
79.17	Closed reduction of fracture of tarsals and metatarsals with internal fixation	ICD-9-CM	Procedure
79.21	Open reduction of fracture of humerus without internal fixation	ICD-9-CM	Procedure
79.22	Open reduction of fracture of radius and ulna without internal fixation	ICD-9-CM	Procedure
79.23	Open reduction of fracture of carpals and metacarpals without internal fixation	ICD-9-CM	Procedure
79.25	Open reduction of fracture of femur without internal fixation	ICD-9-CM	Procedure
79.26	Open reduction of fracture of tibia and fibula without internal fixation	ICD-9-CM	Procedure
79.27	Open reduction of fracture of tarsals and metatarsals without internal fixation	ICD-9-CM	Procedure
79.31	Open reduction of fracture of humerus with internal fixation	ICD-9-CM	Procedure
79.32	Open reduction of fracture of radius and ulna with internal fixation	ICD-9-CM	Procedure
79.33	Open reduction of fracture of carpals and metacarpals with internal fixation	ICD-9-CM	Procedure
79.35	Open reduction of fracture of femur with internal fixation	ICD-9-CM	Procedure
79.36	Open reduction of fracture of tibia and fibula with internal fixation	ICD-9-CM	Procedure
79.37	Open reduction of fracture of tarsals and metatarsals with internal fixation	ICD-9-CM	Procedure
79.61	Debridement of open fracture of humerus	ICD-9-CM	Procedure
79.62	Debridement of open fracture of radius and ulna	ICD-9-CM	Procedure
79.63	Debridement of open fracture of carpals and metacarpals	ICD-9-CM	Procedure
79.65	Debridement of open fracture of femur	ICD-9-CM	Procedure
79.66	Debridement of open fracture of tibia and fibula	ICD-9-CM	Procedure
79.67	Debridement of open fracture of tarsals and metatarsals	ICD-9-CM	Procedure
805	Fracture of vertebral column without mention of spinal cord injury	ICD-9-CM	Diagnosis
805.0	Closed fracture of cervical vertebra without mention of spinal cord injury	ICD-9-CM	Diagnosis
805.00	Closed fracture of cervical vertebra, unspecified level without mention of spinal cord injury	ICD-9-CM	Diagnosis
805.01	Closed fracture of first cervical vertebra without mention of spinal cord injury	ICD-9-CM	Diagnosis
805.02	Closed fracture of second cervical vertebra without mention of spinal cord injury	ICD-9-CM	Diagnosis
805.03	Closed fracture of third cervical vertebra without mention of spinal cord injury	ICD-9-CM	Diagnosis
805.04	Closed fracture of fourth cervical vertebra without mention of spinal cord injury	ICD-9-CM	Diagnosis
805.05	Closed fracture of fifth cervical vertebra without mention of spinal cord injury	ICD-9-CM	Diagnosis
805.06	Closed fracture of sixth cervical vertebra without mention of spinal cord injury	ICD-9-CM	Diagnosis

cder_mpl2r_wp008 Page 160 of 223



Code	Description	Code Type	Code Category
805.07	Closed fracture of seventh cervical vertebra without mention of spinal cord injury	ICD-9-CM	Diagnosis
805.08	Closed fracture of multiple cervical vertebrae without mention of spinal cord injury	ICD-9-CM	Diagnosis
805.1	Open fracture of cervical vertebra without mention of spinal cord injury	ICD-9-CM	Diagnosis
805.10	Open fracture of cervical vertebra, unspecified level without mention of spinal cord injury	ICD-9-CM	Diagnosis
805.11	Open fracture of first cervical vertebra without mention of spinal cord injury	ICD-9-CM	Diagnosis
805.12	Open fracture of second cervical vertebra without mention of spinal cord injury	ICD-9-CM	Diagnosis
805.13	Open fracture of third cervical vertebra without mention of spinal cord injury	ICD-9-CM	Diagnosis
805.14	Open fracture of fourth cervical vertebra without mention of spinal cord injury	ICD-9-CM	Diagnosis
805.15	Open fracture of fifth cervical vertebra without mention of spinal cord injury	ICD-9-CM	Diagnosis
805.16	Open fracture of sixth cervical vertebra without mention of spinal cord injury	ICD-9-CM	Diagnosis
805.17	Open fracture of seventh cervical vertebra without mention of spinal cord injury	ICD-9-CM	Diagnosis
805.18	Open fracture of multiple cervical vertebrae without mention of spinal cord injury	ICD-9-CM	Diagnosis
805.2	Closed fracture of dorsal (thoracic) vertebra without mention of spinal cord injury	ICD-9-CM	Diagnosis
805.3	Open fracture of dorsal (thoracic) vertebra without mention of spinal cord injury	ICD-9-CM	Diagnosis
805.4	Closed fracture of lumbar vertebra without mention of spinal cord injury	ICD-9-CM	Diagnosis
805.5	Open fracture of lumbar vertebra without mention of spinal cord injury	ICD-9-CM	Diagnosis
805.6	Closed fracture of sacrum and coccyx without mention of spinal cord injury	ICD-9-CM	Diagnosis
805.7	Open fracture of sacrum and coccyx without mention of spinal cord injury	ICD-9-CM	Diagnosis
805.8	Closed fracture of unspecified part of vertebral column without mention of spinal cord injury	ICD-9-CM	Diagnosis
805.9	Open fracture of unspecified part of vertebral column without mention of spinal cord injury	ICD-9-CM	Diagnosis
806	Fracture of vertebral column with spinal cord injury	ICD-9-CM	Diagnosis
806.0	Closed fracture of cervical vertebra with spinal cord injury	ICD-9-CM	Diagnosis
806.00	Closed fracture of C1-C4 level with unspecified spinal cord injury	ICD-9-CM	Diagnosis
806.01	Closed fracture of C1-C4 level with complete lesion of cord	ICD-9-CM	Diagnosis
806.02	Closed fracture of C1-C4 level with anterior cord syndrome	ICD-9-CM	Diagnosis
806.03	Closed fracture of C1-C4 level with central cord syndrome	ICD-9-CM	Diagnosis
806.04	Closed fracture of C1-C4 level with other specified spinal cord injury	ICD-9-CM	Diagnosis
806.05	Closed fracture of C5-C7 level with unspecified spinal cord injury	ICD-9-CM	Diagnosis
000.05	Sissed fracture of 65 67 level with unspecified spirial cord injury	.CD J CIVI	Diagnosis

cder_mpl2r_wp008 Page 161 of 223



Appendix F. List of International Classification of Diseases, Ninth Revision, Clinical Modification (ICD-9-CM), Current Procedural Terminology, Fourth Edition (CPT-4, Category I-III), and Healthcare Common Procedure Coding System (HCPCS) Diagnosis and Procedure Codes Used to Define Covariates and Subgroup Criteria in this Report

806.06		Code Type	Code Category
	Closed fracture of C5-C7 level with complete lesion of cord	ICD-9-CM	Diagnosis
806.07 C	Closed fracture of C5-C7 level with anterior cord syndrome	ICD-9-CM	Diagnosis
806.08	Closed fracture of C5-C7 level with central cord syndrome	ICD-9-CM	Diagnosis
806.09 C	Closed fracture of C5-C7 level with other specified spinal cord injury	ICD-9-CM	Diagnosis
806.1	Open fracture of cervical vertebra with spinal cord injury	ICD-9-CM	Diagnosis
806.10	Open fracture of C1-C4 level with unspecified spinal cord injury	ICD-9-CM	Diagnosis
806.11	Open fracture of C1-C4 level with complete lesion of cord	ICD-9-CM	Diagnosis
806.12	Open fracture of C1-C4 level with anterior cord syndrome	ICD-9-CM	Diagnosis
806.13	Open fracture of C1-C4 level with central cord syndrome	ICD-9-CM	Diagnosis
806.14	Open fracture of C1-C4 level with other specified spinal cord injury	ICD-9-CM	Diagnosis
806.15	Open fracture of C5-C7 level with unspecified spinal cord injury	ICD-9-CM	Diagnosis
806.16	Open fracture of C5-C7 level with complete lesion of cord	ICD-9-CM	Diagnosis
806.17	Open fracture of C5-C7 level with anterior cord syndrome	ICD-9-CM	Diagnosis
806.18	Open fracture of C5-C7 level with central cord syndrome	ICD-9-CM	Diagnosis
806.19	Open fracture of C5-C7 level with other specified spinal cord injury	ICD-9-CM	Diagnosis
806.2	Closed fracture of dorsal (thoracic) vertebra with spinal cord injury	ICD-9-CM	Diagnosis
806.20	Closed fracture of T1-T6 level with unspecified spinal cord injury	ICD-9-CM	Diagnosis
806.21	Closed fracture of T1-T6 level with complete lesion of cord	ICD-9-CM	Diagnosis
806.22	Closed fracture of T1-T6 level with anterior cord syndrome	ICD-9-CM	Diagnosis
806.23	Closed fracture of T1-T6 level with central cord syndrome	ICD-9-CM	Diagnosis
806.24	Closed fracture of T1-T6 level with other specified spinal cord injury	ICD-9-CM	Diagnosis
806.25 C	Closed fracture of T7-T12 level with unspecified spinal cord injury	ICD-9-CM	Diagnosis
806.26	Closed fracture of T7-T12 level with complete lesion of cord	ICD-9-CM	Diagnosis
806.27	Closed fracture of T7-T12 level with anterior cord syndrome	ICD-9-CM	Diagnosis
806.28	Closed fracture of T7-T12 level with central cord syndrome	ICD-9-CM	Diagnosis
806.29	Closed fracture of T7-T12 level with other specified spinal cord injury	ICD-9-CM	Diagnosis
806.3	Open fracture of dorsal vertebra with spinal cord injury	ICD-9-CM	Diagnosis
806.30 C	Open fracture of T1-T6 level with unspecified spinal cord injury	ICD-9-CM	Diagnosis
806.31	Open fracture of T1-T6 level with complete lesion of cord	ICD-9-CM	Diagnosis
806.32 C	Open fracture of T1-T6 level with anterior cord syndrome	ICD-9-CM	Diagnosis
806.33	Open fracture of T1-T6 level with central cord syndrome	ICD-9-CM	Diagnosis
806.34	Open fracture of T1-T6 level with other specified spinal cord injury	ICD-9-CM	Diagnosis
806.35 C	Open fracture of T7-T12 level with unspecified spinal cord injury	ICD-9-CM	Diagnosis
806.36 C	Open fracture of T7-T12 level with complete lesion of cord	ICD-9-CM	Diagnosis
806.37 C	Open fracture of T7-T12 level with anterior cord syndrome	ICD-9-CM	Diagnosis
806.38 C	Open fracture of T7-T12 level with central cord syndrome	ICD-9-CM	Diagnosis
806.39	Open fracture of T7-T12 level with other specified spinal cord injury	ICD-9-CM	Diagnosis
806.4	Closed fracture of lumbar spine with spinal cord injury	ICD-9-CM	Diagnosis
806.5 C	Open fracture of lumbar spine with spinal cord injury	ICD-9-CM	Diagnosis
806.6	Closed fracture of sacrum and coccyx with spinal cord injury	ICD-9-CM	Diagnosis
806.60 C	Closed fracture of sacrum and coccyx with unspecified spinal cord injury	ICD-9-CM	Diagnosis
806.61 C	Closed fracture of sacrum and coccyx with complete cauda equina lesion	ICD-9-CM	Diagnosis
806.62 C	Closed fracture of sacrum and coccyx with other cauda equina injury	ICD-9-CM	Diagnosis
806.69 C	Closed fracture of sacrum and coccyx with other spinal cord injury	ICD-9-CM	Diagnosis
	Open fracture of sacrum and coccyx with spinal cord injury	ICD-9-CM	Diagnosis

cder_mpl2r_wp008 Page 162 of 223



Appendix F. List of International Classification of Diseases, Ninth Revision, Clinical Modification (ICD-9-CM), Current Procedural Terminology, Fourth Edition (CPT-4, Category I-III), and Healthcare Common Procedure Coding System (HCPCS) Diagnosis and Procedure Codes Used to Define Covariates and Subgroup Criteria in this Report

Code	Description	Code Type	Code Category
806.70	Open fracture of sacrum and coccyx with unspecified spinal cord injury	ICD-9-CM	Diagnosis
806.71	Open fracture of sacrum and coccyx with complete cauda equina lesion	ICD-9-CM	Diagnosis
806.72	Open fracture of sacrum and coccyx with other cauda equina injury	ICD-9-CM	Diagnosis
806.79	Open fracture of sacrum and coccyx with other spinal cord injury	ICD-9-CM	Diagnosis
806.8	Closed fracture of unspecified vertebra with spinal cord injury	ICD-9-CM	Diagnosis
806.9	Open fracture of unspecified vertebra with spinal cord injury	ICD-9-CM	Diagnosis
807	Fracture of rib(s), sternum, larynx, and trachea	ICD-9-CM	Diagnosis
807.0	Closed fracture of rib(s)	ICD-9-CM	Diagnosis
807.00	Closed fracture of rib(s), unspecified	ICD-9-CM	Diagnosis
807.01	Closed fracture of one rib	ICD-9-CM	Diagnosis
807.02	Closed fracture of two ribs	ICD-9-CM	Diagnosis
807.03	Closed fracture of three ribs	ICD-9-CM	Diagnosis
807.04	Closed fracture of four ribs	ICD-9-CM	Diagnosis
807.05	Closed fracture of five ribs	ICD-9-CM	Diagnosis
807.06	Closed fracture of six ribs	ICD-9-CM	Diagnosis
807.07	Closed fracture of seven ribs	ICD-9-CM	Diagnosis
807.08	Closed fracture of eight or more ribs	ICD-9-CM	Diagnosis
807.09	Closed fracture of multiple ribs, unspecified	ICD-9-CM	Diagnosis
807.1	Open fracture of rib(s)	ICD-9-CM	Diagnosis
807.10	Open fracture of rib(s), unspecified	ICD-9-CM	Diagnosis
807.11	Open fracture of one rib	ICD-9-CM	Diagnosis
807.12	Open fracture of two ribs	ICD-9-CM	Diagnosis
807.13	Open fracture of three ribs	ICD-9-CM	Diagnosis
807.14	Open fracture of four ribs	ICD-9-CM	Diagnosis
807.15	Open fracture of five ribs	ICD-9-CM	Diagnosis
807.16	Open fracture of six ribs	ICD-9-CM	Diagnosis
807.17	Open fracture of seven ribs	ICD-9-CM	Diagnosis
807.18	Open fracture of eight or more ribs	ICD-9-CM	Diagnosis
807.19	Open fracture of multiple ribs, unspecified	ICD-9-CM	Diagnosis
807.2	Closed fracture of sternum	ICD-9-CM	Diagnosis
807.3	Open fracture of sternum	ICD-9-CM	Diagnosis
807.4	Flail chest	ICD-9-CM	Diagnosis
808	Fracture of pelvis	ICD-9-CM	Diagnosis
808.0	Closed fracture of acetabulum	ICD-9-CM	Diagnosis
808.1	Open fracture of acetabulum	ICD-9-CM	Diagnosis
808.2	Closed fracture of pubis	ICD-9-CM	Diagnosis
808.3	Open fracture of pubis	ICD-9-CM	Diagnosis
808.4	Closed fracture of other specified part of pelvis	ICD-9-CM	Diagnosis
808.41	Closed fracture of ilium	ICD-9-CM	Diagnosis
808.42	Closed fracture of ischium	ICD-9-CM	Diagnosis
808.43	Multiple closed pelvic fractures with disruption of pelvic circle	ICD-9-CM	Diagnosis
808.44	Multiple closed pelvic fractures without disruption of pelvic circle	ICD-9-CM	Diagnosis
808.49	Closed fracture of other specified part of pelvis	ICD-9-CM	Diagnosis
808.5	Open fracture of other specified part of pelvis	ICD-9-CM	Diagnosis
808.51	Open fracture of ilium	ICD-9-CM	Diagnosis

cder_mpl2r_wp008 Page 163 of 223



Code	Description	Code Type	Code Category
808.52	Open fracture of ischium	ICD-9-CM	Diagnosis
808.53	Multiple open pelvic fractures with disruption of pelvic circle	ICD-9-CM	Diagnosis
808.54	Multiple open pelvic fractures without disruption of pelvic circle	ICD-9-CM	Diagnosis
808.59	Open fracture of other specified part of pelvis	ICD-9-CM	Diagnosis
8.808	Unspecified closed fracture of pelvis	ICD-9-CM	Diagnosis
808.9	Unspecified open fracture of pelvis	ICD-9-CM	Diagnosis
809	Ill-defined fractures of bones of trunk	ICD-9-CM	Diagnosis
809.0	Fracture of bones of trunk, closed	ICD-9-CM	Diagnosis
809.1	Fracture of bones of trunk, open	ICD-9-CM	Diagnosis
81.65	Percutaneous vertebroplasty	ICD-9-CM	Diagnosis
81.66	Percutaneous vertebral augmentation	ICD-9-CM	Diagnosis
810	Fracture of clavicle	ICD-9-CM	Diagnosis
810.0	Closed fracture of clavicle	ICD-9-CM	Diagnosis
810.00	Unspecified part of closed fracture of clavicle	ICD-9-CM	Diagnosis
810.01	Closed fracture of sternal end of clavicle	ICD-9-CM	Diagnosis
810.02	Closed fracture of shaft of clavicle	ICD-9-CM	Diagnosis
810.03	Closed fracture of acromial end of clavicle	ICD-9-CM	Diagnosis
810.1	Open fracture of clavicle	ICD-9-CM	Diagnosis
810.10	Unspecified part of open fracture of clavicle	ICD-9-CM	Diagnosis
810.11	Open fracture of sternal end of clavicle	ICD-9-CM	Diagnosis
810.12	Open fracture of shaft of clavicle	ICD-9-CM	Diagnosis
810.13	Open fracture of acromial end of clavicle	ICD-9-CM	Diagnosis
811	Fracture of scapula	ICD-9-CM	Diagnosis
811.0	Closed fracture of scapula	ICD-9-CM	Diagnosis
811.00	Closed fracture of unspecified part of scapula	ICD-9-CM	Diagnosis
811.01	Closed fracture of acromial process of scapula	ICD-9-CM	Diagnosis
811.02	Closed fracture of coracoid process of scapula	ICD-9-CM	Diagnosis
811.03	Closed fracture of glenoid cavity and neck of scapula	ICD-9-CM	Diagnosis
811.09	Closed fracture of other part of scapula	ICD-9-CM	Diagnosis
811.1	Open fracture of scapula	ICD-9-CM	Diagnosis
811.10	Open fracture of unspecified part of scapula	ICD-9-CM	Diagnosis
811.11	Open fracture of acromial process of scapula	ICD-9-CM	Diagnosis
811.12	Open fracture of coracoid process	ICD-9-CM	Diagnosis
811.13	Open fracture of glenoid cavity and neck of scapula	ICD-9-CM	Diagnosis
811.19	Open fracture of other part of scapula	ICD-9-CM	Diagnosis
812	Fracture of humerus	ICD-9-CM	Diagnosis
812.0	Closed fracture of upper end of humerus	ICD-9-CM	Diagnosis
812.00	Closed fracture of unspecified part of upper end of humerus	ICD-9-CM	Diagnosis
812.01	Closed fracture of surgical neck of humerus	ICD-9-CM	Diagnosis
812.02	Closed fracture of anatomical neck of humerus	ICD-9-CM	Diagnosis
812.03	Closed fracture of greater tuberosity of humerus	ICD-9-CM	Diagnosis
812.09	Other closed fractures of upper end of humerus	ICD-9-CM	Diagnosis
812.1	Open fracture of upper end of humerus	ICD-9-CM	Diagnosis
812.10	Open fracture of unspecified part of upper end of humerus	ICD-9-CM	Diagnosis
812.11	Open fracture of surgical neck of humerus	ICD-9-CM	Diagnosis

cder_mpl2r_wp008 Page 164 of 223



Code	Description	Code Type	Code Category
812.12	Open fracture of anatomical neck of humerus	ICD-9-CM	Diagnosis
812.13	Open fracture of greater tuberosity of humerus	ICD-9-CM	Diagnosis
812.19	Other open fracture of upper end of humerus	ICD-9-CM	Diagnosis
812.2	Closed fracture of shaft or unspecified part of humerus	ICD-9-CM	Diagnosis
812.20	Closed fracture of unspecified part of humerus	ICD-9-CM	Diagnosis
812.21	Closed fracture of shaft of humerus	ICD-9-CM	Diagnosis
812.3	Open fracture of shaft or unspecified part of humerus	ICD-9-CM	Diagnosis
812.30	Open fracture of unspecified part of humerus	ICD-9-CM	Diagnosis
812.31	Open fracture of shaft of humerus	ICD-9-CM	Diagnosis
812.4	Closed fracture of lower end of humerus	ICD-9-CM	Diagnosis
812.40	Closed fracture of unspecified part of lower end of humerus	ICD-9-CM	Diagnosis
812.41	Closed fracture of supracondylar humerus	ICD-9-CM	Diagnosis
812.42	Closed fracture of lateral condyle of humerus	ICD-9-CM	Diagnosis
812.43	Closed fracture of medial condyle of humerus	ICD-9-CM	Diagnosis
812.44	Closed fracture of unspecified condyle(s) of humerus	ICD-9-CM	Diagnosis
812.49	Other closed fracture of lower end of humerus	ICD-9-CM	Diagnosis
812.5	Open fracture of lower end of humerus	ICD-9-CM	Diagnosis
812.50	Open fracture of unspecified part of lower end of humerus	ICD-9-CM	Diagnosis
812.51	Open fracture of supracondylar humerus	ICD-9-CM	Diagnosis
812.52	Open fracture of lateral condyle of humerus	ICD-9-CM	Diagnosis
812.53	Open fracture of medial condyle of humerus	ICD-9-CM	Diagnosis
812.54	Open fracture of unspecified condyle(s) of humerus	ICD-9-CM	Diagnosis
812.59	Other open fracture of lower end of humerus	ICD-9-CM	Diagnosis
813	Fracture of radius and ulna	ICD-9-CM	Diagnosis
813.0	Closed fracture of upper end of radius and ulna	ICD-9-CM	Diagnosis
813.00	Unspecified fracture of radius and ulna, upper end of forearm, closed	ICD-9-CM	Diagnosis
813.01	Closed fracture of olecranon process of ulna	ICD-9-CM	Diagnosis
813.02	Closed fracture of coronoid process of ulna	ICD-9-CM	Diagnosis
813.03	Closed Monteggia's fracture	ICD-9-CM	Diagnosis
813.04	Other and unspecified closed fractures of proximal end of ulna (alone)	ICD-9-CM	Diagnosis
813.05	Closed fracture of head of radius	ICD-9-CM	Diagnosis
813.06	Closed fracture of neck of radius	ICD-9-CM	Diagnosis
813.07	Other and unspecified closed fractures of proximal end of radius (alone)	ICD-9-CM	Diagnosis
813.08	Closed fracture of radius with ulna, upper end (any part)	ICD-9-CM	Diagnosis
813.1	Open fracture of upper end of radius and ulna	ICD-9-CM	Diagnosis
813.10	Unspecified open fracture of upper end of forearm	ICD-9-CM	Diagnosis
813.11	Open fracture of olecranon process of ulna	ICD-9-CM	Diagnosis
813.12	Open fracture of coronoid process of ulna	ICD-9-CM	Diagnosis
813.13	Open Monteggia's fracture	ICD-9-CM	Diagnosis
813.14	Other and unspecified open fractures of proximal end of ulna (alone)	ICD-9-CM	Diagnosis
813.15	Open fracture of head of radius	ICD-9-CM	Diagnosis
813.16	Open fracture of neck of radius	ICD-9-CM	Diagnosis
813.17	Other and unspecified open fractures of proximal end of radius (alone)	ICD-9-CM	Diagnosis
813.18	Open fracture of radius with ulna, upper end (any part)	ICD-9-CM	Diagnosis
813.2	Closed fracture of shaft of radius and ulna	ICD-9-CM	Diagnosis

cder_mpl2r_wp008 Page 165 of 223



Code	Description	Code Type	Code Category
813.20	Unspecified closed fracture of shaft of radius or ulna	ICD-9-CM	Diagnosis
813.21	Closed fracture of shaft of radius (alone)	ICD-9-CM	Diagnosis
813.22	Closed fracture of shaft of ulna (alone)	ICD-9-CM	Diagnosis
813.23	Closed fracture of shaft of radius with ulna	ICD-9-CM	Diagnosis
813.3	Open fracture of shaft of radius and ulna	ICD-9-CM	Diagnosis
813.30	Unspecified open fracture of shaft of radius or ulna	ICD-9-CM	Diagnosis
813.31	Open fracture of shaft of radius (alone)	ICD-9-CM	Diagnosis
813.32	Open fracture of shaft of ulna (alone)	ICD-9-CM	Diagnosis
813.33	Open fracture of shaft of radius with ulna	ICD-9-CM	Diagnosis
813.4	Closed fracture of lower end of radius and ulna	ICD-9-CM	Diagnosis
813.40	Unspecified closed fracture of lower end of forearm	ICD-9-CM	Diagnosis
813.41	Closed Colles' fracture	ICD-9-CM	Diagnosis
813.42	Other closed fractures of distal end of radius (alone)	ICD-9-CM	Diagnosis
813.43	Closed fracture of distal end of ulna (alone)	ICD-9-CM	Diagnosis
813.44	Closed fracture of lower end of radius with ulna	ICD-9-CM	Diagnosis
813.45	Torus fracture of radius (alone)	ICD-9-CM	Diagnosis
813.46	Torus fracture of ulna (alone)	ICD-9-CM	Diagnosis
813.47	Torus fracture of radius and ulna	ICD-9-CM	Diagnosis
813.5	Open fracture of lower end of radius and ulna	ICD-9-CM	Diagnosis
813.50	Unspecified open fracture of lower end of forearm	ICD-9-CM	Diagnosis
813.51	Open Colles' fracture	ICD-9-CM	Diagnosis
813.52	Other open fractures of distal end of radius (alone)	ICD-9-CM	Diagnosis
813.53	Open fracture of distal end of ulna (alone)	ICD-9-CM	Diagnosis
813.54	Open fracture of lower end of radius with ulna	ICD-9-CM	Diagnosis
813.8	Closed fracture of unspecified part of radius with ulna	ICD-9-CM	Diagnosis
813.80	Closed fracture of unspecified part of forearm	ICD-9-CM	Diagnosis
813.81	Closed fracture of unspecified part of radius (alone)	ICD-9-CM	Diagnosis
813.82	Closed fracture of unspecified part of ulna (alone)	ICD-9-CM	Diagnosis
813.83	Closed fracture of unspecified part of radius with ulna	ICD-9-CM	Diagnosis
813.9	Open fracture of unspecified part of radius with ulna	ICD-9-CM	Diagnosis
813.90	Open fracture of unspecified part of forearm	ICD-9-CM	Diagnosis
813.91	Open fracture of unspecified part of radius (alone)	ICD-9-CM	Diagnosis
813.92	Open fracture of unspecified part of ulna (alone)	ICD-9-CM	Diagnosis
813.93	Open fracture of unspecified part of radius with ulna	ICD-9-CM	Diagnosis
814	Fracture of carpal bone(s)	ICD-9-CM	Diagnosis
814.0	Closed fractures of carpal bones	ICD-9-CM	Diagnosis
814.00	Unspecified closed fracture of carpal bone	ICD-9-CM	Diagnosis
814.01	Closed fracture of navicular (scaphoid) bone of wrist	ICD-9-CM	Diagnosis
814.02	Closed fracture of lunate (semilunar) bone of wrist	ICD-9-CM	Diagnosis
814.03	Closed fracture of triquetral (cuneiform) bone of wrist	ICD-9-CM	Diagnosis
814.04	Closed fracture of pisiform bone of wrist	ICD-9-CM	Diagnosis
814.05	Closed fracture of trapezium bone (larger multangular) of wrist	ICD-9-CM	Diagnosis
814.06	Closed fracture of trapezoid bone (smaller multangular) of wrist	ICD-9-CM	Diagnosis
814.07	Closed fracture of capitate bone (os magnum) of wrist	ICD-9-CM	Diagnosis
814.08	Closed fracture of hamate (unciform) bone of wrist	ICD-9-CM	Diagnosis

cder_mpl2r_wp008 Page 166 of 223



Appendix F. List of International Classification of Diseases, Ninth Revision, Clinical Modification (ICD-9-CM), Current Procedural Terminology, Fourth Edition (CPT-4, Category I-III), and Healthcare Common Procedure Coding System (HCPCS) Diagnosis and Procedure Codes Used to Define Covariates and Subgroup Criteria in this Report

814.09 Closed fracture of other bone of wrist ICD-9-CM Diagnosis 814.11 Open fractures of carpal bones ICD-9-CM Diagnosis 814.11 Unspecified open fracture of carpal bone ICD-9-CM Diagnosis 814.12 Open fracture of navicular (scaphoid) bone of wrist ICD-9-CM Diagnosis 814.12 Open fracture of triquetral (cunelform) bone of wrist ICD-9-CM Diagnosis 814.13 Open fracture of triquetral (cunelform) bone of wrist ICD-9-CM Diagnosis 814.14 Open fracture of triquetral (cunelform) bone of wrist ICD-9-CM Diagnosis 814.15 Open fracture of trapezium bone (larger multangular) of wrist ICD-9-CM Diagnosis 814.16 Open fracture of trapeziud bone (smagnum) of wrist ICD-9-CM Diagnosis 814.19 Open fracture of other bone of wrist ICD-9-CM Diagnosis 814.19 Open fracture of other bone of wrist ICD-9-CM Diagnosis 815.5 Fracture of metacarpal bone(s) ICD-9-CM Diagnosis 815.0 Closed fracture of base of thumb (first) metacarpal bone(s) ICD-9-CM <td< th=""><th>Code</th><th>Description</th><th>Code Type</th><th>Code Category</th></td<>	Code	Description	Code Type	Code Category
814.10 Unspecified open fracture of carpal bone ICD-9-CM Diagnosis 814.11 Open fracture of luisucular (scaphoid) bone of wrist ICD-9-CM Diagnosis 814.13 Open fracture of luisucular (scaphoid) bone of wrist ICD-9-CM Diagnosis 814.14 Open fracture of pisiform bone of wrist ICD-9-CM Diagnosis 814.14 Open fracture of trapezium bone (larger multangular) of wrist ICD-9-CM Diagnosis 814.15 Open fracture of trapezium bone (lager multangular) of wrist ICD-9-CM Diagnosis 814.17 Open fracture of capitate bone (so magnum) of wrist ICD-9-CM Diagnosis 814.19 Open fracture of hamate (uncform) bone of wrist ICD-9-CM Diagnosis 815.0 Closed fracture of metacarpal bones ICD-9-CM Diagnosis 815.0 Closed fracture of metacarpal bone(s) ICD-9-CM Diagnosis 815.0 Closed fracture of base of thumb (first) metacarpal bone(s) ICD-9-CM Diagnosis 815.0 Closed fracture of base of thumb (first) metacarpal bone(s) ICD-9-CM Diagnosis 815.0 Closed fracture of base of other metacarpal	814.09	Closed fracture of other bone of wrist	ICD-9-CM	Diagnosis
814.11 Open fracture of lunate (semilunar) bone of wrist ICD-9-CM Diagnosis 814.12 Open fracture of lunate (semilunar) bone of wrist ICD-9-CM Diagnosis 814.13 Open fracture of triaquetal (cuneform) bone of wrist ICD-9-CM Diagnosis 814.14 Open fracture of triapezid bone (smaller multangular) of wrist ICD-9-CM Diagnosis 814.15 Open fracture of triapezid bone (smaller multangular) of wrist ICD-9-CM Diagnosis 814.17 Open fracture of capitate bone (smaller multangular) of wrist ICD-9-CM Diagnosis 814.18 Open fracture of hemate (unciform) bone of wrist ICD-9-CM Diagnosis 815.10 Open fracture of metacarpal bone(s) ICD-9-CM Diagnosis 815.01 Closed fracture of metacarpal bones ICD-9-CM Diagnosis 815.01 Closed fracture of base of thumb (first) metacarpal bone(s) ICD-9-CM Diagnosis 815.02 Closed fracture of base of thumb (first) metacarpal bone(s) ICD-9-CM Diagnosis 815.03 Closed fracture of metacarpal bone(s) ICD-9-CM Diagnosis 815.04 Closed fracture of meta	814.1	Open fractures of carpal bones	ICD-9-CM	Diagnosis
814.12 Open fracture of lunate (semilunar) bone of wrist ICD-9-CM Diagnosis 814.13 Open fracture of triquetral (cuneiform) bone of wrist ICD-9-CM Diagnosis 814.14 Open fracture of pisiform bone of wrist ICD-9-CM Diagnosis 814.15 Open fracture of trapezium bone (larger multangular) of wrist ICD-9-CM Diagnosis 814.16 Open fracture of capitate bone (so magnum) of wrist ICD-9-CM Diagnosis 814.17 Open fracture of hamate (unciform) bone of wrist ICD-9-CM Diagnosis 814.19 Open fracture of other bone of wrist ICD-9-CM Diagnosis 815.0 Closed fracture of metacarpal bone(s) ICD-9-CM Diagnosis 815.0 Closed fracture of metacarpal bone(s), site unspecified ICD-9-CM Diagnosis 815.01 Closed fracture of base of other metacarpal bone(s) ICD-9-CM Diagnosis 815.02 Closed fracture of base of other metacarpal bone(s) ICD-9-CM Diagnosis 815.02 Closed fracture of shaft of metacarpal bone(s) ICD-9-CM Diagnosis 815.02 Closed fracture of shaft of metacarpal bone(s)	814.10	Unspecified open fracture of carpal bone	ICD-9-CM	Diagnosis
814.13 Open fracture of triquetral (cuneiform) bone of wrist ICD-9-CM Diagnosis 814.14 Open fracture of pisiform bone of wrist ICD-9-CM Diagnosis 814.15 Open fracture of trapezium bone (arger multangular) of wrist ICD-9-CM Diagnosis 814.16 Open fracture of trapeziol bone (smaller multangular) of wrist ICD-9-CM Diagnosis 814.17 Open fracture of of apitate bone (smaller multangular) of wrist ICD-9-CM Diagnosis 814.19 Open fracture of other bone of wrist ICD-9-CM Diagnosis 815.0 Closed fracture of metacarpal bone(s) ICD-9-CM Diagnosis 815.0 Closed fracture of metacarpal bone(s), site unspecified ICD-9-CM Diagnosis 815.01 Closed fracture of base of thumb (first) metacarpal bone(s) ICD-9-CM Diagnosis 815.02 Closed fracture of shaft of metacarpal bone(s) ICD-9-CM Diagnosis 815.03 Closed fracture of metacarpal bone(s) ICD-9-CM Diagnosis 815.03 Closed fracture of metacarpal bone(s) ICD-9-CM Diagnosis 815.04 Closed fracture of metacarpal bone(s)	814.11	Open fracture of navicular (scaphoid) bone of wrist	ICD-9-CM	Diagnosis
814.14 Open fracture of pisiform bone of wrist ICD-9-CM Diagnosis 814.15 Open fracture of trapezidu bone (larger multangular) of wrist ICD-9-CM Diagnosis 814.16 Open fracture of trapezidu bone (smaller multangular) of wrist ICD-9-CM Diagnosis 814.17 Open fracture of capitate bone (os magnum) of wrist ICD-9-CM Diagnosis 814.18 Open fracture of barbate (unciform) bone of wrist ICD-9-CM Diagnosis 815.0 Open fracture of metacarpal bone(s) ICD-9-CM Diagnosis 815.0 Closed fracture of metacarpal bone(s) ICD-9-CM Diagnosis 815.00 Closed fracture of metacarpal bone(s) ICD-9-CM Diagnosis 815.01 Closed fracture of base of thumb (first) metacarpal bone(s) ICD-9-CM Diagnosis 815.02 Closed fracture of base of other metacarpal bone(s) ICD-9-CM Diagnosis 815.03 Closed fracture of metacarpal bone(s) ICD-9-CM Diagnosis 815.03 Closed fracture of metacarpal bone(s) ICD-9-CM Diagnosis 815.04 Closed fracture of metacarpal bone(s) ICD-9-CM <	814.12	Open fracture of lunate (semilunar) bone of wrist	ICD-9-CM	Diagnosis
814.15 Open fracture of trapezium bone (larger multangular) of wrist ICD-9-CM Diagnosis 814.16 Open fracture of trapezoid bone (smaller multangular) of wrist ICD-9-CM Diagnosis 814.17 Open fracture of capitate bone (so magnum) of wrist ICD-9-CM Diagnosis 814.18 Open fracture of hamate (unciform) bone of wrist ICD-9-CM Diagnosis 814.19 Open fracture of metacarpal bone(s) ICD-9-CM Diagnosis 815.0 Closed fracture of metacarpal bone(s) ICD-9-CM Diagnosis 815.01 Closed fracture of base of thumb (first) metacarpal bone(s) ICD-9-CM Diagnosis 815.02 Closed fracture of base of thumb (first) metacarpal bone(s) ICD-9-CM Diagnosis 815.02 Closed fracture of base of other metacarpal bone(s) ICD-9-CM Diagnosis 815.03 Closed fracture of metacarpal bone(s) ICD-9-CM Diagnosis 815.04 Closed fracture of metacarpal bone(s) ICD-9-CM Diagnosis 815.01 Open fracture of metacarpal bone(s) ICD-9-CM Diagnosis 815.1 Open fracture of metacarpal bone(s) ICD-9-CM	814.13	Open fracture of triquetral (cuneiform) bone of wrist	ICD-9-CM	Diagnosis
814.16 Open fracture of trapezoid bone (smaller multangular) of wrist ICD-9-CM Diagnosis 814.17 Open fracture of capitate bone (os magnum) of wrist ICD-9-CM Diagnosis 814.18 Open fracture of themate (unciform) bone of wrist ICD-9-CM Diagnosis 814.19 Open fracture of other bone of wrist ICD-9-CM Diagnosis 815.0 Closed fracture of metacarpal bone(s) ICD-9-CM Diagnosis 815.00 Closed fracture of metacarpal bone(s), site unspecified ICD-9-CM Diagnosis 815.01 Closed fracture of base of thumb (first) metacarpal bone(s) ICD-9-CM Diagnosis 815.02 Closed fracture of shaft of metacarpal bone(s) ICD-9-CM Diagnosis 815.03 Closed fracture of shaft of metacarpal bone(s) ICD-9-CM Diagnosis 815.03 Closed fracture of shaft of metacarpal bone(s) ICD-9-CM Diagnosis 815.04 Closed fracture of metacarpal bone(s) ICD-9-CM Diagnosis 815.05 Closed fracture of metacarpal bone(s) ICD-9-CM Diagnosis 815.10 Open fracture of metacarpal bone(s) ICD-9-CM	814.14	Open fracture of pisiform bone of wrist	ICD-9-CM	Diagnosis
814.17 Open fracture of capitate bone (os magnum) of wrist ICD-9-CM Diagnosis 814.18 Open fracture of hamate (unciform) bone of wrist ICD-9-CM Diagnosis 814.19 Open fracture of other bone of wrist ICD-9-CM Diagnosis 815 Fracture of metacarpal bone(s) ICD-9-CM Diagnosis 815.00 Closed fracture of metacarpal bone(s), site unspecified ICD-9-CM Diagnosis 815.01 Closed fracture of base of thumb (first) metacarpal bone(s) ICD-9-CM Diagnosis 815.02 Closed fracture of base of other metacarpal bone(s) ICD-9-CM Diagnosis 815.03 Closed fracture of nextore of metacarpal bone(s) ICD-9-CM Diagnosis 815.04 Closed fracture of metacarpal bone(s) ICD-9-CM Diagnosis 815.09 Closed fracture of metacarpal bone(s) ICD-9-CM Diagnosis 815.10 Open fracture of metacarpal bone(s) ICD-9-CM Diagnosis 815.10 Open fracture of metacarpal bone(s) ICD-9-CM Diagnosis 815.11 Open fracture of metacarpal bone(s) ICD-9-CM Diagnosis	814.15	Open fracture of trapezium bone (larger multangular) of wrist	ICD-9-CM	Diagnosis
814.18 Open fracture of hamate (unciform) bone of wrist ICD-9-CM Diagnosis 814.19 Open fracture of other bone of wrist ICD-9-CM Diagnosis 815 Fracture of metacarpal bone(s) ICD-9-CM Diagnosis 815.0 Closed fracture of metacarpal bone(s), site unspecified ICD-9-CM Diagnosis 815.01 Closed fracture of base of thumb (first) metacarpal bone(s) ICD-9-CM Diagnosis 815.02 Closed fracture of base of other metacarpal bone(s) ICD-9-CM Diagnosis 815.03 Closed fracture of shaft of metacarpal bone(s) ICD-9-CM Diagnosis 815.04 Closed fracture of meta of metacarpal bone(s) ICD-9-CM Diagnosis 815.09 Closed fracture of metacarpal bone(s) ICD-9-CM Diagnosis 815.10 Open fracture of metacarpal bone(s), site unspecified ICD-9-CM Diagnosis 815.11 Open fracture of base of thumb (first) metacarpal bone(s) ICD-9-CM Diagnosis 815.12 Open fracture of base of other metacarpal bone(s) ICD-9-CM Diagnosis 815.14 Open fracture of base of them metacarpal bone(s) ICD-9-CM Diagnosis 815.19 Open	814.16	Open fracture of trapezoid bone (smaller multangular) of wrist	ICD-9-CM	Diagnosis
814.19 Open fracture of other bone of wrist ICD-9-CM Diagnosis 815 Fracture of metacarpal bone(s) ICD-9-CM Diagnosis 815.00 Closed fracture of metacarpal bone(s), site unspecified ICD-9-CM Diagnosis 815.01 Closed fracture of base of thumb (first) metacarpal bone(s) ICD-9-CM Diagnosis 815.02 Closed fracture of shaft of metacarpal bone(s) ICD-9-CM Diagnosis 815.03 Closed fracture of shaft of metacarpal bone(s) ICD-9-CM Diagnosis 815.04 Closed fracture of nects of metacarpal bone(s) ICD-9-CM Diagnosis 815.09 Closed fracture of metacarpal bone(s) ICD-9-CM Diagnosis 815.10 Open fracture of metacarpal bone(s) ICD-9-CM Diagnosis 815.11 Open fracture of metacarpal bone(s), site unspecified ICD-9-CM Diagnosis 815.12 Open fracture of base of thumb (first) metacarpal bone(s) ICD-9-CM Diagnosis 815.13 Open fracture of base of other metacarpal bone(s) ICD-9-CM Diagnosis 815.14 Open fracture of shaft of metacarpal bone(s) ICD-9-CM Diagnosis 815.15 Open fracture of moltiple sites of metacarpal bone(s) ICD-9-CM Diagnosis 815.14 Open fracture of shaft of metacarpal bone(s)	814.17	Open fracture of capitate bone (os magnum) of wrist	ICD-9-CM	Diagnosis
815 Fracture of metacarpal bone(s) ICD-9-CM Diagnosis 815.0 Closed fracture of metacarpal bones ICD-9-CM Diagnosis 815.00 Closed fracture of metacarpal bone(s), site unspecified ICD-9-CM Diagnosis 815.01 Closed fracture of base of thumb (first) metacarpal bone(s) ICD-9-CM Diagnosis 815.02 Closed fracture of base of other metacarpal bone(s) ICD-9-CM Diagnosis 815.03 Closed fracture of neck of metacarpal bone(s) ICD-9-CM Diagnosis 815.04 Closed fracture of metk of metacarpal bone(s) ICD-9-CM Diagnosis 815.10 Open fracture of metacarpal bones ICD-9-CM Diagnosis 815.11 Open fracture of metacarpal bone(s), site unspecified ICD-9-CM Diagnosis 815.12 Open fracture of base of other metacarpal bone(s) ICD-9-CM Diagnosis 815.13 Open fracture of base of other metacarpal bone(s) ICD-9-CM Diagnosis 815.14 Open fracture of shaft of metacarpal bone(s) ICD-9-CM Diagnosis 815.19 Open fracture of multiple sites of metacarpal bone(s) ICD-9-CM	814.18	Open fracture of hamate (unciform) bone of wrist	ICD-9-CM	Diagnosis
815.0 Closed fracture of metacarpal bones ICD-9-CM Diagnosis 815.00 Closed fracture of metacarpal bone(s), site unspecified ICD-9-CM Diagnosis 815.01 Closed fracture of base of thumb (first) metacarpal bone(s) ICD-9-CM Diagnosis 815.02 Closed fracture of shaft of metacarpal bone(s) ICD-9-CM Diagnosis 815.03 Closed fracture of neck of metacarpal bone(s) ICD-9-CM Diagnosis 815.04 Closed fracture of multiple sites of metacarpus ICD-9-CM Diagnosis 815.09 Closed fracture of multiple sites of metacarpus ICD-9-CM Diagnosis 815.1 Open fracture of metacarpal bone(s), site unspecified ICD-9-CM Diagnosis 815.10 Open fracture of base of thumb (first) metacarpal bone(s) ICD-9-CM Diagnosis 815.12 Open fracture of base of other metacarpal bone(s) ICD-9-CM Diagnosis 815.13 Open fracture of shaft of metacarpal bone(s) ICD-9-CM Diagnosis 815.14 Open fracture of shaft of metacarpal bone(s) ICD-9-CM Diagnosis 815.19 Open fracture of neck of metacarpal bone(s) ICD-9-CM Diagnosis 815.19	814.19	Open fracture of other bone of wrist	ICD-9-CM	Diagnosis
815.00 Closed fracture of metacarpal bone(s), site unspecified ICD-9-CM Diagnosis 815.01 Closed fracture of base of thumb (first) metacarpal bone(s) ICD-9-CM Diagnosis 815.02 Closed fracture of shaft of metacarpal bone(s) ICD-9-CM Diagnosis 815.03 Closed fracture of neck of metacarpal bone(s) ICD-9-CM Diagnosis 815.04 Closed fracture of neck of metacarpal bone(s) ICD-9-CM Diagnosis 815.09 Closed fracture of metacarpal bones ICD-9-CM Diagnosis 815.10 Open fracture of metacarpal bone(s), site unspecified ICD-9-CM Diagnosis 815.11 Open fracture of base of other metacarpal bone(s) ICD-9-CM Diagnosis 815.12 Open fracture of base of other metacarpal bone(s) ICD-9-CM Diagnosis 815.13 Open fracture of shaft of metacarpal bone(s) ICD-9-CM Diagnosis 815.14 Open fracture of neck of metacarpal bone(s) ICD-9-CM Diagnosis 815.15 Open fracture of shaft of metacarpal bone(s) ICD-9-CM Diagnosis 815.19 Open fracture of multiple sites of metacarpus ICD-9-CM Diagnosis 818.1 III-	815	Fracture of metacarpal bone(s)	ICD-9-CM	Diagnosis
815.01 Closed fracture of base of thumb (first) metacarpal bone(s) ICD-9-CM Diagnosis 815.02 Closed fracture of base of other metacarpal bone(s) ICD-9-CM Diagnosis 815.03 Closed fracture of shaft of metacarpal bone(s) ICD-9-CM Diagnosis 815.04 Closed fracture of meck of metacarpal bone(s) ICD-9-CM Diagnosis 815.09 Closed fracture of metacarpal bones ICD-9-CM Diagnosis 815.10 Open fracture of metacarpal bone(s), site unspecified ICD-9-CM Diagnosis 815.11 Open fracture of base of thumb (first) metacarpal bone(s) ICD-9-CM Diagnosis 815.12 Open fracture of base of thumb (first) metacarpal bone(s) ICD-9-CM Diagnosis 815.12 Open fracture of base of them teacarpal bone(s) ICD-9-CM Diagnosis 815.13 Open fracture of shaft of metacarpal bone(s) ICD-9-CM Diagnosis 815.14 Open fracture of multiple sites of metacarpus ICD-9-CM Diagnosis 815.19 Open fracture of multiple sites of metacarpus ICD-9-CM Diagnosis 818.0 III-defined closed fractures of upper limb ICD-9-CM Diagnosis 818.1	815.0	Closed fracture of metacarpal bones	ICD-9-CM	Diagnosis
815.02Closed fracture of base of other metacarpal bone(s)ICD-9-CMDiagnosis815.03Closed fracture of shaft of metacarpal bone(s)ICD-9-CMDiagnosis815.04Closed fracture of neck of metacarpal bone(s)ICD-9-CMDiagnosis815.09Closed fracture of multiple sites of metacarpusICD-9-CMDiagnosis815.10Open fracture of metacarpal bonesICD-9-CMDiagnosis815.11Open fracture of base of thumb (first) metacarpal bone(s)ICD-9-CMDiagnosis815.12Open fracture of base of other metacarpal bone(s)ICD-9-CMDiagnosis815.13Open fracture of shaft of metacarpal bone(s)ICD-9-CMDiagnosis815.14Open fracture of neck of metacarpal bone(s)ICD-9-CMDiagnosis815.15Open fracture of multiple sites of metacarpal bone(s)ICD-9-CMDiagnosis815.14Open fracture of multiple sites of metacarpusICD-9-CMDiagnosis818.11Ill-defined fractures of upper limbICD-9-CMDiagnosis818.0Ill-defined closed fractures of upper limbICD-9-CMDiagnosis819.1Multiple closed fractures of upper limbs, and upper limb with rib(s) and sternumICD-9-CMDiagnosis819.0Multiple closed fractures involving both upper limbs, and upper limb with rib(s) and sternumICD-9-CMDiagnosis820.0Closed fracture of neck of femurICD-9-CMDiagnosis820.0Closed fracture of epiphysis (separation) (upper) of neck of femurICD-9-CMDiagnosis820.01Clos	815.00	Closed fracture of metacarpal bone(s), site unspecified	ICD-9-CM	Diagnosis
815.03Closed fracture of shaft of metacarpal bone(s)ICD-9-CMDiagnosis815.04Closed fracture of neck of metacarpal bone(s)ICD-9-CMDiagnosis815.09Closed fracture of multiple sites of metacarpusICD-9-CMDiagnosis815.1Open fracture of metacarpal bonesICD-9-CMDiagnosis815.10Open fracture of metacarpal bone(s), site unspecifiedICD-9-CMDiagnosis815.11Open fracture of base of thumb (first) metacarpal bone(s)ICD-9-CMDiagnosis815.12Open fracture of base of other metacarpal bone(s)ICD-9-CMDiagnosis815.13Open fracture of neck of metacarpal bone(s)ICD-9-CMDiagnosis815.14Open fracture of neck of metacarpal bone(s)ICD-9-CMDiagnosis815.19Open fracture of multiple sites of metacarpusICD-9-CMDiagnosis818.1Ill-defined fractures of upper limbICD-9-CMDiagnosis818.0Ill-defined closed fractures of upper limbICD-9-CMDiagnosis818.1Ill-defined open fractures of upper limbs, and upper limb with rib(s) and sternumICD-9-CMDiagnosis819.0Multiple closed fractures involving both upper limbs, and upper limb with rib(s) and sternumICD-9-CMDiagnosis820.0Closed transcervical fractureICD-9-CMDiagnosis820.0Closed fracture of unspecified intracapsular section of neck of femurICD-9-CMDiagnosis820.01Closed fracture of base of neck of femurICD-9-CMDiagnosis820.02Closed fracture o	815.01	Closed fracture of base of thumb (first) metacarpal bone(s)	ICD-9-CM	Diagnosis
815.04Closed fracture of neck of metacarpal bone(s)ICD-9-CMDiagnosis815.09Closed fracture of multiple sites of metacarpusICD-9-CMDiagnosis815.1Open fracture of metacarpal bonesICD-9-CMDiagnosis815.10Open fracture of metacarpal bone(s), site unspecifiedICD-9-CMDiagnosis815.11Open fracture of base of thumb (first) metacarpal bone(s)ICD-9-CMDiagnosis815.12Open fracture of base of other metacarpal bone(s)ICD-9-CMDiagnosis815.13Open fracture of shaft of metacarpal bone(s)ICD-9-CMDiagnosis815.14Open fracture of neck of metacarpal bone(s)ICD-9-CMDiagnosis815.19Open fracture of multiple sites of metacarpusICD-9-CMDiagnosis818.0Ill-defined fractures of upper limbICD-9-CMDiagnosis818.1Ill-defined open fractures of upper limbICD-9-CMDiagnosis819.1Multiple fractures involving both upper limbs, and upper limb with rib(s) and sternumICD-9-CMDiagnosis819.1Multiple closed fractures involving both upper limbs, and upper limb with rib(s) and sternumICD-9-CMDiagnosis820.1Fracture of neck of femurICD-9-CMDiagnosis820.0Closed transcervical fractureICD-9-CMDiagnosis820.00Closed fracture of unspecified intracapsular section of neck of femurICD-9-CMDiagnosis820.01Closed fracture of epiphysis (separation) (upper) of neck of femurICD-9-CMDiagnosis820.02Closed fr	815.02	Closed fracture of base of other metacarpal bone(s)	ICD-9-CM	Diagnosis
815.09Closed fracture of multiple sites of metacarpusICD-9-CMDiagnosis815.1Open fracture of metacarpal bonesICD-9-CMDiagnosis815.10Open fracture of metacarpal bone(s), site unspecifiedICD-9-CMDiagnosis815.11Open fracture of base of thumb (first) metacarpal bone(s)ICD-9-CMDiagnosis815.12Open fracture of base of other metacarpal bone(s)ICD-9-CMDiagnosis815.13Open fracture of neck of metacarpal bone(s)ICD-9-CMDiagnosis815.14Open fracture of neck of metacarpal bone(s)ICD-9-CMDiagnosis815.19Open fracture of multiple sites of metacarpusICD-9-CMDiagnosis818.0Ill-defined fractures of upper limbICD-9-CMDiagnosis818.1Ill-defined open fractures of upper limbICD-9-CMDiagnosis819.1Multiple fractures involving both upper limbs, and upper limb with rib(s) and sternumICD-9-CMDiagnosis819.2Multiple closed fractures involving both upper limbs, and upper limb with rib(s) and sternumICD-9-CMDiagnosis820.1Fracture of neck of femurICD-9-CMDiagnosis820.0Closed fracture of upper limbICD-9-CMDiagnosis820.0Closed fracture of upper limb specified intracapsular section of neck of femurICD-9-CMDiagnosis820.00Closed fracture of epiphysis (separation) (upper) of neck of femurICD-9-CMDiagnosis820.01Closed fracture of midcervical section of femurICD-9-CMDiagnosis820.02	815.03	Closed fracture of shaft of metacarpal bone(s)	ICD-9-CM	Diagnosis
815.1Open fracture of metacarpal bonesICD-9-CMDiagnosis815.10Open fracture of metacarpal bone(s), site unspecifiedICD-9-CMDiagnosis815.11Open fracture of base of thumb (first) metacarpal bone(s)ICD-9-CMDiagnosis815.12Open fracture of base of other metacarpal bone(s)ICD-9-CMDiagnosis815.13Open fracture of shaft of metacarpal bone(s)ICD-9-CMDiagnosis815.14Open fracture of neck of metacarpal bone(s)ICD-9-CMDiagnosis815.19Open fracture of multiple sites of metacarpusICD-9-CMDiagnosis818.0Ill-defined fractures of upper limbICD-9-CMDiagnosis818.1Ill-defined closed fractures of upper limbICD-9-CMDiagnosis819.1Multiple fractures involving both upper limbs, and upper limb with rib(s) and sternumICD-9-CMDiagnosis819.1Multiple open fractures involving both upper limbs, and upper limb with rib(s) and sternumICD-9-CMDiagnosis820Fracture of neck of femurICD-9-CMDiagnosis820.0Closed transcervical fractureICD-9-CMDiagnosis820.0Closed fracture of unspecified intracapsular section of neck of femurICD-9-CMDiagnosis820.01Closed fracture of epiphysis (separation) (upper) of neck of femurICD-9-CMDiagnosis820.02Closed fracture of midcervical section of femurICD-9-CMDiagnosis820.03Closed fracture of base of neck of femurICD-9-CMDiagnosis820.04Other closed tran	815.04	Closed fracture of neck of metacarpal bone(s)	ICD-9-CM	Diagnosis
815.10Open fracture of metacarpal bone(s), site unspecifiedICD-9-CMDiagnosis815.11Open fracture of base of thumb (first) metacarpal bone(s)ICD-9-CMDiagnosis815.12Open fracture of base of other metacarpal bone(s)ICD-9-CMDiagnosis815.13Open fracture of shaft of metacarpal bone(s)ICD-9-CMDiagnosis815.14Open fracture of neck of metacarpal bone(s)ICD-9-CMDiagnosis815.19Open fracture of multiple sites of metacarpusICD-9-CMDiagnosis818Ill-defined fractures of upper limbICD-9-CMDiagnosis818.0Ill-defined open fractures of upper limbICD-9-CMDiagnosis819.1Multiple fractures involving both upper limbs, and upper limb with rib(s) and sternumICD-9-CMDiagnosis819.0Multiple closed fractures involving both upper limbs, and upper limb with rib(s) and sternumICD-9-CMDiagnosis820Fracture of neck of femurICD-9-CMDiagnosis820.0Closed transcervical fractureICD-9-CMDiagnosis820.00Closed fracture of unspecified intracapsular section of neck of femurICD-9-CMDiagnosis820.01Closed fracture of epiphysis (separation) (upper) of neck of femurICD-9-CMDiagnosis820.02Closed fracture of midcervical section of femurICD-9-CMDiagnosis820.03Closed fracture of midcervical section of femurICD-9-CMDiagnosis820.03Closed fracture of base of neck of femurICD-9-CMDiagnosis820.04Oth	815.09	Closed fracture of multiple sites of metacarpus	ICD-9-CM	Diagnosis
815.11Open fracture of base of thumb (first) metacarpal bone(s)ICD-9-CMDiagnosis815.12Open fracture of base of other metacarpal bone(s)ICD-9-CMDiagnosis815.13Open fracture of shaft of metacarpal bone(s)ICD-9-CMDiagnosis815.14Open fracture of neck of metacarpal bone(s)ICD-9-CMDiagnosis815.19Open fracture of multiple sites of metacarpusICD-9-CMDiagnosis818.0Ill-defined fractures of upper limbICD-9-CMDiagnosis818.1Ill-defined open fractures of upper limbICD-9-CMDiagnosis819.1Multiple fractures involving both upper limbs, and upper limb with rib(s) and sternumICD-9-CMDiagnosis819.0Multiple closed fractures involving both upper limbs, and upper limb with rib(s) and sternumICD-9-CMDiagnosis819.1Multiple open fractures involving both upper limbs, and upper limb with rib(s) and sternumICD-9-CMDiagnosis820Fracture of neck of femurICD-9-CMDiagnosis820.0Closed fracture of neck of femurICD-9-CMDiagnosis820.00Closed fracture of unspecified intracapsular section of neck of femurICD-9-CMDiagnosis820.01Closed fracture of epiphysis (separation) (upper) of neck of femurICD-9-CMDiagnosis820.02Closed fracture of midcervical section of femurICD-9-CMDiagnosis820.03Closed fracture of base of neck of femurICD-9-CMDiagnosis820.09Other closed transcervical fracture of femurICD-9-CMDiagnos	815.1	Open fracture of metacarpal bones	ICD-9-CM	Diagnosis
815.12Open fracture of base of other metacarpal bone(s)ICD-9-CMDiagnosis815.13Open fracture of shaft of metacarpal bone(s)ICD-9-CMDiagnosis815.14Open fracture of neck of metacarpal bone(s)ICD-9-CMDiagnosis815.19Open fracture of multiple sites of metacarpusICD-9-CMDiagnosis818Ill-defined fractures of upper limbICD-9-CMDiagnosis818.0Ill-defined closed fractures of upper limbICD-9-CMDiagnosis818.1Ill-defined open fractures of upper limbICD-9-CMDiagnosis819Multiple fractures involving both upper limbs, and upper limb with rib(s) and sternumICD-9-CMDiagnosis819.0Multiple closed fractures involving both upper limbs, and upper limb with rib(s) and sternumICD-9-CMDiagnosis819.1Multiple open fractures involving both upper limbs, and upper limb with rib(s) and sternumICD-9-CMDiagnosis820Fracture of neck of femurICD-9-CMDiagnosis820.0Closed transcervical fractureICD-9-CMDiagnosis820.0Closed fracture of unspecified intracapsular section of neck of femurICD-9-CMDiagnosis820.01Closed fracture of epiphysis (separation) (upper) of neck of femurICD-9-CMDiagnosis820.02Closed fracture of midcervical section of femurICD-9-CMDiagnosis820.03Closed fracture of base of neck of femurICD-9-CMDiagnosis820.01Open transcervical fracture of femurICD-9-CMDiagnosis	815.10	Open fracture of metacarpal bone(s), site unspecified	ICD-9-CM	Diagnosis
815.13Open fracture of shaft of metacarpal bone(s)ICD-9-CMDiagnosis815.14Open fracture of neck of metacarpal bone(s)ICD-9-CMDiagnosis815.19Open fracture of multiple sites of metacarpusICD-9-CMDiagnosis818Ill-defined fractures of upper limbICD-9-CMDiagnosis818.0Ill-defined closed fractures of upper limbICD-9-CMDiagnosis818.1Ill-defined open fractures of upper limbICD-9-CMDiagnosis819Multiple fractures involving both upper limbs, and upper limb with rib(s) and sternumICD-9-CMDiagnosis819.0Multiple closed fractures involving both upper limbs, and upper limb with rib(s) and sternumICD-9-CMDiagnosis819.1Multiple open fractures involving both upper limbs, and upper limb with rib(s) and sternumICD-9-CMDiagnosis820Fracture of neck of femurICD-9-CMDiagnosis820.0Closed transcervical fractureICD-9-CMDiagnosis820.00Closed fracture of unspecified intracapsular section of neck of femurICD-9-CMDiagnosis820.01Closed fracture of epiphysis (separation) (upper) of neck of femurICD-9-CMDiagnosis820.02Closed fracture of midcervical section of femurICD-9-CMDiagnosis820.03Closed fracture of base of neck of femurICD-9-CMDiagnosis820.1Open transcervical fractureICD-9-CMDiagnosis	815.11	Open fracture of base of thumb (first) metacarpal bone(s)	ICD-9-CM	Diagnosis
815.14Open fracture of neck of metacarpal bone(s)ICD-9-CMDiagnosis815.19Open fracture of multiple sites of metacarpusICD-9-CMDiagnosis818III-defined fractures of upper limbICD-9-CMDiagnosis818.0IIII-defined closed fractures of upper limbICD-9-CMDiagnosis818.1IIII-defined open fractures of upper limbICD-9-CMDiagnosis819Multiple fractures involving both upper limbs, and upper limb with rib(s) and sternumICD-9-CMDiagnosis819.0Multiple closed fractures involving both upper limbs, and upper limb with rib(s) and sternumICD-9-CMDiagnosis820.1Fracture of neck of femurICD-9-CMDiagnosis820.0Closed transcervical fractureICD-9-CMDiagnosis820.0Closed fracture of unspecified intracapsular section of neck of femurICD-9-CMDiagnosis820.01Closed fracture of epiphysis (separation) (upper) of neck of femurICD-9-CMDiagnosis820.02Closed fracture of midcervical section of femurICD-9-CMDiagnosis820.03Closed fracture of base of neck of femurICD-9-CMDiagnosis820.09Other closed transcervical fracture of femurICD-9-CMDiagnosis820.1Open transcervical fractureICD-9-CMDiagnosis	815.12	Open fracture of base of other metacarpal bone(s)	ICD-9-CM	Diagnosis
815.19Open fracture of multiple sites of metacarpusICD-9-CMDiagnosis818Ill-defined fractures of upper limbICD-9-CMDiagnosis818.0Ill-defined closed fractures of upper limbICD-9-CMDiagnosis818.1Ill-defined open fractures of upper limbICD-9-CMDiagnosis819Multiple fractures involving both upper limbs, and upper limb with rib(s) and sternumICD-9-CMDiagnosis819.0Multiple closed fractures involving both upper limbs, and upper limb with rib(s) and sternumICD-9-CMDiagnosis819.1Multiple open fractures involving both upper limbs, and upper limb with rib(s) and sternumICD-9-CMDiagnosis820Fracture of neck of femurICD-9-CMDiagnosis820.0Closed transcervical fractureICD-9-CMDiagnosis820.00Closed fracture of unspecified intracapsular section of neck of femurICD-9-CMDiagnosis820.01Closed fracture of epiphysis (separation) (upper) of neck of femurICD-9-CMDiagnosis820.02Closed fracture of midcervical section of femurICD-9-CMDiagnosis820.03Closed fracture of base of neck of femurICD-9-CMDiagnosis820.09Other closed transcervical fracture of femurICD-9-CMDiagnosis820.1Open transcervical fractureICD-9-CMDiagnosis	815.13	Open fracture of shaft of metacarpal bone(s)	ICD-9-CM	Diagnosis
818Ill-defined fractures of upper limbICD-9-CMDiagnosis818.0Ill-defined closed fractures of upper limbICD-9-CMDiagnosis818.1Ill-defined open fractures of upper limbICD-9-CMDiagnosis819Multiple fractures involving both upper limbs, and upper limb with rib(s) and sternumICD-9-CMDiagnosis819.0Multiple closed fractures involving both upper limbs, and upper limb with rib(s) and sternumICD-9-CMDiagnosis819.1Multiple open fractures involving both upper limbs, and upper limb with rib(s) and sternumICD-9-CMDiagnosis820Fracture of neck of femurICD-9-CMDiagnosis820.0Closed transcervical fractureICD-9-CMDiagnosis820.00Closed fracture of unspecified intracapsular section of neck of femurICD-9-CMDiagnosis820.01Closed fracture of epiphysis (separation) (upper) of neck of femurICD-9-CMDiagnosis820.02Closed fracture of midcervical section of femurICD-9-CMDiagnosis820.03Closed fracture of base of neck of femurICD-9-CMDiagnosis820.09Other closed transcervical fracture of femurICD-9-CMDiagnosis820.1Open transcervical fractureICD-9-CMDiagnosis	815.14	Open fracture of neck of metacarpal bone(s)	ICD-9-CM	Diagnosis
818.0Ill-defined closed fractures of upper limbICD-9-CMDiagnosis818.1Ill-defined open fractures of upper limbICD-9-CMDiagnosis819Multiple fractures involving both upper limbs, and upper limb with rib(s) and sternumICD-9-CMDiagnosis819.0Multiple closed fractures involving both upper limbs, and upper limb with rib(s) and sternumICD-9-CMDiagnosis819.1Multiple open fractures involving both upper limbs, and upper limb with rib(s) and sternumICD-9-CMDiagnosis820Fracture of neck of femurICD-9-CMDiagnosis820.0Closed transcervical fractureICD-9-CMDiagnosis820.00Closed fracture of unspecified intracapsular section of neck of femurICD-9-CMDiagnosis820.01Closed fracture of epiphysis (separation) (upper) of neck of femurICD-9-CMDiagnosis820.02Closed fracture of midcervical section of femurICD-9-CMDiagnosis820.03Closed fracture of base of neck of femurICD-9-CMDiagnosis820.09Other closed transcervical fracture of femurICD-9-CMDiagnosis820.1Open transcervical fractureICD-9-CMDiagnosis	815.19	Open fracture of multiple sites of metacarpus	ICD-9-CM	Diagnosis
818.1Ill-defined open fractures of upper limbICD-9-CMDiagnosis819Multiple fractures involving both upper limbs, and upper limb with rib(s) and sternumICD-9-CMDiagnosis819.0Multiple closed fractures involving both upper limbs, and upper limb with rib(s) and sternumICD-9-CMDiagnosis819.1Multiple open fractures involving both upper limbs, and upper limb with rib(s) and sternumICD-9-CMDiagnosis820Fracture of neck of femurICD-9-CMDiagnosis820.0Closed transcervical fractureICD-9-CMDiagnosis820.00Closed fracture of unspecified intracapsular section of neck of femurICD-9-CMDiagnosis820.01Closed fracture of epiphysis (separation) (upper) of neck of femurICD-9-CMDiagnosis820.02Closed fracture of midcervical section of femurICD-9-CMDiagnosis820.03Closed fracture of base of neck of femurICD-9-CMDiagnosis820.09Other closed transcervical fracture of femurICD-9-CMDiagnosis820.1Open transcervical fractureICD-9-CMDiagnosis	818	III-defined fractures of upper limb	ICD-9-CM	Diagnosis
Multiple fractures involving both upper limbs, and upper limb with rib(s) and sternum Multiple closed fractures involving both upper limbs, and upper limb with rib(s) ICD-9-CM Diagnosis and sternum Multiple open fractures involving both upper limbs, and upper limb with rib(s) ICD-9-CM Diagnosis and sternum Practure of neck of femur ICD-9-CM Diagnosis	818.0	Ill-defined closed fractures of upper limb	ICD-9-CM	Diagnosis
Sternum Multiple closed fractures involving both upper limbs, and upper limb with rib(s) ICD-9-CM Diagnosis and sternum Multiple open fractures involving both upper limbs, and upper limb with rib(s) ICD-9-CM Diagnosis and sternum Practure of neck of femur ICD-9-CM Diagnosis I	818.1	III-defined open fractures of upper limb	ICD-9-CM	Diagnosis
and sternum Multiple open fractures involving both upper limbs, and upper limb with rib(s) and sternum Practure of neck of femur Closed transcervical fracture Closed fracture of unspecified intracapsular section of neck of femur Closed fracture of epiphysis (separation) (upper) of neck of femur Closed fracture of midcervical section of femur Closed fracture of midcervical section of femur Closed fracture of midcervical section of femur Closed fracture of base of neck of femur	819		ICD-9-CM	Diagnosis
and sternum 820 Fracture of neck of femur 820.0 Closed transcervical fracture 820.0 Closed fracture of unspecified intracapsular section of neck of femur 820.01 Closed fracture of epiphysis (separation) (upper) of neck of femur 820.02 Closed fracture of midcervical section of femur 820.03 Closed fracture of base of neck of femur 820.09 Other closed transcervical fracture of femur 820.1 Open transcervical fracture 820.1 Open transcervical fracture 820.2 ICD-9-CM 820.3 Diagnosis 820.9 Diagnosis 820.9 Other closed transcervical fracture of femur 820.1 Open transcervical fracture	819.0	- 11	ICD-9-CM	Diagnosis
820.0 Closed transcervical fracture ICD-9-CM Diagnosis 820.00 Closed fracture of unspecified intracapsular section of neck of femur ICD-9-CM Diagnosis 820.01 Closed fracture of epiphysis (separation) (upper) of neck of femur ICD-9-CM Diagnosis 820.02 Closed fracture of midcervical section of femur ICD-9-CM Diagnosis 820.03 Closed fracture of base of neck of femur ICD-9-CM Diagnosis 820.09 Other closed transcervical fracture of femur ICD-9-CM Diagnosis 820.1 Open transcervical fracture	819.1		ICD-9-CM	Diagnosis
820.0 Closed transcervical fracture ICD-9-CM Diagnosis 820.00 Closed fracture of unspecified intracapsular section of neck of femur ICD-9-CM Diagnosis 820.01 Closed fracture of epiphysis (separation) (upper) of neck of femur ICD-9-CM Diagnosis 820.02 Closed fracture of midcervical section of femur ICD-9-CM Diagnosis 820.03 Closed fracture of base of neck of femur ICD-9-CM Diagnosis 820.09 Other closed transcervical fracture of femur ICD-9-CM Diagnosis 820.1 Open transcervical fracture	820	Fracture of neck of femur	ICD-9-CM	Diagnosis
820.00Closed fracture of unspecified intracapsular section of neck of femurICD-9-CMDiagnosis820.01Closed fracture of epiphysis (separation) (upper) of neck of femurICD-9-CMDiagnosis820.02Closed fracture of midcervical section of femurICD-9-CMDiagnosis820.03Closed fracture of base of neck of femurICD-9-CMDiagnosis820.09Other closed transcervical fracture of femurICD-9-CMDiagnosis820.1Open transcervical fractureICD-9-CMDiagnosis				=
820.01Closed fracture of epiphysis (separation) (upper) of neck of femurICD-9-CMDiagnosis820.02Closed fracture of midcervical section of femurICD-9-CMDiagnosis820.03Closed fracture of base of neck of femurICD-9-CMDiagnosis820.09Other closed transcervical fracture of femurICD-9-CMDiagnosis820.1Open transcervical fractureICD-9-CMDiagnosis		Closed fracture of unspecified intracapsular section of neck of femur		=
820.02Closed fracture of midcervical section of femurICD-9-CMDiagnosis820.03Closed fracture of base of neck of femurICD-9-CMDiagnosis820.09Other closed transcervical fracture of femurICD-9-CMDiagnosis820.1Open transcervical fractureICD-9-CMDiagnosis		·		=
820.03Closed fracture of base of neck of femurICD-9-CMDiagnosis820.09Other closed transcervical fracture of femurICD-9-CMDiagnosis820.1Open transcervical fractureICD-9-CMDiagnosis				•
820.09 Other closed transcervical fracture of femur ICD-9-CM Diagnosis 820.1 Open transcervical fracture ICD-9-CM Diagnosis				=
820.1 Open transcervical fracture ICD-9-CM Diagnosis				=
·				
		Open fracture of unspecified intracapsular section of neck of femur		Diagnosis

cder_mpl2r_wp008 Page 167 of 223



Code	Description	Code Type	Code Category
820.11	Open fracture of epiphysis (separation) (upper) of neck of femur	ICD-9-CM	Diagnosis
820.12	Open fracture of midcervical section of femur	ICD-9-CM	Diagnosis
820.13	Open fracture of base of neck of femur	ICD-9-CM	Diagnosis
820.19	Other open transcervical fracture of femur	ICD-9-CM	Diagnosis
820.2	Closed pertrochanteric fracture of femur	ICD-9-CM	Diagnosis
820.20	Closed fracture of unspecified trochanteric section of femur	ICD-9-CM	Diagnosis
820.21	Closed fracture of intertrochanteric section of femur	ICD-9-CM	Diagnosis
820.22	Closed fracture of subtrochanteric section of femur	ICD-9-CM	Diagnosis
820.3	Open pertrochanteric fracture of femur	ICD-9-CM	Diagnosis
820.30	Open fracture of unspecified trochanteric section of femur	ICD-9-CM	Diagnosis
820.31	Open fracture of intertrochanteric section of femur	ICD-9-CM	Diagnosis
820.32	Open fracture of subtrochanteric section of femur	ICD-9-CM	Diagnosis
820.8	Closed fracture of unspecified part of neck of femur	ICD-9-CM	Diagnosis
820.9	Open fracture of unspecified part of neck of femur	ICD-9-CM	Diagnosis
821	Fracture of other and unspecified parts of femur	ICD-9-CM	Diagnosis
821.0	Closed fracture of shaft or unspecified part of femur	ICD-9-CM	Diagnosis
821.00	Closed fracture of unspecified part of femur	ICD-9-CM	Diagnosis
821.01	Closed fracture of shaft of femur	ICD-9-CM	Diagnosis
821.1	Open fracture of shaft or unspecified part of femur	ICD-9-CM	Diagnosis
821.10	Open fracture of unspecified part of femur	ICD-9-CM	Diagnosis
821.11	Open fracture of shaft of femur	ICD-9-CM	Diagnosis
821.2	Closed fracture of lower end of femur	ICD-9-CM	Diagnosis
821.20	Closed fracture of unspecified part of lower end of femur	ICD-9-CM	Diagnosis
821.21	Closed fracture of femoral condyle	ICD-9-CM	Diagnosis
821.22	Closed fracture of lower epiphysis of femur	ICD-9-CM	Diagnosis
821.23	Closed supracondylar fracture of femur	ICD-9-CM	Diagnosis
821.29	Other closed fracture of lower end of femur	ICD-9-CM	Diagnosis
821.3	Open fracture of lower end of femur	ICD-9-CM	Diagnosis
821.30	Open fracture of unspecified part of lower end of femur	ICD-9-CM	Diagnosis
821.31	Open fracture of femoral condyle	ICD-9-CM	Diagnosis
821.32	Open fracture of lower epiphysis of femur	ICD-9-CM	Diagnosis
821.33	Open supracondylar fracture of femur	ICD-9-CM	Diagnosis
821.39	Other open fracture of lower end of femur	ICD-9-CM	Diagnosis
822	Fracture of patella	ICD-9-CM	Diagnosis
822.0	Closed fracture of patella	ICD-9-CM	Diagnosis
822.1	Open fracture of patella	ICD-9-CM	Diagnosis
823	Fracture of tibia and fibula	ICD-9-CM	Diagnosis
823.0	Closed fracture of upper end of tibia and fibula	ICD-9-CM	Diagnosis
823.00	Closed fracture of upper end of tibia	ICD-9-CM	Diagnosis
823.01	Closed fracture of upper end of fibula	ICD-9-CM	Diagnosis
823.02	Closed fracture of upper end of fibula with tibia	ICD-9-CM	Diagnosis
823.1	Open fracture of upper end of tibia and fibula	ICD-9-CM	Diagnosis
823.10	Open fracture of upper end of tibia	ICD-9-CM	Diagnosis
823.11	Open fracture of upper end of fibula	ICD-9-CM	Diagnosis
823.12	Open fracture of upper end of fibula with tibia	ICD-9-CM	Diagnosis

cder_mpl2r_wp008 Page 168 of 223



Code	Description	Code Type	Code Category
823.2	Closed fracture of shaft of tibia and fibula	ICD-9-CM	Diagnosis
823.20	Closed fracture of shaft of tibia	ICD-9-CM	Diagnosis
823.21	Closed fracture of shaft of fibula	ICD-9-CM	Diagnosis
823.22	Closed fracture of shaft of fibula with tibia	ICD-9-CM	Diagnosis
823.3	Open fracture of shaft of tibia and fibula	ICD-9-CM	Diagnosis
823.30	Open fracture of shaft of tibia	ICD-9-CM	Diagnosis
823.31	Open fracture of shaft of fibula	ICD-9-CM	Diagnosis
823.32	Open fracture of shaft of fibula with tibia	ICD-9-CM	Diagnosis
823.4	Torus fracture of tibia and fibula	ICD-9-CM	Diagnosis
823.40	Torus fracture of tibia alone	ICD-9-CM	Diagnosis
823.41	Torus fracture of fibula alone	ICD-9-CM	Diagnosis
823.42	Torus fracture of fibula with tibia	ICD-9-CM	Diagnosis
823.8	Closed fracture of unspecified part of tibia and fibula	ICD-9-CM	Diagnosis
823.80	Closed fracture of unspecified part of tibia	ICD-9-CM	Diagnosis
823.81	Closed fracture of unspecified part of fibula	ICD-9-CM	Diagnosis
823.82	Closed fracture of unspecified part of fibula with tibia	ICD-9-CM	Diagnosis
823.9	Open fracture of unspecified part of tibia and fibula	ICD-9-CM	Diagnosis
823.90	Open fracture of unspecified part of tibia	ICD-9-CM	Diagnosis
823.91	Open fracture of unspecified part of fibula	ICD-9-CM	Diagnosis
823.92	Open fracture of unspecified part of fibula with tibia	ICD-9-CM	Diagnosis
824	Fracture of ankle	ICD-9-CM	Diagnosis
824.0	Closed fracture of medial malleolus	ICD-9-CM	Diagnosis
824.1	Open fracture of medial malleolus	ICD-9-CM	Diagnosis
824.2	Closed fracture of lateral malleolus	ICD-9-CM	Diagnosis
824.3	Open fracture of lateral malleolus	ICD-9-CM	Diagnosis
824.4	Closed bimalleolar fracture	ICD-9-CM	Diagnosis
824.5	Open bimalleolar fracture	ICD-9-CM	Diagnosis
824.6	Closed trimalleolar fracture	ICD-9-CM	Diagnosis
824.7	Open trimalleolar fracture	ICD-9-CM	Diagnosis
824.8	Unspecified closed fracture of ankle	ICD-9-CM	Diagnosis
824.9	Unspecified open fracture of ankle	ICD-9-CM	Diagnosis
825	Fracture of one or more tarsal and metatarsal bones	ICD-9-CM	Diagnosis
825.0	Closed fracture of calcaneus	ICD-9-CM	Diagnosis
825.1	Open fracture of calcaneus	ICD-9-CM	Diagnosis
825.2	Closed fracture of other tarsal and metatarsal bones	ICD-9-CM	Diagnosis
825.20	Closed fracture of unspecified bone(s) of foot (except toes)	ICD-9-CM	Diagnosis
825.21	Closed fracture of astragalus	ICD-9-CM	Diagnosis
825.22	Closed fracture of navicular (scaphoid) bone of foot	ICD-9-CM	Diagnosis
825.23	Closed fracture of cuboid bone	ICD-9-CM	Diagnosis
825.24	Closed fracture of cuneiform bone of foot	ICD-9-CM	Diagnosis
825.25	Closed fracture of metatarsal bone(s)	ICD-9-CM	Diagnosis
825.29	Other closed fracture of tarsal and metatarsal bones	ICD-9-CM	Diagnosis
825.3	Open fracture of other tarsal and metatarsal bones	ICD-9-CM	Diagnosis
825.30	Open fracture of unspecified bone(s) of foot (except toes)	ICD-9-CM	Diagnosis
825.31	Open fracture of astragalus	ICD-9-CM	Diagnosis

cder_mpl2r_wp008 Page 169 of 223



Code	Description	Code Type	Code Category
825.32	Open fracture of navicular (scaphoid) bone of foot	ICD-9-CM	Diagnosis
825.33	Open fracture of cuboid bone	ICD-9-CM	Diagnosis
825.34	Open fracture of cuneiform bone of foot,	ICD-9-CM	Diagnosis
825.35	Open fracture of metatarsal bone(s)	ICD-9-CM	Diagnosis
825.39	Other open fractures of tarsal and metatarsal bones	ICD-9-CM	Diagnosis
827	Other, multiple, and ill-defined fractures of lower limb	ICD-9-CM	Diagnosis
827.0	Other, multiple and ill-defined closed fractures of lower limb	ICD-9-CM	Diagnosis
827.1	Other, multiple and ill-defined open fractures of lower limb	ICD-9-CM	Diagnosis
828	Multiple fractures involving both lower limbs, lower with upper limb, and lower limb(s) with rib(s) and sternum	ICD-9-CM	Diagnosis
828.0	Multiple closed fractures involving both lower limbs, lower with upper limb, and lower limb(s) with rib(s) and sternum	ICD-9-CM	Diagnosis
828.1	Multiple fractures involving both lower limbs, lower with upper limb, and lower limb(s) with rib(s) and sternum, open	ICD-9-CM	Diagnosis
V54.13	Aftercare for healing traumatic fracture of hip	ICD-9-CM	Diagnosis
V54.23	Aftercare for healing pathologic fracture of hip	ICD-9-CM	Diagnosis
	Human Immunodeficiency Virus or Acquired Immunodeficiency Sy	ndrome	
042	Human immunodeficiency virus [HIV]	ICD-9-CM	Diagnosis
043	HIV infection causing other specified conditions	ICD-9-CM	Diagnosis
043.1	HIV infection causing lymphadenopathy	ICD-9-CM	Diagnosis
043.2	HIV infection causing other disorders involving the immune mechanism	ICD-9-CM	Diagnosis
043.3	HIV infection causing other specified conditions	ICD-9-CM	Diagnosis
043.9	AIDS related complex, unspecified	ICD-9-CM	Diagnosis
044	Other HIV infection	ICD-9-CM	Diagnosis
044.0	Other HIV infection	ICD-9-CM	Diagnosis
044.9	HIV infection, unspecified	ICD-9-CM	Diagnosis
795.71	Nonspecific serologic evidence of human immunodeficiency virus (HIV)	ICD-9-CM	Diagnosis
V08	Asymptomatic human immunodeficiency virus (HIV) infection status	ICD-9-CM	Diagnosis
	Hyperlipidemia or Lipid Disorder		
272.0	Pure hypercholesterolemia	ICD-9-CM	Diagnosis
272.1	Pure hyperglyceridemia	ICD-9-CM	Diagnosis
272.2	Mixed hyperlipidemia	ICD-9-CM	Diagnosis
272.4	Other and unspecified hyperlipidemia	ICD-9-CM	Diagnosis
	Hypertension		
401	Essential hypertension	ICD-9-CM	Diagnosis
401.0	Essential hypertension, malignant	ICD-9-CM	Diagnosis
401.1	Essential hypertension, benign	ICD-9-CM	Diagnosis
401.9	Unspecified essential hypertension	ICD-9-CM	Diagnosis
402	Hypertensive heart disease	ICD-9-CM	Diagnosis
402.0	Malignant hypertensive heart disease	ICD-9-CM	Diagnosis
402.00	Malignant hypertensive heart disease without heart failure	ICD-9-CM	Diagnosis
402.1	Benign hypertensive heart disease	ICD-9-CM	Diagnosis
402.10	Benign hypertensive heart disease without heart failure	ICD-9-CM	Diagnosis
402.9	Unspecified hypertensive heart disease	ICD-9-CM	Diagnosis
402.90	Unspecified hypertensive heart disease without heart failure	ICD-9-CM	Diagnosis

cder_mpl2r_wp008 Page 170 of 223



Code	Description	Code Type	Code Category
403	Hypertensive chronic kidney disease	ICD-9-CM	Diagnosis
403.0	Hypertensive chronic kidney disease, malignant	ICD-9-CM	Diagnosis
403.00	Hypertensive chronic kidney disease, malignant, with chronic kidney disease stage I through stage IV, or unspecified	ICD-9-CM	Diagnosis
403.01	Hypertensive chronic kidney disease, malignant, with chronic kidney disease stage V or end stage renal disease	ICD-9-CM	Diagnosis
403.1	Hypertensive chronic kidney disease, benign	ICD-9-CM	Diagnosis
403.10	Hypertensive chronic kidney disease, benign, with chronic kidney disease stage I through stage IV, or unspecified	ICD-9-CM	Diagnosis
403.11	Hypertensive chronic kidney disease, benign, with chronic kidney disease stage V or end stage renal disease	ICD-9-CM	Diagnosis
403.9	Hypertensive chronic kidney disease, unspecified	ICD-9-CM	Diagnosis
403.90	Hypertensive chronic kidney disease, unspecified, with chronic kidney disease stage I through stage IV, or unspecified	ICD-9-CM	Diagnosis
403.91	Hypertensive chronic kidney disease, unspecified, with chronic kidney disease stage V or end stage renal disease	ICD-9-CM	Diagnosis
404	Hypertensive heart and chronic kidney disease	ICD-9-CM	Diagnosis
404.0	Hypertensive heart and chronic kidney disease, malignant	ICD-9-CM	Diagnosis
404.00	Hypertensive heart and chronic kidney disease, malignant, without heart failure and with chronic kidney disease stage I through stage IV, or unspecified	ICD-9-CM	Diagnosis
404.01	Hypertensive heart and chronic kidney disease, malignant, with heart failure and with chronic kidney disease stage I through stage IV, or unspecified	ICD-9-CM	Diagnosis
404.02	Hypertensive heart and chronic kidney disease, malignant, without heart failure and with chronic kidney disease stage V or end stage renal disease	ICD-9-CM	Diagnosis
404.03	Hypertensive heart and chronic kidney disease, malignant, with heart failure and with chronic kidney disease stage V or end stage renal disease	ICD-9-CM	Diagnosis
404.1	Hypertensive heart and chronic kidney disease, benign	ICD-9-CM	Diagnosis
404.10	Hypertensive heart and chronic kidney disease, benign, without heart failure and with chronic kidney disease stage I through stage IV, or unspecified	ICD-9-CM	Diagnosis
404.11	Hypertensive heart and chronic kidney disease, benign, with heart failure and with chronic kidney disease stage I through stage IV, or unspecified	ICD-9-CM	Diagnosis
404.12	Hypertensive heart and chronic kidney disease, benign, without heart failure and with chronic kidney disease stage V or end stage renal disease	ICD-9-CM	Diagnosis
404.13	Hypertensive heart and chronic kidney disease, benign, with heart failure and chronic kidney disease stage V or end stage renal disease	ICD-9-CM	Diagnosis
404.9	Hypertensive heart and chronic kidney disease, unspecified	ICD-9-CM	Diagnosis
404.90	Hypertensive heart and chronic kidney disease, unspecified, without heart failure and with chronic kidney disease stage I through stage IV, or unspecified	ICD-9-CM	Diagnosis
404.91	Hypertensive heart and chronic kidney disease, unspecified, with heart failure and with chronic kidney disease stage I through stage IV, or unspecified	ICD-9-CM	Diagnosis

cder_mpl2r_wp008 Page 171 of 223



Description	Code Type	Code Category
Hypertensive heart and chronic kidney disease, unspecified, without heart	ICD-9-CM	Diagnosis
failure and with chronic kidney disease stage V or end stage renal disease		
Hypertensive heart and chronic kidney disease, unspecified, with heart failure	ICD-9-CM	Diagnosis
and chronic kidney disease stage V or end stage renal disease		
Secondary hypertension	ICD-9-CM	Diagnosis
Secondary hypertension, malignant	ICD-9-CM	Diagnosis
Secondary renovascular hypertension, malignant	ICD-9-CM	Diagnosis
Other secondary hypertension, malignant	ICD-9-CM	Diagnosis
Secondary hypertension, benign	ICD-9-CM	Diagnosis
Secondary renovascular hypertension, benign	ICD-9-CM	Diagnosis
Other secondary hypertension, benign	ICD-9-CM	Diagnosis
Unspecified secondary hypertension, unspecified	ICD-9-CM	Diagnosis
Secondary renovascular hypertension, unspecified	ICD-9-CM	Diagnosis
Other secondary hypertension, unspecified	ICD-9-CM	Diagnosis
Hypoglycemia Hypoglycemia		
Diabetes with other specified manifestations	ICD-9-CM	Diagnosis
·	ICD-9-CM	Diagnosis
stated as uncontrolled		J
Diabetes with other specified manifestations, type I [juvenile type], not stated as	ICD-9-CM	Diagnosis
uncontrolled		Ü
Diabetes with other specified manifestations, type II or unspecified type.	ICD-9-CM	Diagnosis
uncontrolled		- 100
	ICD-9-CM	Diagnosis
		2108.100.0
Hypoglycemic coma	ICD-9-CM	Diagnosis
		Diagnosis
		Diagnosis
71 07	TED 5 CIVI	Diagnosis
	ICD-9-CM	Diagnosis
·		Diagnosis
		Diagnosis
·		Diagnosis
		Diagnosis
·		_
•		Diagnosis
•		Diagnosis
		Diagnosis
		Diagnosis
Body Mass Index 34.0-34.9, adult	ICD-9-CM	Diagnosis
Body Mass Index 35.0-35.9, adult	ICD-9-CM	Diagnosis
Body Mass Index 35.0-35.9, adult Body Mass Index 36.0-36.9, adult Body Mass Index 37.0-37.9, adult	ICD-9-CM ICD-9-CM ICD-9-CM	Diagnosis Diagnosis Diagnosis
	Hypertensive heart and chronic kidney disease, unspecified, without heart failure and with chronic kidney disease stage V or end stage renal disease Hypertensive heart and chronic kidney disease, unspecified, with heart failure and chronic kidney disease stage V or end stage renal disease Secondary hypertension Secondary hypertension, malignant Secondary renovascular hypertension, malignant Other secondary hypertension, benign Secondary renovascular hypertension, benign Other secondary hypertension, benign Unspecified secondary hypertension, unspecified Secondary renovascular hypertension, unspecified Other secondary hypertension, unspecified Diabetes with other specified manifestations Diabetes with other specified manifestations, type II or unspecified type, not stated as uncontrolled Diabetes with other specified manifestations, type I [juvenile type], not stated as uncontrolled Diabetes with other specified manifestations, type II or unspecified type, uncontrolled	Hypertensive heart and chronic kidney disease, unspecified, without heart failure and with chronic kidney disease stage V or end stage renal disease Hypertensive heart and chronic kidney disease, unspecified, with heart failure and chronic kidney disease stage V or end stage renal disease Secondary hypertension Secondary hypertension, malignant ICD-9-CM Secondary hypertension, malignant ICD-9-CM Secondary hypertension, malignant ICD-9-CM Secondary hypertension, malignant ICD-9-CM Secondary hypertension, benign ICD-9-CM Secondary renovascular hypertension, benign ICD-9-CM Secondary renovascular hypertension, unspecified ICD-9-CM Unspecified secondary hypertension, unspecified ICD-9-CM Secondary renovascular hypertension, unspecified ICD-9-CM Inabetes with other specified manifestations, type II [juvenile type], not stated as ICD-9-CM Uncontrolled Diabetes with other specified manifestations, type II [juvenile type], uncontrolled ICD-9-CM Uncontrolled Diabetes with other specified manifestations, type II [juvenile type], uncontrolled ICD-9-CM Hypoglycemic coma Other specified manifestations, type II [juvenile type], uncontrolled ICD-9-CM Other specified hypoglycemia ICD-9-CM Other specified hypoglycemia ICD-9-CM Overweight ICD-9-CM Obesity (or Weight Gain) Overweight ICD-9-CM Obesity hypoventilation syndrome Abnormal weight gai

cder_mpl2r_wp008 Page 172 of 223



Description	Code Type	Code Category
Body Mass Index 38.0-38.9, adult	ICD-9-CM	Diagnosis
Body Mass Index 39.0-39.9, adult	ICD-9-CM	Diagnosis
Body Mass Index 40 and over, adult	ICD-9-CM	Diagnosis
Body Mass Index 40.0-44.9, adult	ICD-9-CM	Diagnosis
Body Mass Index 45.0-49.9, adult	ICD-9-CM	Diagnosis
Body Mass Index 50.0-59.9, adult	ICD-9-CM	Diagnosis
Body Mass Index 60.0-69.9, adult	ICD-9-CM	Diagnosis
Body Mass Index 70 and over, adult	ICD-9-CM	Diagnosis
Osteoporosis		
Osteoporosis	ICD-9-CM	Diagnosis
Unspecified osteoporosis	ICD-9-CM	Diagnosis
Senile osteoporosis	ICD-9-CM	Diagnosis
Idiopathic osteoporosis	ICD-9-CM	Diagnosis
Disuse osteoporosis	ICD-9-CM	Diagnosis
Other osteoporosis	ICD-9-CM	Diagnosis
Family history of, Osteoporosis	ICD-9-CM	Diagnosis
Special screening for osteoporosis	ICD-9-CM	Diagnosis
Peripheral Neuropathy		
Diabetes with neurological manifestations	ICD-9-CM	Diagnosis
Diabetes with neurological manifestations, type II or unspecified type, not stated as uncontrolled	ICD-9-CM	Diagnosis
Diabetes with neurological manifestations, type I [juvenile type], not stated as uncontrolled	ICD-9-CM	Diagnosis
Diabetes with neurological manifestations, type II or unspecified type,	ICD-9-CM	Diagnosis
Diabetes with neurological manifestations, type I [juvenile type], uncontrolled	ICD-9-CM	Diagnosis
Peripheral autonomic neuropathy in disorders classified elsewhere	ICD-9-CM	Diagnosis
		Diagnosis
Lesion of radial nerve	ICD-9-CM	Diagnosis
Causalgia of upper limb	ICD-9-CM	Diagnosis
		Diagnosis
·		Diagnosis
• •		Diagnosis
		Diagnosis
•		Diagnosis
		Diagnosis
		Diagnosis
Lesion of lateral popliteal nerve	ICD-9-CM	Diagnosis
Lesion of medial popliteal nerve	ICD-9-CM	Diagnosis
Lesion of medial popliteal nerve Tarsal tunnel syndrome	ICD-9-CM ICD-9-CM	Diagnosis Diagnosis
	Body Mass Index 38.0-38.9, adult Body Mass Index 40 and over, adult Body Mass Index 40.0-44.9, adult Body Mass Index 45.0-49.9, adult Body Mass Index 45.0-49.9, adult Body Mass Index 50.0-59.9, adult Body Mass Index 50.0-59.9, adult Body Mass Index 50.0-69.9, adult Body Mass Index 50.0-69.9, adult Body Mass Index 50.0-69.9, adult Body Mass Index 70 and over, adult Osteoporosis Unspecified osteoporosis Senile osteoporosis Idiopathic osteoporosis Disuse osteoporosis Peripheral Neuropathy Diabetes with reurological manifestations Diabetes with neurological manifestations, type II or unspecified type, not stated as uncontrolled Diabetes with neurological manifestations, type I [juvenile type], not stated as uncontrolled Diabetes with neurological manifestations, type II or unspecified type, uncontrolled Diabetes with neurological manifestations, type II [juvenile type], uncontrolled Diabetes with neurological manifestations, type I [juvenile type], uncontrolled Peripheral autonomic neuropathy in disorders classified elsewhere Mononeuritis of upper limb and mononeuritis multiplex Carpal tunnel syndrome Other lesion of median nerve Lesion of radial nerve Causalgia of upper limb Mononeuritis multiplex Other mononeuritis of upper limb Mononeuritis of lower limb Mononeuritis of lower limb and unspecified site Lesion of sciatic nerve Meralgia paresthetica Other lesion of femoral nerve	Body Mass Index 38.0-38.9, adult Body Mass Index 39.0-39.9, adult Body Mass Index 40 and over, adult Body Mass Index 40.0-44.9, adult Body Mass Index 40.0-44.9, adult Body Mass Index 45.0-49.9, adult Body Mass Index 45.0-49.9, adult Body Mass Index 50.0-59.9, adult Body Mass Index 60.0-69.9, adult Body Mass Index 60.0-69.9, adult Body Mass Index 70 and over, adult CD-9-CM Osteoporosis CD-9-CM Unspecified osteoporosis ICD-9-CM Unspecified osteoporosis ICD-9-CM Idiopathic osteoporosis ICD-9-CM Idiopathic osteoporosis ICD-9-CM Idiopathic osteoporosis ICD-9-CM Other osteoporosis ICD-9-CM Other osteoporosis ICD-9-CM Special screening for osteoporosis ICD-9-CM Special screening for osteoporosis ICD-9-CM Diabetes with neurological manifestations ICD-9-CM as uncontrolled Diabetes with neurological manifestations, type II or unspecified type, not stated at ICD-9-CM uncontrolled Diabetes with neurological manifestations, type II juvenile type], not stated as ICD-9-CM uncontrolled Diabetes with neurological manifestations, type II juvenile type], uncontrolled Diabetes with neurological manifestations, type II juvenile type], uncontrolled Diabetes with neurological manifestations, type II juvenile type], uncontrolled Diabetes with neurological manifestations, type II juvenile type], uncontrolled Diabetes with neurological manifestations, type II juvenile type], uncontrolled Diabetes with neurological manifestations, type II juvenile type], uncontrolled Diabetes with neurological manifestations CD-9-CM Mononeuritis of upper limb and mononeuritis multiplex ICD-9-CM Unspecified mononeuritis of upper limb Mononeuritis of upper limb Mononeuritis of lower limb and unspecified site UCD-9-CM Unspecified mononeuritis of upper limb Mononeuritis of lower limb and unspecified site UCD-9-CM Ucdes Mass Index 50.0-49.9 Unspecified mononeuritis of upper limb Mononeuritis of femoral nerve UCD-9-CM

cder_mpl2r_wp008 Page 173 of 223



Code	Description	Code Type	Code Category
355.7	Other mononeuritis of lower limb	ICD-9-CM	Diagnosis
355.71	Causalgia of lower limb	ICD-9-CM	Diagnosis
355.79	Other mononeuritis of lower limb	ICD-9-CM	Diagnosis
355.8	Unspecified mononeuritis of lower limb	ICD-9-CM	Diagnosis
355.9	Mononeuritis of unspecified site	ICD-9-CM	Diagnosis
357.2	Polyneuropathy in diabetes	ICD-9-CM	Diagnosis
	Tobacco Use		
305.1	Nondependent tobacco use disorder	ICD-9-CM	Diagnosis
V15.82	Personal history of tobacco use, presenting hazards to health	ICD-9-CM	Diagnosis

cder_mpl2r_wp008 Page 174 of 223



Generic Name

Anti-Diabetic Medication Saxagliptin saxagliptin hcl/metformin hcl saxagliptin hcl Sitagliptin

sitagliptin phos/metformin hcl sitagliptin/simvastatin sitagliptin phosphate

Long-Acting Insulin

hum insulin nph/reg insulin hm insulin glargine, hum.rec.anlog insulin nph human semi-syn insulin nph s-s/reg insuln s-s insuln asp prt/insulin aspart nph, human insulin isophane insulin detemir insulin npl/insulin lispro ins zn,bf (p)/ins zn,pk (p) insul,pk pure/insul nph,pk-p insulin isophane nph,bf-pk insulin protamine zinc, beef insulin protamine zn, beef (p) insulin protamine zn,bf-pk insulin protamine zn, pork (p) insulin zinc beef insulin zinc ext, beef (p)

insulin zinc extended,beef insulin zinc extended,bf-pk insulin zinc human rec insulin zinc human semi-syn insulin zinc prompt,beef insulin zinc prompt,bf-pk insulin zinc prompt,pork pure

insulin zinc extend human rec

insulin zinc,beef purified insulin zinc,beef-pork insulin zinc,pork purified

Pioglitazone

alogliptin benz/pioglitzone pioglitazone hcl pioglitazone hcl/metformin hcl pioglitazone hcl/glimepiride

cder_mpl2r_wp008 Page 175 of 223



Generic Name

Second Generation Sulfonylurea

glipizide/metformin hcl

glyburide/metformin hcl

pioglitazone hcl/glimepiride

glimepiride

glipizide

glyburide

glyburide, micronized

rosiglitazone/glimepiride

Alpha-Glucosidase Inhibitor

acarbose

miglitol

Biguanide

metformin/aa comb.#7/hc#125/ch

metformin/caff/aa7/hrb125/chol

metformin hcl

saxagliptin hcl/metformin hcl

sitagliptin phos/metformin hcl

glipizide/metformin hcl

glyburide/metformin hcl

alogliptin benz/metformin hcl

linagliptin/metformin hcl

repaglinide/metformin hcl

pioglitazone hcl/metformin hcl

rosiglitazone/metformin hcl

Other Dipeptidyl Peptidase-4 (DPP-4) Inhibitor

alogliptin benzoate

linagliptin

alogliptin benz/metformin hcl

linagliptin/metformin hcl

alogliptin benz/pioglitzone

Meglitinide

nateglinide

repaglinide

repaglinide/metformin hcl

First Generation Sulfonylurea

acetohexamide

chlorpropamide

tolazamide

tolbutamide

cder_mpl2r_wp008 Page 176 of 223



Generic Name

Short-Acting Insulin

insulin regular, human&rel.unt

reg insulin hm/rlse/chbr/ihlr

insulin reg human semi-syn

insulin regular, human

insulin reg, hum s-s buff

insulin regular, beef-pork

insulin regular, human buffered

insulin, beef

insulin,pork

insulin, pork purified

insulin, pork reg. concentrate

insulin aspart

insulin glulisine

insulin lispro

insulin isophane, beef

insulin isophane, beef pure

insulin isophane, pork pure

Other Thiazolidinedione

rosiglitazone maleate

troglitazone

rosiglitazone/metformin hcl

rosiglitazone/glimepiride

Other Anti-Diabetes Medication (GLP-1 Analogues, Amylin Analog-Types, Canagliflozin)

canagliflozin

exenatide

liraglutide

pramlintide acetate

exenatide microspheres

Anti-Hypertensive Agent

Angiotensin-Converting Enzyme (ACE) Inhibitor

benazepril hcl

ramipril

lisinopril/dietary sup.cmb10

enalapril maleate

captopril

fosinopril sodium

lisinopril

moexipril hcl

perindopril erbumine

quinapril hcl

trandolapril

amlodipine besylate/benazepril

enalapril maleate/felodipine

enalapril mal/diltiazem mal

trandolapril/verapamil hcl

benazepril/hydrochlorothiazide

cder_mpl2r_wp008 Page 177 of 223



Generic Name

captopril/hydrochlorothiazide enalapril/hydrochlorothiazide

fosinopril/hydrochlorothiazide

lisinopril/hydrochlorothiazide

moexipril/hydrochlorothiazide

quinapril/hydrochlorothiazide

Alpha Blocker

prazosin hcl

terazosin hcl

doxazosin mesylate

prazosin hcl/polythiazide

Angiotensin Receptor Blocker (ARB)

valsartan

azilsartan medoxomil

candesartan cilexetil

eprosartan mesylate

irbesartan

losartan potassium

olmesartan medoxomil

telmisartan

amlodipine bes/olmesartan med

amlodipine/valsartan

telmisartan/amlodipine

amlodipine/valsartan/hcthiazid

olmesartan/amlodipin/hcthiazid

azilsartan med/chlorthalidone

candesartan/hydrochlorothiazid

eprosartan/hydrochlorothiazide

irbesartan/hydrochlorothiazide

losartan/hydrochlorothiazide

olmesartan/hydrochlorothiazide

telmisartan/hydrochlorothiazid

valsartan/hydrochlorothiazide

aliskiren/valsartan

Beta Blocker

acebutolol hcl

propranolol hcl

carvedilol phosphate

metoprolol/dietary suppl.cmb10

atenolol

betaxolol hcl

bisoprolol fumarate

carvedilol

labetalol hcl

metoprolol tartrate

nadolol

penbutolol sulfate

cder_mpl2r_wp008 Page 178 of 223



Appendix G. List of Generic Names of Medical Products Used to Define Covariates in this Report **Generic Name** pindolol timolol maleate metoprolol succinate propranolol/hydrochlorothiazid atenolol/chlorthalidone bisoprolol fumarate/hctz metoprolol/hydrochlorothiazide nadolol/bendroflumethiazide timolol/hydrochlorothiazide metoprolol succinate/hctz Calcium (Ca) Channel Blocker amlodipine besylate/benazepril enalapril maleate/felodipine enalapril mal/diltiazem mal trandolapril/verapamil hcl amlodipine bes/olmesartan med amlodipine/valsartan telmisartan/amlodipine amlodipine/valsartan/hcthiazid olmesartan/amlodipin/hcthiazid isradipine nicardipine hcl nifedipine diltiazem hcl verapamil hcl amlodipine besylate diltiazem malate felodipine amlodipine/atorvastatin aliskiren/amlodipine besylate aliskiren/amlodipin/hcthiazide **Direct Vasodilator** tolazoline hcl hydralazine hcl minoxidil hydralazine/reserpin/hcthiazid hydralazine/hydrochlorothiazid **Loop Diuretic** furosemide bumetanide ethacrynic acid torsemide **Aldosterone Receptor Agonist (ARA)** eplerenone

triamterene

spironolactone

Non-ARA Potassium (K) Sparing Diuretic



Appendix G. List of Generic Names of Medical Products Used to Define Covariates in this Report

Generic Name

amiloride hcl triamterene/hydrochlorothiazid amiloride/hydrochlorothiazide spironolact/hydrochlorothiazid

Thiazide Diuretic

benazepril/hydrochlorothiazide captopril/hydrochlorothiazide enalapril/hydrochlorothiazide fosinopril/hydrochlorothiazide lisinopril/hydrochlorothiazide moexipril/hydrochlorothiazide quinapril/hydrochlorothiazide clonidine hcl/chlorthalidone methyldopa/chlorothiazide methyldopa/hydrochlorothiazide prazosin hcl/polythiazide amlodipine/valsartan/hcthiazid olmesartan/amlodipin/hcthiazid azilsartan med/chlorthalidone candesartan/hydrochlorothiazid eprosartan/hydrochlorothiazide irbesartan/hydrochlorothiazide losartan/hydrochlorothiazide olmesartan/hydrochlorothiazide telmisartan/hydrochlorothiazid valsartan/hydrochlorothiazide propranolol/hydrochlorothiazid atenolol/chlorthalidone bisoprolol fumarate/hctz metoprolol/hydrochlorothiazide nadolol/bendroflumethiazide timolol/hydrochlorothiazide metoprolol succinate/hctz triamterene/hydrochlorothiazid amiloride/hydrochlorothiazide spironolact/hydrochlorothiazid aliskiren/amlodipin/hcthiazide aliskiren/hydrochlorothiazide deserpidine/hydrochlorothiazid deserpidine/methyclothiazide rauwolfia serpentina/bfmtz reserpine/chlorothiazide reserpine/hydrochlorothiazide reserpine/hydroflumethiazide reserpine/methyclothiazide reserpine/polythiazide hydrochlorothiazide

cder_mpl2r_wp008 Page 180 of 223



Appendix G. List of Generic Names of Medical Products Used to Define Covariates in this Report

Generic Name

chlorothiazide

bendroflumethiazide

chlorthalidone

guanethid/hydrochlorothiazide

hydroflumethiazide

indapamide

methyclothiazide

metolazone

polythiazide

trichlormethiazide

hydralazine/reserpin/hcthiazid

hydralazine/hydrochlorothiazid

Central Alpha-2 Receptor Agonist

clonidine hcl

methyldopa

clonidine hcl/chlorthalidone

methyldopa/chlorothiazide

methyldopa/hydrochlorothiazide

Reserpine and Derivative

rauwolfia serpentina

reserpine

deserpidine/hydrochlorothiazid

deserpidine/methyclothiazide

rauwolfia serpentina/bfmtz

reserpine/chlorothiazide

reserpine/hydrochlorothiazide

reserpine/hydroflumethiazide

reserpine/methyclothiazide

reserpine/polythiazide

hydralazine/reserpin/hcthiazid

Lipid-Lowering Agent

amlodipine/atorvastatin

clofibrate

fenofibrate

fenofibrate, micronized

fluvastatin sodium

icosapent ethyl

lomitapide mesylate

niacin

fenofibric acid (choline)

colestipol hcl

cholestyramine (with sugar)

cholestyramine/aspartame

colesevelam hcl

aspirin(calc&mg)/pravastatin

atorvastatin calcium

cerivastatin sodium

cder_mpl2r_wp008 Page 181 of 223



Appendix G. List of Generic Names of Medical Products Used to Define Covariates in this Report

Generic Name

dextrothyroxine sodium

ezetimibe

fenofibrate nanocrystallized

fenofibric acid

gemfibrozil

lovastatin

pitavastatin calcium

pravastatin sodium

rosuvastatin calcium

simvastatin

ezetimibe/atorvastatin calcium

ezetimibe/simvastatin

niacin/lovastatin

niacin/simvastatin

sitagliptin/simvastatin

cder_mpl2r_wp008 Page 182 of 223

Appendix H.1. Specifications for Parameters in this Request, Comparison 1; Saxagliptin vs Sitagliptin, Comparison 2; Saxagliptin vs Pioglitazone

This request utilized the Cohort Identification and Descriptive Analysis (CIDA) module, with Propensity Score Matching (PSM) Analysis, version 7.3.4 to recreate a protocol-based assessment (PBA) of investigation on acute myocardial infarction (AMI) and hospitalized heart failure (hHF) following saxagliptin or sitagliptin use in comparison to long-acting insulin, pioglitazone, and second-generation sulfonylureas using updated data and CIDA features.

Query Period: See specifications for monitoring periods for each comparison

Listed below are Data Partner-specific (DP) end dates for certain monitoring periods when specified below.

DP:	AMI DP-Specific End Date (based on ETL DP Max Date):	hHF DP-Specific End Date (based on ETL DP Max Date):
01	3/31/2014	N/A
02	5/31/2014	1/31/2014
03	12/31/2012	12/31/2012
05	4/30/2014	12/31/2013
06	6/30/2014	3/31/2014
07	1/31/2014	10/31/2013
80	12/31/2012	12/31/2012
10	7/31/2014	N/A
13	6/30/2014	8/30/2013
14	7/31/2014	N/A
15	12/31/2013	9/30/2013
16	6/30/2012	6/30/2012
17	6/30/2012	6/30/2012

Coverage Requirement: Medical and Drug Coverage

Pre-exposure enrollment (days): 12 months (365 days)

Enrollment Gap: 45 days

Sex: Female or Male only

Age Groups: 18-29, 30-44, 45-54, 55-64, 65-74, 75-84, 85+ years

18-64, 65+ years (PS matching only)

Patient-level Return: No
Envelope Macro Use: No
Freeze Data: Yes

cder_mpl2r_wp008 Page 183 of 223



	Comparison 1		
	Exposure of Interest Group	Reference Group	
Monitoring Period Start	8/1/	/2009	
Monitoring Period End	DP-s	pecific	
Exposure	Saxagliptin	Sitagliptin	
Incidence with Respect to	Saxagliptin, sitagliptin	Saxagliptin, sitagliptin	
Washout (days)	365	365	
	Death,	Death,	
Francisco Francisco do Transcosticos	Query end date,	Query end date,	
Exposure Episode Truncation	End of exposure use,	End of exposure use,	
Criteria	Occurrence of first AMI,	Occurrence of first AMI,	
	Use of sitagliptin	Use of saxagliptin	
	Only the first valid treatment episode	Only the first valid treatment episode	
Cohort Definition	during the query period (01)	during the query period (01)	
Exposure Episode Gap	33% previous days' supply	33% previous days' supply	
Exposure Extension Period	12 days	12 days	
Minimum Episode Duration	1 day	1 day	
Minimum Days Supplied	1 day	1 day	

Drug/Exposure Definition

Outcome Definition

Comparison 2		
Exposure of Interest Group	Reference Group	
8/1	/2009	
DP-s	pecific	
Saxagliptin	Pioglitazone	
Saxagliptin, pioglitazone	Saxagliptin, pioglitazone	
365	365	
Death,	Death,	
Query end date,	Query end date,	
End of exposure use,	End of exposure use,	
Occurrence of first AMI,	Occurrence of first AMI,	
Use of Pioglitazone	Use of Saxagliptin	
Only the first valid treatment episode	Only the first valid treatment episode	
during the query period (01)	during the query period (01)	
33% previous days' supply	33% previous days' supply	
12 days	12 days	
1 day	1 day	
1 day	1 day	

Event/Outcome	AMI	AMI
Care Setting/Diagnosis Position	Inpatient Primary (IPP)	IPP
Event Incidence with Respect to	AMI	AMI
Event Incidence Criteria Care Setting / Diagnosis Position	IPP	IPP
Event Washout (days)	60	60
Blackout Period	0 days	0 days

AMI	AMI
IPP	IPP
АМІ	АМІ
IPP	IPP
60	60
0 days	0 days

cder_mpl2r_wp008 Page 184 of 223



	Conditions	1	Diabetes (diagnosis or medication, not	Diabetes (diagnosis or medication, not	
		including short-acting insulins)	including short-acting insulins)	including short-acting insulins)	including short-acting insuling
	Include or Exclude	Inclusion	Inclusion	Inclusion	Inclusion
	Care Setting/Diagnosis Position	Any	Any	Any	Any
	Lookback Period	(-365, -1)	(-365, -1)	(-365, -1)	(-365, -1)
_	Number of Code Occurrences	1 instance	1 instance	1 instance	1 instance
_	Conditions	Gestational diabetes	Gestational diabetes	Gestational diabetes	Gestational diabetes
	Include or Exclude	Exclusion	Exclusion	Exclusion	Exclusion
	Care Setting/Diagnosis Position	Any	Any	Any	Any
	Lookback Period	(-365, 0)	(-365, 0)	(-365, 0)	(-365, 0)
	Number of Code Occurrences	1 instance	1 instance	1 instance	1 instance
_	Conditions			Congestive heart failure	Congestive heart failure
	Include or Exclude			Exclusion	Exclusion
	Care Setting/Diagnosis Position			Any	Any
	Lookback Period			(-365, -1)	(-365, -1)
_	Number of Code Occurrences			1 instance	1 instance
_	Same Day Dispensing (Days Supplied)	Sum	Sum	Sum	Sum
	Same Day Dispensing (Amount Supplied)	Sum	Sum	Sum	Sum
	Range of Allowable Days Supplied	Max 120 Days (inclusive)	Max 120 Days (inclusive)	Max 120 Days (inclusive)	Max 120 Days (inclusive)
	Range of Allowable Amount Supplied	N/A	N/A	N/A	N/A
	Overlap Percentage Processing	Default	Default	Default	Default



core
SC
ij
į
Comorl
Ö
tion/
atic
iliza
₹
ovariates/
ıria
0
e C
ij
ase
Ω

Propensity Score Analysis/Subgroup Analysis

Covariates	(See Covariates table)	
Care Setting/Diagnosis Position	inpatient (IP*), outpatient (ambulatory visit (AV*) only) (Stroke (narrow), AMI (narrow), and hHF must have Diagnosis Position of Primary)	
Covariate Evaluation Window (days)	(-365, -1) for Baseline or (0, 0) for Concurrent unless otherwise stated	
Comorbidity Score Evaluation window (days)	(-365, -1)	
Medical Utilization Evaluation Window	(-365, -1)	
Medical Utilization Care setting	IP, Inpatient stay (IS), AV, Other ambulatory visit (OA), Emergency department (ED)	
Drug Utilization Evaluation Window	(-365, -1)	

(See Covariates table)		
inpatient (IP*), outpatient (ambulatory visit (AV*) only) (Stroke (narrow), AMI (narrow), and hHF must have Diagnosis Position of Primary)		
(-365, -1) for Baseline or (0, 0) for Concurrent unless otherwise stated		
(-365, -1)		
(-365, -1)		
IP, IS, AV, OA, ED		
(-365, -1)		

Analysis type	Propensity score analysis No 1:1	
Perform HDPS Analysis		
Matching Ratio		
Matching Caliper Settings	0.01	
	Prior cardiovascular disease (Yes, No)	
Subgroup Analyses	Age groups (00-64, 65+ years)	
	Sex (Male, Female)	
Population used for rematching within subgroups	Total population	

Propensity score analysis
No
1:1
0.01
Prior cardiovascular disease (Yes, No)
Age groups (00-64, 65+ years)
Sex (Male, Female)
Total population



Appendix H.2. Specifications for Parameters in this Request, Comparison 3; Saxagliptin vs Long-acting insulins, Comparison 4; Saxagliptin vs Second-generation sulfonylureas

This request utilized the Cohort Identification and Descriptive Analysis (CIDA) module, with Propensity Score Matching (PSM) Analysis, version 7.3.4 to recreate a protocol-based assessment (PBA) of investigation on acute myocardial infarction (AMI) and hospitalized heart failure (hHF) following saxagliptin or sitagliptin use in comparison to long-acting insulin, pioglitazone, and second-generation sulfonylureas using updated data and CIDA features.

Query Period: See specifications for monitoring periods for each comparison

Listed below are Data Partner-specific (DP) end dates for certain monitoring periods when specified below.

DP:	AMI DP-Specific End Date (based on ETL DP Max Date):	hHF DP-Specific End Date (based on ETL DP Max Date):
01	3/31/2014	N/A
02	5/31/2014	1/31/2014
03	12/31/2012	12/31/2012
05	4/30/2014	12/31/2013
06	6/30/2014	3/31/2014
07	1/31/2014	10/31/2013
80	12/31/2012	12/31/2012
10	7/31/2014	N/A
13	6/30/2014	8/30/2013
14	7/31/2014	N/A
15	12/31/2013	9/30/2013
16	6/30/2012	6/30/2012
17	6/30/2012	6/30/2012

Coverage Requirement: Medical and Drug Coverage

Pre-exposure enrollment (days): 12 months (365 days)

Enrollment Gap: 45 days


Sex: Female or Male only

Age Groups: 18-29, 30-44, 45-54, 55-64, 65-74, 75-84, 85+ years

18-64, 65+ years (PS matching only)

Patient-level Return: No
Envelope Macro Use: No
Freeze Data: Yes

cder_mpl2r_wp008 Page 187 of 223





	Comparison 3		
	Exposure of Interest Group	Reference Group	
Monitoring Period Start	8/1/2009		
Monitoring Period End	DP-specific		
Exposure	Saxagliptin	Long-acting insulins	
Incidence with Respect to	Saxagliptin, long-acting insulins	Saxagliptin, long-acting insulins	
Washout (days)	365 days	365 days	
	Death,	Death,	
Evnosuro Enicodo Truncation	Query end date,	Query end date,	
Exposure Episode Truncation Criteria	End of exposure use,	End of exposure use,	
Criteria	Occurrence of first AMI,	Occurrence of first AMI,	
	Use of long-acting insulins	Use of saxagliptin	
Cabant Dafinition	Only the first valid treatment episode	Only the first valid treatment episode	
Cohort Definition	during the query period (01)	during the query period (01)	
Exposure Episode Gap	33% previous days' supply	33% previous days' supply	
Exposure Extension Period 12 days 12 days		12 days	
Minimum Episode Duration 1 day 1 day		1 day	
Minimum Days Supplied	1 day	1 day	

Drug/Exposure Definition

Outcome Definition

Comparison 4				
Exposure of Interest Group Reference Group				
8/1,	/2009			
DP-s	pecific			
Saxagliptin	Second-generation sulfonylureas			
Saxagliptin, second-generation	Saxagliptin, second-generation			
sulfonylureas	sulfonylureas			
365 days	365 days			
Death,	Death,			
Query end date,	Query end date,			
End of exposure use,	End of exposure use,			
Occurrence of first AMI,	Occurrence of first AMI,			
Use of second-generation	Use of saxagliptin			
Only the first valid treatment episode	Only the first valid treatment episode			
during the query period (01)	during the query period (01)			
33% previous days' supply	33% previous days' supply			
12 days	12 days			
1 day	1 day			
1 day	1 day			

Event/Outcome	AMI	AMI
Care Setting/Diagnosis Position	Inpatient Primary (IPP)	IPP
Event Incidence with Respect to	AMI	АМІ
Event Incidence Criteria Care Setting / Diagnosis Position	IPP	IPP
Event Washout (days)	60 days	60 days
Blackout Period	0 days	0 days

AMI	AMI
IPP	IPP
АМІ	АМІ
IPP	IPP
60 days	60 days
0 days	0 days

cder_mpl2r_wp008 Page 188 of 223

Appendix H.2. Specifications for Parameters in this Request, Comparison 3; Saxagliptin vs Long-acting insulins, Comparison 4; Saxagliptin vs Second-generation sulfonylureas

		o tu	Diabetes (diagnosis or medication,	Diabetes (diagnosis or medication, not	Diabetes (diagnosis or medication,	Diabetes (diagnosis or medication, not
clusion		Conditions	not including short-acting insulins)	including short-acting insulins)	not including short-acting insulins)	including short-acting insulins)
		Include or Exclude	Inclusion	Inclusion	Inclusion	Inclusion
Inclusion/ Exclusion Criteria		Care Setting/Diagnosis Position	Any	Any	Any	Any
nclus		Lookback Period	(-365, -1)	(-365, -1)	(-365, -1)	(-365, -1)
=		Number of Code Occurrences	1 instance	1 instance	1 instance	1 instance
_		Conditions	Gestational diabetes	Gestational diabetes	Gestational diabetes	Gestational diabetes
isior		Include or Exclude	Exclusion	Exclusion	Exclusion	Exclusion
Inclusion/ Exclusion Criteria		Care Setting/Diagnosis Position	Any	Any	Any	Any
lusic		Lookback Period	(-365, 0)	(-365, 0)	(-365, 0)	(-365, 0)
lnc		Number of Code Occurrences	1 instance	1 instance	1 instance	1 instance
Inclusion/ Exclusion Criteria		Conditions	Short-acting insulin use only (defined as: Only one diabetes medication class (see Covariates table) AND	Short-acting insulin use only (defined as: Only one diabetes medication class (see Covariates table) AND		
lusio			this class is a short-acting insulin	this class is a short-acting insulin		
/ Exc		Include or Exclude	dispensing) Exclusion	dispensing) Exclusion		
nclusion,		Care Setting/Diagnosis Position	Any	Any		
=		Lookback Period	(-365, -1)	(-365, -1)		
		Number of Code Occurrences	1 instance	1 instance		
	_					
		Same Day Dispensing (Days Supplied)	Sum	Sum	Sum	Sum
Stockpiling Algorithm		Same Day Dispensing (Amount Supplied)	Sum	Sum	Sum	Sum
ling Alg		Range of Allowable Days Supplied	Max 120 Days (inclusive)	Max 120 Days (inclusive)	Max 120 Days (inclusive)	Max 120 Days (inclusive)
itockpi		Range of Allowable Amount Supplied	N/A	N/A	N/A	N/A
S		Overlap Percentage Processing	Default	Default	Default	Default

cder_mpl2r_wp008 Page 189 of 223



, Score
orbidity
n/Comorb
/Utilization/Co
line Covariates/
Baseline (

Propensity Score Analysis/Subgroup Analysis

Covariates	(See Covariates table)		
Care Setting/Diagnosis Position	inpatient (IP*), outpatient (ambulatory visit (AV*) only) (Stroke (narrow), AMI (narrow), and hHF must have Diagnosis Position of Primary)		
Covariate Evaluation Window (days)	(-365, -1) for Baseline or (0, 0) for Concurrent unless otherwise stated		
Comorbidity Score Evaluation window (days)	(-365, -1)		
Medical Utilization Evaluation Window	(-365, -1)		
Medical Utilization Care setting	IP, Inpatient stay (IS), AV, Other ambulatory visit (OA), Emergency department (ED)		
Drug Utilization Evaluation Window	(-365, -1)		

(See Covariates table)
inpatient (IP*), outpatient (ambulatory visit (AV*) only) (Stroke (narrow), AMI (narrow), and hHF must have Diagnosis Position of Primary)
(-365, -1) for Baseline or (0, 0) for Concurrent unless otherwise stated
(-365, -1)
(-365, -1)
IP, IS, AV, OA, ED
(-365, -1)

Analysis type	Propensity score analysis	
Perform HDPS Analysis	No	
Matching Ratio	1:1	
Matching Caliper Settings	0.01	
	Prior cardiovascular disease (Yes, No)	
Subgroup Analyses	Age groups (00-64, 65+ years)	
	Sex (Male, Female)	
Population used for rematching within subgroups	Total population	

Propensity score analysis
No
1:1
0.01
Prior cardiovascular disease (Yes, No)
Age groups (00-64, 65+ years)
Sex (Male, Female)
Total population

cder_mpl2r_wp008 Page 190 of 223



This request utilized the Cohort Identification and Descriptive Analysis (CIDA) module, with Propensity Score Matching (PSM) Analysis, version 7.3.4 to recreate a protocol-based assessment (PBA) of investigation on acute myocardial infarction (AMI) and hospitalized heart failure (hHF) following saxagliptin or sitagliptin use in comparison to long-acting insulin, pioglitazone, and second-generation sulfonylureas using updated data and CIDA features.

Query Period: See specifications for monitoring periods for each comparison

Listed below are Data Partner-specific (DP) end dates for certain monitoring periods when specified below.

DP:	AMI DP-Specific End Date (based on ETL DP Max Date):	hHF DP-Specific End Date (based on ETL DP Max Date):
01	3/31/2014	N/A
02	5/31/2014	1/31/2014
03	12/31/2012	12/31/2012
05	4/30/2014	12/31/2013
06	6/30/2014	3/31/2014
07	1/31/2014	10/31/2013
80	12/31/2012	12/31/2012
10	7/31/2014	N/A
13	6/30/2014	8/30/2013
14	7/31/2014	N/A
15	12/31/2013	9/30/2013
16	6/30/2012	6/30/2012
17	6/30/2012	6/30/2012

Coverage Requirement: Medical and Drug Coverage

Pre-exposure enrollment (days): 12 months (365 days)

Enrollment Gap: 45 days

Sex: Female or Male only

Age Groups: 18-29, 30-44, 45-54, 55-64, 65-74, 75-84, 85+ years

18-64, 65+ years (PS matching only)

Patient-level Return: No
Envelope Macro Use: No
Freeze Data: Yes

cder mpl2r wp008 Page 191 of 223



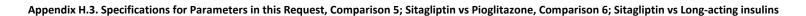
		Comparison 5		Comparison 6	
		Exposure of Interest Group	Reference Group	Exposure of Interest Group	Reference Group
	Monitoring Period Start	10/1/2006		10/1/2006	
_	Monitoring Period End	DP-specific		DP-specific DP-specific	
	Exposure	Sitagliptin	Pioglitazone	Sitagliptin	Long-acting insulins
	Incidence with Respect to	Sitagliptin, pioglitazone	Sitagliptin, pioglitazone	Sitagliptin, long-acting insulins	Sitagliptin, long-acting insulins
	Washout (days)	365 days	365 days	365 days	365 days
	Exposure Episode Truncation Criteria	Death, Query end date, End of exposure use, Occurrence of first AMI, Use of pioglitazone	Death, Query end date, End of exposure use, Occurrence of first AMI, Use of sitagliptin	Death, Query end date, End of exposure use, Occurrence of first AMI, Use of long-acting insulins	Death, Query end date, End of exposure use, Occurrence of first AMI, Use of sitagliptin
	Cohort Definition	Only the first valid treatment episode during the query period (01)	Only the first valid treatment episode during the query period (01)	Only the first valid treatment episode during the query period (01)	Only the first valid treatment episo during the query period (01)
	Exposure Episode Gap	33% previous days' supply	33% previous days' supply	33% previous days' supply	33% previous days' supply
	Exposure Extension Period	12 days	12 days	12 days	12 days
	Minimum Episode Duration	1 day	1 day	1 day	1 day
	Minimum Days Supplied	1 day	1 day	1 day	1 day
_	Event/Outcome	AMI	AMI	AMI	AMI
	Care Setting/Diagnosis Position	Inpatient Primary (IPP)	IPP	IPP	IPP
	Event Incidence with Respect to	AMI	АМІ	AMI	AMI
	Event Incidence Criteria Care Setting / Diagnosis Position	IPP	IPP	IPP	IPP
	Event Washout (days)	60 days	60 days	60 days	60 days
	Blackout Period	0 days	0 days	0 days	0 days

cder_mpl2r_wp008 Page 192 of 223



sion	Conditions	Diabetes (diagnosis or medication, not including short-acting insulins)	Diabetes (diagnosis or medication, not including short-acting insulins)	Diabetes (diagnosis or medication, not including short-acting insulins)	Diabetes (diagnosis or medication, not including short-acting insulins)
xclu	Include or Exclude	Inclusion	Inclusion	Inclusion	Inclusion
Inclusion/ Exclusion Criteria	Care Setting/Diagnosis Position	Any	Any	Any	Any
l loc	Lookback Period	(-365, -1)	(-365, -1)	(-365, -1)	(-365, -1)
-	Number of Code Occurrences	1 instance	1 instance	1 instance	1 instance
u l	Conditions	Gestational diabetes	Gestational diabetes	Gestational diabetes	Gestational diabetes
clusi	Include or Exclude	Exclusion	Exclusion	Exclusion	Exclusion
Inclusion/Exclusion Criteria	Care Setting/Diagnosis Position	Any	Any	Any	Any
clusi	Lookback Period	(-365, 0)	(-365, 0)	(-365, 0)	(-365, 0)
<u> </u>	Number of Code Occurrences	1 instance	1 instance	1 instance	1 instance
inclusion/ Exclusion Criteria	Conditions	Congestive heart failure	Congestive heart failure	Short-acting insulin use only (defined as: Only one diabetes medication class (see Covariates table) AND this class is a short-acting insulin dispensing)	Short-acting insulin use only (defined as: Only one diabetes medication class (see Covariates table) AND this class is a short-acting insulin dispensing)
Ē	Include or Exclude	Exclusion	Exclusion	Exclusion	Exclusion
nclusior	Care Setting/Diagnosis Position	Any	Any	Any	Any
<i>=</i>	Lookback Period	(-365, -1)	(-365, -1)	(-365, -1)	(-365, -1)
l L	Number of Code Occurrences	1 instance	1 instance	1 instance	1 instance
	Same Day Dispensing (Days Supplied)	Sum	Sum	Sum	Sum
gorithm	Same Day Dispensing (Amount Supplied)	Sum	Sum	Sum	Sum
Stockpiling Algorithm	Range of Allowable Days Supplied	Max 120 Days (inclusive)	Max 120 Days (inclusive)	Max 120 Days (inclusive)	Max 120 Days (inclusive)
itockpi	Range of Allowable Amount Supplied	N/A	N/A	N/A	N/A
	Overlap Percentage Processing	Default	Default	Default	Default

cder_mpl2r_wp008 Page 193 of 223





cder_mpl2r_wp008 Page 194 of 223



core
Š
Ϊţ
Ŧ
Comorl
Ы
ũ
tion/(
.0
izat
ΪŹ
Ξ
\prec
variates,
at
Ē
Ş
Ö
0
ĭ

ase
ĕ

Propensity Score Analysis/Subgroup Analysis

Covariates	(See Covariates table)	
Care Setting/Diagnosis Position	inpatient (IP*), outpatient (ambulatory visit (AV*) only) (Stroke (narrow), AMI (narrow), and hHF must have Diagnosis Position of Primary)	
Covariate Evaluation Window (days)	(-365, -1) for Baseline or (0, 0) for Concurrent unless otherwise stated	
Comorbidity Score Evaluation window (days)	(-365, -1)	
Medical Utilization Evaluation Window	(-365, -1)	
Medical Utilization Care setting	IP, Inpatient stay (IS), AV, Other ambulatory visit (OA), Emergency department (ED)	
Drug Utilization Evaluation Window	(-365, -1)	

(See Covariates table)		
inpatient (IP*), outpatient (ambulatory visit (AV*) only) (Stroke (narrow), AMI (narrow), and hHF must have Diagnosis Position of Primary)		
(-365, -1) for Baseline or (0, 0) for Concurrent unless otherwise stated		
(-365, -1)		
(-365, -1)		
IP, IS, AV, OA, ED		
(-365, -1)		

Analysis type	Propensity score analysis	
Perform HDPS Analysis	No	
Matching Ratio	1:1	
Matching Caliper Settings	0.01	
	Prior cardiovascular disease (Yes, No)	
Subgroup Analyses	Age groups (00-64, 65+ years)	
	Sex (Male, Female)	
Population used for rematching within subgroups	Total population	

Propensity score analysis
No
1:1
0.01
Prior cardiovascular disease (Yes, No)
(TES, NO)
Age groups
(00-64, 65+ years)
Sex
(Male, Female)
Total population

cder_mpl2r_wp008 Page 195 of 223



This request utilized the Cohort Identification and Descriptive Analysis (CIDA) module, with Propensity Score Matching (PSM) Analysis, version 7.3.4 to recreate a protocol-based assessment (PBA) of investigation on acute myocardial infarction (AMI) and hospitalized heart failure (hHF) following saxagliptin or sitagliptin use in comparison to long-acting insulin, pioglitazone, and second-generation sulfonylureas using updated data and CIDA features.

Query Period: See specifications for monitoring periods for each comparison

Listed below are Data Partner-specific (DP) end dates for certain monitoring periods when specified below.

AMI DP-Specific End Date (based on ETL DP Max Date):	hHF DP-Specific End Date (based on ETL DP Max Date):
3/31/2014	N/A
5/31/2014	1/31/2014
12/31/2012	12/31/2012
4/30/2014	12/31/2013
6/30/2014	3/31/2014
1/31/2014	10/31/2013
12/31/2012	12/31/2012
7/31/2014	N/A
6/30/2014	8/30/2013
7/31/2014	N/A
12/31/2013	9/30/2013
6/30/2012	6/30/2012
6/30/2012	6/30/2012
	3/31/2014 5/31/2014 12/31/2012 4/30/2014 6/30/2014 1/31/2014 12/31/2012 7/31/2014 6/30/2014 7/31/2014 12/31/2013 6/30/2012

Coverage Requirement: Medical and Drug Coverage

Pre-exposure enrollment (days): 12 months (365 days)

Enrollment Gap: 45 days

Sex: Female or Male only

Age Groups: 18-29, 30-44, 45-54, 55-64, 65-74, 75-84, 85+ years

18-64, 65+ years (PS matching only)

Patient-level Return: No
Envelope Macro Use: No
Freeze Data: Yes

cder_mpl2r_wp008 Page 196 of 223



		Comparison 7		
		Exposure of Interest Group	Reference Group	
	Monitoring Period Start	10/1/2006		
	Monitoring Period End	DP-	specific	
	Exposure	Sitagliptin	Second-generation sulfonylureas	
	Incidence with Respect to	Sitagliptin, second-generation sulfonylureas	Sitagliptin, second-generation sulfonylureas	
	Washout (days)	365	365	
	Exposure Episode Truncation Criteria	Death, Query end date, End of exposure use, Occurrence of first AMI, Use of second-generation sulfonylureas	Death, Query end date, End of exposure use, Occurrence of first AMI, Use of sitagliptin	
	Cohort Definition	Only the first valid treatment episode during the query period (01)	Only the first valid treatment episode during the query period (01	
	Exposure Episode Gap	33% previous days' supply	33% previous days' supply	
	Exposure Extension Period	12 days	12 days	
	Minimum Episode Duration	1 day	1 day	
	Minimum Days Supplied	1 day	1 day	
-	Event/Outcome	AMI	AMI	
	Care Setting/Diagnosis Position	Inpatient Primary (IPP)	IPP	
	Event Incidence with Respect to	AMI	AMI	
	Event Incidence Criteria Care Setting / Diagnosis Position	IPP	IPP	
	Event Washout (days)	60	60	
	Blackout Period	0 days	0 days	

cder_mpl2r_wp008 Page 197 of 223



Conditions	Diabetes (diagnosis or medication, not including short-acting insulins)	Diabetes (diagnosis or medication, not including short-acting insulins
Include or Exclude	Inclusion	Inclusion
Care Setting/Diagnosis Position	Any	Any
Lookback Period	(-365, -1)	(-365, -1)
Number of Code Occurrences	1 instance	1 instance
Conditions	Gestational diabetes	Gestational diabetes
Include or Exclude	Exclusion	Exclusion
Care Setting/Diagnosis Position	Any	Any
Lookback Period	(-365, 0)	(-365, 0)
Number of Code Occurrences	1 instance	1 instance
Conditions		
Include or Exclude		
Care Setting/Diagnosis Position		
Lookback Period		
Number of Code Occurrences		
Same Day Dispensing		
(Days Supplied)	Sum	Sum
Same Day Dispensing (Amount Supplied)	Sum	Sum
Range of Allowable Days Supplied	Max 120 Days (inclusive)	Max 120 Days (inclusive)
Range of Allowable Amount Supplied	N/A	N/A
Overlap Percentage Processing	Default	Default

cder_mpl2r_wp008 Page 198 of 223



Covariates (See Covariates table)		
Care Setting/Diagnosis Position	inpatient (IP*), outpatient (ambulatory visit (AV*) only) (Stroke (narrow), AMI (narrow), and hHF must have Diagnosis Position of Primary)	
Covariate Evaluation Window (days)	(-365, -1) for Baseline or (0, 0) for Concurrent unless otherwise stated	
Comorbidity Score Evaluation window (days)	(-365, -1)	
Medical Utilization Evaluation Window	(-365, -1)	
Medical Utilization Care setting	IP, Inpatient stay (IS), AV, Other ambulatory visit (OA), Emergency department (ED)	
Drug Utilization Evaluation Window	(-365, -1)	
Analysis type	Propensity score analysis	
Perform HDPS Analysis	No	
Matching Ratio	1:1	
Matching Caliper Settings	0.01	
	Prior cardiovascular disease (Yes, No)	
Subgroup Analyses	Age groups (00-64, 65+ years)	
	Sex (Male, Female)	
Population used for rematching within subgroups	Total population	

cder_mpl2r_wp008 Page 199 of 223



This request utilized the Cohort Identification and Descriptive Analysis (CIDA) module, with Propensity Score Matching (PSM) Analysis, version 7.3.4 to recreate a protocol-based assessment (PBA) of investigation o acute myocardial infarction (AMI) and hospitalized heart failure (hHF) following saxagliptin or sitagliptin use in comparison to long-acting insulin, pioglitazone, and second-generation sulfonylureas using updated data and CIDA features.

Query Period: See specifications for monitoring periods for each comparison

Listed below are Data Partner-specific (DP) end dates for certain monitoring periods when specified below.

AMI DP-Specific End Date (based on ETL DP Max Date):	hHF DP-Specific End Date (based on ETL DP Max Date):
3/31/2014	N/A
5/31/2014	1/31/2014
12/31/2012	12/31/2012
4/30/2014	12/31/2013
6/30/2014	3/31/2014
1/31/2014	10/31/2013
12/31/2012	12/31/2012
7/31/2014	N/A
6/30/2014	8/30/2013
7/31/2014	N/A
12/31/2013	9/30/2013
6/30/2012	6/30/2012
6/30/2012	6/30/2012
	3/31/2014 5/31/2014 12/31/2012 4/30/2014 6/30/2014 1/31/2014 12/31/2012 7/31/2014 6/30/2014 12/31/2014 6/30/2014 7/31/2014 12/31/2013 6/30/2012

Coverage Requirement: Medical and Drug Coverage

Pre-exposure enrollment (days): 12 months (365 days)

Enrollment Gap: 45 days

Sex: Female or Male only

Age Groups: 18-29, 30-44, 45-54, 55-64, 65-74, 75-84, 85+ years

18-64, 65+ years (PS matching only)

Patient-level Return: No
Envelope Macro Use: No
Freeze Data: Yes

cder_mpl2r_wp008 Page 200 of 223



	Comparison 8	
	Exposure of Interest Group	Reference Group
Monitoring Period Start	8/1/	/2009
Monitoring Period End	DP-s	pecific
Exposure	Saxagliptin	Sitagliptin
Incidence with Respect to	Saxagliptin, sitagliptin	Saxagliptin, sitagliptin
Washout (days)	365 days	365 days
Exposure Episode Truncation Criteria	Death, Query end date, End of exposure use, Occurrence of first hHF, Use of sitagliptin	Death, Query end date, End of exposure use, Occurrence of first hHF, Use of saxagliptin
Cohort Definition	Only the first valid treatment episode during the query period (01)	Only the first valid treatment episode during the query period (01)
Exposure Episode Gap	33% previous days' supply	33% previous days' supply
Exposure Extension Period	12 days	12 days
Minimum Episode Duration	1 day	1 day
Minimum Days Supplied	1 day	1 day

Comparison 9		
Exposure of Interest Group	Reference Group	
8/1,	/2009	
DP-s	pecific	
Saxagliptin	Pioglitazone	
Saxagliptin, pioglitazone	Saxagliptin, pioglitazone	
365 days	365 days	
Death,	Death,	
Query end date,	Query end date,	
End of exposure use,	End of exposure use,	
Occurrence of first hHF,	Occurrence of first hHF,	
Use of Pioglitazone	Use of Saxagliptin	
Only the first valid treatment episode	Only the first valid treatment episode	
during the query period (01)	during the query period (01)	
33% previous days' supply	33% previous days' supply	
12 days	12 days	
1 day	1 day	
1 day	1 day	

Event/Outcome	hHF	hHF	
Care Setting/Diagnosis Position	Inpatient Primary (IPP)	IPP	
Event Incidence with Respect to	hHF or AMI	hHF or AMI	
Event Incidence Criteria Care Setting / Diagnosis Position	IPP	IPP	
Event Washout (days)	60 days	60 days	
Blackout Period	0 days	0 days	

hHF	hHF	
IPP	IPP	
hHF or AMI	hHF or AMI	
IPP	IPP	
60 days	60 days	
0 days	0 days	

Outcome Definition

Drug/Exposure Definition

cder_mpl2r_wp008 Page 201 of 223



	Conditions	Diabetes (diagnosis or medication,	Diabetes (diagnosis or medication, not	Diabetes (diagnosis or medication,	Diabetes (diagnosis or medication, no
	Conditions	not including short-acting insulins)	including short-acting insulins)	not including short-acting insulins)	including short-acting insulins)
	Include or Exclude	Inclusion	Inclusion	Inclusion	Inclusion
	Care Setting/Diagnosis Position	Any	Any	Any	Any
	Lookback Period	(-365, -1)	(-365, -1)	(-365, -1)	(-365, -1)
	Number of Code Occurrences	1 instance	1 instance	1 instance	1 instance
	Conditions	Gestational diabetes	Gestational diabetes	Gestational diabetes	Gestational diabetes
	Include or Exclude	Exclusion	Exclusion	Exclusion	Exclusion
	Care Setting/Diagnosis Position	Any	Any	Any	Any
	Lookback Period	(-365, 0)	(-365, 0)	(-365, 0)	(-365, 0)
_	Number of Code Occurrences	1 instance	1 instance	1 instance	1 instance
_	Conditions			Congestive heart failure	Congestive heart failure
	Include or Exclude			Exclusion	Exclusion
	Care Setting/Diagnosis Position			Any	Any
	Lookback Period			(-365, -1)	(-365, -1)
	Number of Code Occurrences			1 instance	1 instance
Г	Same Day Dispensing (Days Supplied)	Sum	Sum	Sum	Sum
	Same Day Dispensing (Amount Supplied)	Sum	Sum	Sum	Sum
	Range of Allowable Days Supplied	Max 120 Days (inclusive)	Max 120 Days (inclusive)	Max 120 Days (inclusive)	Max 120 Days (inclusive)
	Range of Allowable Amount Supplied	N/A	N/A	N/A	N/A
	Overlap Percentage Processing	Default	Default	Default	Default

cder_mpl2r_wp008 Page 202 of 223



core
SC
Ĭ₹
эid
P.
Comorl
ization/
zati
=
, T
Covariates/
Ľ.
٧a
ne
aseline
Ba

	ζ	٤
	_	
	700	3
	c	=
	z	7
۰	q	
	_	
	_	_
	Ξ	3
	c	٥
	٤	_
	b	٢
	7	₹
-	_	_
	=	2
Ç	,)
۰	`	
	U	้
•	77	=
	۲	′
	_	
	π	3
	ï	=
	5	7
•	J	Ļ
	_	٠
	'n	,
	⊱	7
	٢	į
	۷	ļ
(COST ANALYSIS/SIDAROID)
	7	;
:	Ξ	=
	U	7
	c	=

Covariates	(See Covariates table) inpatient (IP*), outpatient (ambulatory visit (AV*) only) (Stroke (narrow), AMI (narrow), and hHF must have Diagnosis Position of Primary)		
Care Setting/Diagnosis Position			
Covariate Evaluation Window (days)	(-365, -1) for Baseline or (0, 0) for Concurrent unless otherwise stated		
Comorbidity Score Evaluation window (days)	(-365, -1)		
Medical Utilization Evaluation Window	(-365, -1)		
Medical Utilization Care setting	IP, Inpatient stay (IS), AV, Other ambulatory visit (OA), Emergency department (ED)		
Drug Utilization Evaluation Window	(-365, -1)		

(See Covariates table)
inpatient (IP*), outpatient (ambulatory visit (AV*) only) (Stroke (narrow), AMI (narrow), and hHF must have Diagnosis Position of Primary)
(-365, -1) for Baseline or (0, 0) for Concurrent unless otherwise stated
(-365, -1)
(-365, -1)
IP, IS, AV, OA, ED
(-365, -1)

Analysis type	Propensity score analysis	
Perform HDPS Analysis	No	
Matching Ratio	1:1	
Matching Caliper Settings	0.01	
	Prior cardiovascular disease (Yes, No)	
Subgroup Analyses	Age groups (00-64, 65+ years)	
	Sex (Male, Female)	
Population used for rematching within subgroups	Total population	

Propensity score analysis
No
1:1
0.01
Prior cardiovascular disease
(Yes, No)
Age groups
(00-64, 65+ years)
Sex
(Male, Female)
Total population

cder_mpl2r_wp008 Page 203 of 223



n

cder_mpl2r_wp008



cder_mpl2r_wp008 Page 205 of 223



cder_mpl2r_wp008 Page 206 of 223



cder_mpl2r_wp008 Page 207 of 223



This request utilized the Cohort Identification and Descriptive Analysis (CIDA) module, with Propensity Score Matching (PSM) Analysis, version 7.3.4 to recreate a protocol-based assessment (PBA) of investigation on acute myocardial infarction (AMI) and hospitalized heart failure (hHF) following saxagliptin or sitagliptin use in comparison to long-acting insulin, pioglitazone, and second-generation sulfonylureas using updated data and CIDA features.

Query Period: See specifications for monitoring periods for each comparison

Listed below are Data Partner-specific (DP) end dates for certain monitoring periods when specified below.

DP:	AMI DP-Specific End Date (based on ETL DP Max Date):	hHF DP-Specific End Date (based on ETL DP Max Date):
01	3/31/2014	N/A
	• •	·
02	5/31/2014	1/31/2014
03	12/31/2012	12/31/2012
05	4/30/2014	12/31/2013
06	6/30/2014	3/31/2014
07	1/31/2014	10/31/2013
08	12/31/2012	12/31/2012
10	7/31/2014	N/A
13	6/30/2014	8/30/2013
14	7/31/2014	N/A
15	12/31/2013	9/30/2013
16	6/30/2012	6/30/2012
17	6/30/2012	6/30/2012

Coverage Requirement: Medical and Drug Coverage

Pre-exposure enrollment (days): 12 months (365 days)

Enrollment Gap: 45 days

Sex: Female or Male only

Age Groups: 18-29, 30-44, 45-54, 55-64, 65-74, 75-84, 85+ years

18-64, 65+ years (PS matching only)

Patient-level Return: No
Envelope Macro Use: No
Freeze Data: Yes

cder mpl2r wp008 Page 208 of 223



0 days

	Comparison 10		Comparison 11	
	Exposure of Interest Group	Reference Group	Exposure of Interest Group	Reference Group
Monitoring Period Start	8/1/	/2009	8/1	/2009
Monitoring Period End	DP-specific		DP-specific	
Exposure	Saxagliptin	Long-acting insulins	Saxagliptin	Second-generation sulfonylureas
Incidence with Respect to	Saxagliptin, long-acting insulins	Saxagliptin, long-acting insulins	Saxagliptin, second-generation sulfonylureas	Saxagliptin, second-generation sulfonylureas
Washout (days)	365 days	365 days	365 days	365 days
Exposure Episode Truncation Criteria	Death, Query end date, End of exposure use, Occurrence of first hHF, Use of long-acting insulins	Death, Query end date, End of exposure use, Occurrence of first hHF, Use of saxagliptin	Death, Query end date, End of exposure use, Occurrence of first hHF, Use of second-generation sulfonylureas	Death, Query end date, End of exposure use, Occurrence of first hHF, Use of saxagliptin
Cohort Definition	Only the first valid treatment episode during the query period (01)	Only the first valid treatment episode during the query period (01)	Only the first valid treatment episode during the query period (01)	Only the first valid treatment episo during the query period (01)
Exposure Episode Gap	33% previous days' supply	33% previous days' supply	33% previous days' supply	33% previous days' supply
Exposure Extension Period	12 days	12 days	12 days	12 days
Minimum Episode Duration	1 day	1 day	1 day	1 day
Minimum Days Supplied	1 day	1 day	1 day	1 day
Event/Outcome	hHF	hHF	hHF	hHF
Care Setting/Diagnosis Position	Inpatient Primary (IPP)	IPP	IPP	IPP
Event Incidence with Respect to	hHF or AMI	hHF or AMI	hHF or AMI	hHF or AMI
Event Incidence Criteria Care Setting / Diagnosis Position	IPP	IPP	IPP	IPP
Event Washout (days)	60 days	60 days	60 days	60 days

cder_mpl2r_wp008 Page 209 of 223

0 days

Blackout Period

0 days

0 days



sion	•	Conditions	Diabetes (diagnosis or medication, not including short-acting insulins)	Diabetes (diagnosis or medication, not including short-acting insulins)	Diabetes (diagnosis or medication, not including short-acting insulins)	Diabetes (diagnosis or medication, not including short-acting insulins)
Inclusion/ Exclusion Criteria	[Include or Exclude	Inclusion	Inclusion	Inclusion	Inclusion
		Care Setting/Diagnosis Position	Any	Any	Any	Any
		Lookback Period	(-365, -1)	(-365, -1)	(-365, -1)	(-365, -1)
드		Number of Code Occurrences	1 instance	1 instance	1 instance	1 instance
_		Conditions	Gestational diabetes	Gestational diabetes	Gestational diabetes	Gestational diabetes
usior	 	Include or Exclude	Exclusion	Exclusion	Exclusion	Exclusion
Inclusion/ Exclusion Criteria		Care Setting/Diagnosis Position	Any	Any	Any	Any
ision Cri		Lookback Period	(-365, 0)	(-365, 0)	(-365, 0)	(-365, 0)
Inclu	 -	Number of Code Occurrences	1 instance	1 instance	1 instance	1 instance
Inclusion/ Exclusion Criteria		Conditions	Short-acting insulin use only (defined as: Only one diabetes medication class (see Covariates table) AND this class is a short-acting insulin dispensing)	Short-acting insulin use only (defined as: Only one diabetes medication class (see Covariates table) AND this class is a short-acting insulin dispensing)		
clusion/ E)		Include or Exclude	Exclusion	Exclusion		
	•	Care Setting/Diagnosis Position	Any	Any		
Ľ	Ī	Lookback Period	(-365, -1)	(-365, -1)		
		Number of Code Occurrences	1 instance	1 instance		
		Same Day Dispensing (Days Supplied)	Sum	Sum	Sum	Sum
orithm		Same Day Dispensing (Amount Supplied)	Sum	Sum	Sum	Sum
Stockpiling Algorithm	Ī	Range of Allowable Days Supplied	Max 120 Days (inclusive)	Max 120 Days (inclusive)	Max 120 Days (inclusive)	Max 120 Days (inclusive)
tockpil		Range of Allowable Amount Supplied	N/A	N/A	N/A	N/A
S		Overlap Percentage Processing	Default	Default	Default	Default

cder_mpl2r_wp008 Page 210 of 223

(See Covariates table)



Covariates

inpatient (IP*), outpatient (ambulatory visit (AV*) only) (Stroke (narrow), AMI (narrow), and hHF must have Diagnosis Position of Care Setting/Diagnosis Position Primary) (-365, -1)for Baseline or Covariate Evaluation Window (0, 0)(days) for Concurrent unless otherwise stated **Comorbidity Score Evaluation** (-365, -1)window (days) Medical Utilization Evaluation (-365, -1)Window IP, Inpatient stay (IS), AV, Other ambulatory visit (OA), Emergency department Medical Utilization Care setting (ED) **Drug Utilization Evaluation** (-365, -1)Window

(See Covariates table)
inpatient (IP*), outpatient (ambulatory visit (AV*) only) (Stroke (narrow), AMI (narrow), and hHF must have Diagnosis Position of Primary)
(-365, -1) for Baseline or (0, 0) for Concurrent unless otherwise stated
(-365, -1)
(-365, -1)
IP, IS, AV, OA, ED
(-365, -1)

Analysis type	Propensity score analysis No 1:1		
Perform HDPS Analysis			
Matching Ratio			
Matching Caliper Settings	0.01		
	Prior cardiovascular disease (Yes, No)		
Subgroup Analyses	Age groups (00-64, 65+ years)		
	Sex (Male, Female)		
Population used for rematching within subgroups	Total population		

Propensity score analysis
No
1:1
0.01
Prior cardiovascular disease (Yes, No)
Age groups (00-64, 65+ years)
Sex (Male, Female)
Total population

Propensity Score Analysis/Subgroup Analysis



This request utilized the Cohort Identification and Descriptive Analysis (CIDA) module, with Propensity Score Matching (PSM) Analysis, version 7.3.4 to recreate a protocol-based assessment (PBA) of investigation on acute myocardial infarction (AMI) and hospitalized heart failure (hHF) following saxagliptin or sitagliptin use in comparison to long-acting insulin, pioglitazone, and second-generation sulfonylureas using updated data and CIDA features.

Query Period: See specifications for monitoring periods for each comparison

Listed below are Data Partner-specific (DP) end dates for certain monitoring periods when specified below.

AMI DP-Specific End Date (based on ET DP: DP Max Date):		hHF DP-Specific End Date (based on ETL DP Max Date):	
01	3/31/2014	N/A	
02	5/31/2014	1/31/2014	
03	12/31/2012	12/31/2012	
05	05 4/30/2014 12/31/2013		
06	6/30/2014	3/31/2014	
07	1/31/2014	10/31/2013	
08	12/31/2012	12/31/2012	
10	7/31/2014	N/A	
13	6/30/2014	8/30/2013	
14	7/31/2014	N/A	
15	12/31/2013	9/30/2013	
16	6/30/2012	6/30/2012	
17	6/30/2012	6/30/2012	

Coverage Requirement: Medical and Drug Coverage

Pre-exposure enrollment (days): 12 months (365 days)

Enrollment Gap: 45 days

Sex: Female or Male only

Age Groups: 18-29, 30-44, 45-54, 55-64, 65-74, 75-84, 85+ years

18-64, 65+ years (PS matching only)

Patient-level Return: No
Envelope Macro Use: No
Freeze Data: Yes

cder_mpl2r_wp008 Page 212 of 223



	Comparison 12			
	Exposure of Interest Group Reference Grou			
Monitoring Period Start	10/1/2006			
Monitoring Period End	DP-specific			
Exposure	Sitagliptin	Pioglitazone		
Incidence with Respect to	Sitagliptin, pioglitazone	Sitagliptin, pioglitazone		
Washout (days) 365 days		365 days		
Exposure Episode Truncation Criteria Cohort Definition	Death, Query end date, End of exposure use, Occurrence of first hHF, Use of pioglitazone Only the first valid treatment episode	Death, Query end date, End of exposure use, Occurrence of first hHF, Use of sitagliptin Only the first valid treatment episode during the query period (01)		
Exposure Episode Gap	during the query period (01) 33% previous days' supply	33% previous days' supply		
Exposure Extension Period	12 days	12 days		
Minimum Episode Duration	1 day	1 day		
Minimum Days Supplied	1 day	1 day		

Drug/Exposure Definition

Outcome Definition

Comparison 13		
Exposure of Interest Group	Reference Group	
10/1	/2006	
DP-s	pecific	
Sitagliptin	Long-acting insulins	
Sitagliptin, long-acting insulins	Sitagliptin, long-acting insulins	
365 days	365 days	
Death,	Death,	
Query end date,	Query end date,	
End of exposure use,	End of exposure use,	
Occurrence of first hHF,	Occurrence of first hHF,	
Use of long-acting insulins	Use of sitagliptin	
Only the first valid treatment episode during the query period (01)	Only the first valid treatment episode during the query period (01)	
33% previous days' supply	33% previous days' supply	
12 days	12 days	
1 day	1 day	
1 day	1 day	

Event/Outcome	hHF	hHF	
Care Setting/Diagnosis Position	Inpatient Primary (IPP)	IPP	
Event Incidence with Respect to	hHF or AMI	hHF or AMI	
Event Incidence Criteria Care Setting / Diagnosis Position	IPP	IPP	
Event Washout (days)	60 days	60 days	
Blackout Period	0 days	0 days	

hHF	hHF	
IPP	IPP	
hHF or AMI	hHF or AMI	
IPP	IPP	
60 days	60 days	
0 days	0 days	

cder_mpl2r_wp008 Page 213 of 223



_		Conditions	Diabetes (diagnosis or medication,	Diabetes (diagnosis or medication, not	Diabetes (diagnosis or medication,	Diabetes (diagnosis or medication, not
Isiol			not including short-acting insulins)	including short-acting insulins)	not including short-acting insulins)	including short-acting insulins)
xclu		Include or Exclude	Inclusion	Inclusion	Inclusion	Inclusion
Inclusion/ Exclusion Criteria		Care Setting/Diagnosis Position	Any	Any	Any	Any
nclus		Lookback Period	(-365, -1)	(-365, -1)	(-365, -1)	(-365, -1)
_	L	Number of Code Occurrences	1 instance	1 instance	1 instance	1 instance
uo		Conditions	Gestational diabetes	Gestational diabetes	Gestational diabetes	Gestational diabetes
clusi		Include or Exclude	Exclusion	Exclusion	Exclusion	Exclusion
Inclusion/ Exclusion Criteria		Care Setting/Diagnosis Position	Any	Any	Any	Any
clusi		Lookback Period	(-365, 0)	(-365, 0)	(-365, 0)	(-365, 0)
<u>=</u>		Number of Code Occurrences	1 instance	1 instance	1 instance	1 instance
Inclusion/ Exclusion Criteria		Conditions	Congestive heart failure	Congestive heart failure	Short-acting insulin use only (defined as: Only one diabetes medication class (see Covariates table) AND this class is a short-acting insulin dispensing)	Short-acting insulin use only (defined as: Only one diabetes medication class (see Covariates table) AND this class is a short-acting insulin dispensing)
n/E	•	Include or Exclude	Exclusion	Exclusion	Exclusion	Exclusion
nclusio		Care Setting/Diagnosis Position	Any	Any	Any	Any
_		Lookback Period	(-365, -1)	(-365, -1)	(-365, -1)	(-365, -1)
	L	Number of Code Occurrences	1 instance	1 instance	1 instance	1 instance
_	Γ	Same Day Dispensing (Days Supplied)	Sum	Sum	Sum	Sum
orithn		Same Day Dispensing (Amount Supplied)	Sum	Sum	Sum	Sum
Stockpiling Algorithm		Range of Allowable Days Supplied	Max 120 Days (inclusive)	Max 120 Days (inclusive)	Max 120 Days (inclusive)	Max 120 Days (inclusive)
tockpi		Range of Allowable Amount Supplied	N/A	N/A	N/A	N/A
S		Overlap Percentage Processing	Default	Default	Default	Default
		-		-	-	

cder_mpl2r_wp008 Page 214 of 223



core
S
idit,
ą
Comorl
5
2
tion/(
at
∺
≓
S
æ
Covariates/
Š
ပ
aseline
<u>:=</u>
ase
ä

Propensity Score Analysis/Subgroup Analysis

Covariates	(See Covariates table)	
Care Setting/Diagnosis Position	inpatient (IP*), outpatient (ambulatory visit (AV*) only) (Stroke (narrow), AMI (narrow), and hHF must have Diagnosis Position of	
	Primary)	
	(-365, -1)	
	for Baseline	
Covariate Evaluation Window	or	
(days)	(0, 0)	
	for Concurrent	
	unless otherwise stated	
Comorbidity Score Evaluation window (days)	(-365, -1)	
Medical Utilization Evaluation Window	(-365, -1)	
Medical Utilization Care setting	IP, Inpatient stay (IS), AV, Other ambulatory visit (OA), Emergency department (ED)	
Drug Utilization Evaluation Window	(-365, -1)	

(See Covariates table)
inpatient (IP*), outpatient (ambulatory visit (AV*) only) (Stroke (narrow), AMI (narrow), and hHF must have Diagnosis Position of Primary)
(-365, -1) for Baseline or (0, 0) for Concurrent unless otherwise stated
(-365, -1)
(-365, -1)
IP, IS, AV, OA, ED
(-365, -1)

Analysis type	Propensity score analysis	
Perform HDPS Analysis	No	
Matching Ratio	1:1	
Matching Caliper Settings	0.01	
	Prior cardiovascular disease (Yes, No)	
Subgroup Analyses	Age groups (00-64, 65+ years)	
	Sex (Male, Female)	
Population used for rematching within subgroups	Total population	

Propensity score analysis
No
1:1
0.01
Prior cardiovascular disease
(Yes, No)
Age groups
(00-64, 65+ years)
_
Sex
(Male, Female)
Total population

cder_mpl2r_wp008 Page 215 of 223



This request utilized the Cohort Identification and Descriptive Analysis (CIDA) module, with Propensity Score Matching (PSM) Analysis, version 7.3.4 to recreate a protocol-based assessment (PBA) of investigation on acute myocardial infarction (AMI) and hospitalized heart failure (hHF) following saxagliptin or sitagliptin use in comparison to long-acting insulin, pioglitazone, and second-generation sulfonylureas using updated data and CIDA features.

Query Period: See specifications for monitoring periods for each comparison

Listed below are Data Partner-specific (DP) end dates for certain monitoring periods when specified below.

DP:	AMI DP-Specific End Date (based on ETL DP Max Date):	hHF DP-Specific End Date (based on ETL DP Max Date):
01	3/31/2014	N/A
02	5/31/2014	1/31/2014
03	12/31/2012	12/31/2012
05	4/30/2014	12/31/2013
06	6/30/2014	3/31/2014
07	1/31/2014	10/31/2013
08	12/31/2012	12/31/2012
10	7/31/2014	N/A
13	6/30/2014	8/30/2013
14	7/31/2014	N/A
15	12/31/2013	9/30/2013
16	6/30/2012	6/30/2012
17	6/30/2012	6/30/2012

Coverage Requirement: Medical and Drug Coverage

Pre-exposure enrollment (days): 12 months (365 days)

Enrollment Gap: 45 days

Sex: Female or Male only

Age Groups: 18-29, 30-44, 45-54, 55-64, 65-74, 75-84, 85+ years

18-64, 65+ years (PS matching only)

Patient-level Return: No Envelope Macro Use: No

cder_mpl2r_wp008 Page 216 of 223

cder_mpl2r_wp008



Freeze	Data:	Yes
--------	-------	-----

		Comparison 14				
		Exposure of Interest Group	Reference Group			
	Monitoring Period Start	10/1/2006				
	Monitoring Period End	DP-specific				
	Exposure	Sitagliptin	Second-generation sulfonylureas			
	Incidence with Respect to	Sitagliptin, second-generation sulfonylureas	Sitagliptin, second-generation sulfonylureas			
	Washout (days)	365	365			
	Exposure Episode Truncation Criteria	Death, Query end date, End of exposure use, Occurrence of first hHF, Use of second-generation sulfonylureas	Death, Query end date, End of exposure use, Occurrence of first hHF, Use of sitagliptin			
	Cohort Definition	Only the first valid treatment episode during the query period (01)	Only the first valid treatment episode during the query period (02			
	Exposure Episode Gap	33% previous days' supply	33% previous days' supply			
	Exposure Extension Period	12 days	12 days			
	Minimum Episode Duration	1 day	1 day			
_	Minimum Days Supplied	1 day	1 day			
_	Event/Outcome	hHF	hHF			
	Care Setting/Diagnosis Position	Inpatient Primary (IPP)	IPP			
	Event Incidence with Respect to	hHF or AMI	hHF or AMI			
	Event Incidence Criteria Care Setting / Diagnosis Position	IPP	IPP			
	Event Washout (days)	60	60			



	Conditions	Diabetes (diagnosis or medication, not including short-acting insulins)	Diabetes (diagnosis or medication, not including short-acting insulin
<u>8</u>	Include or Exclude	Inclusion	Inclusion
criteria	Care Setting/Diagnosis Position	Any	Any
	Lookback Period	(-365, -1)	(-365, -1)
	Number of Code Occurrences	1 instance	1 instance
<u>.</u>	Conditions	Gestational diabetes	Gestational diabetes
riter	Include or Exclude	Exclusion	Exclusion
Exclusion Criteria	Care Setting/Diagnosis Position	Any	Any
lusic	Lookback Period	(-365, 0)	(-365, 0)
EX	Number of Code Occurrences	1 instance	1 instance
	•		
eria	Conditions		
Crite	Include or Exclude		
on (Care Setting/Diagnosis Position		
Exclusion Criteria	Lookback Period		
Ă	Number of Code Occurrences		
	Same Day Dispensing	1	
	(Days Supplied)	Sum	Sum
Stockpiling Algorithm	Same Day Dispensing (Amount Supplied)	Sum	Sum
)	Range of Allowable Days Supplied	Max 120 Days (inclusive)	Max 120 Days (inclusive)
	Range of Allowable Amount Supplied	N/A	N/A
1	Overlap Percentage Processing	Default	Default

cder_mpl2r_wp008 Page 218 of 223

Baseline Covariates/Utilization/Comorbidity Score	
ity Score Analysis/Subgroup Analysis	

Covariates	(See Covariates table)	
Care Setting/Diagnosis Position	inpatient (IP*), outpatient (ambulatory visit (AV*) only) (Stroke (narrow), AMI (narrow), and hHF must have Diagnosis Position of Primary)	
Covariate Evaluation Window (days)	(-365, -1) for Baseline or (0, 0) for Concurrent unless otherwise stated	
Comorbidity Score Evaluation window (days)	(-365, -1)	
Medical Utilization Evaluation Window	(-365, -1)	
Medical Utilization Care setting	IP, Inpatient stay (IS), AV, Other ambulatory visit (OA), Emergency deaprtment (ED)	
Drug Utilization Evaluation Window	(-365, -1)	

Analysis type	Propensity score analysis	
Perform HDPS Analysis	No	
Matching Ratio	1:1	
Matching Caliper Settings	0.01	
	Prior cardiovascular disease (Yes, No)	
Subgroup Analyses	Age groups (00-64, 65+ years)	
	Sex (Male, Female)	
Population used for rematching within subgroups	Total population	



Appendix I. List and Definition of Covariates Appearing in Table 1, Propensity Score Model (PSM), or Subgroup Definition in All Comparisons, All Analyses and Outcomes

Group	Covariate	Code Type	Care Setting	Form	Time (days)	Analysis
Prior Cardiovascular Disease	Prior acute myocardial infarction (AMI) (broad)	Diagnosis (Dx), Procedure (Px)	Inpatient (IP*), Ambulatory visit (AV*)	Categorical	(-365, -61)	No PS model
Prior Cardiovascular Disease	Prior acute myocardial infarction (AMI) (narrow)	Dx, Px	Inpatient primary (IPP)	Categorical	(-365, -61)	PS model
Prior Cardiovascular Disease	All prior acute myocardial infarction (AMI) (broad)	Dx, Px	IP*, AV*	Categorical	(-365, -1)	No PS model
Prior Cardiovascular Disease	Prior hospitalized heart failure (hHF)	Dx, Px	IPP	Categorical	(-365, -61)	hHF outcome only
Prior Cardiovascular Disease	Other ischemic heart disease	Dx, Px	IP*, AV*	Categorical	(-365, -1)	PS model
Prior Cardiovascular Disease	Heart failure	Dx, Px	IP*, AV*	Categorical	(-365, -1)	PS model
Prior Cardiovascular Disease	Other heart disease	Dx, Px	IP*, AV*	Categorical	(-365, -1)	PS model
Prior Cardiovascular Disease	Stroke (broad)	Dx, Px	IP*, AV*	Categorical	(-365, -1)	PS model
Prior Cardiovascular Disease	Stroke (narrow)	Dx, Px	IPP	Categorical	(-365, -1)	PS model
Prior Cardiovascular Disease	Peripheral arterial disease	Dx, Px	IP*, AV*	Categorical	(-365, -1)	PS model
Prior Cardiovascular Disease	All coronary revascularization procedures (see below)	Dx, Px	IP*, AV*	Categorical	(-365, -1)	PS model
Prior Cardiovascular Disease	Coronary artery bypass graft	Dx, Px	IP*, AV*	Categorical	(-365, -1)	No PS model
Prior Cardiovascular Disease	Percutaneous coronary intervention	Dx, Px	IP*, AV*	Categorical	(-365, -1)	No PS model
Prior Cardiovascular Disease	All carotid revascularization procedures (see below)	Dx, Px	IP*, AV*	Categorical	(-365, -1)	PS model
Prior Cardiovascular Disease	Carotid endarterectomy, stenting, angioplasty, or atherectomy	Dx, Px	IP*, AV*	Categorical	(-365, -1)	No PS model
Prior Cardiovascular Disease	Carotid bypass	Dx, Px	IP*, AV*	Categorical	(-365, -1)	No PS model
Prior Cardiovascular Disease	All lower extremity revascularization (see below)	Dx, Px	IP*, AV*	Categorical	(-365, -1)	PS model
Prior Cardiovascular Disease	Lower extremity endarterectomy, stenting, angioplasty, or atherectomy	Dx, Px	IP*, AV*	Categorical	(-365, -1)	No PS model
Prior Cardiovascular Disease	Lower extremity bypass	Dx, Px	IP*, AV*	Categorical	(-365, -1)	No PS model
Prior Cardiovascular Disease	Lower extremity amputation	Dx, Px	IP*, AV*	Categorical	(-365, -1)	No PS model
Prior Cardiovascular Disease	All prior cardiovascular disease covariates	Dx, Px	IP*, AV*	Categorical	(-365, -1)	Subgroup definition
Comorbidities	Asthma	Dx, Px	IP*, AV*	Categorical	(-365, -1)	PS model
Comorbidities	Cancer (excluding non-melanoma skin cancer)	Dx, Px	IP*, AV*	Categorical	(-365, -1)	PS model
Comorbidities	Chronic kidney disease (excluding ESRD)	Dx, Px	IP*, AV*	Categorical	(-365, -1)	PS model
Comorbidities	Chronic obstructive pulmonary disease	Dx, Px	IP*, AV*	Categorical	(-365, -1)	PS model
Comorbidities	Dementia	Dx, Px	IP*, AV*	Categorical	(-365, -1)	PS model
Comorbidities	Depression	Dx, Px	IP*, AV*	Categorical	(-365, -1)	PS model
Comorbidities	End stage renal disease (ESRD)	Dx, Px	IP*, AV*	Categorical	(-365, -1)	PS model

cder_mpl2r_wp008 Page 220 of 223



Appendix I. List and Definition of Covariates Appearing in Table 1, Propensity Score Model (PSM), or Subgroup Definition in All Comparisons, All Analyses and Outcomes

Group	Covariate	Code Type	Care Setting	Form	Time (days)	Analysis
Comorbidities	Fracture	Dx, Px	IP*, AV*	Categorical	(-365, -1)	PS model
Comorbidities	HIV/AIDS	Dx, Px	IP*, AV*	Categorical	(-365, -1)	PS model
Comorbidities	Hyperlipidemia or lipid disorder	Dx, Px	IP*, AV*	Categorical	(-365, -1)	PS model
Comorbidities	Hypertension	Dx, Px	IP*, AV*	Categorical	(-365, -1)	PS model
Comorbidities	Hypoglycemia	Dx, Px	IP*, AV*	Categorical	(-365, -1)	PS model
Comorbidities	Obesity (or weight gain)	Dx, Px	IP*, AV*	Categorical	(-365, -1)	PS model
Comorbidities	Osteoporosis	Dx, Px	IP*, AV*	Categorical	(-365, -1)	PS model
Comorbidities	Peripheral neuropathy	Dx, Px	IP*, AV*	Categorical	(-365, -1)	PS model
Comorbidities	Tobacco use	Dx, Px	IP*, AV*	Categorical	(-365, -1)	PS model
Comorbidities	All comorbidity covariates	Dx, Px	IP*, AV*	Categorical	(-365, -1)	No PS model
Anti-Diabetics	Alpha-glucosidase inhibitors	Rx	N/A	Categorical	(-365, -1)	PS model
Anti-Diabetics	Biguanides	Rx	N/A	Categorical	(-365, -1)	PS model
Anti-Diabetics	Other dipeptidyl peptidase 4 (DPP-4) inhibitors	Rx	N/A	Categorical	(-365, -1)	PS model
Anti-Diabetics	Meglitinides	Rx	N/A	Categorical	(-365, -1)	PS model
Anti-Diabetics	Saxagliptin*	Rx	N/A	Categorical	(-365, -1)	PS model
Anti-Diabetics	Sitagliptin*	Rx	N/A	Categorical	(-365, -1)	PS model
Anti-Diabetics	Pioglitazone*	Rx	N/A	Categorical	(-365, -1)	PS model
Anti-Diabetics	First-generation sulfonylureas	Rx	N/A	Categorical	(-365, -1)	PS model
Anti-Diabetics	Second-generation sulfonylureas*	Rx	N/A	Categorical	(-365, -1)	PS model
Anti-Diabetics	Long-acting insulins*	Rx	N/A	Categorical	(-365, -1)	PS model
Anti-Diabetics	Short-acting insulins	Rx	N/A	Categorical	(-365, -1)	PS model
Anti-Diabetics	Other thiazolidinediones	Rx	N/A	Categorical	(-365, -1)	PS model
Anti-Diabetics	Other anti-diabetics (Canagliflozin, GLP-1 analogues, amylin analog-type)	Rx	N/A	Categorical	(-365, -1)	PS model
Anti-Diabetics	All anti-diabetics	Rx	N/A	Categorical	(-365, -1)	No PS model
Anti-Hypertensive Agents	Angiotensin-converting enzyme (ACE) inhibitors	Rx	N/A	Categorical	(-365, -1)	PS model
Anti-Hypertensive Agents	Alpha blockers	Rx	N/A	Categorical	(-365, -1)	PS model
Anti-Hypertensive Agents	Angiotensin receptor blockers	Rx	N/A	Categorical	(-365, -1)	PS model
Anti-Hypertensive Agents	Beta blockers	Rx	N/A	Categorical	(-365, -1)	PS model
Anti-Hypertensive Agents	Calcium channel blockers	Rx	N/A	Categorical	(-365, -1)	PS model
Anti-Hypertensive Agents	Direct vasodilators	Rx	N/A	Categorical	(-365, -1)	PS model
Anti-Hypertensive Agents	Loop diuretics	Rx	N/A	Categorical	(-365, -1)	PS model
Anti-Hypertensive Agents	Aldosterone receptor agonists (ARAs)	Rx	N/A	Categorical	(-365, -1)	PS model

cder_mpl2r_wp008 Page 221 of 223



Appendix I. List and Definition of Covariates Appearing in Table 1, Propensity Score Model (PSM), or Subgroup Definition in All Comparisons, All Analyses and Outcomes

Group	Covariate	Code Type	Care Setting	Form	Time (days)	Analysis
Anti-Hypertensive Agents	Non-ARA potassium sparing diuretics	Rx	N/A	Categorical	(-365, -1)	PS model
Anti-Hypertensive Agents	Thiazide diuretics	Rx	N/A	Categorical	(-365, -1)	PS model
Anti-Hypertensive Agents	Renin inhibitors	Rx	N/A	Categorical	(-365, -1)	PS model
Anti-Hypertensive Agents	Central alpha-2 receptor agonists (clonidine, all combinations)	Rx	N/A	Categorical	(-365, -1)	PS model
Anti-Hypertensive Agents	Reserpine and derivatives	Rx	N/A	Categorical	(-365, -1)	PS model
Anti-Hypertensive Agents	All anti-hypertensive agents	Rx	N/A	Categorical	(-365, -1)	No PS model
Lipid-Lowering Agents	Lipid-lowering agents	Rx	N/A	Categorical	(-365, -1)	PS model
Anti-Diabetics Concurrent	Alpha-glucosidase inhibitors	Rx	N/A	Categorical	(0, 0)	PS model
Anti-Diabetics Concurrent	Biguanides	Rx	N/A	Categorical	(0, 0)	PS model
Anti-Diabetics Concurrent	Other DPP-4 inhibitors	Rx	N/A	Categorical	(0, 0)	PS model
Anti-Diabetics Concurrent	Meglitinides	Rx	N/A	Categorical	(0, 0)	PS model
Anti-Diabetics Concurrent	Saxagliptin*	Rx	N/A	Categorical	(0, 0)	PS model
Anti-Diabetics Concurrent	Sitagliptin*	Rx	N/A	Categorical	(0, 0)	PS model
Anti-Diabetics Concurrent	Pioglitazone*	Rx	N/A	Categorical	(0, 0)	PS model
Anti-Diabetics Concurrent	First-generation sulfonylureas	Rx	N/A	Categorical	(0, 0)	PS model
Anti-Diabetics Concurrent	Second-generation sulfonylureas*	Rx	N/A	Categorical	(0, 0)	PS model
Anti-Diabetics Concurrent	Long-acting insulins*	Rx	N/A	Categorical	(0, 0)	PS model
Anti-Diabetics Concurrent	Short-acting insulins	Rx	N/A	Categorical	(0, 0)	PS model
Anti-Diabetics Concurrent	Other thiazolidinediones	Rx	N/A	Categorical	(0, 0)	PS model
Anti-Diabetics Concurrent	Other anti-diabetics (Canagliflozin, GLP-1 analogues, amylin analog-type)	Rx	N/A	Categorical	(0, 0)	PS model
Anti-Diabetes Concurrent	All anti-diabetics	Rx	N/A	Categorical	(0, 0)	No PS model
Anti-Hypertensive Agents Concurrent	Angiotensin-converting enzyme inhibitors	Rx	N/A	Categorical	(0, 0)	PS model
Anti-Hypertensive Agents Concurrent	Alpha blockers	Rx	N/A	Categorical	(0, 0)	PS model
Anti-Hypertensive Agents Concurrent	Angiotensin receptor blockers	Rx	N/A	Categorical	(0, 0)	PS model
Anti-Hypertensive Agents Concurrent	Beta blockers	Rx	N/A	Categorical	(0, 0)	PS model
Anti-Hypertensive Agents Concurrent	Calcium channel blockers	Rx	N/A	Categorical	(0, 0)	PS model
Anti-Hypertensive Agents Concurrent	Direct vasodilators	Rx	N/A	Categorical	(0, 0)	PS model
Anti-Hypertensive Agents Concurrent	Loop diuretics	Rx	N/A	Categorical	(0, 0)	PS model
Anti-Hypertensive Agents Concurrent	Aldosterone receptor agonists (ARAs)	Rx	N/A	Categorical	(0, 0)	PS model
Anti-Hypertensive Agents Concurrent	Non-ARA potassium sparing diuretics	Rx	N/A	Categorical	(0, 0)	PS model
Anti-Hypertensive Agents Concurrent	Thiazide diuretics	Rx	N/A	Categorical	(0, 0)	PS model
Anti-Hypertensive Agents Concurrent	Renin inhibitors	Rx	N/A	Categorical	(0, 0)	PS model

cder_mpl2r_wp008 Page 222 of 223



Appendix I. List and Definition of Covariates Appearing in Table 1, Propensity Score Model (PSM), or Subgroup Definition in All Comparisons, All Analyses and Outcomes

Group	Covariate	Code Type	Care Setting	Form	Time (days)	Analysis
Anti-Hypertensive Agents Concurrent	Central alpha-2 receptor agonists (clonidine, all combinations)	Rx	N/A	Categorical	(0, 0)	PS model
Anti-Hypertensive Agents Concurrent	Reserpine and derivatives	Rx	N/A	Categorical	(0, 0)	PS model
Anti-Hypertensive Agents Concurrent	All anti-hypertensive agents	Rx	N/A	Categorical	(0, 0)	No PS model
Lipid-Lowering Agents Concurrent	Lipid-lowering agents	Rx	N/A	Categorical	(0, 0)	PS model
Demographics	Age	N/A	N/A	Continuous	N/A	PS model
Demographics	Sex	N/A	N/A	Categorical	N/A	PS model
Demographics	Calendar year	N/A	N/A	Categorical	N/A	PS model
Utilization	Non-acute institutional stay (IS visit) during prior year	N/A	N/A	Categorical	(-365, -1)	PS model
Utilization	Any hospitalization (IP visit) within prior 30 days	N/A	N/A	Categorical	(-30, -1)	PS model
Utilization	Any hospitalization (IP visit) 31-365 days	N/A	N/A	Categorical	(-365, -31)	PS model
Utilization	Any ED visit within prior 30 days	N/A	N/A	Categorical	(-30, -1)	PS model
Utilization	Any ED visit 31-365 days before	N/A	N/A	Categorical	(-365, -31)	PS model
Utilization	Number of outpatient (AV) visits in prior year	N/A	N/A	Continuous	(-365, -1)	PS model
Utilization	Number of unique medications dispensed in prior year	N/A	N/A	Continuous	(-365, -1)	PS model

All covariates listed will appear in Table 1 output

The notes below applies to both baseline and concurrent covariates.

Red indicates these covariates were grouped into aggregate "other" group for respective group for propensity score (PS) model.

- Other anti-diabetics (Replication): Alpha glucosidase inhibitors, DPP-4, meglitinides, first-generation sulfonylureas, saxagliptin, other anti-diabetics (Canagliflozin, GLP-1 analogues, amylin analog-type). Note that saxagliptin is not included in this aggregate covariate for analyses where saxagliptin is the exposure of interest.
- Other anti-hypertensives: Central alpha-2 receptor agonists, alpha blockers, aldosterone receptor antagonists, potassium sparing diuretics, loop diuretics, direct vasodilators, renin inhibitors, reserpine and derivatives

Final anti-diabetic covariates to be used in "Replication" PS model: Biguanides, short-acting insulins, thiazolidinediones, exposure anti-diabetics*, other anti-diabetics (as defined in the row above)

Final anti-hypertensive covariates to be used in both PS model: ACE-inhibitors, angiotensin receptor blockers, beta blockers, calcium channel blockers, thiazide diuretics, other anti-hypertensives (as defined in the row above)

*Treatment drugs are only included in PS model if **not** part of treatment-comparator pair. For example, saxagliptin-insulin would have sitagliptin, pioglitazone, and sulfonylureas, but not long-acting insulins, within PS model.

cder mpl2r wp008 Page 223 of 223