

#### Disclaimer

The following report(s) provides findings from an FDA-initiated query using Sentinel. While Sentinel queries may be undertaken to assess potential medical product safety risks, they may also be initiated for various other reasons. Some examples include determining a rate or count of an identified health outcome of interest, examining medical product use, exploring the feasibility of future, more detailed analyses within Sentinel, and seeking to better understand Sentinel capabilities.

Data obtained through Sentinel are intended to complement other types of evidence such as preclinical studies, clinical trials, postmarket studies, and adverse event reports, all of which are used by FDA to inform regulatory decisions regarding medical product safety. The information contained in this report is provided as part of FDA's commitment to place knowledge acquired from Sentinel in the public domain as soon as possible. Any public health actions taken by FDA regarding products involved in Sentinel queries will continue to be communicated through existing channels.

FDA wants to emphasize that the fact that FDA has initiated a query involving a medical product and is reporting findings related to that query does not mean that FDA is suggesting health care practitioners should change their prescribing practices for the medical product or that patients taking the medical product should stop using it. Patients who have questions about the use of an identified medical product should contact their health care practitioners.

The following report contains a description of the request, request specifications, and results from the modular program. If you are using a web page screen reader and are unable to access this document, please contact the Sentinel Operations Center for assistance at info@sentinelsystem.org.



Request ID: cder mpl2r wp011 nsdp v01

**Request Description:** The goal of this request was to assess the risk of acute myocardial infarction (AMI) and hospitalized heart failure (hHF) following saxagliptin or sitagliptin use in comparison to one another, to long-acting insulins, to pioglitazone, and to second-generation sulfonylureas in the Sentinel Distributed Database (SDD).

The request had two components: the "replication" analysis aimed to recreate the final analysis from a protocol-based assessment (PBA) of these diabetes drug exposures and health outcomes, while the "updated" analysis featured the same drug comparisons and outcomes but was run on the latest available data and accounted for present-day drugs and analysis tool capabilities.<sup>1,2,3</sup>

Following is a list of reports for the "updated" analysis. The report contained in this file is bolded.

Report 1 investigates AMI incidence among new users of saxagliptin and comparator drugs under "updated" analytic conditions.

Report 2 investigates AMI incidence among new users of sitagliptin and comparator drugs under "updated" analytic conditions

Report 3 investigates hHF incidence among new users of saxagliptin and comparator drugs under "updated" analytic conditions.

Report 4 investigates hHF incidence among new users of sitagliptin and comparator drugs under "updated" analytic conditions.

<u>Sentinel Routine Querying Module:</u> Cohort Identification and Descriptive Analysis (CIDA) module, with Propensity Score Analysis, version 7.3.4

<u>Data Source:</u> We used data from August 1, 2009 - September 30, 2015 from 16 Data Partners contributing to the SDD. We distributed this request on July 29, 2019. See Appendix A for a list of dates of available data for each Data Partner.

<u>Study Design:</u> This query used a retrospective new-user cohort design. We reported effect estimates for overall populations and for subgroups defined by prior diagnosis of cardiovascular disease (CVD) status, sex, and age group.

<u>Exposures of Interest:</u> The five exposures of interest for this report were paired below into four comparisons. We defined each exposure using National Drug Codes (NDCs). Please see Appendix B for generic names of medical products used to define exposures in this request.

Comparison 1: Saxagliptin vs. sitagliptin

Comparison 2: Saxagliptin vs. pioglitazone

Comparison 3: Saxagliptin vs. long-acting insulins

Comparison 4: Saxagliptin vs. second-generation sulfonylureas

Cohort Eligibility Criteria: We included individuals in our analysis if they were continuously enrolled in health plans with medical and drug coverage for at least 365 days prior to their first qualifying (index) dispensing date, during which gaps in coverage of up to 45 days were allowed. We excluded members who had claims (NDCs) indicating use of either saxagliptin or the comparator drug in the 365 days prior to their index date. Generic names of medical products for incidence criteria are shown in Appendix B. We restricted our analysis to patients classified as male or female sex (excluding "other" and "missing") who were at least 18 years of age at index. We reported outcomes according to the following age categories: 18-29, 30-44, 45-54, 55-64, 65-74, 75-84, and 85 years or greater. This analysis captured only the first valid index date during the query period.

cder\_mpl2r\_wp011 Page 1 of 259



Inclusion and Exclusion Criteria: For all comparisons, we included patients with either a diabetes diagnosis or a non-short-acting insulin diabetes medication dispensing in the 365 days prior to the index dispensing date. We excluded patients with gestational diabetes, defined as a female patient with a diagnosis signaling pregnancy (such as delivery, miscarriage, or ongoing pregnancy) on the index date or in the 365 days prior to index date (in addition to the aforementioned diabetes diagnosis inclusion criterion). For the pioglitazone comparison only, we additionally excluded individuals with evidence of congestive heart failure in the 365 days prior to index. For the long-acting insulin comparison only, we additionally excluded patients with no diabetes medication other than short-acting insulin in the 365 days prior to index. We defined all inclusion and exclusion criteria using International Classification of Diseases, Ninth Revision, Clinical Modification (ICD-9-CM) diagnosis codes and National Drug Codes (NDCs). Please see Appendix C for a list of diagnosis codes and Appendix D for generic names of medical products used to define inclusions and exclusions in this request.

<u>Stockpiling Algorithm</u>: For same-day dispensings of the same stockpiling group, we set the number of days supplied to equal the sum of days supplied over these dispensings. We handled the amount supplied value for same-day dispensings in the same way. In situations where a dispensing occurred during the supply period for the previous dispensing, we pushed forward the date of this dispensing as if there were no overlap between consecutive dispensing's days supplied. Finally, we only allowed a dispensing to contribute a maximum of 120 days to an episode.

<u>Follow-Up Time</u>: Follow-up time began on the date of first dispensing and continued for the duration of the exposure episode. We defined exposure episode length using outpatient pharmacy dispensings' days supplied values to create a sequence of continuous exposure. We considered exposure episodes to be continuous across dispensings if gaps in days supplied were less than 33% of the previous dispensing length. Follow-up continued until the last day supplied plus a 12-day extension period, or until the first occurrence of any of the following: 1) disenrollment; 2) death; 3) the end of the query period; 4) the outcome of interest; or 5) use of the comparison drug.

<u>Outcome of Interest:</u> The outcome of interest for this was AMI. We defined the outcome as a primary diagnosis in an inpatient (IP) encounter using ICD-9-CM discharge diagnosis codes. We excluded patients from the analysis if they had a primary diagnosis of AMI in an IP encounter in the 60 days prior to their index date. See Appendix E for a list of ICD-9-CM diagnosis codes used to define AMI in this request.

<u>Patient Characteristics:</u> We generated covariates for three purposes: 1) to describe the characteristics of our analytic cohorts; 2) to include in our propensity score (PS) model; and 3) to define subgroups for stratified analyses by presence of prior CVD conditions. We defined the baseline period for descriptive variables as the 365 days prior to the exposure of interest, not including the index date, except in describing prior AMI, prior hHF, and prior encounters (see details below). We also reported concurrent use of drugs, defined as evidence of use on index date.

#### Descriptive and propensity score, baseline only

We assessed the following covariates during only the baseline period and included them in our PS models: age, sex, year of treatment initiation, Combined Comorbidity Index<sup>4</sup>, prior AMI in the past 61-365 days (narrow definition), other ischemic heart disease, congestive heart failure, other heart disease, stroke (broad definition), stroke (narrow definition), peripheral arterial disease, coronary revascularization procedures (defined as coronary artery bypass graft or percutaneous coronary intervention), carotid revascularization procedures (defined as carotid bypass or carotid endarterectomy, stenting, angioplasty or atherectomy), lower extremity revascularization (defined as lower extremity bypass, lower extremity amputation, lower extremity endarterectomy, stenting, angioplasty or atherectomy), asthma, cancer (excluding non-melanoma skin cancer), chronic kidney disease (excluding end-stage renal disease), chronic obstructive pulmonary disease, dementia, depression, end-stage renal disease, fracture, human immunodeficiency virus or acquired immunodeficiency syndrome, hyperlipidemia or lipid disorder, hypertension, hypoglycemia, obesity (or weight gain), osteoporosis, peripheral neuropathy, tobacco use, non-acute institutional stay (IS encounter) in prior year, any hospitalization (IP encounter) within prior 30 days, any hospitalization within past 31-365 days, any emergency department (ED encounter) visit within prior 30 days, any emergency department visit within prior 31-365 days, number of outpatient visits (AV encounter) in prior year, and number of unique medications dispensed in prior year.

cder mpl2r wp011 Page 2 of 259



#### Descriptive and propensity score, baseline and concurrent use

We assessed the following drug use covariates during the baseline period and, separately, on index date only. We included both baseline and index values of these variables in our PS models: alpha-glucosidase inhibitors, biguanides, other dipeptidyl peptidase-4 (DPP-4) inhibitors, meglitinides, saxagliptin, sitagliptin, pioglitazone, first-generation sulfonylureas, second-generation sulfonylureas, long-acting insulin, short-acting insulin, other thiazolidinediones, other anti-diabetics (defined as glucagon-like peptide-1 (GLP-1) analogues, amylin analog-types or canagliflozin), angiotensin-converting enzyme (ACE) inhibitors, alpha blockers, angiotensin receptor blockers (ARB), beta blockers, calcium channel blockers, direct vasodilators, loop diuretics, aldosterone receptor agonists (ARAs), non-ARA potassium sparing diuretics, thiazide diuretics, renin inhibitors, central alpha-2 receptor agonists, reserpine and derivatives, and lipid-lowering agents. We included in each PS model all exposure drugs of interest other than the treatment and comparator under assessment. For example, the PS model for the saxagliptin versus long-acting insulin comparison included sitagliptin, pioglitazone, and second-generation sulfonylureas, but not long-acting insulins. Saxagliptin is an exception to this, and its handling is detailed below.

Additionally, we grouped a selection of antidiabetic agents into two aggregate "other anti-diabetics" variables based on the previous PBA, one describing use during the baseline period and one describing use on index day. We included both variables in our PS model. These aggregate variables included: alpha-glucosidase inhibitors, other DPP-4 inhibitors, meglitinides, first-generation sulfonylureas, saxagliptin, and other anti-diabetics (defined as GLP-1 analogues, amylin analog-types or canagliflozin). In analyses where saxagliptin was an exposure of interest, we did not include saxagliptin in the definitions of "other anti-diabetics" at baseline or at index.

Similarly, we identified use of the following anti-hypertensive drugs and grouped them into two aggregate variables, one describing use during the baseline period and one describing use on index day. We included both variables in our PS model. The aggregate variables include: central alpha-2 receptor agonists, alpha blockers, ARAs, potassium sparing diuretics, loop diuretics, direct vasodilators, renin inhibitors, reserpine and derivatives, and direct vasodilators.

#### Descriptive only, baseline only

We assessed the following descriptive variables during the baseline period only and did not include them in PS models: each of the components that make up coronary revascularization procedures, carotid revascularization procedures, lower extremity revascularization procedures covariates, aggregate of all cardiovascular disease covariates previously listed, aggregate of all comorbidity covariates previously listed, aggregates of all anti-diabetic medication in the baseline period and on index day, aggregates of all anti-hypertensive agents in the baseline period and on index day, prior AMI in the previous 61 to 365 days (broad definition), and prior hHF in the previous 61 to 365 days.

#### **Prior CVD subgroups**

We classified patients into "presence of prior CVD" and "no prior CVD" subgroups for stratified analyses. We defined presence of prior CVD conditions according to the following variables, assessed during the baseline period of 365 days prior to the exposure of interest: prior AMI (broad), other ischemic heart disease, heart failure, other heart disease, stroke (broad), peripheral arterial disease, all coronary revascularization procedures, all carotid revascularization procedures, and all lower extremity revascularization.

#### Care settings

We captured diagnoses and procedures from IP or ambulatory visit (AV) care settings, except for stroke (narrow definition), AMI (narrow definition), and hHF, which required a principal diagnosis in the IP care setting.

#### Codes

We defined all conditions using ICD-9-CM diagnosis and procedure codes, Healthcare Common Procedure Coding System (HCPCS) codes, and Current Procedural Terminology, Fourth Edition (CPT-4, Category I-III) codes. We defined drug dispensings using NDCs. Please see Appendix F for a list of diagnosis and procedure codes and Appendix G for generic names of medical products used to identify covariates in this request.

cder mpl2r wp011 Page 3 of 259



<u>Analysis:</u> We estimated propensity scores using the covariates listed above, and adjusted our analytic models via PS matching using 1:1 nearest neighbor matching without replacement using a caliper of 0.01. Each comparator patient was matched one time, at most, to a treatment patient. We estimated adjusted hazard ratios and 95% confidence intervals using Cox regression stratified on Data Partner site (and matched sample in the conditional analysis). We performed subgroup analyses by prior CVD status, sex, and age group (18-64 years, 65 or older). In subgroup analyses, we re-matched patients within subgroups.

Please see Appendices H.1-H.8 for the specifications of parameters for this request and Appendix I for the list of covariates and their use in the PS models and subgroup definition. Note that only comparisons 1 through 4 apply to this report.

<u>Limitations:</u> 1) As with all observational studies, this evaluation was limited in its ability to control for all sources of potential bias. 2) Exposures, outcomes, inclusions, exclusions, episode truncation criteria, and covariates may be misclassified due to imperfect identification algorithms.

**Notes:** Please contact the Sentinel Operations Center (info@sentinelsystem.org) for questions and to provide comments/suggestions for future enhancements to this document.

cder mpl2r wp011 Page 4 of 259

<sup>&</sup>lt;sup>1</sup>Toh S, Reichman M, Graham D, Hampp C, Zhang R, Butler M, Iyer A, Rucker M, Pimentel M, Hamilton J, Lendle S, Fireman B. Prospective Postmarketing Surveillance of Acute Myocardial Infarction in New Users of Saxagliptin: A Population-Based Study. Diabetes Care 2018;41:39-48

<sup>&</sup>lt;sup>2</sup>Toh S, Hampp C, Reichman M, Graham D, Balakrishnan S, Pucino F, Hamilton J, Lendle S, Iyer A, Rucker M, Pimentel M, Nathwani N, Griffin M, Brown N, Fireman B. Risk for Hospitalized Heart Failure Among New Users of Saxagliptin, Sitagliptin, and Other Antihyperglycemic Drugs: A Retrospective Cohort Study. Ann Intern Med. 2016;164:705-714.

<sup>&</sup>lt;sup>3</sup>Fireman B, Toh S, Butler M, Go A, Joffe H, Graham D, Nelson J, Daniel G, Selby J. A protocol for active surveillance of acute myocardial infarction in association with the use of a new antidiabetic pharmaceutical agent. Pharmacoepidemiol Drug Saf. 2012 Jan; 21 Suppl 1: 282-90.

<sup>&</sup>lt;sup>4</sup>Gagne JJ, Glynn RJ, Avorn J, Levin R, Schneeweiss S. A combined comorbidity score predicted mortality in elderly patients better than existing scores. J Clin Epidemiol. 2011;64(7):749-759



	Table of Contents
Glossary (CIDA)	List of Terms related to the Cohort Identification and Descriptive Analysis (CIDA) Tool found in this Report and their Definitions
Glossary (PSA)	List of Terms related to the Propensity Score Analysis (PSA) Tool found in this Report and their Definitions
<u>Table 1a</u>	Baseline Characteristics of New Users of Saxagliptin vs New Users of Sitagliptin with Acute Myocardial Infarction in the Sentinel Distributed Database (SDD) between August 1, 2009 and September 30 2015 (Updated) (Unmatched, Aggregated), Ratio: 1:1, Caliper:0.01
Table 1b	Baseline Characteristics of New Users of Saxagliptin vs New Users of Sitagliptin with Acute Myocardial Infarction in the Sentinel Distributed Database (SDD) between August 1, 2009 and September 30 2015 (Updated) (Matched, Aggregated), Ratio: 1:1, Caliper:0.01
<u>Table 1c</u>	Baseline Characteristics of New Users of Saxagliptin vs New Users of Pioglitazone with Acute Myocardial Infarction in the Sentinel Distributed Database (SDD) between August 1, 2009 and September 30 2015 (Updated) (Unmatched, Aggregated), Ratio: 1:1, Caliper:0.01
Table 1d	Baseline Characteristics of New Users of Saxagliptin vs New Users of Pioglitazone with Acute Myocardial Infarction in the Sentinel Distributed Database (SDD) between August 1, 2009 and September 30 2015 (Updated) (Matched, Aggregated), Ratio: 1:1, Caliper:0.01
<u>Table 1e</u>	Baseline Characteristics of New Users of Saxagliptin vs New Users of Long-Acting Insulins with Acute Myocardial Infarction in the Sentinel Distributed Database (SDD) between August 1, 2009 and September 30 2015 (Updated) (Unmatched, Aggregated), Ratio: 1:1, Caliper:0.01
Table 1f	Baseline Characteristics of New Users of Saxagliptin vs New Users of Long-Acting Insulins with Acute Myocardial Infarction in the Sentinel Distributed Database (SDD) between August 1, 2009 and September 30 2015 (Updated) (Matched, Aggregated), Ratio: 1:1, Caliper:0.01
Table 1g	Baseline Characteristics of New Users of Saxagliptin vs New Users of Second-Generation Sulfonylureas with Acute Myocardial Infarction in the Sentinel Distributed Database (SDD) between August 1, 2009 and September 30 2015 (Updated) (Unmatched, Aggregated), Ratio: 1:1, Caliper:0.01
Table 1h	Baseline Characteristics of New Users of Saxagliptin vs New Users of Second-Generation Sulfonylureas with Acute Myocardial Infarction in the Sentinel Distributed Database (SDD) between August 1, 2009 and September 30 2015 (Updated) (Matched, Aggregated), Ratio: 1:1, Caliper:0.01
<u>Table 2</u>	Effect Estimates for New Users of Saxagliptin vs New Users of Sitagliptin with Acute Myocardial Infarction in the Sentinel Distributed Database (SDD) between August 1, 2009 and September 30 2015 (Updated) by Analysis Type
<u>Table 3</u>	Effect Estimates for New Users of Saxagliptin vs New Users of Sitagliptin with Acute Myocardial Infarction in the Sentinel Distributed Database (SDD) between August 1, 2009 and September 30 2015 (Updated) by Analysis Type and Prior Cardiovascular Disease Status
<u>Table 4</u>	Effect Estimates for New Users of Saxagliptin vs New Users of Sitagliptin with Acute Myocardial Infarction in the Sentinel Distributed Database (SDD) between August 1, 2009 and September 30 2015 (Updated) by Analysis Type and Sex
<u>Table 5</u>	Effect Estimates for New Users of Saxagliptin vs New Users of Sitagliptin with Acute Myocardial Infarction in the Sentinel Distributed Database (SDD) between August 1, 2009 and September 30 2015 (Updated) by Analysis Type and Age Group
<u>Table 6</u>	Effect Estimates for New Users of Saxagliptin vs New Users of Pioglitazone with Acute Myocardial Infarction in the Sentinel Distributed Database (SDD) between August 1, 2009 and September 30 2015 (Updated) by Analysis Type

cder\_mpl2r\_wp011 Page 5 of 259



	Table of Contents
<u>Table 7</u>	Effect Estimates for New Users of Saxagliptin vs New Users of Pioglitazone with Acute Myocardial Infarction in the Sentinel Distributed Database (SDD) between August 1, 2009 and September 30 2015 (Updated) by Analysis Type and Prior Cardiovascular Disease Status
<u>Table 8</u>	Effect Estimates for New Users of Saxagliptin vs New Users of Pioglitazone with Acute Myocardial Infarction in the Sentinel Distributed Database (SDD) between August 1, 2009 and September 30 2015 (Updated) by Analysis Type and Sex
<u>Table 9</u>	Effect Estimates for New Users of Saxagliptin vs New Users of Pioglitazone with Acute Myocardial Infarction in the Sentinel Distributed Database (SDD) between August 1, 2009 and September 30 2015 (Updated) by Analysis Type and Age Group
<u>Table 10</u>	Effect Estimates for New Users of Saxagliptin vs New Users of Long-Acting Insulins with Acute Myocardial Infarction in the Sentinel Distributed Database (SDD) between August 1, 2009 and September 30 2015 (Updated) by Analysis Type
<u>Table 11</u>	Effect Estimates for New Users of Saxagliptin vs New Users of Long-Acting Insulins with Acute Myocardial Infarction in the Sentinel Distributed Database (SDD) between August 1, 2009 and September 30 2015 (Updated) by Analysis Type and Prior Cardiovascular Disease Status
<u>Table 12</u>	Effect Estimates for New Users of Saxagliptin vs New Users of Long-Acting Insulins with Acute Myocardial Infarction in the Sentinel Distributed Database (SDD) between August 1, 2009 and September 30 2015 (Updated) by Analysis Type and Sex
Table 13	Effect Estimates for New Users of Saxagliptin vs New Users of Long-Acting Insulins with Acute Myocardial Infarction in the Sentinel Distributed Database (SDD) between August 1, 2009 and September 30 2015 (Updated) by Analysis Type and Age Group
Table 14	Effect Estimates for New Users of Saxagliptin vs New Users of Second-Generation Sulfonylureas with Acute Myocardial Infarction in the Sentinel Distributed Database (SDD) between August 1, 2009 and September 30 2015 (Updated) by Analysis Type
<u>Table 15</u>	Effect Estimates for New Users of Saxagliptin vs New Users of Second-Generation Sulfonylureas with Acute Myocardial Infarction in the Sentinel Distributed Database (SDD) between August 1, 2009 and September 30 2015 (Updated) by Analysis Type and Prior Cardiovascular Disease Status
<u>Table 16</u>	Effect Estimates for New Users of Saxagliptin vs New Users of Second-Generation Sulfonylureas with Acute Myocardial Infarction in the Sentinel Distributed Database (SDD) between August 1, 2009 and September 30 2015 (Updated) by Analysis Type and Sex
Table 17	Effect Estimates for New Users of Saxagliptin vs New Users of Second-Generation Sulfonylureas with Acute Myocardial Infarction in the Sentinel Distributed Database (SDD) between August 1, 2009 and September 30 2015 (Updated) by Analysis Type and Age Group
Figure 1a	Propensity Score Distributions for New Users of Saxagliptin and Sitagliptin with Acute Myocardial Infarction in the Sentinel Distributed Database (SDD) between August 1, 2009 and September 30 2015 (Updated), Unmatched, Aggregated
Figure 1b	Propensity Score Distributions for New Users of Saxagliptin and Sitagliptin with Acute Myocardial Infarction in the Sentinel Distributed Database (SDD) between August 1, 2009 and September 30 2015 (Updated), Matched, Aggregated
Figure 2a	Propensity Score Distributions for New Users of Saxagliptin and Pioglitazone with Acute Myocardial Infarction in the Sentinel Distributed Database (SDD) between August 1, 2009 and September 30 2015 (Updated), Unmatched, Aggregated

cder\_mpl2r\_wp011 Page 6 of 259



	Table of Contents
Figure 2b	Propensity Score Distributions for New Users of Saxagliptin and Pioglitazone with Acute Myocardial Infarction in the Sentinel Distributed Database (SDD) between August 1, 2009 and September 30 2015 (Updated), Matched, Aggregated
Figure 3a	Propensity Score Distributions for New Users of Saxagliptin and Long-Acting Insulins with Acute Myocardial Infarction in the Sentinel Distributed Database (SDD) between August 1, 2009 and September 30 2015 (Updated), Unmatched, Aggregated
Figure 3b	Propensity Score Distributions for New Users of Saxagliptin and Long-Acting Insulins with Acute Myocardial Infarction in the Sentinel Distributed Database (SDD) between August 1, 2009 and September 30 2015 (Updated), Matched, Aggregated
Figure 4a	Propensity Score Distributions for New Users of Saxagliptin and Second-Generation Sulfonylureas with Acute Myocardial Infarction in the Sentinel Distributed Database (SDD) between August 1, 2009 and September 30 2015 (Updated), Unmatched, Aggregated
Figure 4b	Propensity Score Distributions for New Users of Saxagliptin and Second-Generation Sulfonylureas with Acute Myocardial Infarction in the Sentinel Distributed Database (SDD) between August 1, 2009 and September 30 2015 (Updated), Matched, Aggregated
Figure 5	Kaplan Meier Survival Curves for Acute Myocardial Infarction Among New Users of Saxagliptin vs New Users of Sitagliptin in the Sentinel Distributed Database (SDD) between August 1, 2009 and September 30 2015, (Updated) Unconditional Matched Cohort
Figure 6	Kaplan Meier Survival Curves for Acute Myocardial Infarction Among New Users of Saxagliptin vs New Users of Pioglitazone in the Sentinel Distributed Database (SDD) between August 1, 2009 and September 30 2015, (Updated) Unconditional Matched Cohort
Figure 7	Kaplan Meier Survival Curves for Acute Myocardial Infarction Among New Users of Saxagliptin vs New Users of Long-Acting Insulins in the Sentinel Distributed Database (SDD) between August 1, 2009 and September 30 2015, (Updated) Unconditional Matched Cohort
Figure 8	Kaplan Meier Survival Curves for Acute Myocardial Infarction Among New Users of Saxagliptin vs New Users of Second-Generation Sulfonylureas in the Sentinel Distributed Database (SDD) between August 1, 2009 and September 30 2015, (Updated) Unconditional Matched Cohort
Appendix A	Dates of Available Data for Each Data Partner (DP) as of Request End Date (July 31, 2014)
Appendix B	List of Generic Names of Medical Products Used to Define Exposure and Incidence Criteria in this Report
Appendix C	List of International Classification of Diseases, Ninth Revision, Clinical Modification (ICD-9-CM) Diagnosis Codes Used to Define Inclusion and Exclusion Criteria in this Report
Appendix D	List of Generic Names of Medical Products Used to Define Inclusion and Exclusion Criteria in this Report
Appendix E	List of International Classification of Diseases, Ninth Revision, Clinical Modification (ICD-9-CM) Diagnosis Codes Used to Define Outcome and Outcome Incidence Criteria in this Report
Appendix F	List of International Classification of Diseases, Ninth Revision, Clinical Modification (ICD-9-CM), Current Procedural Terminology, Fourth Edition (CPT-4, Category I-III), and Healthcare Common Procedure Coding System (HCPCS) Diagnosis and Procedure Codes Used to Define Covariates and Subgroup Criteria in this Report
Appendix G	List of Generic Names of Medical Products Used to Define Covariates in this Report
Appendix H.1	Specifications for Parameters in this Request, Comparison 1; Saxagliptin vs Sitagliptin, Comparison 2; Saxagliptin vs Pioglitazone

cder\_mpl2r\_wp011 Page 7 of 259



	Table of Contents
Appendix H.2	Specifications for Parameters in this Request, Comparison 3; Saxagliptin vs Long-acting insulins, Comparison 4; Saxagliptin vs Second-generation sulfonylureas
Appendix H.3	Specifications for Parameters in this Request, Comparison 5; Sitagliptin vs Pioglitazone, Comparison 6; Sitagliptin vs Long-acting insulins
Appendix H.4	Specifications for Parameters in this Request, Comparison 7; Sitagliptin vs Second-generation sulfonylureas
Appendix H.5	Specifications for Parameters in this Request, Comparison 8; Saxagliptin vs Sitagliptin, Comparison 9; Saxagliptin vs Pioglitazone
Appendix H.6	Specifications for Parameters in this Request, Comparison 10; Saxagliptin vs Long-acting insulins, Comparison 11; Saxagliptin vs Second-generation sulfonylureas
Appendix H.7	Specifications for Parameters in this Request, Comparison 12; Sitagliptin vs Pioglitazone, Comparison 13; Sitagliptin vs Long-acting insulins
Appendix H.8	Specifications for Parameters in this Request, Comparison 14; Sitagliptin vs Second-generation sulfonylureas
<u>Appendix I</u>	List and Definition of Covariates Appearing in Table 1, Propensity Score Model (PSM), or Subgroup Definition in All Comparisons, All Analyses and Outcomes

cder\_mpl2r\_wp011 Page 8 of 259



## Glossary of Terms for Analyses Using Cohort Identification and Descriptive Analysis (CIDA) Tool\*

Amount Supplied - number of units (pills, tablets, vials) dispensed. Net amount per NDC per dispensing.

**Blackout Period** - number of days at the beginning of a treatment episode that events are to be ignored. If an event occurs during the blackout period, the episode is excluded.

Care Setting - type of medical encounter or facility where the exposure, event, or condition code was recorded. Possible care settings include: Inpatient Hospital Stay (IP), Non-Acute Institutional Stay (IS), Emergency Department (ED), Ambulatory Visit (AV), and Other Ambulatory Visit (OA). For laboratory results, possible care settings include: Emergency Department (E), Home (H), Inpatient (I), Outpatient (O), or Unknown or Missing (U). The Care Setting, along with the Principal Diagnosis Indicator (PDX), forms the Care Setting/PDX parameter.

**Ambulatory Visit (AV)** - includes visits at outpatient clinics, same-day surgeries, urgent care visits, and other same-day ambulatory hospital encounters, but excludes emergency department encounters.

**Emergency Department (ED)** - includes ED encounters that become inpatient stays (in which case inpatient stays would be a separate encounter). Excludes urgent care visits.

**Inpatient Hospital Stay (IP)** - includes all inpatient stays, same-day hospital discharges, hospital transfers, and acute hospital care where the discharge is after the admission date.

**Non-Acute Institutional Stay (IS)** - includes hospice, skilled nursing facility (SNF), rehab center, nursing home, residential, overnight non-hospital dialysis and other non-hospital stays.

**Other Ambulatory Visit (OA)** - includes other non overnight AV encounters such as hospice visits, home health visits, skilled nursing facility visits, other non-hospital visits, as well as telemedicine, telephone and email consultations.

**Charlson/Elixhauser Combined Comorbidity Score** - calculated based on comorbidities observed during a requester-defined window around the exposure episode start date (e.g., in the 183 days prior to index).

**Cohort Definition (drug/exposure)** - indicates how the cohort will be defined: 01: Cohort includes only the first valid treatment episode during the query period; 02: Cohort includes all valid treatment episodes during the query period; 03: Cohort includes all valid treatment episodes during the query period until an event occurs.

Days Supplied - number of days supplied for all dispensings in qualifying treatment episodes.

**Eligible Members** - number of members eligible for an incident treatment episode (defined by the drug/exposure and event washout periods) with drug and medical coverage during the query period.

**Enrollment Gap** - number of days allowed between two consecutive enrollment periods without breaking a "continuously enrolled" sequence.

**Episodes** - treatment episodes; length of episode is determined by days supplied in one dispensing or consecutive dispensings bridged by the episode gap.

**Episode Gap** - number of days allowed between two (or more) consecutive exposures (dispensings/procedures) to be considered the same treatment episode.

**Event Deduplication** - specifies how events are counted by the Modular Program (MP) algorithm: 0: Counts all occurrences of a health outcome of interest (HOI) during an exposure episode; 1: de-duplicates occurrences of the same HOI code and code type on the same day; 2: de-duplicates occurrences of the same HOI group on the same day (e.g., de-duplicates at the group level).

Exposure Episode Length - number of days after exposure initiation that is considered "exposed time."

**Exposure Extension Period** - number of days post treatment period in which the outcomes/events are counted for a treatment episode. Extensions are added after any episode gaps have been bridged.

**Lookback Period** - number of days wherein a member is required to have evidence of pre-existing condition (diagnosis/procedure/drug dispensing).

**Maximum Episode Duration** - truncates exposure episodes after a requester-specified number of exposed days. Applied after any gaps are bridged and extension days added to the length of the exposure episode.

**Member-Years** - sum of all days of enrollment with medical and drug coverage in the query period preceded by an exposure washout period all divided by 365.25.

cder\_mpl2r\_wp011 Page 9 of 259



### Glossary of Terms for Analyses Using Cohort Identification and Descriptive Analysis (CIDA) Tool\*

**Minimum Days Supplied -** specifies a minimum number of days in length of the days supplied for the episode to be considered.

**Minimum Episode Duration -** specifies a minimum number of days in length of the episode for it to be considered. Applied after any gaps are bridged and extension days added to the length of the exposure episode.

**Monitoring Period** - used to define time periods of interest for both sequential analysis and simple cohort characterization requests.

**Principal Diagnosis (PDX)** - diagnosis or condition established to be chiefly responsible for admission of the patient to the hospital. 'P' = principal diagnosis, 'S' = secondary diagnosis, 'X' = unspecified diagnosis, '.' = blank. Along with the Care Setting values, forms the Caresetting/PDX parameter.

Query Period - period in which the modular program looks for exposures and outcomes of interest.

**Treatment Episode Truncation Indicator -** indicates whether the exposure episode will be truncated at the occurrence of a requester-specified code.

**Washout Period (drug/exposure)** - number of days a user is required to have no evidence of prior exposure (drug dispensing/procedure) and continuous drug and medical coverage prior to an incident treatment episode.

**Washout Period (event/outcome)** - number of days a user is required to have no evidence of a prior event (procedure/diagnosis) and continuous drug and medical coverage prior to an incident treatment episode.

Years at Risk - number of days supplied plus any episode gaps and exposure extension periods all divided by 365.25.

\*all terms may not be used in this report

cder\_mpl2r\_wp011 Page 10 of 259



## Glossary of Terms for Analyses Using Propensity Score Analysis (PSA) Tool\*

**Covariate** - requester defined binary variable to include in the propensity score estimation model (e.g., diabetes, heart failure, etc.) during requester-defined lookback period. Requester may also choose to add any of the following categorical, continuous, or count metrics to the propensity score estimation model:

- 1. Age (continuous)
- 2. Sex
- 3. Time period (i.e., monitoring period for sequential analyses)
- 4. Year of exposure
- 5. Comorbidity score
- 6. Medical utilization number of inpatient stays
- 7. Medical utilization number of institutional stays
- 8. Medical utilization number of emergency department visits
- 9. Medical utilization number of outpatient visits
- 10. Health care utilization number of other ambulatory encounters (e.g., telemedicine, email consults)
- 11. Drug utilization number of dispensings
- 12. Drug utilization number of unique generics dispensed
- 13. Drug Utilization number of unique drug classes dispensed

**Covariate Evaluation Window** - specified number of days relative to index date to evaluate the occurrence of covariates of interest. Note: members are required to have continuous enrollment during the covariate evaluation window, regardless of the value included in the "Continuous enrollment before exposure" field.

**Individual Level Data Return** - program may return individual-level, de-identified datasets to the Sentinel Operations Center (SOC). While the datasets contain a single row per patient for each specified analysis, patient identifiers such as a patient ID are not included in the output. Individual-level datasets are returned to the SOC, aggregated, and used to calculate effect estimates via Cox (proportional hazards) regression.

Mahalanobis Distance - provides a measure of balance across all variables while accounting for their correlation.

**Matching Caliper** - maximum allowed difference in propensity scores between treatment and control patients. Requester may select any caliper (e.g., 0.01, 0.025, and 0.05).

**Matching Ratio** - patients in exposed and comparator groups are nearest neighbor matched by a 1:1 or 1:n (up to 10) matching ratio.

Matched Conditional and Unconditional Analysis - in a conditional matched analysis, a Cox model, stratified by Data Partner site and matched set, is run on the matched population. This can be done for both the both 1:1 and 1:n matched cohorts. In an unconditional analysis, a Cox model, stratified by Data Partner site only, is run on the matched population. This can be done for the 1:1 matched cohort only.

**Propensity Score Stratification** - option to stratify propensity scores based on requester-defined percentiles in the unmatched population. In a stratified analysis, a Cox model, stratified by Data Partner site, is run on the stratified population. Note that all patients identified in exposure and comparator cohorts are used in the analysis.

**PSM Tool** - performs effect estimation by comparing exposure propensity-score matched parallel new user cohorts. Propensity score estimation and matching are conducted within each Sentinel Data Partner site via distributed programming code; data are returned to the SOC, aggregated, and used to calculate effect estimates.

**Risk-set Level Data Return** - alternative to the patient-level data return approach. In this approach, the PSM tool will produce de-identified, risk-set level datasets instead of or in addition to individual-level output. Whereas each observation in the patient-level datasets represents one patient in the cohort, each observation in the risk set dataset represents one event. Risk sets are created at the Data Partner site, returned to the SOC, aggregated, and used to calculate effect estimates via case-centered logistic regression.

**Subgroup Analysis** - may be conducted using any requester-defined covariates. Subgroup analyses may be performed in the unmatched and the matched population.

cder\_mpl2r\_wp011 Page 11 of 259



# Glossary of Terms for Analyses Using Propensity Score Analysis (PSA) Tool\*

**Zero Cell Correction** - indicator for whether to screen variables with a zero correction added to each cell in the confounder/outcome 2x2 table. Recommended when the number of exposed outcomes is fewer than 150.

\*all terms may not be used in this report

cder\_mpl2r\_wp011 Page 12 of 259



Table 1a. Baseline Characteristics of New Users of Saxagliptin vs New Users of Sitagliptin with Acute Myocardial Infarction in the Sentinel Distributed Database (SDD) between August 1, 2009 and September 30 2015 (Updated) (Unmatched, Aggregated), Ratio: 1:1, Caliper:0.01

		Medical	Covariate Balance			
	Saxa	gliptin	Sitag	gliptin		
Characteristic	Number	Percent	Number	Percent	Absolute Difference	Standardized Difference
Patients	184,990	100.0%	832,465	100.0%	-	-
	,	Standard	,	Standard		
Demographics <sup>1</sup>	Mean	Deviation	Mean	Deviation		
Mean age (years)	65.4	11.0	66.9	11.7	-1.519	-0.134
Age (years)	Number	Percent	Number	Percent		
18-29	908	0.5%	3,658	0.4%	0.051	0.008
30-44	12,998	7.0%	49,342	5.9%	1.099	0.045
45-54	27,841	15.1%	108,111	13.0%	2.063	0.059
55-64	37,826	20.4%	156,806	18.8%	1.611	0.041
65-74	61,230	33.1%	283,225	34.0%	-0.923	-0.020
75-84	34,723	18.8%	173,630	20.9%	-2.087	-0.052
85+	9,464	5.1%	57,693	6.9%	-1.814	-0.076
Sex						
Female	94,400	51.0%	439,948	52.8%	-1.819	-0.036
Male	90,590	49.0%	392,517	47.2%	1.819	0.036
Race						
American Indian or Alaska Native	997	0.5%	4,451	0.5%	0.004	0.001
Asian	5,412	2.9%	27,466	3.3%	-0.374	-0.022
Black or African American	16,608	9.0%	90,204	10.8%	-1.858	-0.062
Native Hawaiian or Other Pacific Islander	192	0.1%	1,291	0.2%	-0.051	-0.014
Unknown	68,246	36.9%	249,337	30.0%	6.940	0.148
White	93,535	50.6%	459,716	55.2%	-4.661	-0.093
Year						
2009	1,200	0.6%	19,468	2.3%	-1.690	-0.140
2010	11,597	6.3%	45,141	5.4%	0.846	0.036
2011	55,295	29.9%	180,106	21.6%	8.256	0.190
2012	47,436	25.6%	175,332	21.1%	4.581	0.108
2013	31,815	17.2%	140,438	16.9%	0.328	0.009
2014	23,633	12.8%	153,911	18.5%	-5.713	-0.158
2015	14,014	7.6%	118,069	14.2%	-6.608	-0.213
		Standard		Standard		
Recorded history of:	Mean	Deviation	Mean	Deviation		
Prior combined comorbidity raw score	1.4	2.4	1.9	2.8	-0.505	-0.191
	Number	Percent	Number	Percent		
Acute myocardial infarction prior to 60 days before index date (broad)	2,501	1.4%	14,617	1.8%	-0.404	-0.033
Acute myocardial infarction prior to 60 days before index date (narrow)	1,034	0.6%	5,816	0.7%	-0.140	-0.018

cder\_mpl2r\_wp011 Page 13 of 259



Table 1a. Baseline Characteristics of New Users of Saxagliptin vs New Users of Sitagliptin with Acute Myocardial Infarction in the Sentinel Distributed Database (SDD) between August 1, 2009 and September 30 2015 (Updated) (Unmatched, Aggregated), Ratio: 1:1, Caliper:0.01

<b>Medical Product</b>	<b>Covariate Balance</b>

	Saxagliptin		Sitagliptin			
					Absolute	Standardized
Characteristic	Number	Percent	Number	Percent	Difference	Difference
Acute myocardial infarction (broad)	2,856	1.5%	17,855	2.1%	-0.601	-0.045
Hospitalized heart failure prior to 60 days	1,727	0.9%	11,895	1.4%	-0.495	-0.046
before index date						
Other ischemic heart disease	49,449	26.7%	242,173	29.1%	-2.360	-0.053
Congestive heart failure	20,385	11.0%	118,659	14.3%	-3.234	-0.097
Other heart disease	61,325	33.2%	300,917	36.1%	-2.997	-0.063
Stroke (broad)	18,441	10.0%	93,299	11.2%	-1.239	-0.040
Stroke (narrow)	1,130	0.6%	8,693	1.0%	-0.433	-0.048
Peripheral arterial disease	16,621	9.0%	82,818	9.9%	-0.964	-0.033
All coronary revascularization procedures	15,208	8.2%	81,899	9.8%	-1.617	-0.056
Coronary artery bypass graft	7,741	4.2%	42,560	5.1%	-0.928	-0.044
Percutaneous coronary intervention	10,006	5.4%	53,609	6.4%	-1.031	-0.044
All carotid revascularization procedures	414	0.2%	2,134	0.3%	-0.033	-0.007
Carotid endarterectomy, etc.	****	****	****	****	-0.032	-0.007
Carotid bypass	****	****	****	****	0.000	-0.002
All lower extremity revascularization	1,300	0.7%	7,854	0.9%	-0.241	-0.027
Lower extremity endarterectomy, etc.	827	0.4%	4,326	0.5%	-0.073	-0.010
Lower extremity bypass	185	0.1%	1,248	0.1%	-0.050	-0.014
Lower extremity amputation	461	0.2%	3,604	0.4%	-0.184	-0.032
All Prior Cardiovascular Disease Covariates	87,483	47.3%	424,327	51.0%	-3.682	-0.074
Asthma	16,162	8.7%	80,671	9.7%	-0.954	-0.033
Cancer (excluding non-melanoma skin	17,171	9.3%	81,796	9.8%	-0.544	-0.018
cancer)						
Chronic kidney disease (excluding end stage	18,918	10.2%	101,522	12.2%	-1.969	-0.062
renal disease)						
Chronic obstructive pulmonary disease	23,243	12.6%	119,782	14.4%	-1.824	-0.053
Dementia	7,542	4.1%	49,145	5.9%	-1.827	-0.084
Depression	23,849	12.9%	128,260	15.4%	-2.515	-0.072
End stage renal disease (ESRD)	2,200	1.2%	15,003	1.8%	-0.613	-0.051
Fracture	7,834	4.2%	43,389	5.2%	-0.977	-0.046
Human immunodeficiency virus (HIV) /	370	0.2%	2,695	0.3%	-0.124	-0.024
acquired immunodeficiency syndrome						
Hyperlipidemia or lipid disorder	146,478	79.2%	648,044	77.8%	1.335	0.033
Hypertension	155,673	84.2%	704,859	84.7%	-0.519	-0.014
Hypoglycemia	10,707	5.8%	63,695	7.7%	-1.863	-0.074
Obesity (or weight gain)	37,260	20.1%	185,892	22.3%	-2.189	-0.054
Osteoporosis	14,390	7.8%	68,738	8.3%	-0.478	-0.018

cder\_mpl2r\_wp011 Page 14 of 259



-0.012

Table 1a. Baseline Characteristics of New Users of Saxagliptin vs New Users of Sitagliptin with Acute Myocardial Infarction in the Sentinel Distributed Database (SDD) between August 1, 2009 and September 30 2015 (Updated) (Unmatched, Aggregated), Ratio: 1:1, Caliper:0.01

	·	Medica	Covariate Balance			
	Saxag	gliptin	Sitag	Sitagliptin		•
Characteristic	Number	Percent	Number	Percent	Absolute Difference	Standardized Difference
Peripheral neuropathy	39,163	21.2%	191,868	23.0%	-1.878	-0.045
Tobacco use	19,119	10.3%	107,766	12.9%	-2.610	-0.081
All comorbidity covariates	177,335	95.9%	796,625	95.7%	0.167	0.008
History of use:						
Alpha-glucosidase inhibitors (B)	1,253	0.7%	5,567	0.7%	0.009	0.001
Biguanides (B)	128,020	69.2%	571,409	68.6%	0.563	0.012
Other dipeptidyl peptidase-4 (DPP-4) inhibitors (B)	3,700	2.0%	9,989	1.2%	0.800	0.064
Glucagon-like peptide-1 (GLP-1) analogues (B)	6,978	3.8%	25,082	3.0%	0.759	0.042
Meglitinides (B)	4,047	2.2%	17,523	2.1%	0.083	0.006
Saxagliptin (B)	-	0.0%	-	0.0%	0.000	-
Sitagliptin (B)	-	0.0%	-	0.0%	0.000	-
Pioglitazone (B)	36,135	19.5%	137,461	16.5%	3.021	0.079
First-generation sulfonylureas (B)	71	0.0%	310	0.0%	0.001	0.001
Second-generation sulfonylureas (B)	85,597	46.3%	401,885	48.3%	-2.005	-0.040
Long-acting insulins (B)	28,885	15.6%	150,260	18.1%	-2.436	-0.065
Short-acting insulins (B)	11,801	6.4%	71,329	8.6%	-2.189	-0.083
Other thiazolidinediones (B)	5,071	2.7%	15,693	1.9%	0.856	0.057
Sodium-glucose cotransporter-2 (SGLT-2) inhibitors (B)	1,305	0.7%	5,828	0.7%	0.005	0.001
Amylin analog-types (B)	183	0.1%	660	0.1%	0.020	0.007
All anti-diabetics (B)	164,194	88.8%	742,553	89.2%	-0.441	-0.014
Angiotensin-converting enzyme inhibitors (B)	87,608	47.4%	409,270	49.2%	-1.805	-0.036
Alpha blockers (B)	5,467	3.0%	26,749	3.2%	-0.258	-0.015
Angiotensin receptor blockers (B)	53,659	29.0%	228,627	27.5%	1.543	0.034
Beta blockers (B)	74,594	40.3%	361,974	43.5%	-3.159	-0.064
Calcium channel blockers (B)	48,217	26.1%	237,837	28.6%	-2.506	-0.056
Direct vasodilators (B)	3,984	2.2%	23,506	2.8%	-0.670	-0.043
Loop diuretics (B)	34,885	18.9%	182,205	21.9%	-3.030	-0.075
Aldosterone receptor agonists (ARAs) (B)	7,130	3.9%	36,809	4.4%	-0.567	-0.028
Non-ARA potassium sparing diuretics (B)	6,026	3.3%	26,250	3.2%	0.104	0.006
Thiazide diuretics (B)	64,338	34.8%	282,547	33.9%	0.838	0.018
Renin inhibitors (B)	2,244	1.2%	6,494	0.8%	0.433	0.044
Central alpha-2 receptor agonists (B)	7,569	4.1%	37,576	4.5%	-0.422	-0.021
All anti-hypertensive agents (B)	156,725	84.7%	717,737	86.2%	-1.497	-0.043

cder\_mpl2r\_wp011 Page 15 of 259

72.4%

607,285

73.0%

-0.518

133,992

Lipid lowering agents (B)



Table 1a. Baseline Characteristics of New Users of Saxagliptin vs New Users of Sitagliptin with Acute Myocardial Infarction in the Sentinel Distributed Database (SDD) between August 1, 2009 and September 30 2015 (Updated) (Unmatched, Aggregated), Ratio: 1:1, Caliper:0.01

Medical Product	<b>Covariate Balance</b>	
		7

	Saxagliptin		Sitagliptin			
					Absolute	Standardized
Characteristic	Number	Percent	Number	Percent	Difference	Difference
Alpha-glucosidase inhibitors (C)	735	0.4%	3,512	0.4%	-0.025	-0.004
Biguanides (C)	115,015	62.2%	514,268	61.8%	0.397	0.008
Other DPP-4 inhibitors (C)	1,358	0.7%	3,760	0.5%	0.282	0.037
GLP-1 analogues (C)	2,503	1.4%	8,797	1.1%	0.296	0.027
Meglitinides (C)	2,583	1.4%	12,000	1.4%	-0.045	-0.004
Saxagliptin (C)	184,990	100.0%	-	0.0%	100.000	-
Sitagliptin (C)	-	0.0%	832,465	100.0%	-100.000	-
Pioglitazone (C)	18,359	9.9%	75,856	9.1%	0.812	0.028
First-generation sulfonylureas (C)	39	0.0%	157	0.0%	0.002	0.002
Second-generation sulfonylureas (C)	65,052	35.2%	312,744	37.6%	-2.403	-0.050
Long-acting insulins (C)	19,525	10.6%	104,624	12.6%	-2.013	-0.063
Short-acting insulins (C)	5,437	2.9%	36,819	4.4%	-1.484	-0.079
Other thiazolidinediones (C)	1,209	0.7%	4,274	0.5%	0.140	0.018
SGLT-2 inhibitors (C)	1,018	0.6%	4,504	0.5%	0.009	0.001
Amylin analog-types (C)	49	0.0%	172	0.0%	0.006	0.004
All anti-diabetics (C)	184,990	100.0%	832,465	100.0%	0.000	-
Angiotensin-converting enzyme inhibitors	68,307	36.9%	325,377	39.1%	-2.161	-0.045
(C)						
Alpha blockers (C)	3,972	2.1%	19,214	2.3%	-0.161	-0.011
Angiotensin receptor blockers (C)	44,606	24.1%	190,598	22.9%	1.217	0.029
Beta blockers (C)	61,258	33.1%	302,533	36.3%	-3.228	-0.068
Calcium channel blockers (C)	38,251	20.7%	192,586	23.1%	-2.457	-0.059
Direct vasodilators (C)	2,652	1.4%	16,872	2.0%	-0.593	-0.046
Loop diuretics (C)	23,455	12.7%	128,411	15.4%	-2.746	-0.079
Aldosterone receptor agonists (ARAs) (C)	4,935	2.7%	25,883	3.1%	-0.441	-0.026
Non-ARA potassium sparing diuretics (C)	3,918	2.1%	17,314	2.1%	0.038	0.003
Thiazide diuretics (C)	48,651	26.3%	213,155	25.6%	0.694	0.016
Renin inhibitors (C)	1,332	0.7%	3,827	0.5%	0.260	0.034
Central alpha-2 receptor agonists (C)	4,918	2.7%	24,747	3.0%	-0.314	-0.019
All anti-hypertensive agents (C)	142,375	77.0%	661,972	79.5%	-2.556	-0.062
Lipid lowering agents (C)	111,656	60.4%	513,627	61.7%	-1.342	-0.028
Health Service Utilization Intensity:						
Non-acute institutional stay (IS visit) during	7,774	4.2%	64,208	7.7%	-3.511	-0.149
prior year						
Any inpatient hospital encounter (IP visit)	6,203	3.4%	67,103	8.1%	-4.708	-0.204
within prior 30 day						
Any inpatient hospital encounter (IP visit) 31-365 days prior to index date	29,322	15.9%	168,441	20.2%	-4.383	-0.114

cder\_mpl2r\_wp011 Page 16 of 259



Table 1a. Baseline Characteristics of New Users of Saxagliptin vs New Users of Sitagliptin with Acute Myocardial Infarction in the Sentinel Distributed Database (SDD) between August 1, 2009 and September 30 2015 (Updated) (Unmatched, Aggregated), Ratio: 1:1, Caliper:0.01

**Medical Product Covariate Balance** Sitagliptin Saxagliptin **Absolute** Standardized **Difference Difference** Characteristic Number **Percent** Number **Percent** Any emergency room encounter (ED visit) 8,292 4.5% 50,930 6.1% -1.636 -0.073 within prior 30 days Any emergency room encounter (ED visit) 31-44,731 24.2% 229,369 27.6% -3.373 -0.077 365 days prior to index date Standard Standard **Deviation Deviation** Mean Mean Mean number of ambulatory encounters 18.1 14.9 18.9 15.7 -0.794-0.052 (AV) Mean number of emergency room 0.5 1.4 0.6 1.6 -0.115 -0.075 encounters (ED) Mean number of inpatient hospital 0.3 8.0 0.4 1.0 -0.157 -0.172 encounters (IP) Mean number of non-acute institutional 0.1 0.5 0.1 0.6 -0.063 -0.114 encounters (IS) Mean number of other ambulatory 4.9 8.5 6.9 13.2 -2.090-0.188encounters (OA) Mean number of unique drug classes 10.0 5.4 10.6 5.6 -0.507 -0.092 Mean number of generics -0.084 11.5 6.4 12.1 6.6 -0.548

50.1

Mean number of filled prescriptions

37.6

53.8

40.8

-3.726

-0.095

cder\_mpl2r\_wp011 Page 17 of 259

<sup>\*\*\*\*\*</sup>Data are not presented in these cells due to a small sample size or to assure a small cell cannot be recalculated through the cells

<sup>&</sup>lt;sup>1</sup>All metrics are based on total number of episodes per group, except for sex, race, and hispanic origin which are based on total number of unique patients



Table 1b. Baseline Characteristics of New Users of Saxagliptin vs New Users of Sitagliptin with Acute Myocardial Infarction in the Sentinel Distributed Database (SDD) between August 1, 2009 and September 30 2015 (Updated) (Matched, Aggregated), Ratio: 1:1, Caliper:0.01

		Medical	Covariate Balance			
	Sava	gliptin	Sita	gliptin	·•	-
					Absolute	Standardized
Characteristic	Number	Percent	Number	Percent	Difference	Difference
Patients	182,777	99.5%	182,777	22.3%	-	-
Dama a		Standard		Standard		
Demographics <sup>1</sup>	Mean	Deviation	Mean	Deviation	0.007	0.004
Mean age (years)	65.5	11.0	65.5	11.3	-0.007	-0.001
Age (years)	Number	Percent	Number	Percent	0.022	0.005
18-29	887	0.5%	948	0.5%	-0.033	-0.005
30-44	12,664	6.9%	13,305	7.3%	-0.351	-0.014
45-54	27,152	14.9%	27,603	15.1%	-0.247	-0.007
55-64	36,982	20.2%	36,263	19.8%	0.393	0.010
65-74	60,997	33.4%	59,187	32.4%	0.990	0.021
75-84	34,654	19.0%	35,272	19.3%	-0.338	-0.009
85+	9,441	5.2%	10,199	5.6%	-0.415	-0.018
Sex						
Female	93,524	51.2%	93,747	51.3%	-0.122	-0.002
Male	89,253	48.8%	89,030	48.7%	0.122	0.002
Race						
American Indian or Alaska Native	993	0.5%	1,004	0.5%	-0.006	-0.001
Asian	5,383	2.9%	5,439	3.0%	-0.031	-0.002
Black or African American	16,583	9.1%	16,723	9.1%	-0.077	-0.003
Native Hawaiian or Other Pacific Islander	190	0.1%	193	0.1%	-0.002	-0.001
Unknown	66,370	36.3%	66,349	36.3%	0.011	0.000
White	93,258	51.0%	93,069	50.9%	0.103	0.002
Year						
2009	1,191	0.7%	1,184	0.6%	0.004	0.000
2010	11,459	6.3%	11,264	6.2%	0.107	0.004
2011	55,080	30.1%	54,985	30.1%	0.052	0.001
2012	47,267	25.9%	47,960	26.2%	-0.379	-0.009
2013	31,459	17.2%	31,619	17.3%	-0.088	-0.002
2014	23,387	12.8%	23,060	12.6%	0.179	0.005
2015	12,934	7.1%	12,705	7.0%	0.125	0.005
		Standard		Standard		
Recorded history of:	Mean	Deviation	Mean	Deviation		
Prior combined comorbidity raw score	1.5	2.4	1.5	2.4	0.000	0.000
	Number	Percent	Number	Percent		
Acute myocardial infarction prior to 60 days before index date (broad)	2,483	1.4%	2,599	1.4%	-0.063	-0.005
Acute myocardial infarction prior to 60 days before index date (narrow)	1,025	0.6%	1,072	0.6%	-0.026	-0.003

cder\_mpl2r\_wp011 Page 18 of 259



Table 1b. Baseline Characteristics of New Users of Saxagliptin vs New Users of Sitagliptin with Acute Myocardial Infarction in the Sentinel Distributed Database (SDD) between August 1, 2009 and September 30 2015 (Updated) (Matched, Aggregated), Ratio: 1:1, Caliper:0.01

Medical Product Covariate Balance

	Saxagliptin		Sitagliptin			
					Absolute	Standardized
Characteristic	Number	Percent	Number	Percent	Difference	Difference
Acute myocardial infarction (broad)	2,838	1.6%	3,015	1.6%	-0.097	-0.008
Hospitalized heart failure prior to 60 days	1,724	0.9%	1,770	1.0%	-0.025	-0.003
before index date						
Other ischemic heart disease	49,188	26.9%	49,421	27.0%	-0.127	-0.003
Congestive heart failure	20,298	11.1%	20,175	11.0%	0.067	0.002
Other heart disease	61,002	33.4%	60,861	33.3%	0.077	0.002
Stroke (broad)	18,357	10.0%	18,485	10.1%	-0.070	-0.002
Stroke (narrow)	1,121	0.6%	1,174	0.6%	-0.029	-0.004
Peripheral arterial disease	16,550	9.1%	16,573	9.1%	-0.013	0.000
All coronary revascularization procedures	15,123	8.3%	15,425	8.4%	-0.165	-0.006
Coronary artery bypass graft	7,701	4.2%	7,816	4.3%	-0.063	-0.003
Percutaneous coronary intervention	9,949	5.4%	10,046	5.5%	-0.053	-0.002
All carotid revascularization procedures	412	0.2%	437	0.2%	-0.014	-0.003
Carotid endarterectomy, etc.	****	****	****	****	-0.013	-0.003
Carotid bypass	****	****	****	****	-0.001	-0.002
All lower extremity revascularization	1,291	0.7%	1,258	0.7%	0.018	0.002
Lower extremity endarterectomy, etc.	823	0.5%	777	0.4%	0.025	0.004
Lower extremity bypass	183	0.1%	188	0.1%	-0.003	-0.001
Lower extremity amputation	457	0.3%	478	0.3%	-0.011	-0.002
All Prior Cardiovascular Disease Covariates	86,977	47.6%	87,068	47.6%	-0.050	-0.001
Asthma	16,019	8.8%	16,080	8.8%	-0.033	-0.001
Cancer (excluding non-melanoma skin cancer)	17,052	9.3%	17,090	9.4%	-0.021	-0.001
Chronic kidney disease (excluding end stage renal disease)	18,822	10.3%	18,753	10.3%	0.038	0.001
Chronic obstructive pulmonary disease	23,156	12.7%	23,162	12.7%	-0.003	0.000
Dementia	7,529	4.1%	7,658	4.2%	-0.071	-0.004
Depression	23,651	12.9%	23,806	13.0%	-0.085	-0.003
End stage renal disease (ESRD)	2,195	1.2%	2,182	1.2%	0.007	0.001
Fracture	7,788	4.3%	7,794	4.3%	-0.003	0.000
Human immunodeficiency virus (HIV) /	367	0.2%	380	0.2%	-0.007	-0.002
acquired immunodeficiency syndrome (AIDS)						
Hyperlipidemia or lipid disorder	144,768	79.2%	144,413	79.0%	0.194	0.005
Hypertension	154,050	84.3%	154,063	84.3%	-0.007	0.000
Hypoglycemia	10,609	5.8%	10,566	5.8%	0.024	0.001
Obesity (or weight gain)	36,680	20.1%	36,869	20.2%	-0.103	-0.003
Osteoporosis	14,338	7.8%	14,297	7.8%	0.022	0.001

cder\_mpl2r\_wp011 Page 19 of 259



**Covariate Balance** 

Table 1b. Baseline Characteristics of New Users of Saxagliptin vs New Users of Sitagliptin with Acute Myocardial Infarction in the Sentinel Distributed Database (SDD) between August 1, 2009 and September 30 2015 (Updated) (Matched, Aggregated), Ratio: 1:1, Caliper:0.01

**Medical Product** 

lardized erence
erence
004
.001
.004
014
.017
.002
067
005
.031
-
-
.002
.001
.004
.001
.002
004
001
.001
.003
.006
.004
.003
.001
.000
.003
.004
.001

cder\_mpl2r\_wp011 Page 20 of 259

3.3%

34.9%

1.2%

4.1%

84.8%

5,974

63,742

2,239

7,535

155,083

5,931

63,812

1,782

7,423

155,335

3.2%

34.9%

1.0%

4.1%

85.0%

0.024

-0.038

0.250

0.061

-0.138

0.001

-0.001

0.024

0.003

-0.004

Non-ARA potassium sparing diuretics (B)

Central alpha-2 receptor agonists (B)

All anti-hypertensive agents (B)

Thiazide diuretics (B)

Renin inhibitors (B)



Table 1b. Baseline Characteristics of New Users of Saxagliptin vs New Users of Sitagliptin with Acute Myocardial Infarction in the Sentinel Distributed Database (SDD) between August 1, 2009 and September 30 2015 (Updated) (Matched, Aggregated), Ratio: 1:1, Caliper:0.01

<b>Medical Product</b>	<b>Covariate Balance</b>
	1.

	Saxagliptin		Sitagliptin			
					Absolute	Standardized
Characteristic	Number	Percent	Number	Percent	Difference	Difference
Lipid lowering agents (B)	132,495	72.5%	132,535	72.5%	-0.022	0.000
Alpha-glucosidase inhibitors (C)	730	0.4%	945	0.5%	-0.118	-0.017
Biguanides (C)	113,505	62.1%	113,332	62.0%	0.095	0.002
Other DPP-4 inhibitors (C)	1,323	0.7%	799	0.4%	0.287	0.038
GLP-1 analogues (C)	2,460	1.3%	2,384	1.3%	0.042	0.004
Meglitinides (C)	2,563	1.4%	3,234	1.8%	-0.367	-0.029
Saxagliptin (C)	182,777	100.0%	-	0.0%	100.000	-
Sitagliptin (C)	-	0.0%	182,777	100.0%	-100.000	-
Pioglitazone (C)	18,214	10.0%	18,361	10.0%	-0.080	-0.003
First-generation sulfonylureas (C)	38	0.0%	28	0.0%	0.005	0.004
Second-generation sulfonylureas (C)	64,397	35.2%	64,900	35.5%	-0.275	-0.006
Long-acting insulins (C)	19,344	10.6%	19,408	10.6%	-0.035	-0.001
Short-acting insulins (C)	5,395	3.0%	5,387	2.9%	0.004	0.000
Other thiazolidinediones (C)	1,201	0.7%	1,209	0.7%	-0.004	-0.001
SGLT-2 inhibitors (C)	952	0.5%	937	0.5%	0.008	0.001
Amylin analog-types (C)	49	0.0%	55	0.0%	-0.003	-0.002
All anti-diabetics (C)	182,777	100.0%	182,777	100.0%	0.000	-
Angiotensin-converting enzyme inhibitors (C)	67,506	36.9%	67,942	37.2%	-0.239	-0.005
Alpha blockers (C)	3,947	2.2%	4,027	2.2%	-0.044	-0.003
Angiotensin receptor blockers (C)	44,206	24.2%	44,020	24.1%	0.102	0.002
Beta blockers (C)	60,828	33.3%	60,726	33.2%	0.056	0.001
Calcium channel blockers (C)	37,971	20.8%	37,921	20.7%	0.027	0.001
Direct vasodilators (C)	2,644	1.4%	2,768	1.5%	-0.068	-0.006
Loop diuretics (C)	23,354	12.8%	23,745	13.0%	-0.214	-0.006
Aldosterone receptor agonists (ARAs) (C)	4,910	2.7%	4,874	2.7%	0.020	0.001
Non-ARA potassium sparing diuretics (C)	3,884	2.1%	3,890	2.1%	-0.003	0.000
Thiazide diuretics (C)	48,187	26.4%	48,199	26.4%	-0.007	0.000
Renin inhibitors (C)	1,330	0.7%	1,037	0.6%	0.160	0.020
Central alpha-2 receptor agonists (C)	4,900	2.7%	4,874	2.7%	0.014	0.001
All anti-hypertensive agents (C)	140,950	77.1%	141,209	77.3%	-0.142	-0.003
Lipid lowering agents (C)	110,455	60.4%	110,589	60.5%	-0.073	-0.001
Health Service Utilization Intensity:						
Non-acute institutional stay (IS visit) during	7,755	4.2%	7,721	4.2%	0.019	0.001
prior year						
Any inpatient hospital encounter (IP visit) within prior 30 day	6,184	3.4%	6,177	3.4%	0.004	0.000
Any inpatient hospital encounter (IP visit) 31-365 days prior to index date	29,149	15.9%	29,352	16.1%	-0.111	-0.003

cder\_mpl2r\_wp011 Page 21 of 259



Table 1b. Baseline Characteristics of New Users of Saxagliptin vs New Users of Sitagliptin with Acute Myocardial Infarction in the Sentinel Distributed Database (SDD) between August 1, 2009 and September 30 2015 (Updated) (Matched, Aggregated), Ratio: 1:1, Caliper:0.01

**Medical Product Covariate Balance** Saxagliptin Sitagliptin **Absolute** Standardized **Difference** Difference Characteristic Number Percent Number **Percent** Any emergency room encounter (ED visit) 8,230 4.5% 8,370 4.6% -0.077 -0.004 within prior 30 days Any emergency room encounter (ED visit) 31--0.002 44,274 24.2% 44,442 24.3% -0.092 365 days prior to index date **Standard Standard Deviation** Mean Deviation Mean 15.3 Mean number of ambulatory encounters 18.2 14.9 18.2 0.007 0.000 (AV) Mean number of emergency room 0.5 1.4 0.5 1.4 -0.009 -0.006 encounters (ED) Mean number of inpatient hospital 0.3 0.8 0.3 8.0 -0.007 -0.009 encounters (IP) Mean number of non-acute institutional 0.1 0.5 0.1 0.5 -0.004 -0.008 encounters (IS) Mean number of other ambulatory 4.9 8.6 5.2 10.0 -0.367-0.039 encounters (OA) 10.1 -0.004 Mean number of unique drug classes 10.1 5.4 5.4 -0.021 Mean number of generics -0.002 11.6 6.4 11.6 6.4 -0.016

50.2

Mean number of filled prescriptions

37.7

51.1

38.7

-0.878

-0.023

cder\_mpl2r\_wp011 Page 22 of 259

<sup>\*\*\*\*\*</sup>Data are not presented in these cells due to a small sample size or to assure a small cell cannot be recalculated through the cells

<sup>&</sup>lt;sup>1</sup>All metrics are based on total number of episodes per group, except for sex, race, and hispanic origin which are based on total number of unique patients



Table 1c. Baseline Characteristics of New Users of Saxagliptin vs New Users of Pioglitazone with Acute Myocardial Infarction in the Sentinel Distributed Database (SDD) between August 1, 2009 and September 30 2015 (Updated) (Unmatched, Aggregated), Ratio: 1:1, Caliper:0.01

		Medica	Covariate Balance			
	Saxa	ngliptin	Sita	gliptin		
Characteristic	Number	Percent	Number	Percent	Absolute Difference	Standardized Difference
Patients	163,182	100.0%	331,580	100.0%	-	-
Tationics	103,102	Standard	331,300	Standard		
Demographics <sup>1</sup>	Mean	Deviation	Mean	Deviation		
Mean age (years)	64.0	10.8	64.0	11.4	-0.003	0.000
Age (years)	Number	Percent	Number	Percent		
18-29	924	0.6%	2,173	0.7%	-0.089	-0.011
30-44	13,354	8.2%	26,228	7.9%	0.273	0.010
45-54	27,887	17.1%	55,199	16.6%	0.442	0.012
55-64	36,204	22.2%	74,228	22.4%	-0.200	-0.005
65-74	51,204	31.4%	107,904	32.5%	-1.164	-0.025
75-84	26,898	16.5%	53,713	16.2%	0.284	0.008
85+	6,711	4.1%	12,135	3.7%	0.453	0.023
Sex	·		·			
Female	84,592	51.8%	157,143	47.4%	4.447	0.089
Male	78,590	48.2%	174,437	52.6%	-4.447	-0.089
Race			•			
American Indian or Alaska Native	1,054	0.6%	2,528	0.8%	-0.117	-0.014
Asian	4,622	2.8%	13,132	4.0%	-1.128	-0.062
Black or African American	13,139	8.1%	29,735	9.0%	-0.916	-0.033
Native Hawaiian or Other Pacific Islander	143	0.1%	985	0.3%	-0.209	-0.048
Unknown	69,390	42.5%	126,904	38.3%	4.251	0.087
White	74,834	45.9%	158,296	47.7%	-1.881	-0.038
Year	•		•			
2009	1,010	0.6%	20,841	6.3%	-5.666	-0.314
2010	9,583	5.9%	55,643	16.8%	-10.909	-0.349
2011	39,063	23.9%	86,917	26.2%	-2.275	-0.052
2012	39,326	24.1%	36,473	11.0%	13.100	0.350
2013	32,693	20.0%	40,480	12.2%	7.826	0.214
2014	24,780	15.2%	48,859	14.7%	0.450	0.013
2015	16,727	10.3%	42,367	12.8%	-2.527	-0.079
		Standard		Standard		
Recorded history of:	Mean	Deviation	Mean	Deviation		
Prior combined comorbidity raw score	0.9	1.9	0.9	1.9	0.002	0.001
	Number	Percent	Number	Percent		
Acute myocardial infarction prior to 60 days before index date (broad)	1,222	0.7%	2,024	0.6%	0.138	0.017
Acute myocardial infarction prior to 60 days before index date (narrow)	435	0.3%	722	0.2%	0.049	0.010
serore mack date (marrow)						

cder\_mpl2r\_wp011 Page 23 of 259



Table 1c. Baseline Characteristics of New Users of Saxagliptin vs New Users of Pioglitazone with Acute Myocardial Infarction in the Sentinel Distributed Database (SDD) between August 1, 2009 and September 30 2015 (Updated) (Unmatched, Aggregated), Ratio: 1:1, Caliper:0.01

Medical Product Covariate Balance

	Saxagliptin		Sitagliptin			
					Absolute	Standardized
Characteristic	Number	Percent	Number	Percent	Difference	Difference
Acute myocardial infarction (broad)	1,427	0.9%	2,405	0.7%	0.149	0.017
Hospitalized heart failure prior to 60 days	-	0.0%	-	0.0%	0.000	-
before index date						
Other ischemic heart disease	34,810	21.3%	60,921	18.4%	2.959	0.074
Congestive heart failure	-	0.0%	-	0.0%	0.000	-
Other heart disease	43,775	26.8%	76,654	23.1%	3.708	0.086
Stroke (broad)	13,731	8.4%	24,153	7.3%	1.130	0.042
Stroke (narrow)	784	0.5%	1,760	0.5%	-0.050	-0.007
Peripheral arterial disease	11,740	7.2%	21,082	6.4%	0.836	0.033
All coronary revascularization procedures	9,261	5.7%	15,866	4.8%	0.890	0.040
Coronary artery bypass graft	4,386	2.7%	7,579	2.3%	0.402	0.026
Percutaneous coronary intervention	6,062	3.7%	10,129	3.1%	0.660	0.037
All carotid revascularization procedures	289	0.2%	506	0.2%	0.025	0.006
Carotid endarterectomy, etc.	****	****	****	****	0.024	0.006
Carotid bypass	****	****	****	****	0.000	0.001
All lower extremity revascularization	856	0.5%	1,918	0.6%	-0.054	-0.007
Lower extremity endarterectomy, etc.	531	0.3%	1,062	0.3%	0.005	0.001
Lower extremity bypass	112	0.1%	249	0.1%	-0.006	-0.002
Lower extremity amputation	310	0.2%	830	0.3%	-0.060	-0.013
All Prior Cardiovascular Disease Covariates	65,419	40.1%	118,890	35.9%	4.234	0.087
Asthma	13,010	8.0%	24,030	7.2%	0.726	0.027
Cancer (excluding non-melanoma skin cancer)	14,217	8.7%	25,326	7.6%	1.074	0.039
Chronic kidney disease (excluding end stage	12,932	7.9%	30,866	9.3%	-1.384	-0.049
renal disease)						
Chronic obstructive pulmonary disease	15,351	9.4%	28,032	8.5%	0.953	0.033
Dementia	5,403	3.3%	11,295	3.4%	-0.095	-0.005
Depression	19,994	12.3%	40,135	12.1%	0.148	0.005
End stage renal disease (ESRD)	1,232	0.8%	3,338	1.0%	-0.252	-0.027
Fracture	5,775	3.5%	12,522	3.8%	-0.237	-0.013
Human immunodeficiency virus (HIV) /	332	0.2%	1,193	0.4%	-0.156	-0.030
acquired immunodeficiency syndrome (AIDS)						
Hyperlipidemia or lipid disorder	127,459	78.1%	250,257	75.5%	2.634	0.062
Hypertension	134,152	82.2%	264,403	79.7%	2.470	0.063
Hypoglycemia	7,902	4.8%	18,895	5.7%	-0.856	-0.038
Obesity (or weight gain)	31,235	19.1%	59,314	17.9%	1.253	0.032

cder\_mpl2r\_wp011 Page 24 of 259



Table 1c. Baseline Characteristics of New Users of Saxagliptin vs New Users of Pioglitazone with Acute Myocardial Infarction in the Sentinel Distributed Database (SDD) between August 1, 2009 and September 30 2015 (Updated) (Unmatched, Aggregated), Ratio: 1:1, Caliper:0.01

Medical I	Covariate Balance	е	
		71	
Saxagliptin	Sitagliptin		

	Saxagliptin Sitagliptin		Sitagliptin			
					Absolute	Standardized
Characteristic	Number	Percent	Number	Percent	Difference	Difference
Osteoporosis	11,736	7.2%	20,717	6.2%	0.944	0.038
Peripheral neuropathy	31,963	19.6%	64,981	19.6%	-0.010	0.000
Tobacco use	14,914	9.1%	29,704	9.0%	0.181	0.006
All comorbidity covariates	155,476	95.3%	310,286	93.6%	1.700	0.074
History of use:						
Alpha-glucosidase inhibitors (B)	1,092	0.7%	2,706	0.8%	-0.147	-0.017
Biguanides (B)	117,650	72.1%	231,364	69.8%	2.321	0.051
Other dipeptidyl peptidase-4 (DPP-4) inhibitors (B)	3,600	2.2%	5,385	1.6%	0.582	0.042
Glucagon-like peptide-1 (GLP-1) analogues (B)	6,257	3.8%	16,358	4.9%	-1.099	-0.054
Meglitinides (B)	3,352	2.1%	6,284	1.9%	0.159	0.011
Saxagliptin (B)	-	0.0%	-	0.0%	0.000	-
Sitagliptin (B)	32,775	20.1%	60,094	18.1%	1.961	0.050
Pioglitazone (B)	-	0.0%	-	0.0%	0.000	-
First-generation sulfonylureas (B)	55	0.0%	567	0.2%	-0.137	-0.043
Second-generation sulfonylureas (B)	73,941	45.3%	170,652	51.5%	-6.154	-0.123
Long-acting insulins (B)	24,475	15.0%	54,365	16.4%	-1.397	-0.038
Short-acting insulins (B)	9,184	5.6%	22,885	6.9%	-1.274	-0.053
Other thiazolidinediones (B)	3,948	2.4%	35,306	10.6%	-8.228	-0.338
Sodium-glucose cotransporter-2 (SGLT-2) inhibitors (B)	1,790	1.1%	3,994	1.2%	-0.108	-0.010
Amylin analog-types (B)	145	0.1%	431	0.1%	-0.041	-0.012
All anti-diabetics (B)	144,829	88.8%	295,167	89.0%	-0.265	-0.008
Angiotensin-converting enzyme inhibitors (B)	74,737	45.8%	162,609	49.0%	-3.241	-0.065
Alpha blockers (B)	4,252	2.6%	10,118	3.1%	-0.446	-0.027
Angiotensin receptor blockers (B)	46,855	28.7%	80,390	24.2%	4.469	0.101
Beta blockers (B)	58,575	35.9%	110,780	33.4%	2.486	0.052
Calcium channel blockers (B)	39,988	24.5%	77,978	23.5%	0.988	0.023
Direct vasodilators (B)	2,486	1.5%	4,518	1.4%	0.161	0.013
Loop diuretics (B)	19,447	11.9%	35,340	10.7%	1.259	0.040
Aldosterone receptor agonists (ARAs) (B)	3,829	2.3%	6,585	2.0%	0.361	0.025
Non-ARA potassium sparing diuretics (B)	5,182	3.2%	10,219	3.1%	0.094	0.005
Thiazide diuretics (B)	56,262	34.5%	109,595	33.1%	1.426	0.030
Renin inhibitors (B)	1,639	1.0%	2,161	0.7%	0.353	0.039
Central alpha-2 receptor agonists (B)	5,754	3.5%	10,802	3.3%	0.268	0.015
All anti-hypertensive agents (B)	134,849	82.6%	269,546	81.3%	1.346	0.035
Lipid lowering agents (B)	115,465	70.8%	234,028	70.6%	0.179	0.004
Alpha-glucosidase inhibitors (C)	642	0.4%	1,763	0.5%	-0.138	-0.020

cder\_mpl2r\_wp011 Page 25 of 259



Table 1c. Baseline Characteristics of New Users of Saxagliptin vs New Users of Pioglitazone with Acute Myocardial Infarction in the Sentinel Distributed Database (SDD) between August 1, 2009 and September 30 2015 (Updated) (Unmatched, Aggregated), Ratio: 1:1, Caliper:0.01

Medical Product Covariate Balance

	Saxa	gliptin	Sitagliptin			
					Absolute	Standardized
Characteristic	Number	Percent	Number	Percent	Difference	Difference
Biguanides (C)	106,699	65.4%	196,923	59.4%	5.997	0.124
Other DPP-4 inhibitors (C)	1,318	0.8%	6,640	2.0%	-1.195	-0.102
GLP-1 analogues (C)	2,262	1.4%	10,115	3.1%	-1.664	-0.113
Meglitinides (C)	2,040	1.3%	4,170	1.3%	-0.007	-0.001
Saxagliptin (C)	163,182	100.0%	-	0.0%	100.000	-
Sitagliptin (C)	10,758	6.6%	44,192	13.3%	-6.735	-0.226
Pioglitazone (C)	-	0.0%	331,580	100.0%	-100.000	-
First-generation sulfonylureas (C)	29	0.0%	357	0.1%	-0.090	-0.036
Second-generation sulfonylureas (C)	56,116	34.4%	141,400	42.6%	-8.256	-0.170
Long-acting insulins (C)	16,673	10.2%	37,910	11.4%	-1.216	-0.039
Short-acting insulins (C)	4,275	2.6%	12,379	3.7%	-1.114	-0.064
Other thiazolidinediones (C)	1,153	0.7%	13,641	4.1%	-3.407	-0.224
SGLT-2 inhibitors (C)	1,386	0.8%	2,812	0.8%	0.001	0.000
Amylin analog-types (C)	36	0.0%	165	0.0%	-0.028	-0.015
All anti-diabetics (C)	163,182	100.0%	331,580	100.0%	0.000	-
Angiotensin-converting enzyme inhibitors (C)	58,810	36.0%	134,208	40.5%	-4.436	-0.091
Alpha blockers (C)	3,175	1.9%	7,660	2.3%	-0.364	-0.025
Angiotensin receptor blockers (C)	39,504	24.2%	68,570	20.7%	3.529	0.085
Beta blockers (C)	48,042	29.4%	92,200	27.8%	1.634	0.036
Calcium channel blockers (C)	32,410	19.9%	65,213	19.7%	0.194	0.005
Direct vasodilators (C)	1,692	1.0%	3,131	0.9%	0.093	0.009
Loop diuretics (C)	12,261	7.5%	22,973	6.9%	0.585	0.023
Aldosterone receptor agonists (ARAs) (C)	2,694	1.7%	4,743	1.4%	0.220	0.018
Non-ARA potassium sparing diuretics (C)	3,418	2.1%	7,262	2.2%	-0.096	-0.007
Thiazide diuretics (C)	43,665	26.8%	87,549	26.4%	0.355	0.008
Renin inhibitors (C)	949	0.6%	1,443	0.4%	0.146	0.021
Central alpha-2 receptor agonists (C)	3,821	2.3%	7,526	2.3%	0.072	0.005
All anti-hypertensive agents (C)	121,444	74.4%	247,306	74.6%	-0.162	-0.004
Lipid lowering agents (C)	95,929	58.8%	201,820	60.9%	-2.080	-0.042
Health Service Utilization Intensity:						
Non-acute institutional stay (IS visit) during	4,377	2.7%	11,084	3.3%	-0.661	-0.039
prior year						
Any inpatient hospital encounter (IP visit) within prior 30 day	3,525	2.2%	10,934	3.3%	-1.137	-0.070
Any inpatient hospital encounter (IP visit) 31-365 days prior to index date	18,789	11.5%	37,241	11.2%	0.283	0.009

cder\_mpl2r\_wp011 Page 26 of 259



Table 1c. Baseline Characteristics of New Users of Saxagliptin vs New Users of Pioglitazone with Acute Myocardial Infarction in the Sentinel Distributed Database (SDD) between August 1, 2009 and September 30 2015 (Updated) (Unmatched, Aggregated), Ratio: 1:1, Caliper:0.01

**Medical Product Covariate Balance** Saxagliptin Sitagliptin **Absolute** Standardized **Difference Difference** Characteristic Number Percent Number **Percent** Any emergency room encounter (ED visit) 6,499 4.0% 15,300 4.6% -0.632 -0.031 within prior 30 days Any emergency room encounter (ED visit) 31-0.008 35,856 22.0% 71,706 21.6% 0.347 365 days prior to index date Standard Standard **Deviation Deviation** Mean Mean Mean number of ambulatory encounters (AV) 16.7 14.0 15.3 13.6 1.394 0.101 Mean number of emergency room encounters 0.4 1.3 0.4 1.3 -0.012-0.010 Mean number of inpatient hospital encounters 0.2 0.6 0.2 0.6 -0.015 -0.025 (IP) Mean number of non-acute institutional 0.0 0.3 0.1 0.4 -0.012 -0.031 encounters (IS) 7.4 -0.028 Mean number of other ambulatory 3.9 6.5 4.1 -0.195encounters (OA) Mean number of unique drug classes 9.4 5.1 8.9 5.0 0.546 0.108 Mean number of generics 10.8 6.1 10.3 5.9 0.521 0.087

35.2

44.3

34.8

2.127

0.061

46.4

Mean number of filled prescriptions

cder\_mpl2r\_wp011 Page 27 of 259

<sup>\*\*\*\*\*</sup>Data are not presented in these cells due to a small sample size or to assure a small cell cannot be recalculated through the cells

<sup>&</sup>lt;sup>1</sup>All metrics are based on total number of episodes per group, except for sex, race, and hispanic origin which are based on total number of unique patients



Table 1d. Baseline Characteristics of New Users of Saxagliptin vs New Users of Pioglitazone with Acute Myocardial Infarction in the Sentinel Distributed Database (SDD) between August 1, 2009 and September 30 2015 (Updated) (Matched, Aggregated), Ratio: 1:1, Caliper:0.01

	Medical Product				Covariate Balance		
	Saxa	ıgliptin	Sita	gliptin			
Characteristic	Number	Percent	Number	Percent	Absolute Difference	Standardized Difference	
Patients	136,510	84.3%	136,510	43.6%	-	-	
	,	Standard	,	Standard			
Demographics <sup>1</sup>	Mean	Deviation	Mean	Deviation			
Mean age (years)	65.0	11.0	65.0	11.1	-0.018	-0.002	
Age (years)	Number	Percent	Number	Percent			
18-29	714	0.5%	892	0.7%	-0.130	-0.017	
30-44	10,096	7.4%	10,021	7.3%	0.055	0.002	
45-54	20,851	15.3%	20,655	15.1%	0.144	0.004	
55-64	27,650	20.3%	27,512	20.2%	0.101	0.003	
65-74	46,601	34.1%	46,604	34.1%	-0.002	0.000	
75-84	24,475	17.9%	25,011	18.3%	-0.393	-0.010	
85+	6,123	4.5%	5,815	4.3%	0.226	0.011	
Sex	•		•				
Female	70,285	51.5%	70,431	51.6%	-0.107	-0.002	
Male	66,225	48.5%	66,079	48.4%	0.107	0.002	
Race	,		•				
American Indian or Alaska Native	1,000	0.7%	1,072	0.8%	-0.053	-0.006	
Asian	4,258	3.1%	4,244	3.1%	0.010	0.001	
Black or African American	12,080	8.8%	12,029	8.8%	0.037	0.001	
Native Hawaiian or Other Pacific Islander	141	0.1%	129	0.1%	0.009	0.003	
Unknown	50,005	36.6%	50,080	36.7%	-0.055	-0.001	
White	69,026	50.6%	68,956	50.5%	0.051	0.001	
Year	,-		,				
2009	1,001	0.7%	1,234	0.9%	-0.171	-0.019	
2010	9,432	6.9%	9,337	6.8%	0.070	0.003	
2011	37,080	27.2%	36,763	26.9%	0.232	0.005	
2012	26,474	19.4%	26,917	19.7%	-0.325	-0.008	
2013	26,310	19.3%	26,496	19.4%	-0.136	-0.003	
2014	22,937	16.8%	22,634	16.6%	0.222	0.006	
2015	13,276	9.7%	13,129	9.6%	0.108	0.004	
	10,1.0	Standard	10,110	Standard	0.200	0.00	
Recorded history of:	Mean	Deviation	Mean	Deviation			
Prior combined comorbidity raw score	1.0	1.9	1.0	2.0	-0.008	-0.004	
•	Number	Percent	Number	Percent			
Acute myocardial infarction prior to 60 days before index date (broad)	989	0.7%	957	0.7%	0.023	0.003	
Acute myocardial infarction prior to 60 days before index date (narrow)	342	0.3%	346	0.3%	-0.003	-0.001	

cder\_mpl2r\_wp011 Page 28 of 259



Table 1d. Baseline Characteristics of New Users of Saxagliptin vs New Users of Pioglitazone with Acute Myocardial Infarction in the Sentinel Distributed Database (SDD) between August 1, 2009 and September 30 2015 (Updated) (Matched, Aggregated), Ratio: 1:1, Caliper:0.01

Medical Product Covariate Balance

	Saxagliptin		Sitagliptin			
					Absolute	Standardized
Characteristic	Number	Percent	Number	Percent	Difference	Difference
Acute myocardial infarction (broad)	1,179	0.9%	1,103	0.8%	0.056	0.006
Hospitalized heart failure prior to 60 days	-	0.0%	-	0.0%	0.000	-
before index date						
Other ischemic heart disease	29,679	21.7%	29,915	21.9%	-0.173	-0.004
Congestive heart failure	-	0.0%	-	0.0%	0.000	-
Other heart disease	37,135	27.2%	37,365	27.4%	-0.168	-0.004
Stroke (broad)	11,841	8.7%	12,001	8.8%	-0.117	-0.004
Stroke (narrow)	688	0.5%	677	0.5%	0.008	0.001
Peripheral arterial disease	10,190	7.5%	10,191	7.5%	-0.001	0.000
All coronary revascularization procedures	7,867	5.8%	7,926	5.8%	-0.043	-0.002
Coronary artery bypass graft	3,777	2.8%	3,810	2.8%	-0.024	-0.001
Percutaneous coronary intervention	5,095	3.7%	5,060	3.7%	0.026	0.001
All carotid revascularization procedures	232	0.2%	241	0.2%	-0.007	-0.002
Carotid endarterectomy, etc.	232	0.2%	241	0.2%	-0.007	-0.002
Carotid bypass	-	0.0%	-	0.0%	0.000	-
All lower extremity revascularization	780	0.6%	794	0.6%	-0.010	-0.001
Lower extremity endarterectomy, etc.	479	0.4%	496	0.4%	-0.012	-0.002
Lower extremity bypass	100	0.1%	108	0.1%	-0.006	-0.002
Lower extremity amputation	290	0.2%	283	0.2%	0.005	0.001
All Prior Cardiovascular Disease Covariates	55,994	41.0%	56,054	41.1%	-0.044	-0.001
Asthma	10,826	7.9%	10,936	8.0%	-0.081	-0.003
Cancer (excluding non-melanoma skin cancer)	12,018	8.8%	12,098	8.9%	-0.059	-0.002
Chronic kidney disease (excluding end stage	11,786	8.6%	11,813	8.7%	-0.020	-0.001
renal disease)						
Chronic obstructive pulmonary disease	13,442	9.8%	13,586	10.0%	-0.105	-0.004
Dementia	4,940	3.6%	4,978	3.6%	-0.028	-0.001
Depression	17,250	12.6%	17,321	12.7%	-0.052	-0.002
End stage renal disease (ESRD)	1,180	0.9%	1,202	0.9%	-0.016	-0.002
Fracture	5,118	3.7%	5,117	3.7%	0.001	0.000
Human immunodeficiency virus (HIV) /	308	0.2%	315	0.2%	-0.005	-0.001
acquired immunodeficiency syndrome (AIDS)						
Hyperlipidemia or lipid disorder	106,216	77.8%	106,203	77.8%	0.010	0.000
Hypertension	112,809	82.6%	112,918	82.7%	-0.080	-0.002
Hypoglycemia	7,014	5.1%	6,996	5.1%	0.013	0.001
Obesity (or weight gain)	25,397	18.6%	25,473	18.7%	-0.056	-0.001

cder\_mpl2r\_wp011 Page 29 of 259



**Covariate Balance** 

Table 1d. Baseline Characteristics of New Users of Saxagliptin vs New Users of Pioglitazone with Acute Myocardial Infarction in the Sentinel Distributed Database (SDD) between August 1, 2009 and September 30 2015 (Updated) (Matched, Aggregated), Ratio: 1:1, Caliper:0.01

**Medical Product** 

	Saxagliptin		Sitagliptin			
					Absolute	Standardized
Characteristic	Number	Percent	Number	Percent	Difference	Difference
Osteoporosis	10,053	7.4%	10,036	7.4%	0.012	0.000
Peripheral neuropathy	27,756	20.3%	27,898	20.4%	-0.104	-0.003
Tobacco use	12,842	9.4%	12,820	9.4%	0.016	0.001
All comorbidity covariates	130,119	95.3%	129,625	95.0%	0.362	0.017
History of use:						
Alpha-glucosidase inhibitors (B)	995	0.7%	1,011	0.7%	-0.012	-0.001
Biguanides (B)	96,871	71.0%	96,708	70.8%	0.119	0.003
Other dipeptidyl peptidase-4 (DPP-4) inhibitors (B)	3,278	2.4%	2,539	1.9%	0.541	0.037
Glucagon-like peptide-1 (GLP-1) analogues (B)	5,364	3.9%	5,404	4.0%	-0.029	-0.002
Meglitinides (B)	3,014	2.2%	2,426	1.8%	0.431	0.031
Saxagliptin (B)	-	0.0%	-	0.0%	0.000	-
Sitagliptin (B)	22,124	16.2%	22,724	16.6%	-0.440	-0.012
Pioglitazone (B)	-	0.0%	-	0.0%	0.000	-
First-generation sulfonylureas (B)	51	0.0%	47	0.0%	0.003	0.002
Second-generation sulfonylureas (B)	64,745	47.4%	65,074	47.7%	-0.241	-0.005
Long-acting insulins (B)	21,328	15.6%	21,376	15.7%	-0.035	-0.001
Short-acting insulins (B)	8,402	6.2%	8,403	6.2%	-0.001	0.000
Other thiazolidinediones (B)	3,912	2.9%	4,267	3.1%	-0.260	-0.015
Sodium-glucose cotransporter-2 (SGLT-2) inhibitors (B)	1,404	1.0%	1,342	1.0%	0.045	0.005
Amylin analog-types (B)	133	0.1%	152	0.1%	-0.014	-0.004
All anti-diabetics (B)	121,142	88.7%	118,977	87.2%	1.586	0.049
Angiotensin-converting enzyme inhibitors (B)	64,074	46.9%	64,196	47.0%	-0.089	-0.002
Alpha blockers (B)	3,752	2.7%	4,117	3.0%	-0.267	-0.016

cder\_mpl2r\_wp011 Page 30 of 259

37,562

49,804

34,443

2,161

16,943

3,220

4,354

46,993

1,330

4,966

113,450

96,725

584

27.5%

36.5%

25.2%

1.6%

12.4%

2.4%

3.2%

34.4%

1.0%

3.6%

83.1%

70.9%

0.4%

37,741

49,997

34,550

2,047

16,455

3,220

4,503

47,121

1,047

5,015

113,191

97,035

636

27.6%

36.6%

25.3%

1.5%

12.1%

2.4%

3.3%

34.5%

0.8%

3.7%

82.9%

71.1%

0.5%

-0.131

-0.141

-0.078

0.084

0.357

0.000

-0.109

-0.094

0.207

-0.036

0.190

-0.227

-0.038

-0.003

-0.003

-0.002

0.007

0.011

0.000

-0.006

-0.002

0.022

-0.002

0.005

-0.005

-0.006

Angiotensin receptor blockers (B)

Aldosterone receptor agonists (ARAs) (B)

Non-ARA potassium sparing diuretics (B)

Central alpha-2 receptor agonists (B)

All anti-hypertensive agents (B)

Alpha-glucosidase inhibitors (C)

Lipid lowering agents (B)

Calcium channel blockers (B)

Beta blockers (B)

Loop diuretics (B)

Direct vasodilators (B)

Thiazide diuretics (B)

Renin inhibitors (B)



Table 1d. Baseline Characteristics of New Users of Saxagliptin vs New Users of Pioglitazone with Acute Myocardial Infarction in the Sentinel Distributed Database (SDD) between August 1, 2009 and September 30 2015 (Updated) (Matched, Aggregated), Ratio: 1:1, Caliper:0.01

Medical Product Covariate Balance

	Saxa	gliptin	Sitagliptin			
					Absolute	Standardized
Characteristic	Number	Percent	Number	Percent	Difference	Difference
Biguanides (C)	85,241	62.4%	84,744	62.1%	0.364	0.008
Other DPP-4 inhibitors (C)	1,182	0.9%	3,136	2.3%	-1.431	-0.115
GLP-1 analogues (C)	2,149	1.6%	2,205	1.6%	-0.041	-0.003
Meglitinides (C)	1,845	1.4%	1,585	1.2%	0.190	0.017
Saxagliptin (C)	136,510	100.0%	-	0.0%	100.000	-
Sitagliptin (C)	9,498	7.0%	9,511	7.0%	-0.010	0.000
Pioglitazone (C)	-	0.0%	136,510	100.0%	-100.000	-
First-generation sulfonylureas (C)	28	0.0%	29	0.0%	-0.001	-0.001
Second-generation sulfonylureas (C)	50,481	37.0%	50,555	37.0%	-0.054	-0.001
Long-acting insulins (C)	14,714	10.8%	14,628	10.7%	0.063	0.002
Short-acting insulins (C)	4,021	2.9%	4,031	3.0%	-0.007	0.000
Other thiazolidinediones (C)	1,146	0.8%	1,324	1.0%	-0.130	-0.014
SGLT-2 inhibitors (C)	1,088	0.8%	1,046	0.8%	0.031	0.003
Amylin analog-types (C)	33	0.0%	56	0.0%	-0.017	-0.009
All anti-diabetics (C)	136,510	100.0%	136,510	100.0%	0.000	-
Angiotensin-converting enzyme inhibitors (C)	51,135	37.5%	51,165	37.5%	-0.022	0.000
Alpha blockers (C)	2,827	2.1%	3,039	2.2%	-0.155	-0.011
Angiotensin receptor blockers (C)	31,757	23.3%	31,814	23.3%	-0.042	-0.001
Beta blockers (C)	41,117	30.1%	41,163	30.2%	-0.034	-0.001
Calcium channel blockers (C)	28,170	20.6%	28,162	20.6%	0.006	0.000
Direct vasodilators (C)	1,501	1.1%	1,381	1.0%	0.088	0.009
Loop diuretics (C)	10,772	7.9%	10,435	7.6%	0.247	0.009
Aldosterone receptor agonists (ARAs) (C)	2,265	1.7%	2,294	1.7%	-0.021	-0.002
Non-ARA potassium sparing diuretics (C)	2,923	2.1%	3,124	2.3%	-0.147	-0.010
Thiazide diuretics (C)	36,744	26.9%	36,812	27.0%	-0.050	-0.001
Renin inhibitors (C)	831	0.6%	614	0.4%	0.159	0.022
Central alpha-2 receptor agonists (C)	3,348	2.5%	3,383	2.5%	-0.026	-0.002
All anti-hypertensive agents (C)	102,853	75.3%	102,940	75.4%	-0.064	-0.001
Lipid lowering agents (C)	81,397	59.6%	81,428	59.6%	-0.023	0.000
Health Service Utilization Intensity:						
Non-acute institutional stay (IS visit) during	4,043	3.0%	4,028	3.0%	0.011	0.001
prior year						
Any inpatient hospital encounter (IP visit)	3,354	2.5%	3,425	2.5%	-0.052	-0.003
within prior 30 day						
Any inpatient hospital encounter (IP visit) 31-	16,325	12.0%	16,510	12.1%	-0.136	-0.004
365 days prior to index date						

cder\_mpl2r\_wp011 Page 31 of 259



Table 1d. Baseline Characteristics of New Users of Saxagliptin vs New Users of Pioglitazone with Acute Myocardial Infarction in the Sentinel Distributed Database (SDD) between August 1, 2009 and September 30 2015 (Updated) (Matched, Aggregated), Ratio: 1:1, Caliper:0.01

**Medical Product Covariate Balance** Saxagliptin Sitagliptin **Absolute** Standardized **Difference Difference** Characteristic Number **Percent** Number **Percent** Any emergency room encounter (ED visit) 5,775 4.2% 5,791 4.2% -0.012 -0.001 within prior 30 days Any emergency room encounter (ED visit) 31--0.070 -0.002 30,613 22.4% 30,708 22.5% 365 days prior to index date Standard **Standard Deviation Deviation** Mean Mean 13.8 Mean number of ambulatory encounters (AV) 16.8 16.9 14.6 -0.061 -0.004 Mean number of emergency room encounters 0.4 1.3 0.5 1.4 -0.026-0.019Mean number of inpatient hospital encounters 0.2 0.6 0.2 0.6 -0.009 -0.015 (IP) Mean number of non-acute institutional 0.0 0.3 0.0 0.4 -0.002 -0.004 encounters (IS) 7.2 -0.006 Mean number of other ambulatory 4.1 6.7 4.1 -0.039 encounters (OA) Mean number of unique drug classes 9.5 5.1 9.5 5.3 -0.001 0.000 Mean number of generics 10.9 6.0 10.9 6.3 -0.047-0.008

35.6

46.4

36.2

0.607

0.017

47.0

Mean number of filled prescriptions

cder\_mpl2r\_wp011 Page 32 of 259

<sup>\*\*\*\*\*</sup>Data are not presented in these cells due to a small sample size or to assure a small cell cannot be recalculated through the cells

<sup>&</sup>lt;sup>1</sup>All metrics are based on total number of episodes per group, except for sex, race, and hispanic origin which are based on total number of unique patients



Table 1e. Baseline Characteristics of New Users of Saxagliptin vs New Users of Long-Acting Insulins with Acute Myocardial Infarction in the Sentinel Distributed Database (SDD) between August 1, 2009 and September 30 2015 (Updated) (Unmatched, Aggregated), Ratio: 1:1, Caliper:0.01

	Medical Product				Covariate Balance		
	Saxa	ıgliptin	Sitag	liptin			
Characteristic	Number	Percent	Number	Percent	Absolute Difference	Standardized Difference	
Patients	194,387	100.0%	1,140,058	100.0%	-	-	
		Standard		Standard			
Demographics <sup>1</sup>	Mean	Deviation	Mean	Deviation			
Mean age (years)	65.3	10.7	65.6	12.8	-0.310	-0.026	
Age (years)	Number	Percent	Number	Percent			
18-29	892	0.5%	11,941	1.0%	-0.589	-0.068	
30-44	13,777	7.1%	83,361	7.3%	-0.225	-0.009	
45-54	29,915	15.4%	164,247	14.4%	0.983	0.028	
55-64	40,688	20.9%	232,400	20.4%	0.547	0.013	
65-74	62,498	32.2%	351,919	30.9%	1.283	0.028	
75-84	36,563	18.8%	213,178	18.7%	0.111	0.003	
85+	10,054	5.2%	83,012	7.3%	-2.109	-0.087	
Sex							
Female	98,194	50.5%	574,004	50.3%	0.166	0.003	
Male	96,193	49.5%	566,054	49.7%	-0.166	-0.003	
Race							
American Indian or Alaska Native	975	0.5%	9,535	0.8%	-0.335	-0.041	
Asian	6,502	3.3%	29,388	2.6%	0.767	0.045	
Black or African American	15,180	7.8%	153,149	13.4%	-5.624	-0.183	
Native Hawaiian or Other Pacific Islander	183	0.1%	3,936	0.3%	-0.251	-0.054	
Unknown	78,816	40.5%	286,914	25.2%	15.379	0.332	
White	92,731	47.7%	657,136	57.6%	-9.936	-0.200	
Year							
2009	1,257	0.6%	29,135	2.6%	-1.909	-0.153	
2010	12,061	6.2%	68,791	6.0%	0.171	0.007	
2011	54,407	28.0%	221,170	19.4%	8.589	0.203	
2012	49,665	25.5%	221,963	19.5%	6.080	0.146	
2013	35,103	18.1%	219,924	19.3%	-1.232	-0.032	
2014	25,248	13.0%	216,643	19.0%	-6.014	-0.165	
2015	16,646	8.6%	162,432	14.2%	-5.684	-0.180	
	,	Standard	,	Standard			
Recorded history of:	Mean	Deviation	Mean	Deviation			
Prior combined comorbidity raw score	1.2	2.3	3.0	3.3	-1.792	-0.627	
·	Number	Percent	Number	Percent			
Acute myocardial infarction prior to 60 days before index date (broad)	2,242	1.2%	28,456	2.5%	-1.343	-0.100	
Acute myocardial infarction prior to 60 days before index date (narrow)	885	0.5%	11,087	1.0%	-0.517	-0.061	

cder\_mpl2r\_wp011 Page 33 of 259



Table 1e. Baseline Characteristics of New Users of Saxagliptin vs New Users of Long-Acting Insulins with Acute Myocardial Infarction in the Sentinel Distributed Database (SDD) between August 1, 2009 and September 30 2015 (Updated) (Unmatched, Aggregated), Ratio: 1:1, Caliper:0.01

Medical Product	Covariate Balance

	Saxa	gliptin	Sitag	liptin		
					Absolute	Standardized
Characteristic	Number	Percent	Number	Percent	Difference	Difference
Acute myocardial infarction (broad)	2,567	1.3%	38,209	3.4%	-2.031	-0.135
Hospitalized heart failure prior to 60 days	1,475	0.8%	27,782	2.4%	-1.678	-0.134
before index date						
Other ischemic heart disease	48,469	24.9%	370,453	32.5%	-7.560	-0.168
Congestive heart failure	18,575	9.6%	231,906	20.3%	-10.786	-0.306
Other heart disease	61,154	31.5%	466,022	40.9%	-9.417	-0.197
Stroke (broad)	18,083	9.3%	145,284	12.7%	-3.441	-0.110
Stroke (narrow)	995	0.5%	22,829	2.0%	-1.491	-0.134
Peripheral arterial disease	15,633	8.0%	129,759	11.4%	-3.340	-0.113
All coronary revascularization procedures	14,041	7.2%	147,775	13.0%	-5.739	-0.191
Coronary artery bypass graft	7,112	3.7%	78,234	6.9%	-3.204	-0.144
Percutaneous coronary intervention	9,145	4.7%	98,103	8.6%	-3.901	-0.157
All carotid revascularization procedures	387	0.2%	3,334	0.3%	-0.093	-0.019
Carotid endarterectomy, etc.	****	****	****	****	-0.093	-0.019
Carotid bypass	****	****	****	****	0.000	-
All lower extremity revascularization	990	0.5%	21,128	1.9%	-1.344	-0.125
Lower extremity endarterectomy, etc.	692	0.4%	9,081	0.8%	-0.441	-0.058
Lower extremity bypass	154	0.1%	3,145	0.3%	-0.197	-0.047
Lower extremity amputation	274	0.1%	12,855	1.1%	-0.987	-0.125
All Prior Cardiovascular Disease Covariates	87,240	44.9%	641,896	56.3%	-11.424	-0.230
Asthma	15,968	8.2%	126,050	11.1%	-2.842	-0.096
Cancer (excluding non-melanoma skin cancer)	17,888	9.2%	129,674	11.4%	-2.172	-0.072
Chronic kidney disease (excluding end stage	17,842	9.2%	195,029	17.1%	-7.928	-0.236
renal disease)						
Chronic obstructive pulmonary disease	21,886	11.3%	211,778	18.6%	-7.317	-0.206
Dementia	7,122	3.7%	91,214	8.0%	-4.337	-0.186
Depression	22,585	11.6%	216,142	19.0%	-7.340	-0.205
End stage renal disease (ESRD)	1,661	0.9%	57,263	5.0%	-4.168	-0.249
Fracture	7,623	3.9%	73,637	6.5%	-2.537	-0.115
Human immunodeficiency virus (HIV) /	350	0.2%	5,581	0.5%	-0.309	-0.054
acquired immunodeficiency syndrome (AIDS)						
Hyperlipidemia or lipid disorder	153,629	79.0%	830,504	72.8%	6.185	0.145
Hypertension	162,015	83.3%	952,548	83.6%	-0.206	-0.006
Hypoglycemia	8,749	4.5%	128,481	11.3%	-6.769	-0.253
Obesity (or weight gain)	36,262	18.7%	295,471	25.9%	-7.263	-0.175

cder\_mpl2r\_wp011 Page 34 of 259



**Covariate Balance** 

Table 1e. Baseline Characteristics of New Users of Saxagliptin vs New Users of Long-Acting Insulins with Acute Myocardial Infarction in the Sentinel Distributed Database (SDD) between August 1, 2009 and September 30 2015 (Updated) (Unmatched, Aggregated), Ratio: 1:1, Caliper:0.01

**Medical Product** 

	iviedical Product				Covariate Balance		
	Cava	aliatia	Sitos	linkin	••		
		gliptin	Sitag		Absolute	Standardized	
Characteristic	Number	Percent	Number	Percent	Difference	Difference	
Osteoporosis	15,143	7.8%	78,159	6.9%	0.934	0.036	
Peripheral neuropathy	36,471	18.8%	305,273	26.8%	-8.015	-0.192	
Tobacco use	18,201	9.4%	218,643	19.2%	-9.815	-0.283	
All comorbidity covariates	185,832	95.6%	1,080,971	94.8%	0.782	0.037	
History of use:							
Alpha-glucosidase inhibitors (B)	1,441	0.7%	10,905	1.0%	-0.215	-0.023	
Biguanides (B)	140,631	72.3%	689,210	60.5%	11.892	0.254	
Other dipeptidyl peptidase-4 (DPP-4) inhibitors (B)	3,873	2.0%	21,519	1.9%	0.105	0.008	
Glucagon-like peptide-1 (GLP-1) analogues (B)	6,379	3.3%	75,357	6.6%	-3.328	-0.154	
Meglitinides (B)	4,440	2.3%	30,475	2.7%	-0.389	-0.025	
Saxagliptin (B)	-	0.0%	-	0.0%	0.000	-	
Sitagliptin (B)	37,772	19.4%	224,395	19.7%	-0.251	-0.006	
Pioglitazone (B)	38,230	19.7%	156,338	13.7%	5.954	0.160	
First-generation sulfonylureas (B)	73	0.0%	1,878	0.2%	-0.127	-0.040	
Second-generation sulfonylureas (B)	93,939	48.3%	644,314	56.5%	-8.190	-0.165	
Long-acting insulins (B)	****	****	****	****	0.000	-	
Short-acting insulins (B)	2,013	1.0%	108,075	9.5%	-8.444	-0.385	
Other thiazolidinediones (B)	5,220	2.7%	11,606	1.0%	1.667	0.124	
Sodium-glucose cotransporter-2 (SGLT-2) inhibitors (B)	1,672	0.9%	11,261	1.0%	-0.128	-0.013	
Amylin analog-types (B)	34	0.0%	1,490	0.1%	-0.113	-0.042	
All anti-diabetics (B)	173,626	89.3%	914,033	80.2%	9.146	0.256	
Angiotensin-converting enzyme inhibitors (B)	89,809	46.2%	555,607	48.7%	-2.534	-0.051	
Alpha blockers (B)	5,542	2.9%	42,708	3.7%	-0.895	-0.050	
Angiotensin receptor blockers (B)	57,463	29.6%	253,881	22.3%	7.292	0.167	
Beta blockers (B)	75,138	38.7%	521,148	45.7%	-7.059	-0.143	
Calcium channel blockers (B)	48,861	25.1%	336,800	29.5%	-4.406	-0.099	
Direct vasodilators (B)	3,478	1.8%	49,353	4.3%	-2.540	-0.148	
Loop diuretics (B)	31,770	16.3%	312,798	27.4%	-11.093	-0.271	
Aldosterone receptor agonists (ARAs) (B)	6,645	3.4%	65,174	5.7%	-2.298	-0.110	
Non-ARA potassium sparing diuretics (B)	6,323	3.3%	30,833	2.7%	0.548	0.032	
Thiazide diuretics (B)	67,418	34.7%	341,494	30.0%	4.728	0.101	
Renin inhibitors (B)	2,317	1.2%	6,216	0.5%	0.647	0.070	
	_,5 _,	/0	0,-10	0.570	0.017	0.070	

cder\_mpl2r\_wp011 Page 35 of 259

7,115

163,391

141,041

877

3.7%

84.1%

72.6%

0.5%

5.8%

84.2%

67.0%

0.5%

-2.093

-0.135

5.507

-0.086

65,595

959,805

764,403

6,126

-0.099

-0.004

0.120

-0.012

Central alpha-2 receptor agonists (B)

All anti-hypertensive agents (B)

Alpha-glucosidase inhibitors (C)

Lipid lowering agents (B)



Table 1e. Baseline Characteristics of New Users of Saxagliptin vs New Users of Long-Acting Insulins with Acute Myocardial Infarction in the Sentinel Distributed Database (SDD) between August 1, 2009 and September 30 2015 (Updated) (Unmatched, Aggregated), Ratio: 1:1, Caliper:0.01

Medical Product	Covariate Balance
	7

	Saxagliptin		Sitagliptin			
					Absolute	Standardized
Characteristic	Number	Percent	Number	Percent	Difference	Difference
Biguanides (C)	124,621	64.1%	492,827	43.2%	20.882	0.428
Other DPP-4 inhibitors (C)	1,405	0.7%	14,987	1.3%	-0.592	-0.059
GLP-1 analogues (C)	2,480	1.3%	37,927	3.3%	-2.051	-0.137
Meglitinides (C)	2,810	1.4%	19,233	1.7%	-0.241	-0.019
Saxagliptin (C)	194,387	100.0%	-	0.0%	100.000	-
Sitagliptin (C)	12,991	6.7%	147,508	12.9%	-6.256	-0.211
Pioglitazone (C)	19,516	10.0%	78,755	6.9%	3.132	0.113
First-generation sulfonylureas (C)	44	0.0%	1,079	0.1%	-0.072	-0.030
Second-generation sulfonylureas (C)	72,625	37.4%	470,907	41.3%	-3.944	-0.081
Long-acting insulins (C)	-	0.0%	1,140,058	100.0%	-100.000	-
Short-acting insulins (C)	808	0.4%	215,768	18.9%	-18.510	-0.659
Other thiazolidinediones (C)	1,227	0.6%	2,669	0.2%	0.397	0.061
SGLT-2 inhibitors (C)	1,291	0.7%	6,764	0.6%	0.071	0.009
Amylin analog-types (C)	****	****	****	****	-0.046	-0.028
All anti-diabetics (C)	194,387	100.0%	1,140,058	100.0%	0.000	-
Angiotensin-converting enzyme inhibitors (C)	70,445	36.2%	424,153	37.2%	-0.965	-0.020
Alpha blockers (C)	4,059	2.1%	29,838	2.6%	-0.529	-0.035
Angiotensin receptor blockers (C)	48,021	24.7%	193,873	17.0%	7.698	0.190
Beta blockers (C)	61,913	31.9%	432,882	38.0%	-6.120	-0.129
Calcium channel blockers (C)	39,158	20.1%	268,765	23.6%	-3.430	-0.083
Direct vasodilators (C)	2,334	1.2%	37,126	3.3%	-2.056	-0.140
Loop diuretics (C)	21,187	10.9%	226,937	19.9%	-9.006	-0.251
Aldosterone receptor agonists (ARAs) (C)	4,636	2.4%	44,872	3.9%	-1.551	-0.089
Non-ARA potassium sparing diuretics (C)	4,149	2.1%	18,616	1.6%	0.502	0.037
Thiazide diuretics (C)	51,464	26.5%	235,148	20.6%	5.849	0.138
Renin inhibitors (C)	1,350	0.7%	3,065	0.3%	0.426	0.062
Central alpha-2 receptor agonists (C)	4,607	2.4%	44,681	3.9%	-1.549	-0.089
All anti-hypertensive agents (C)	148,204	76.2%	876,179	76.9%	-0.612	-0.014
Lipid lowering agents (C)	117,548	60.5%	617,856	54.2%	6.276	0.127
Health Service Utilization Intensity:						
Non-acute institutional stay (IS visit) during prior year	6,504	3.3%	166,288	14.6%	-11.240	-0.401
Any inpatient hospital encounter (IP visit) within prior 30 day	5,262	2.7%	239,488	21.0%	-18.300	-0.590
Any inpatient hospital encounter (IP visit) 31-365 days prior to index date	26,517	13.6%	336,360	29.5%	-15.862	-0.393

cder\_mpl2r\_wp011 Page 36 of 259



Table 1e. Baseline Characteristics of New Users of Saxagliptin vs New Users of Long-Acting Insulins with Acute Myocardial Infarction in the Sentinel Distributed Database (SDD) between August 1, 2009 and September 30 2015 (Updated) (Unmatched, Aggregated), Ratio: 1:1, Caliper:0.01

I	Medical Product				Covariate Balance	
	Saxa	ıgliptin	Sitag	diptin		
Characteristic	Number	Percent	Number	Percent	Absolute Difference	Standardized Difference
Any emergency room encounter (ED visit) within prior 30 days	7,688	4.0%	136,152	11.9%	-7.988	-0.299
Any emergency room encounter (ED visit) 31-365 days prior to index date	42,726	22.0%	392,810	34.5%	-12.475	-0.280
		Standard		Standard		
	Mean	Deviation	Mean	Deviation		
Mean number of ambulatory encounters (AV)	17.4	14.5	19.9	17.5	-2.575	-0.160
Mean number of emergency room encounters (ED)	0.4	1.3	0.9	2.1	-0.461	-0.269
Mean number of inpatient hospital encounters (IP)	0.2	0.7	0.8	1.4	-0.575	-0.524
Mean number of non-acute institutional encounters (IS)	0.1	0.4	0.3	1.1	-0.226	-0.281
Mean number of other ambulatory encounters (OA)	4.3	7.2	11.0	17.9	-6.635	-0.487
Mean number of unique drug classes	9.6	5.2	10.8	5.9	-1.228	-0.220
Mean number of generics	11.1	6.1	12.5	6.9	-1.419	-0.217
Mean number of filled prescriptions	48.4	36.0	53.4	41.6	-5.035	-0.129

<sup>\*\*\*\*\*</sup>Data are not presented in these cells due to a small sample size or to assure a small cell cannot be recalculated through the cells

cder\_mpl2r\_wp011 Page 37 of 259

<sup>&</sup>lt;sup>1</sup>All metrics are based on total number of episodes per group, except for sex, race, and hispanic origin which are based on total number of unique patients



Table 1f. Baseline Characteristics of New Users of Saxagliptin vs New Users of Long-Acting Insulins with Acute Myocardial Infarction in the Sentinel Distributed Database (SDD) between August 1, 2009 and September 30 2015 (Updated) (Matched, Aggregated), Ratio: 1:1, Caliper:0.01

		Medica	Covariate Balance			
	Saxa	ıgliptin	Sita	gliptin	-	
Characteristic	Number	Percent	Number	Percent	Absolute Difference	Standardized Difference
Patients	172,364	89.2%	172,364	16.5%	-	-
	,	Standard	,	Standard		
Demographics <sup>1</sup>	Mean	Deviation	Mean	Deviation		
Mean age (years)	65.8	10.9	65.9	11.1	-0.119	-0.011
Age (years)	Number	Percent	Number	Percent		
18-29	808	0.5%	1,064	0.6%	-0.149	-0.020
30-44	11,939	6.9%	11,146	6.5%	0.460	0.018
45-54	24,794	14.4%	24,505	14.2%	0.168	0.005
55-64	33,392	19.4%	35,640	20.7%	-1.304	-0.033
65-74	58,285	33.8%	56,123	32.6%	1.254	0.027
75-84	33,781	19.6%	33,152	19.2%	0.365	0.009
85+	9,365	5.4%	10,734	6.2%	-0.794	-0.034
Sex						
Female	88,041	51.1%	88,399	51.3%	-0.208	-0.004
Male	84,323	48.9%	83,965	48.7%	0.208	0.004
Race						
American Indian or Alaska Native	954	0.6%	984	0.6%	-0.017	-0.002
Asian	4,773	2.8%	5,089	3.0%	-0.183	-0.011
Black or African American	14,786	8.6%	14,627	8.5%	0.092	0.003
Native Hawaiian or Other Pacific Islander	179	0.1%	174	0.1%	0.003	0.001
Unknown	63,116	36.6%	63,169	36.6%	-0.031	-0.001
White	88,556	51.4%	88,321	51.2%	0.136	0.003
Year						
2009	1,249	0.7%	1,304	0.8%	-0.032	-0.004
2010	11,208	6.5%	11,067	6.4%	0.082	0.003
2011	46,909	27.2%	47,853	27.8%	-0.548	-0.012
2012	42,404	24.6%	42,761	24.8%	-0.207	-0.005
2013	32,290	18.7%	31,610	18.3%	0.395	0.010
2014	24,260	14.1%	23,733	13.8%	0.306	0.009
2015	14,044	8.1%	14,036	8.1%	0.005	0.000
		Standard		Standard		
Recorded history of:	Mean	Deviation	Mean	Deviation		
Prior combined comorbidity raw score	1.4	2.4	1.4	2.4	-0.015	-0.006
	Number	Percent	Number	Percent		
Acute myocardial infarction prior to 60 days before index date (broad)	2,143	1.2%	2,202	1.3%	-0.034	-0.003
Acute myocardial infarction prior to 60 days before index date (narrow)	843	0.5%	839	0.5%	0.002	0.000

cder\_mpl2r\_wp011 Page 38 of 259



Table 1f. Baseline Characteristics of New Users of Saxagliptin vs New Users of Long-Acting Insulins with Acute Myocardial Infarction in the Sentinel Distributed Database (SDD) between August 1, 2009 and September 30 2015 (Updated) (Matched, Aggregated), Ratio: 1:1, Caliper:0.01

Medical Product Covariate Balance

	Saxagliptin		Sitagliptin			
					Absolute	Standardized
Characteristic	Number	Percent	Number	Percent	Difference	Difference
Acute myocardial infarction (broad)	2,460	1.4%	2,584	1.5%	-0.072	-0.006
Hospitalized heart failure prior to 60 days	1,465	0.8%	1,467	0.9%	-0.001	0.000
before index date						
Other ischemic heart disease	45,080	26.2%	45,135	26.2%	-0.032	-0.001
Congestive heart failure	17,913	10.4%	18,062	10.5%	-0.086	-0.003
Other heart disease	55,972	32.5%	56,771	32.9%	-0.464	-0.010
Stroke (broad)	16,667	9.7%	16,757	9.7%	-0.052	-0.002
Stroke (narrow)	969	0.6%	974	0.6%	-0.003	0.000
Peripheral arterial disease	14,533	8.4%	14,621	8.5%	-0.051	-0.002
All coronary revascularization procedures	13,372	7.8%	13,423	7.8%	-0.030	-0.001
Coronary artery bypass graft	6,825	4.0%	6,905	4.0%	-0.046	-0.002
Percutaneous coronary intervention	8,688	5.0%	8,582	5.0%	0.061	0.003
All carotid revascularization procedures	361	0.2%	396	0.2%	-0.020	-0.004
Carotid endarterectomy, etc.	361	0.2%	396	0.2%	-0.020	-0.004
Carotid bypass	-	0.0%	-	0.0%	0.000	-
All lower extremity revascularization	965	0.6%	1,025	0.6%	-0.035	-0.005
Lower extremity endarterectomy, etc.	673	0.4%	654	0.4%	0.011	0.002
Lower extremity bypass	151	0.1%	117	0.1%	0.020	0.007
Lower extremity amputation	270	0.2%	377	0.2%	-0.062	-0.014
All Prior Cardiovascular Disease Covariates	80,119	46.5%	81,213	47.1%	-0.635	-0.013
Asthma	14,552	8.4%	14,529	8.4%	0.013	0.000
Cancer (excluding non-melanoma skin cancer)	16,560	9.6%	16,655	9.7%	-0.055	-0.002
Chronic kidney disease (excluding end stage	17,144	9.9%	17,511	10.2%	-0.213	-0.007
renal disease)						
Chronic obstructive pulmonary disease	20,711	12.0%	20,851	12.1%	-0.081	-0.002
Dementia	6,861	4.0%	6,842	4.0%	0.011	0.001
Depression	21,333	12.4%	21,168	12.3%	0.096	0.003
End stage renal disease (ESRD)	1,654	1.0%	1,766	1.0%	-0.065	-0.007
Fracture	7,148	4.1%	7,293	4.2%	-0.084	-0.004
Human immunodeficiency virus (HIV) /	344	0.2%	338	0.2%	0.003	0.001
acquired immunodeficiency syndrome (AIDS)						
Hyperlipidemia or lipid disorder	134,963	78.3%	135,367	78.5%	-0.234	-0.006
Hypertension	144,014	83.6%	144,666	83.9%	-0.378	-0.010
Hypoglycemia	8,379	4.9%	8,553	5.0%	-0.101	-0.005
Obesity (or weight gain)	32,907	19.1%	32,974	19.1%	-0.039	-0.001

cder\_mpl2r\_wp011 Page 39 of 259



Table 1f. Baseline Characteristics of New Users of Saxagliptin vs New Users of Long-Acting Insulins with Acute Myocardial Infarction in the Sentinel Distributed Database (SDD) between August 1, 2009 and September 30 2015 (Updated) (Matched, Aggregated), Ratio: 1:1, Caliper:0.01

_	Medical	<b>Covariate Balance</b>	
-			1
	Saxagliptin	Sitagliptin	

	Saxa	gliptin	Sitagliptin			
					Absolute	Standardized
Characteristic	Number	Percent	Number	Percent	Difference	Difference
Osteoporosis	13,058	7.6%	13,286	7.7%	-0.132	-0.005
Peripheral neuropathy	34,346	19.9%	34,409	20.0%	-0.037	-0.001
Tobacco use	17,217	10.0%	17,215	10.0%	0.001	0.000
All comorbidity covariates	164,717	95.6%	163,542	94.9%	0.682	0.032
History of use:						
Alpha-glucosidase inhibitors (B)	1,382	0.8%	1,519	0.9%	-0.079	-0.009
Biguanides (B)	122,943	71.3%	124,158	72.0%	-0.705	-0.016
Other dipeptidyl peptidase-4 (DPP-4) inhibitors (B)	3,712	2.2%	3,174	1.8%	0.312	0.022
Glucagon-like peptide-1 (GLP-1) analogues (B)	6,284	3.6%	6,370	3.7%	-0.050	-0.003
Meglitinides (B)	4,150	2.4%	4,813	2.8%	-0.385	-0.024
Saxagliptin (B)	-	0.0%	-	0.0%	0.000	-
Sitagliptin (B)	30,851	17.9%	31,588	18.3%	-0.428	-0.011
Pioglitazone (B)	33,073	19.2%	33,857	19.6%	-0.455	-0.011
First-generation sulfonylureas (B)	68	0.0%	71	0.0%	-0.002	-0.001
Second-generation sulfonylureas (B)	89,369	51.8%	89,940	52.2%	-0.331	-0.007
Long-acting insulins (B)	-	0.0%	-	0.0%	0.000	-
Short-acting insulins (B)	2,005	1.2%	2,246	1.3%	-0.140	-0.013
Other thiazolidinediones (B)	3,823	2.2%	4,015	2.3%	-0.111	-0.007
Sodium-glucose cotransporter-2 (SGLT-2) inhibitors (B)	1,392	0.8%	1,440	0.8%	-0.028	-0.003
Amylin analog-types (B)	28	0.0%	97	0.1%	-0.040	-0.021
All anti-diabetics (B)	154,171	89.4%	145,044	84.1%	5.295	0.157
Angiotensin-converting enzyme inhibitors (B)	81,523	47.3%	81,420	47.2%	0.060	0.001
Alpha blockers (B)	5,206	3.0%	5,165	3.0%	0.024	0.001
Angiotensin receptor blockers (B)	48,309	28.0%	49,494	28.7%	-0.687	-0.015
Beta blockers (B)	68,784	39.9%	69,014	40.0%	-0.133	-0.003
Calcium channel blockers (B)	44,717	25.9%	45,136	26.2%	-0.243	-0.006
Direct vasodilators (B)	3,360	1.9%	3,693	2.1%	-0.193	-0.014
Loop diuretics (B)	30,361	17.6%	32,684	19.0%	-1.348	-0.035
Aldosterone receptor agonists (ARAs) (B)	6,317	3.7%	6,562	3.8%	-0.142	-0.007
Non-ARA potassium sparing diuretics (B)	5,804	3.4%	4,673	2.7%	0.656	0.038
Thiazide diuretics (B)	59,095	34.3%	59,800	34.7%	-0.409	-0.009
Renin inhibitors (B)	2,004	1.2%	1,212	0.7%	0.459	0.048
Central alpha-2 receptor agonists (B)	6,689	3.9%	6,594	3.8%	0.055	0.003
All anti-hypertensive agents (B)	145,348	84.3%	144,990	84.1%	0.208	0.006
Lipid lowering agents (B)	123,751	71.8%	124,536	72.3%	-0.455	-0.010
Alpha-glucosidase inhibitors (C)	838	0.5%	892	0.5%	-0.031	-0.004

cder\_mpl2r\_wp011 Page 40 of 259



Table 1f. Baseline Characteristics of New Users of Saxagliptin vs New Users of Long-Acting Insulins with Acute Myocardial Infarction in the Sentinel Distributed Database (SDD) between August 1, 2009 and September 30 2015 (Updated) (Matched, Aggregated), Ratio: 1:1, Caliper:0.01

Medical Product Covariate Balance

	Saxa	gliptin	Sitagliptin			
					Absolute	Standardized
Characteristic	Number	Percent	Number	Percent	Difference	Difference
Biguanides (C)	104,679	60.7%	105,608	61.3%	-0.539	-0.011
Other DPP-4 inhibitors (C)	1,331	0.8%	2,361	1.4%	-0.598	-0.058
GLP-1 analogues (C)	2,454	1.4%	2,617	1.5%	-0.095	-0.008
Meglitinides (C)	2,625	1.5%	3,092	1.8%	-0.271	-0.021
Saxagliptin (C)	172,364	100.0%	-	0.0%	100.000	-
Sitagliptin (C)	12,528	7.3%	12,365	7.2%	0.095	0.004
Pioglitazone (C)	16,921	9.8%	17,433	10.1%	-0.297	-0.010
First-generation sulfonylureas (C)	40	0.0%	27	0.0%	0.008	0.005
Second-generation sulfonylureas (C)	69,067	40.1%	69,712	40.4%	-0.374	-0.008
Long-acting insulins (C)	-	0.0%	172,364	100.0%	-100.000	-
Short-acting insulins (C)	802	0.5%	1,436	0.8%	-0.368	-0.046
Other thiazolidinediones (C)	897	0.5%	923	0.5%	-0.015	-0.002
SGLT-2 inhibitors (C)	1,054	0.6%	1,092	0.6%	-0.022	-0.003
Amylin analog-types (C)	****	****	****	****	-0.021	-0.018
All anti-diabetics (C)	172,364	100.0%	172,364	100.0%	0.000	-
Angiotensin-converting enzyme inhibitors (C)	64,125	37.2%	63,804	37.0%	0.186	0.004
Alpha blockers (C)	3,823	2.2%	3,821	2.2%	0.001	0.000
Angiotensin receptor blockers (C)	39,843	23.1%	41,002	23.8%	-0.672	-0.016
Beta blockers (C)	56,697	32.9%	56,940	33.0%	-0.141	-0.003
Calcium channel blockers (C)	35,889	20.8%	36,323	21.1%	-0.252	-0.006
Direct vasodilators (C)	2,260	1.3%	2,618	1.5%	-0.208	-0.018
Loop diuretics (C)	20,340	11.8%	22,836	13.2%	-1.448	-0.044
Aldosterone receptor agonists (ARAs) (C)	4,402	2.6%	4,558	2.6%	-0.091	-0.006
Non-ARA potassium sparing diuretics (C)	3,810	2.2%	3,093	1.8%	0.416	0.030
Thiazide diuretics (C)	44,723	25.9%	45,226	26.2%	-0.292	-0.007
Renin inhibitors (C)	1,174	0.7%	636	0.4%	0.312	0.043
Central alpha-2 receptor agonists (C)	4,349	2.5%	4,506	2.6%	-0.091	-0.006
All anti-hypertensive agents (C)	131,920	76.5%	131,995	76.6%	-0.044	-0.001
Lipid lowering agents (C)	102,678	59.6%	103,487	60.0%	-0.469	-0.010
Health Service Utilization Intensity:						
Non-acute institutional stay (IS visit) during prior year	6,464	3.8%	6,709	3.9%	-0.142	-0.007
Any inpatient hospital encounter (IP visit)	5,248	3.0%	5,901	3.4%	-0.379	-0.021
within prior 30 day	3,240	J.U/0	5,501	5.4/0	-0.3 <i>13</i>	-0.021
Any inpatient hospital encounter (IP visit) 31-365 days prior to index date	25,421	14.7%	25,774	15.0%	-0.205	-0.006

cder\_mpl2r\_wp011 Page 41 of 259



-0.005

Table 1f. Baseline Characteristics of New Users of Saxagliptin vs New Users of Long-Acting Insulins with Acute Myocardial Infarction in the Sentinel Distributed Database (SDD) between August 1, 2009 and September 30 2015 (Updated) (Matched, Aggregated), Ratio: 1:1, Caliper:0.01

1		Medica	Covariate Balance			
	Saxa	ıgliptin	Sita	gliptin		
Characteristic	Number	Percent	Number	Percent	Absolute Difference	Standardized Difference
Any emergency room encounter (ED visit) within prior 30 days	7,581	4.4%	7,676	4.5%	-0.055	-0.003
Any emergency room encounter (ED visit) 31-365 days prior to index date	40,313	23.4%	40,325	23.4%	-0.007	0.000
		Standard		Standard		
	Mean	Deviation	Mean	Deviation		
Mean number of ambulatory encounters (AV)	17.8	14.6	17.9	15.2	-0.161	-0.011
Mean number of emergency room encounters (ED)	0.5	1.3	0.5	1.3	-0.016	-0.012
Mean number of inpatient hospital encounters (IP)	0.2	0.7	0.3	0.7	-0.013	-0.018
Mean number of non-acute institutional encounters (IS)	0.1	0.4	0.1	0.5	-0.007	-0.016
Mean number of other ambulatory encounters (OA)	4.5	7.5	5.0	9.3	-0.428	-0.051
Mean number of unique drug classes	9.7	5.3	9.7	5.3	-0.012	-0.002
Mean number of generics	11.3	6.2	11.4	6.3	-0.104	-0.017

36.5

49.3

37.8

-0.188

49.1

Mean number of filled prescriptions

cder\_mpl2r\_wp011 Page 42 of 259

<sup>\*\*\*\*\*</sup>Data are not presented in these cells due to a small sample size or to assure a small cell cannot be recalculated through the cells

<sup>&</sup>lt;sup>1</sup>All metrics are based on total number of episodes per group, except for sex, race, and hispanic origin which are based on total number of unique patients



Table 1g. Baseline Characteristics of New Users of Saxagliptin vs New Users of Second-Generation Sulfonylureas with Acute Myocardial Infarction in the Sentinel Distributed Database (SDD) between August 1, 2009 and September 30 2015 (Updated) (Unmatched, Aggregated), Ratio: 1:1, Caliper:0.01

		Medica	Covariate Balance			
	Saxa	ıgliptin	Sitag	liptin	•	•
Characteristic	Number	Percent	Number	Percent	Absolute Difference	Standardized Difference
Patients	119,601	100.0%	1,382,227	100.0%	-	-
		Standard	· ·	Standard		
Demographics <sup>1</sup>	Mean	Deviation	Mean	Deviation		
Mean age (years)	63.9	11.1	65.6	12.0	-1.694	-0.146
Age (years)	Number	Percent	Number	Percent		
18-29	706	0.6%	8,487	0.6%	-0.024	-0.003
30-44	10,161	8.5%	99,988	7.2%	1.262	0.047
45-54	20,782	17.4%	204,550	14.8%	2.578	0.070
55-64	27,079	22.6%	279,509	20.2%	2.419	0.059
65-74	35,666	29.8%	444,557	32.2%	-2.342	-0.051
75-84	19,676	16.5%	257,312	18.6%	-2.164	-0.057
85+	5,531	4.6%	87,824	6.4%	-1.729	-0.076
Sex	,		•			
Female	61,856	51.7%	693,398	50.2%	1.553	0.031
Male	57,745	48.3%	688,829	49.8%	-1.553	-0.031
Race						
American Indian or Alaska Native	810	0.7%	8,918	0.6%	0.032	0.004
Asian	3,549	3.0%	46,613	3.4%	-0.405	-0.023
Black or African American	9,654	8.1%	157,080	11.4%	-3.292	-0.111
Native Hawaiian or Other Pacific Islander	79	0.1%	5,670	0.4%	-0.344	-0.071
Unknown	51,502	43.1%	404,654	29.3%	13.786	0.290
White	54,007	45.2%	759,292	54.9%	-9.777	-0.196
Year						
2009	734	0.6%	43,443	3.1%	-2.529	-0.187
2010	6,927	5.8%	105,293	7.6%	-1.826	-0.073
2011	31,635	26.5%	278,564	20.2%	6.297	0.149
2012	30,751	25.7%	262,119	19.0%	6.748	0.163
2013	21,691	18.1%	245,175	17.7%	0.398	0.010
2014	16,472	13.8%	252,502	18.3%	-4.495	-0.123
2015	11,391	9.5%	195,131	14.1%	-4.593	-0.143
		Standard		Standard		
Recorded history of:	Mean	Deviation	Mean	Deviation		
Prior combined comorbidity raw score	1.3	2.4	1.8	2.8	-0.478	-0.184
	Number	Percent	Number	Percent		
Acute myocardial infarction prior to 60 days before index date (broad)	1,460	1.2%	22,138	1.6%	-0.381	-0.032
Acute myocardial infarction prior to 60 days before index date (narrow)	593	0.5%	8,664	0.6%	-0.131	-0.018

cder\_mpl2r\_wp011 Page 43 of 259



Table 1g. Baseline Characteristics of New Users of Saxagliptin vs New Users of Second-Generation Sulfonylureas with Acute Myocardial Infarction in the Sentinel Distributed Database (SDD) between August 1, 2009 and September 30 2015 (Updated) (Unmatched, Aggregated), Ratio: 1:1, Caliper:0.01

<b>Medical Product</b>	Covariate Balance

	Saxa	gliptin	Sitagl	iptin		
					Absolute	Standardized
Characteristic	Number	Percent	Number	Percent	Difference	Difference
Acute myocardial infarction (broad)	1,658	1.4%	27,771	2.0%	-0.623	-0.048
Hospitalized heart failure prior to 60 days	981	0.8%	18,226	1.3%	-0.498	-0.048
before index date						
Other ischemic heart disease	29,654	24.8%	360,773	26.1%	-1.307	-0.030
Congestive heart failure	12,176	10.2%	183,035	13.2%	-3.062	-0.095
Other heart disease	37,908	31.7%	454,610	32.9%	-1.194	-0.026
Stroke (broad)	11,171	9.3%	134,189	9.7%	-0.368	-0.013
Stroke (narrow)	672	0.6%	14,767	1.1%	-0.506	-0.056
Peripheral arterial disease	9,925	8.3%	114,790	8.3%	-0.006	0.000
All coronary revascularization procedures	8,811	7.4%	125,358	9.1%	-1.702	-0.062
Coronary artery bypass graft	4,411	3.7%	64,119	4.6%	-0.951	-0.048
Percutaneous coronary intervention	5,826	4.9%	82,633	6.0%	-1.107	-0.049
All carotid revascularization procedures	233	0.2%	3,136	0.2%	-0.032	-0.007
Carotid endarterectomy, etc.	****	****	****	****	-0.033	-0.007
Carotid bypass	****	****	****	****	0.000	0.002
All lower extremity revascularization	747	0.6%	12,334	0.9%	-0.268	-0.031
Lower extremity endarterectomy, etc.	448	0.4%	6,298	0.5%	-0.081	-0.013
Lower extremity bypass	105	0.1%	2,079	0.2%	-0.063	-0.018
Lower extremity amputation	285	0.2%	5,982	0.4%	-0.194	-0.034
All Prior Cardiovascular Disease Covariates	53,670	44.9%	644,901	46.7%	-1.782	-0.036
Asthma	11,106	9.3%	131,382	9.5%	-0.219	-0.008
Cancer (excluding non-melanoma skin cancer)	10,542	8.8%	134,055	9.7%	-0.884	-0.031
Chronic kidney disease (excluding end stage	10,416	8.7%	159,929	11.6%	-2.861	-0.095
renal disease)						
Chronic obstructive pulmonary disease	14,773	12.4%	199,352	14.4%	-2.071	-0.061
Dementia	4,776	4.0%	74,452	5.4%	-1.393	-0.066
Depression	16,101	13.5%	209,583	15.2%	-1.700	-0.049
End stage renal disease (ESRD)	1,462	1.2%	27,746	2.0%	-0.785	-0.062
Fracture	4,884	4.1%	65,379	4.7%	-0.646	-0.031
Human immunodeficiency virus (HIV) /	294	0.2%	4,971	0.4%	-0.114	-0.021
acquired immunodeficiency syndrome (AIDS)						
Hyperlipidemia or lipid disorder	93,034	77.8%	991,583	71.7%	6.049	0.140
Hypertension	97,733	81.7%	1,108,655	80.2%	1.508	0.038
Hypoglycemia	5,668	4.7%	87,701	6.3%	-1.606	-0.070
Obesity (or weight gain)	24,573	20.5%	300,172	21.7%	-1.171	-0.029

cder\_mpl2r\_wp011 Page 44 of 259



0.050

0.010

Table 1g. Baseline Characteristics of New Users of Saxagliptin vs New Users of Second-Generation Sulfonylureas with Acute Myocardial Infarction in the Sentinel Distributed Database (SDD) between August 1, 2009 and September 30 2015 (Updated) (Unmatched, Aggregated), Ratio: 1:1, Caliper:0.01

	_	Medic		Covariate Balance			
	•				••		
	Saxa	gliptin	Sitagl	iptin			
					Absolute	Standardized	
Characteristic	Number	Percent	Number	Percent	Difference	Difference	
Osteoporosis	9,695	8.1%	91,110	6.6%	1.515	0.058	
Peripheral neuropathy	23,166	19.4%	267,420	19.3%	0.022	0.001	
Tobacco use	12,266	10.3%	195,908	14.2%	-3.918	-0.120	
All comorbidity covariates	113,829	95.2%	1,289,039	93.3%	1.916	0.082	
History of use:							
Alpha-glucosidase inhibitors (B)	575	0.5%	4,617	0.3%	0.147	0.023	
Biguanides (B)	79,433	66.4%	864,401	62.5%	3.878	0.081	
Other dipeptidyl peptidase-4 (DPP-4)	2,566	2.1%	14,609	1.1%	1.089	0.087	
inhibitors (B)							
Glucagon-like peptide-1 (GLP-1) analogues (B)	4,507	3.8%	37,281	2.7%	1.071	0.061	
Meglitinides (B)	3,254	2.7%	21,010	1.5%	1.201	0.083	
Saxagliptin (B)	-	0.0%	-	0.0%	0.000	-	
Sitagliptin (B)	21,897	18.3%	164,110	11.9%	6.436	0.181	
Pioglitazone (B)	20,573	17.2%	125,072	9.0%	8.153	0.243	
First-generation sulfonylureas (B)	46	0.0%	6,003	0.4%	-0.396	-0.082	
Second-generation sulfonylureas (B)	****	****	****	****	0.000	-	
Long-acting insulins (B)	21,143	17.7%	195,616	14.2%	3.526	0.096	
Short-acting insulins (B)	9,669	8.1%	90,820	6.6%	1.514	0.058	
Other thiazolidinediones (B)	2,723	2.3%	12,999	0.9%	1.336	0.106	
Sodium-glucose cotransporter-2 (SGLT-2)	1,121	0.9%	6,974	0.5%	0.433	0.051	
inhibitors (B)							
Amylin analog-types (B)	167	0.1%	584	0.0%	0.097	0.032	
All anti-diabetics (B)	99,390	83.1%	1,042,915	75.5%	7.650	0.190	
Angiotensin-converting enzyme inhibitors (B)	50,691	42.4%	627,737	45.4%	-3.031	-0.061	
Alpha blockers (B)	2,924	2.4%	45,016	3.3%	-0.812	-0.049	
Angiotensin receptor blockers (B)	35,853	30.0%	301,355	21.8%	8.175	0.187	
Beta blockers (B)	45,009	37.6%	546,367	39.5%	-1.895	-0.039	
Calcium channel blockers (B)	28,275	23.6%	356,254	25.8%	-2.133	-0.049	
Direct vasodilators (B)	2,267	1.9%	36,191	2.6%	-0.723	-0.049	
Loop diuretics (B)	20,231	16.9%	267,263	19.3%	-2.420	-0.063	
Aldosterone receptor agonists (ARAs) (B)	4,488	3.8%	56,239	4.1%	-0.316	-0.016	
Non-ARA potassium sparing diuretics (B)	3,699	3.1%	43,213	3.1%	-0.034	-0.002	
Thiazide diuretics (B)	39,662	33.2%	427,876	31.0%	2.206	0.047	
Renin inhibitors (B)	1,573	1.3%	6,657	0.5%	0.834	0.088	
Central alpha-2 receptor agonists (B)	4,450	3.7%	57,541	4.2%	-0.442	-0.023	
All anti-hypertensive agents (B)	97,653	81.6%	1,109,522	80.3%	1.378	0.035	
Lipid lowering agents (B)	84,074	70.3%	891,130	64.5%	5.825	0.124	
Alpha gluggeidese inhibitors (C)	216	0.20/	2.067	0.30/	0.050	0.10	

cder\_mpl2r\_wp011 Page 45 of 259

0.3%

2,967

0.2%

316

Alpha-glucosidase inhibitors (C)



Table 1g. Baseline Characteristics of New Users of Saxagliptin vs New Users of Second-Generation Sulfonylureas with Acute Myocardial Infarction in the Sentinel Distributed Database (SDD) between August 1, 2009 and September 30 2015 (Updated) (Unmatched, Aggregated), Ratio: 1:1, Caliper:0.01

Medical Product	Covariate Balance	
		i

	Saxa	gliptin	Sitagl	liptin		
					Absolute	Standardized
Characteristic	Number	Percent	Number	Percent	Difference	Difference
Biguanides (C)	74,702	62.5%	769,347	55.7%	6.799	0.139
Other DPP-4 inhibitors (C)	939	0.8%	10,819	0.8%	0.002	0.000
GLP-1 analogues (C)	1,740	1.5%	20,108	1.5%	0.000	0.000
Meglitinides (C)	2,118	1.8%	11,252	0.8%	0.957	0.085
Saxagliptin (C)	119,601	100.0%	-	0.0%	100.000	-
Sitagliptin (C)	7,512	6.3%	117,905	8.5%	-2.249	-0.086
Pioglitazone (C)	10,675	8.9%	76,276	5.5%	3.407	0.132
First-generation sulfonylureas (C)	35	0.0%	3,477	0.3%	-0.222	-0.059
Second-generation sulfonylureas (C)	-	0.0%	1,382,227	100.0%	-100.000	-
Long-acting insulins (C)	14,591	12.2%	128,501	9.3%	2.903	0.094
Short-acting insulins (C)	4,740	4.0%	44,799	3.2%	0.722	0.039
Other thiazolidinediones (C)	687	0.6%	4,389	0.3%	0.257	0.039
SGLT-2 inhibitors (C)	887	0.7%	4,627	0.3%	0.407	0.056
Amylin analog-types (C)	49	0.0%	171	0.0%	0.029	0.018
All anti-diabetics (C)	119,601	100.0%	1,382,227	100.0%	0.000	-
Angiotensin-converting enzyme inhibitors (C)	39,237	32.8%	531,896	38.5%	-5.675	-0.119
Alpha blockers (C)	2,106	1.8%	33,930	2.5%	-0.694	-0.048
Angiotensin receptor blockers (C)	29,921	25.0%	248,768	18.0%	7.020	0.171
Beta blockers (C)	36,626	30.6%	466,689	33.8%	-3.140	-0.067
Calcium channel blockers (C)	22,293	18.6%	297,011	21.5%	-2.848	-0.071
Direct vasodilators (C)	1,470	1.2%	26,848	1.9%	-0.713	-0.057
Loop diuretics (C)	13,394	11.2%	194,440	14.1%	-2.868	-0.086
Aldosterone receptor agonists (ARAs) (C)	3,047	2.5%	40,842	3.0%	-0.407	-0.025
Non-ARA potassium sparing diuretics (C)	2,394	2.0%	29,785	2.2%	-0.153	-0.011
Thiazide diuretics (C)	29,993	25.1%	333,473	24.1%	0.952	0.022
Renin inhibitors (C)	895	0.7%	3,579	0.3%	0.489	0.069
Central alpha-2 receptor agonists (C)	2,797	2.3%	39,230	2.8%	-0.500	-0.031
All anti-hypertensive agents (C)	88,043	73.6%	1,050,141	76.0%	-2.361	-0.054
Lipid lowering agents (C)	69,974	58.5%	771,523	55.8%	2.689	0.054
Health Service Utilization Intensity:						
Non-acute institutional stay (IS visit) during	4,675	3.9%	104,674	7.6%	-3.664	-0.158
prior year						
Any inpatient hospital encounter (IP visit)	3,759	3.1%	135,876	9.8%	-6.687	-0.274
within prior 30 day						
Any inpatient hospital encounter (IP visit) 31-365 days prior to index date	17,977	15.0%	265,861	19.2%	-4.203	-0.112

cder\_mpl2r\_wp011 Page 46 of 259



Table 1g. Baseline Characteristics of New Users of Saxagliptin vs New Users of Second-Generation Sulfonylureas with Acute Myocardial Infarction in the Sentinel Distributed Database (SDD) between August 1, 2009 and September 30 2015 (Updated) (Unmatched, Aggregated), Ratio: 1:1, Caliper:0.01

		Medica	l Product		Covariate Balance		
	Saxa	agliptin	Sitag	gliptin			
Characteristic	Number	Percent	Number	Percent	Absolute Difference	Standardized Difference	
Any emergency room encounter (ED visit) within prior 30 days	5,159	4.3%	111,809	8.1%	-3.776	-0.157	
Any emergency room encounter (ED visit) 31-365 days prior to index date	28,252	23.6%	381,574	27.6%	-3.984	-0.091	
		Standard		Standard			
	Mean	Deviation	Mean	Deviation			
Mean number of ambulatory encounters (AV)	17.8	15.1	17.0	15.3	0.841	0.055	
Mean number of emergency room encounters (ED)	0.5	1.4	0.6	1.7	-0.159	-0.101	
Mean number of inpatient hospital encounters (IP)	0.3	0.8	0.4	1.0	-0.171	-0.188	
Mean number of non-acute institutional encounters (IS)	0.1	0.4	0.1	0.8	-0.069	-0.112	
Mean number of other ambulatory encounters (OA)	4.9	9.2	6.8	12.5	-1.818	-0.166	
Mean number of unique drug classes	9.9	5.6	9.4	5.6	0.498	0.089	
Mean number of generics	11.2	6.7	10.5	6.5	0.730	0.110	
Mean number of filled prescriptions	48.1	39.1	43.3	37.3	4.872	0.128	

<sup>\*\*\*\*\*</sup>Data are not presented in these cells due to a small sample size or to assure a small cell cannot be recalculated through the cells

cder\_mpl2r\_wp011 Page 47 of 259

<sup>&</sup>lt;sup>1</sup>All metrics are based on total number of episodes per group, except for sex, race, and hispanic origin which are based on total number of unique patients



Table 1h. Baseline Characteristics of New Users of Saxagliptin vs New Users of Second-Generation Sulfonylureas with Acute Myocardial Infarction in the Sentinel Distributed Database (SDD) between August 1, 2009 and September 30 2015 (Updated) (Matched, Aggregated), Ratio: 1:1, Caliper:0.01

		Medica	l Product		Covariate Balance		
	'			•	•	•	
	Saxa	gliptin	Sita	gliptin	A1 1 .	6. 1 1. 1	
Ch A A -	Niconalesco	D	<b>N</b> 1	D	Absolute Difference	Standardized Difference	
Characteristic	Number	Percent	Number	Percent	Dillerence	Difference	
Patients	117,137	98.6% Standard	117,137	9.4% Standard	-	-	
Demographics <sup>1</sup>	Mean	Deviation	Mean	Deviation			
Mean age (years)	64.1	11.1	64.1	11.3	-0.071	-0.006	
Age (years)	Number	Percent	Number	Percent	-0.071	-0.000	
18-29	687	0.6%	767	0.7%	-0.068	-0.009	
30-44	9,798	8.4%	9,993	8.5%	-0.166	-0.006	
45-54	20,008	17.1%	19,884	17.0%	0.106	0.003	
55-64	26,037	22.2%	25,722	22.0%	0.269	0.005	
65-74	35,458	30.3%	34,930	29.8%	0.451	0.010	
75-84	19,635	16.8%	19,829	16.9%	-0.166	-0.004	
85+	5,514	4.7%	6,012	5.1%	-0.100	-0.004	
Sex	3,314	4.7/0	0,012	3.170	-0.423	-0.020	
Female	60,843	51.9%	61,089	52.2%	-0.210	-0.004	
Male	56,294	48.1%	56,048	47.8%	0.210	0.004	
Race	30,234	40.170	30,046	47.070	0.210	0.004	
American Indian or Alaska Native	810	0.7%	795	0.7%	0.013	0.002	
Asian							
Black or African American	3,533 9,645	3.0% 8.2%	3,434 9,571	2.9% 8.2%	0.085 0.063	0.005 0.002	
Native Hawaiian or Other Pacific Islander	9,043 79	0.1%	9,371 79	0.1%	0.003	0.002	
Unknown						0.004	
White	49,242 53,828	42.0%	49,030 54,228	41.9%	0.181 -0.341	-0.007	
	33,020	46.0%	54,226	46.3%	-0.541	-0.007	
Year 2009	726	0.6%	854	0.7%	-0.109	-0.013	
2010	6,840	5.8%	6,991	6.0%	-0.109	-0.013	
2010		26.8%		26.9%	-0.129	-0.003	
2012	31,408 29,990	25.6%	31,458 30,088	25.7%	-0.043 -0.084	-0.001	
2012	29,990	18.1%	21,149	18.1%		0.002	
2013	16,278	13.9%	16,076	13.7%	0.092 0.172	0.002	
2014	10,278	9.1%			0.172	0.003	
2013	10,036	Standard	10,521	9.0% Standard	0.100	0.003	
Recorded history of:	Mean	Deviation	Mean	Deviation			
Prior combined comorbidity raw score	1.4	2.4	1.4	2.4	-0.002	-0.001	
Thor combined comorbidity raw score	Number	Percent	Number	Percent	0.002	0.001	
Acute myocardial infarction prior to 60 days	1,442	1.2%	1,551	1.3%	-0.093	-0.008	
before index date (broad)	1,772	1.2/0	1,331	1.5/0	0.055	3.000	
Acute myocardial infarction prior to 60 days	584	0.5%	569	0.5%	0.013	0.002	
before index date (narrow)	304	0.570	333	3.370	0.013	0.002	

cder\_mpl2r\_wp011 Page 48 of 259



Table 1h. Baseline Characteristics of New Users of Saxagliptin vs New Users of Second-Generation Sulfonylureas with Acute Myocardial Infarction in the Sentinel Distributed Database (SDD) between August 1, 2009 and September 30 2015 (Updated) (Matched, Aggregated), Ratio: 1:1, Caliper:0.01

Medical Product Covariate Balance

	Saxa	gliptin	Sitag	gliptin		
					Absolute	Standardized
Characteristic	Number	Percent	Number	Percent	Difference	Difference
Acute myocardial infarction (broad)	1,638	1.4%	1,789	1.5%	-0.129	-0.011
Hospitalized heart failure prior to 60 days	978	0.8%	1,031	0.9%	-0.045	-0.005
before index date						
Other ischemic heart disease	29,344	25.1%	29,482	25.2%	-0.118	-0.003
Congestive heart failure	12,110	10.3%	12,271	10.5%	-0.137	-0.005
Other heart disease	37,514	32.0%	37,892	32.3%	-0.323	-0.007
Stroke (broad)	11,086	9.5%	11,175	9.5%	-0.076	-0.003
Stroke (narrow)	668	0.6%	706	0.6%	-0.032	-0.004
Peripheral arterial disease	9,855	8.4%	9,864	8.4%	-0.008	0.000
All coronary revascularization procedures	8,723	7.4%	8,821	7.5%	-0.084	-0.003
Coronary artery bypass graft	4,374	3.7%	4,445	3.8%	-0.061	-0.003
Percutaneous coronary intervention	5,760	4.9%	5,802	5.0%	-0.036	-0.002
All carotid revascularization procedures	231	0.2%	226	0.2%	0.004	0.001
Carotid endarterectomy, etc.	****	****	****	****	0.004	0.001
Carotid bypass	****	****	****	****	0.000	0.000
All lower extremity revascularization	741	0.6%	719	0.6%	0.019	0.002
Lower extremity endarterectomy, etc.	444	0.4%	435	0.4%	0.008	0.001
Lower extremity bypass	103	0.1%	110	0.1%	-0.006	-0.002
Lower extremity amputation	283	0.2%	272	0.2%	0.009	0.002
All Prior Cardiovascular Disease Covariates	53,067	45.3%	53,401	45.6%	-0.285	-0.006
Asthma	10,965	9.4%	11,026	9.4%	-0.052	-0.002
Cancer (excluding non-melanoma skin cancer)	10,431	8.9%	10,423	8.9%	0.007	0.000
Chronic kidney disease (excluding end stage	10,332	8.8%	10,410	8.9%	-0.067	-0.002
renal disease)						
Chronic obstructive pulmonary disease	14,700	12.5%	14,635	12.5%	0.055	0.002
Dementia	4,764	4.1%	4,697	4.0%	0.057	0.003
Depression	15,891	13.6%	15,765	13.5%	0.108	0.003
End stage renal disease (ESRD)	1,458	1.2%	1,391	1.2%	0.057	0.005
Fracture	4,834	4.1%	4,843	4.1%	-0.008	0.000
Human immunodeficiency virus (HIV) /	290	0.2%	273	0.2%	0.015	0.003
acquired immunodeficiency syndrome (AIDS)						
Hyperlipidemia or lipid disorder	90,988	77.7%	91,153	77.8%	-0.141	-0.003
Hypertension	95,878	81.9%	95,912	81.9%	-0.029	-0.001
Hypoglycemia	5,585	4.8%	5,596	4.8%	-0.009	0.000
Obesity (or weight gain)	24,033	20.5%	23,764	20.3%	0.230	0.006

cder\_mpl2r\_wp011 Page 49 of 259



**Covariate Balance** 

Table 1h. Baseline Characteristics of New Users of Saxagliptin vs New Users of Second-Generation Sulfonylureas with Acute Myocardial Infarction in the Sentinel Distributed Database (SDD) between August 1, 2009 and September 30 2015 (Updated) (Matched, Aggregated), Ratio: 1:1, Caliper:0.01

**Medical Product** 

	Sava	gliptin	Sita	gliptin		
	Jana	Вприп	Jitag	şiiptiii	Absolute	Standardized
Characteristic	Number	Percent	Number	Percent	Difference	Difference
Osteoporosis	9,607	8.2%	9,534	8.1%	0.062	0.002
Peripheral neuropathy	22,860	19.5%	22,794	19.5%	0.056	0.001
Tobacco use	12,086	10.3%	12,034	10.3%	0.044	0.001
All comorbidity covariates	111,505	95.2%	110,800	94.6%	0.602	0.027
History of use:	,		2,222			
Alpha-glucosidase inhibitors (B)	569	0.5%	706	0.6%	-0.117	-0.016
Biguanides (B)	77,385	66.1%	77,741	66.4%	-0.304	-0.006
Other dipeptidyl peptidase-4 (DPP-4)	2,508	2.1%	2,212	1.9%	0.253	0.018
inhibitors (B)						
Glucagon-like peptide-1 (GLP-1) analogues (B)	4,382	3.7%	4,432	3.8%	-0.043	-0.002
Meglitinides (B)	3,212	2.7%	3,200	2.7%	0.010	0.001
Saxagliptin (B)	-	0.0%	-	0.0%	0.000	-
Sitagliptin (B)	20,145	17.2%	20,260	17.3%	-0.098	-0.003
Pioglitazone (B)	20,076	17.1%	20,403	17.4%	-0.279	-0.007
First-generation sulfonylureas (B)	45	0.0%	172	0.1%	-0.108	-0.036
Second-generation sulfonylureas (B)	-	0.0%	-	0.0%	0.000	-
Long-acting insulins (B)	20,612	17.6%	20,704	17.7%	-0.079	-0.002
Short-acting insulins (B)	9,455	8.1%	9,516	8.1%	-0.052	-0.002
Other thiazolidinediones (B)	2,665	2.3%	2,661	2.3%	0.003	0.000
Sodium-glucose cotransporter-2 (SGLT-2)	1,012	0.9%	988	0.8%	0.020	0.002
inhibitors (B)						
Amylin analog-types (B)	161	0.1%	119	0.1%	0.036	0.010
All anti-diabetics (B)	97,029	82.8%	96,075	82.0%	0.814	0.021
Angiotensin-converting enzyme inhibitors (B)	49,738	42.5%	49,896	42.6%	-0.135	-0.003
Alpha blockers (B)	2,903	2.5%	3,229	2.8%	-0.278	-0.017
Angiotensin receptor blockers (B)	35,026	29.9%	35,132	30.0%	-0.090	-0.002
Beta blockers (B)	44,405	37.9%	44,323	37.8%	0.070	0.001
Calcium channel blockers (B)	27,916	23.8%	27,989	23.9%	-0.062	-0.001
Direct vasodilators (B)	2,253	1.9%	2,479	2.1%	-0.193	-0.014
Loop diuretics (B)	20,083	17.1%	20,405	17.4%	-0.275	-0.007
Aldosterone receptor agonists (ARAs) (B)	4,440	3.8%	4,329	3.7%	0.095	0.005
Non-ARA potassium sparing diuretics (B)	3,650	3.1%	3,454	2.9%	0.167	0.010
Thiazide diuretics (B)	38,942	33.2%	38,559	32.9%	0.327	0.007
Renin inhibitors (B)	1,557	1.3%	831	0.7%	0.620	0.062

cder\_mpl2r\_wp011 Page 50 of 259

3.8%

81.7%

70.2%

0.3%

4,594

95,388

82,343

455

3.9%

81.4%

70.3%

0.4%

-0.146

0.312

-0.134

-0.122

-0.008

0.008

-0.003

-0.021

4,423

95,753

82,186

312

Central alpha-2 receptor agonists (B)

All anti-hypertensive agents (B)

Alpha-glucosidase inhibitors (C)

Lipid lowering agents (B)



Table 1h. Baseline Characteristics of New Users of Saxagliptin vs New Users of Second-Generation Sulfonylureas with Acute Myocardial Infarction in the Sentinel Distributed Database (SDD) between August 1, 2009 and September 30 2015 (Updated) (Matched, Aggregated), Ratio: 1:1, Caliper:0.01

Medical Product	<b>Covariate Balance</b>

	Saxa	gliptin	Sita	gliptin		
					Absolute	Standardized
Characteristic	Number	Percent	Number	Percent	Difference	Difference
Biguanides (C)	72,695	62.1%	72,709	62.1%	-0.012	0.000
Other DPP-4 inhibitors (C)	915	0.8%	1,669	1.4%	-0.644	-0.062
GLP-1 analogues (C)	1,709	1.5%	1,753	1.5%	-0.038	-0.003
Meglitinides (C)	2,090	1.8%	1,695	1.4%	0.337	0.027
Saxagliptin (C)	117,137	100.0%	-	0.0%	100.000	-
Sitagliptin (C)	7,472	6.4%	7,434	6.3%	0.032	0.001
Pioglitazone (C)	10,428	8.9%	10,636	9.1%	-0.178	-0.006
First-generation sulfonylureas (C)	34	0.0%	92	0.1%	-0.050	-0.021
Second-generation sulfonylureas (C)	-	0.0%	117,137	100.0%	-100.000	-
Long-acting insulins (C)	14,233	12.2%	14,279	12.2%	-0.039	-0.001
Short-acting insulins (C)	4,634	4.0%	4,601	3.9%	0.028	0.001
Other thiazolidinediones (C)	677	0.6%	713	0.6%	-0.031	-0.004
SGLT-2 inhibitors (C)	798	0.7%	782	0.7%	0.014	0.002
Amylin analog-types (C)	47	0.0%	32	0.0%	0.013	0.007
All anti-diabetics (C)	117,137	100.0%	117,137	100.0%	0.000	-
Angiotensin-converting enzyme inhibitors (C)	38,567	32.9%	38,385	32.8%	0.155	0.003
Alpha blockers (C)	2,090	1.8%	2,337	2.0%	-0.211	-0.015
Angiotensin receptor blockers (C)	29,229	25.0%	29,361	25.1%	-0.113	-0.003
Beta blockers (C)	36,168	30.9%	36,051	30.8%	0.100	0.002
Calcium channel blockers (C)	22,023	18.8%	21,962	18.7%	0.052	0.001
Direct vasodilators (C)	1,463	1.2%	1,725	1.5%	-0.224	-0.019
Loop diuretics (C)	13,308	11.4%	13,941	11.9%	-0.540	-0.017
Aldosterone receptor agonists (ARAs) (C)	3,014	2.6%	3,002	2.6%	0.010	0.001
Non-ARA potassium sparing diuretics (C)	2,359	2.0%	2,247	1.9%	0.096	0.007
Thiazide diuretics (C)	29,470	25.2%	29,153	24.9%	0.271	0.006
Renin inhibitors (C)	891	0.8%	428	0.4%	0.395	0.053
Central alpha-2 receptor agonists (C)	2,782	2.4%	3,001	2.6%	-0.187	-0.012
All anti-hypertensive agents (C)	86,463	73.8%	87,006	74.3%	-0.464	-0.011
Lipid lowering agents (C)	68,505	58.5%	68,625	58.6%	-0.102	-0.002
Health Service Utilization Intensity:						
Non-acute institutional stay (IS visit) during prior year	4,669	4.0%	4,749	4.1%	-0.068	-0.003
Any inpatient hospital encounter (IP visit)	3,747	3.2%	3,813	3.3%	-0.056	-0.003
within prior 30 day	<b>-</b> ,		-,			
Any inpatient hospital encounter (IP visit) 31-365 days prior to index date	17,824	15.2%	17,810	15.2%	0.012	0.000

cder\_mpl2r\_wp011 Page 51 of 259



Table 1h. Baseline Characteristics of New Users of Saxagliptin vs New Users of Second-Generation Sulfonylureas with Acute Myocardial Infarction in the Sentinel Distributed Database (SDD) between August 1, 2009 and September 30 2015 (Updated) (Matched, Aggregated), Ratio: 1:1, Caliper:0.01

**Medical Product Covariate Balance** Saxagliptin Sitagliptin **Absolute** Standardized **Difference Difference** Characteristic Number **Percent** Number **Percent** Any emergency room encounter (ED visit) 5,127 4.4% 5,272 4.5% -0.124 -0.006 within prior 30 days Any emergency room encounter (ED visit) 31--0.004 27,874 23.8% 28,083 24.0% -0.178365 days prior to index date Standard **Standard Deviation Deviation** Mean Mean Mean number of ambulatory encounters (AV) 17.9 15.1 17.9 15.9 -0.009 -0.001 Mean number of emergency room encounters 0.5 1.5 0.5 1.5 -0.026-0.018Mean number of inpatient hospital encounters 0.3 8.0 0.3 0.8 -0.009 -0.012 (IP) Mean number of non-acute institutional 0.1 0.4 0.1 0.5 -0.001 -0.002 encounters (IS) 5.2 10.3 -0.022 Mean number of other ambulatory 5.0 9.3 -0.212encounters (OA) Mean number of unique drug classes 10.0 5.7 10.0 5.7 0.028 0.005 Mean number of generics 11.2 6.7 11.2 6.8 0.001 0.000 Mean number of filled prescriptions 48.3 39.2 47.3 39.5 1.019 0.026

cder\_mpl2r\_wp011 Page 52 of 259

<sup>\*\*\*\*\*</sup>Data are not presented in these cells due to a small sample size or to assure a small cell cannot be recalculated through the cells

<sup>&</sup>lt;sup>1</sup>All metrics are based on total number of episodes per group, except for sex, race, and hispanic origin which are based on total number of unique patients



Table 2. Effect Estimates for New Users of Saxagliptin vs New Users of Sitagliptin with Acute Myocardial Infarction in the Sentinel Distributed Database (SDD) between August 1, 2009 and September 30 2015 (Updated) by Analysis Type

Medical Product	Number of New Users	Person-Years at Risk	Average Person Days at Risk	Average Person- Years at Risk	Number of Events	Incidence Rate per 1000 Person- Years	Risk per 1000 New Users	Incidence Rate Difference per 1000 Person- Years	Difference in Risk per 1000 New Users	Hazard Ratio (95% Confidence Interval)	Wald P-Value
<b>Unmatched Analy</b>	sis (Site-adjus	ted only)									
Saxagliptin	184,990	107,370.53	212.00	0.58	780	7.26	4.22	-1.13	-0.81	0.91 ( 0.85, 0.99)	0.02
Sitagliptin	832,465	498,853.29	218.88	0.60	4,186	8.39	5.03	-1.15	-0.61	0.91 (0.63, 0.99)	0.02
1:1 Matched Cond	litional Prede	fined Analysis; (	Caliper= 0.01								
Saxagliptin	182,777	47,048.27	94.02	0.26	349	7.42	1.91	-1.40	-0.36	0.84 ( 0.73, 0.97)	0.017
Sitagliptin	182,777	47,048.27	94.02	0.26	415	8.82	2.27	-1.40	-0.36	0.84 (0.73, 0.97)	0.017
1:1 Matched Unco	nditional Pre	defined Analysi	s; Caliper= 0.01	L							
Saxagliptin	182,777	106,438.38	212.70	0.58	776	7.29	4.25	-0.68	-0.84	0.93 ( 0.85, 1.03)	0.162
Sitagliptin	182,777	116,625.59	233.06	0.64	929	7.97	5.08	-0.08	-0.84	0.95 (0.85, 1.03)	0.102

cder\_mpl2r\_wp011 Page 53 of 259



Table 3. Effect Estimates for New Users of Saxagliptin vs New Users of Sitagliptin with Acute Myocardial Infarction in the Sentinel Distributed Database (SDD) between August 1, 2009 and September 30 2015 (Updated) by Analysis Type and Prior Cardiovascular Disease Status

Medical Product	Number of New Users	Person-Years at Risk	Average Person Days at Risk	Average Person- Years at Risk	Number of Events	Incidence Rate per 1000 Person- Years	Risk per 1000 New Users	Incidence Rate Difference per 1000 Person-Years	Difference in Risk per 1000 New Users	Hazard Ratio (95% Confidence Interval)	Wald P-Value
No prior cardiovas	cular disease	covariates									
<b>Unmatched Analys</b>	is (Site-adjuste	ed only)									
Saxagliptin	97,507	55,878.36	209.31	0.57	214	3.83	2.19	-0.37	-0.31	0.97 ( 0.84, 1.12)	0.676
Sitagliptin	408,138	243,360.00	217.79	0.60	1,023	4.20	2.51	-0.37	-0.51	0.37 (0.84, 1.12)	0.070
1:1 Matched Condi	tional Predefii	ned Analysis; Cal	iper= 0.01								
Saxagliptin	95,797	24,019.65	91.58	0.25	93	3.87	0.97	-1.12	-0.28	0.78 ( 0.59, 1.02)	0.065
Sitagliptin	95,797	24,019.65	91.58	0.25	120	5.00	1.25	-1.12	-0.20	0.78 (0.39, 1.02)	0.003
1:1 Matched Uncor	nditional Pred	efined Analysis; (	Caliper= 0.01								
Saxagliptin	95,797	55,174.23	210.37	0.58	213	3.86	2.22	-0.68	-0.58	0.87 ( 0.73, 1.04)	0.136
Sitagliptin	95,797	59,200.36	225.72	0.62	269	4.54	2.81	-0.08	-0.36	0.87 (0.73, 1.04)	0.130
Presence of prior of	ardiovascular	disease covaria	tes								
<b>Unmatched Analys</b>	is (Site-adjuste	ed only)									
Saxagliptin	87,483	51,492.17	214.98	0.59	566	10.99	6.47	-1.39	-0.98	0.90 ( 0.83, 0.99)	0.028
Sitagliptin	424,327	255,493.29	219.92	0.60	3,163	12.38	7.45	-1.59	-0.56	0.90 ( 0.65, 0.99)	0.026
1:1 Matched Condi	tional Predefii	ned Analysis; Cal	iper= 0.01								
Saxagliptin	86,967	23,091.82	96.98	0.27	263	11.39	3.02	-1.56	-0.41	0.88 ( 0.75, 1.04)	0.129
Sitagliptin	86,967	23,091.82	96.98	0.27	299	12.95	3.44	-1.50	-0.41	0.00 (0.75, 1.04)	0.129
1:1 Matched Uncor	nditional Pred	efined Analysis;	Caliper= 0.01								
Saxagliptin	86,967	51,260.37	215.29	0.59	563	10.98	6.47	-0.63	-1.22	0.95 ( 0.85, 1.06)	0.33
Sitagliptin	86,967	57,622.11	242.01	0.66	669	11.61	7.69	-0.03	-1.22	0.33 (0.63, 1.06)	0.33

cder\_mpl2r\_wp011 Page 54 of 259



Table 4. Effect Estimates for New Users of Saxagliptin vs New Users of Sitagliptin with Acute Myocardial Infarction in the Sentinel Distributed Database (SDD) between August 1, 2009 and September 30 2015 (Updated) by Analysis Type and Sex

							Incidence		Incidence Rate			
				Average	Average		Rate per	Risk per	Difference			
			Person-	Person	Person-	Number	1000	1000	per 1000	Difference in	<b>Hazard Ratio</b>	
		Number of	Years	Days	Years	of	Person-	New	Person-	Risk per 1000	(95% Confidence	Wald
Medical Product	Sex	New Users	at Risk	at Risk	at Risk	Events	Years	Users	Years	New Users	Interval)	P-Value
Unmatched Analysis (Site-adjusted only)												
Saxagliptin	Male	90,590	54,076.90	218.03	0.60	423	7.82	4.67	-0.99	-0.69	0.94 ( 0.85, 1.05)	0.265
Sitagliptin	Male	392,517	238,806.17	222.22	0.61	2,105	8.81	5.36	-0.99	-0.69	0.94 (0.65, 1.05)	0.205
1:1 Matched Condi	tional Pre	defined Anal	ysis; Caliper=	0.01								
Saxagliptin	Male	89,213	23,671.54	96.91	0.27	190	8.03	2.13	-1.52	-0.40	0.84 ( 0.69, 1.02)	0.078
Sitagliptin	Male	89,213	23,671.54	96.91	0.27	226	9.55	2.53	-1.32	-0.40	0.84 (0.09, 1.02)	0.076
1:1 Matched Uncor	nditional F	Predefined A	nalysis; Calipe	er= 0.01								
Saxagliptin	Male	89,213	53,489.12	218.99	0.60	420	7.85	4.71	-0.80	-0.89	0.92 ( 0.81, 1.05)	0.236
Sitagliptin	Male	89,213	57,642.20	235.99	0.65	499	8.66	5.59	-0.80	-0.89	0.92 ( 0.81, 1.03)	0.230
<b>Unmatched Analys</b>	is (Site-ad	justed only)										
Saxagliptin	Female	94,400	53,293.62	206.20	0.56	357	6.70	3.78	-1.30	-0.95	0.88 ( 0.78, 0.98)	0.022
Sitagliptin	Female	439,948	260,047.12	215.89	0.59	2,081	8.00	4.73	-1.30	-0.93	0.88 (0.78, 0.98)	0.022
1:1 Matched Condi	tional Pre	defined Anal	ysis; Caliper=	0.01								
Saxagliptin	Female	93,535	23,543.91	91.94	0.25	158	6.71	1.69	-0.51	-0.13	0.93 ( 0.75, 1.15)	0.508
Sitagliptin	Female	93,535	23,543.91	91.94	0.25	170	7.22	1.82	-0.51	-0.13	0.93 (0.73, 1.13)	0.308
1:1 Matched Uncor	nditional F	Predefined A	nalysis; Calipe	er= 0.01								
Saxagliptin	Female	93,535	52,934.74	206.71	0.57	356	6.73	3.81	-0.51	-0.77	0.96 ( 0.83, 1.10)	0.551
Sitagliptin	Female	93,535	59,145.71	230.96	0.63	428	7.24	4.58	-0.51	-0.77	0.30 (0.63, 1.10)	0.331

cder\_mpl2r\_wp011 Page 55 of 259



Table 5. Effect Estimates for New Users of Saxagliptin vs New Users of Sitagliptin with Acute Myocardial Infarction in the Sentinel Distributed Database (SDD) between August 1, 2009 and September 30 2015 (Updated) by Analysis Type and Age Group

Medical Product	Age Group (years)	Number of New Users	Person- Years at Risk	Average Person Days at Risk	Average Person- Years at Risk	Number of Events	Incidence Rate per 1000 Person- Years	Risk per 1000 New Users	Incidence Rate Difference per 1000 Person- Years	Difference in Risk per 1000 New Users	Hazard Ratio (95% Confidence Interval)	Wald P-Value
Unmatched Analys												
Saxagliptin	18-64	79,573	41,136.67	188.82	0.52	173	4.21	2.17	-0.44	-0.36	1.03 ( 0.87, 1.21)	0.752
Sitagliptin	18-64	317,917	173,120.43	198.90	0.54	805	4.65	2.53				
1:1 Matched Cond	litional Prede	fined Anal	ysis; Caliper=	0.01								
Saxagliptin	18-64	77,613	17,232.55	81.10	0.22	72	4.18	0.93	-0.23	-0.05	0.95 ( 0.69, 1.31)	0.742
Sitagliptin	18-64	77,613	17,232.55	81.10	0.22	76	4.41	0.98	-0.23	-0.03	0.55 ( 0.05, 1.51)	0.742
1:1 Matched Unco	nditional Pre	defined Ar	alysis; Calipe	r= 0.01								
Saxagliptin	18-64	77,613	40,374.66	190.00	0.52	172	4.26	2.22	-0.02	-0.13	1.05 ( 0.85, 1.29)	0.654
Sitagliptin	18-64	77,613	42,559.68	200.29	0.55	182	4.28	2.34	-0.02	-0.15	1.05 (0.65, 1.29)	0.034
<b>Unmatched Analys</b>	sis (Site-adjus	sted only)										
Saxagliptin	65+	105,417	66,233.86	229.49	0.63	607	9.16	5.76	-1.22	0.01	0.00 ( 0.01 0.06)	0.005
Sitagliptin	65+	514,548	325,732.86	231.22	0.63	3,381	10.38	6.57	-1.22	-0.81	0.88 ( 0.81, 0.96)	0.005
1:1 Matched Cond	litional Prede	fined Anal	ysis; Caliper=	0.01								
Saxagliptin	65+	105,121	29,936.30	104.02	0.28	274	9.15	2.61	-2.00	-0.57	0.93 / 0.70 . 0.06)	0.015
Sitagliptin	65+	105,121	29,936.30	104.02	0.28	334	11.16	3.18	-2.00	-0.57	0.82 ( 0.70, 0.96)	0.015
1:1 Matched Unco	nditional Pre	defined Ar	alysis; Calipe	r= 0.01								
Saxagliptin	65+	105,121	66,054.77	229.51	0.63	604	9.14	5.75	-0.85	-1.27	0.91 ( 0.82, 1.01)	0.087
Sitagliptin	65+	105,121	73,712.87	256.12	0.70	737	10.00	7.01	-0.63	-1.27	0.91 (0.02, 1.01)	0.067

cder\_mpl2r\_wp011 Page 56 of 259



Table 6. Effect Estimates for New Users of Saxagliptin vs New Users of Pioglitazone with Acute Myocardial Infarction in the Sentinel Distributed Database (SDD) between August 1, 2009 and September 30 2015 (Updated) by Analysis Type

Medical Product	Number of New Users	Person- Years at Risk	Average Person Days at Risk	Average Person- Years at Risk	Number of Events	Incidence Rate per 1000 Person- Years	Risk per 1000 New Users	Incidence Rate Difference per 1000 Person-Years	Difference in Risk per 1000 New Users	Hazard Ratio (95% Confidence Interval)	Wald P-Value
<b>Unmatched Analys</b>	sis (Site-adjust	ed only)									
Saxagliptin	163,182	88,812.30	198.79	0.54	530	5.97	3.25	0.16	-0.10	1.05 ( 0.94, 1.16)	0.384
Pioglitazone	331,580	191,121.74	210.53	0.58	1,110	5.81	3.35	0.16	-0.10	1.05 ( 0.94, 1.10)	0.364
1:1 Matched Cond	litional Predefi	ned Analysis;	Caliper= 0	.01							
Saxagliptin	136,510	32,298.92	86.42	0.24	210	6.50	1.54	0.74	0.10	0.00 / 0.74 1.00	0.255
Pioglitazone	136,510	32,298.92	86.42	0.24	234	7.24	1.71	-0.74	-0.18	0.90 ( 0.74, 1.08)	0.255
1:1 Matched Unco	nditional Pred	efined Analys	sis; Caliper	= 0.01							
Saxagliptin	136,510	74,653.59	199.75	0.55	473	6.34	3.46	0.13	0.07	1.04/0.02 1.10	0.530
Pioglitazone	136,510	74,643.21	199.72	0.55	463	6.20	3.39	0.13	0.07	1.04 ( 0.92, 1.18)	0.528

cder\_mpl2r\_wp011 Page 57 of 259



Table 7. Effect Estimates for New Users of Saxagliptin vs New Users of Pioglitazone with Acute Myocardial Infarction in the Sentinel Distributed Database (SDD) between August 1, 2009 and September 30 2015 (Updated) by Analysis Type and Prior Cardiovascular Disease Status

Medical Product	Number of New Users	Person- Years at Risk	Average Person Days at Risk	Average Person- Years at Risk	Number of Events	Incidence Rate per 1000 Person- Years	Risk per 1000 New Users	Incidence Rate Difference per 1000 Person-Years	Difference in Risk per 1000 New Users	Hazard Ratio (95% Confidence Interval)	Wald P-Value
No prior cardiovas	cular disease o	covariates									
<b>Unmatched Analys</b>	is (Site-adjuste	ed only)									
Saxagliptin	97,763	52,115.33	194.71	0.53	207	3.97	2.12	-0.08	-0.22	1.03 ( 0.87, 1.21)	0.767
Pioglitazone	212,690	123,042.97	211.30	0.58	498	4.05	2.34	-0.08	-0.22	1.03 ( 0.07, 1.21)	0.707
1:1 Matched Condi	tional Predefir	ned Analysis; (	Caliper= 0.0	01							
Saxagliptin	79,933	18,552.95	84.78	0.23	84	4.53	1.05	0.32	0.08	1.08 ( 0.79, 1.47)	0.637
Pioglitazone	79,933	18,552.95	84.78	0.23	78	4.20	0.98	0.52	0.00	1.00 ( 0.75, 1.47)	0.037
1:1 Matched Uncor	nditional Prede	efined Analysi	s; Caliper=	0.01							
Saxagliptin	79,933	43,002.63	196.50	0.54	183	4.26	2.29	0.54	0.29	1.17 ( 0.95, 1.45)	0.143
Pioglitazone	79,933	43,038.27	196.66	0.54	160	3.72	2.00	0.54	0.23	1.17 ( 0.55, 1.45)	0.145
Presence of prior of	ardiovascular	disease cova	riates								
<b>Unmatched Analys</b>	is (Site-adjuste	ed only)									
Saxagliptin	65,419	36,696.97	204.89	0.56	323	8.80	4.94	-0.19	-0.21	1.00 ( 0.87, 1.15)	0.993
Pioglitazone	118,890	68,078.78	209.15	0.57	612	8.99	5.15	-0.15	-0.21	1.00 ( 0.07, 1.15)	0.555
1:1 Matched Condi	tional Predefir	ned Analysis; (	Caliper= 0.0	01							
Saxagliptin	56,446	13,871.24	89.76	0.25	114	8.22	2.02	-2.96	-0.73	0.74 ( 0.58, 0.94)	0.013
Pioglitazone	56,446	13,871.24	89.76	0.25	155	11.17	2.75	-2.50	-0.75	0.74 ( 0.30, 0.34)	0.013
1:1 Matched Uncor	nditional Prede	efined Analysi	s; Caliper=	0.01							
Saxagliptin	56,446	31,629.59	204.67	0.56	285	9.01	5.05	-0.29	-0.19	0.97 ( 0.83, 1.14)	0.731
Pioglitazone	56,446	31,839.92	206.03	0.56	296	9.30	5.24	-0.23	-0.13	0.57 (0.05, 1.14)	0.731

cder\_mpl2r\_wp011 Page 58 of 259



Table 8. Effect Estimates for New Users of Saxagliptin vs New Users of Pioglitazone with Acute Myocardial Infarction in the Sentinel Distributed Database (SDD) between August 1, 2009 and September 30 2015 (Updated) by Analysis Type and Sex

Medical Product	Sex	Number of New Users	Person- Years at Risk	Average Person Days at Risk	Average Person- Years at Risk	Number of Events	Incidence Rate per 1000 Person- Years	Risk per 1000 New Users	Incidence Rate Difference per 1000 Person- Years	Difference in Risk per 1000 New Users	Hazard Ratio (95% Confidence Interval)	Wald P-Value
<b>Unmatched Analys</b>	is (Site-ad	justed only	·)									
Saxagliptin Pioglitazone	Male Male	78,590 174,437	43,545.62 107,192.86	202.38 224.45	0.55 0.61	278 660	6.38 6.16	3.54 3.78	0.23	-0.25	1.07 ( 0.92, 1.23)	0.381
1:1 Matched Condi	itional Pre	defined An	alysis; Caliper	= 0.01								
Saxagliptin Pioglitazone	Male Male	66,451 66,451	16,403.76 16,403.76	90.16 90.16	0.25 0.25	120 132	7.32 8.05	1.81 1.99	-0.73	-0.18	0.91 ( 0.71, 1.16)	0.45
1:1 Matched Unco	nditional P	redefined	Analysis; Calip	per= 0.01								
Saxagliptin Pioglitazone	Male Male	66,451 66,451	37,136.72 38,564.20	204.12 211.97	0.56 0.58	253 259	6.81 6.72	3.81 3.90	0.10	-0.09	1.03 ( 0.87, 1.23)	0.726
<b>Unmatched Analys</b>	sis (Site-ad	justed only	<u>'</u> )									
Saxagliptin Pioglitazone	Female Female	84,592 157,143	45,266.68 83,928.89	195.45 195.08	0.54 0.53	252 450	5.57 5.36	2.98 2.86	0.21	0.12	1.06 ( 0.91, 1.24)	0.45
1:1 Matched Condi	itional Pre	defined An	alysis; Caliper	= 0.01								
Saxagliptin Pioglitazone	Female Female	69,954 69,954	16,074.83 16,074.83	83.93 83.93	0.23 0.23	101 118	6.28 7.34	1.44 1.69	-1.06	-0.24	0.86 ( 0.66, 1.12)	0.251
1:1 Matched Unco	nditional P	redefined	Analysis; Calip	per= 0.01								
Saxagliptin Pioglitazone	Female Female	69,954 69,954	37,633.78 36,016.79	196.50 188.05	0.54 0.51	229 200	6.08 5.55	3.27 2.86	0.53	0.41	1.13 ( 0.93, 1.36)	0.219

cder\_mpl2r\_wp011 Page 59 of 259



Table 9. Effect Estimates for New Users of Saxagliptin vs New Users of Pioglitazone with Acute Myocardial Infarction in the Sentinel Distributed Database (SDD) between August 1, 2009 and September 30 2015 (Updated) by Analysis Type and Age Group

							Incidence		Incidence Rate	Difference		
		Number of	Person-	Average Person	Average Person-	Number	Rate per 1000	Risk per 1000	Difference per 1000	in Risk per	Hazard Ratio	
	Age Group	New	Years	Davs	Years	of	Person-	New	Person-	1000	(95% Confidence	Wald
Medical Product	(years)	Users	at Risk	at Risk	at Risk	Events	Years	Users	Years	New Users	Interval)	P-Value
<b>Unmatched Analy</b>	sis (Site-adjus	sted only)										
Saxagliptin	18-64	78,369	38,560.94	179.72	0.49	150	3.89	1.91	0.52	0.12	1 22 / 1 00 1 51	0.046
Pioglitazone	18-64	157,828	83,782.58	193.89	0.53	282	3.37	1.79	0.52	0.13	1.23 ( 1.00, 1.51)	0.046
1:1 Matched Cond	litional Prede	fined Anal	ysis; Caliper=	0.01								
Saxagliptin	18-64	58,772	12,167.20	75.62	0.21	53	4.36	0.90	-0.41	-0.09	0.91 ( 0.63, 1.33)	0.635
Pioglitazone	18-64	58,772	12,167.20	75.62	0.21	58	4.77	0.99	-0.41	-0.09	0.91 (0.03, 1.33)	0.033
1:1 Matched Unco	onditional Pre	defined Ar	alysis; Calipe	r= 0.01								
Saxagliptin	18-64	58,772	28,964.43	180.01	0.49	119	4.11	2.02	0.58	0.36	1.21 ( 0.93, 1.59)	0.157
Pioglitazone	18-64	58,772	27,740.88	172.40	0.47	98	3.53	1.67	0.56	0.30	1.21 (0.93, 1.39)	0.137
<b>Unmatched Analy</b>	sis (Site-adjus	sted only)										
Saxagliptin	65+	84,813	50,251.36	216.41	0.59	380	7.56	4.48	-0.15	-0.28	0.98 ( 0.87, 1.11)	0.802
Pioglitazone	65+	173,752	107,339.17	225.64	0.62	828	7.71	4.77	-0.13	-0.20	0.38 ( 0.67, 1.11)	0.002
1:1 Matched Cond	litional Prede	fined Anal	ysis; Caliper=	0.01								
Saxagliptin	65+	77,513	20,252.89	95.43	0.26	165	8.15	2.13	-0.84	-0.22	0.91 ( 0.73, 1.12)	0.362
Pioglitazone	65+	77,513	20,252.89	95.43	0.26	182	8.99	2.35	-0.64	-0.22	0.91 (0.73, 1.12)	0.302
1:1 Matched Unco	onditional Pre	defined Ar	alysis; Calipe	r= 0.01								
Saxagliptin	65+	77,513	45,663.66	215.17	0.59	351	7.69	4.53	-0.05	-0.17	0.99 ( 0.86, 1.15)	0.934
Pioglitazone	65+	77,513	47,037.40	221.65	0.61	364	7.74	4.70	0.03	0.17	0.55 ( 0.00, 1.15)	0.554

cder\_mpl2r\_wp011 Page 60 of 259



Table 10. Effect Estimates for New Users of Saxagliptin vs New Users of Long-Acting Insulins with Acute Myocardial Infarction in the Sentinel Distributed Database (SDD) between August 1, 2009 and September 30 2015 (Updated) by Analysis Type

Medical Product	Number of New Users	Person-Years at Risk	Average Person Days at Risk	Average Person- Years at Risk	Number of Events	Incidence Rate per 1000 Person- Years	Risk per 1000 New Users	Incidence Rate Difference per 1000 Person-Years	Difference in Risk per 1000 New Users	Hazard Ratio (95% Confidence Interval)	Wald P-Value
<b>Unmatched Analysis (Sit</b>	te-adjusted on	ly)									
Saxagliptin	194,387	110,121.83	206.92	0.57	669	6.08	3.44	-7.11	-1.32	0.52 ( 0.48, 0.57)	<0.001
Long-Acting Insulins	1,140,058	411,825.33	131.94	0.36	5,428	13.18	4.76	-/.11	-1.52	0.32 ( 0.46,  0.37)	<0.001
1:1 Matched Conditiona	l Predefined A	nalysis; Caliper	= 0.01								
Saxagliptin	172,364	33,761.06	71.54	0.20	231	6.84	1.34	-3.79	-0.74	0.64/0.55 0.76)	<0.001
Long-Acting Insulins	172,364	33,761.06	71.54	0.20	359	10.63	2.08	-3.79	-0.74	0.64 ( 0.55, 0.76)	<0.001
1:1 Matched Uncondition	nal Predefine	d Analysis; Calip	oer= 0.01								
Saxagliptin	172,364	95,969.91	203.37	0.56	626	6.52	3.63	2.57	0.26	0.69 ( 0.61 0.76 )	د0 001
Long-Acting Insulins	172,364	68,190.15	144.50	0.40	688	10.09	3.99	-3.57	-0.36	0.68 ( 0.61, 0.76)	<0.001

cder\_mpl2r\_wp011 Page 61 of 259



Table 11. Effect Estimates for New Users of Saxagliptin vs New Users of Long-Acting Insulins with Acute Myocardial Infarction in the Sentinel Distributed Database (SDD) between August 1, 2009 and September 30 2015 (Updated) by Analysis Type and Prior Cardiovascular Disease Status

	Number of	Person- Years	Average Person Days	Average Person- Years	Number of	Incidence Rate per 1000 Person-	Risk per 1000	Incidence Rate Difference per 1000	Difference in Risk per 1000	Hazard Ratio (95% Confidence	Wald
Medical Product	New Users	at Risk	at Risk	at Risk	Events	Years	New Users	Person-Years	New Users	Interval)	P-Value
No prior cardiovascular	disease covari	ates									
Unmatched Analysis (Site	e-adjusted onl	y)									
Saxagliptin	107,147	59,889.61	204.16	0.56	208	3.47	1.94	-2.50	-0.28	0.63 ( 0.54, 0.73)	<0.001
Long-Acting Insulins	498,162	185,199.86	135.79	0.37	1,106	5.97	2.22	2.50	0.20	0.03 ( 0.54, 0.75)	10.001
1:1 Matched Conditional	Predefined A	nalysis; Calipe	r= 0.01								
Saxagliptin	91,877	17,460.20	69.41	0.19	68	3.89	0.74	-1.95	-0.37	0.67 ( 0.49, 0.91)	0.01
Long-Acting Insulins	91,877	17,460.20	69.41	0.19	102	5.84	1.11	-1.55	-0.57	0.07 ( 0.43,  0.31)	0.01
1:1 Matched Uncondition	nal Predefined	l Analysis; Cali	per= 0.01								
Saxagliptin	91,877	50,626.27	201.26	0.55	185	3.65	2.01	-1.75	-0.04	0.72 ( 0.59, 0.89)	0.002
Long-Acting Insulins	91,877	34,979.93	139.06	0.38	189	5.40	2.06	-1.75	-0.04	0.72 ( 0.55,  0.65)	0.002
Presence of prior cardio	vascular disea	se covariates									
Unmatched Analysis (Site	e-adjusted onl	y)									
Saxagliptin	87,240	50,232.22	210.31	0.58	461	9.18	5.28	-9.89	-1.45	0.53 ( 0.48, 0.58)	<0.001
Long-Acting Insulins	641,896	226,625.47	128.95	0.35	4,322	19.07	6.73	-9.69	-1.45	0.55 ( 0.48,  0.58)	<b>\0.001</b>
1:1 Matched Conditional	Predefined A	nalysis; Calipe	r= 0.01								
Saxagliptin	80,423	16,331.05	74.17	0.20	161	9.86	2.00	-4.84	-0.98	0.67 ( 0.55, 0.82)	<0.001
Long-Acting Insulins	80,423	16,331.05	74.17	0.20	240	14.70	2.98	-4.04	-0.50	0.07 (0.55, 0.82)	\0.001
1:1 Matched Uncondition	nal Predefined	l Analysis; Cali	per= 0.01								
Saxagliptin	80,423	45,384.80	206.12	0.56	438	9.65	5.45	-4.44	-0.44	0.70 ( 0.61, 0.80)	<0.001
Long-Acting Insulins	80,423	33,576.30	152.49	0.42	473	14.09	5.88	-4.44	-0.44	0.70 ( 0.01, 0.80)	\0.001

cder\_mpl2r\_wp011 Page 62 of 259



Table 12. Effect Estimates for New Users of Saxagliptin vs New Users of Long-Acting Insulins with Acute Myocardial Infarction in the Sentinel Distributed Database (SDD) between August 1, 2009 and September 30 2015 (Updated) by Analysis Type and Sex

Medical Product	Sex	Number of New Users	Person- Years at Risk	Average Person Days at Risk	Average Person- Years at Risk	Number of Events	Incidence Rate per 1000 Person- Years	Risk per 1000 New Users	Incidence Rate Difference per 1000 Person- Years	Difference in Risk per 1000 New Users	Hazard Ratio (95% Confidence Interval)	Wald P-Value
<b>Unmatched Analysis (Sit</b>	e-adjusted	l only)										
Saxagliptin Long-Acting Insulins	Male Male	96,193 566,054	55,690.36 203,321.26	211.46 131.19	0.58 0.36	373 2,919	6.70 14.36	3.88 5.16	-7.66	-1.28	0.54 ( 0.49, 0.61)	<0.001
1:1 Matched Conditiona	l Predefine	ed Analysis	; Caliper= 0.01	l .								
Saxagliptin Long-Acting Insulins	Male Male	83,862 83,862	16,433.91 16,433.91	71.58 71.58	0.20 0.20	132 197	8.03 11.99	1.57 2.35	-3.96	-0.78	0.67 ( 0.54, 0.84)	<0.001
1:1 Matched Unconditio	nal Predef	ined Analy	sis; Caliper= 0	.01								
Saxagliptin Long-Acting Insulins	Male Male	83,862 83,862	47,780.70 33,077.85	208.10 144.07	0.57 0.39	340 379	7.12 11.46	4.05 4.52	-4.34	-0.47	0.65 ( 0.56, 0.75)	<0.001
<b>Unmatched Analysis (Sit</b>	e-adjusted	l only)										
Saxagliptin Long-Acting Insulins	Female Female	98,194 574,004	54,431.47 208,504.07	202.47 132.68	0.55 0.36	296 2,509	5.44 12.03	3.01 4.37	-6.60	-1.36	0.50 ( 0.44, 0.57)	<0.001
1:1 Matched Conditiona	l Predefine	ed Analysis	; Caliper= 0.01	l .								
Saxagliptin Long-Acting Insulins	Female Female	88,449 88,449	17,300.27 17,300.27	71.44 71.44	0.20 0.20	107 157	6.18 9.08	1.21 1.78	-2.89	-0.57	0.68 ( 0.53, 0.87)	0.002
1:1 Matched Unconditio	nal Predef	ined Analy	sis; Caliper= 0	.01								
Saxagliptin Long-Acting Insulins	Female Female	88,449 88,449	48,119.37 35,551.72	198.71 146.81	0.54 0.40	282 326	5.86 9.17	3.19 3.69	-3.31	-0.50	0.67 ( 0.57, 0.79)	<0.001

cder\_mpl2r\_wp011 Page 63 of 259



Table 13. Effect Estimates for New Users of Saxagliptin vs New Users of Long-Acting Insulins with Acute Myocardial Infarction in the Sentinel Distributed Database (SDD) between August 1, 2009 and September 30 2015 (Updated) by Analysis Type and Age Group

							Incidence		Incidence Rate	Difference		
		Number		Average	Average		Rate per	Risk per	Difference	in		
		of	Person-	Person	Person-	Number	1000	1000	per 1000	Risk per	<b>Hazard Ratio</b>	
	Age Group	New	Years	Days	Years	of	Person-	New	Person-	1000	(95% Confidence	Wald
Medical Product	(years)	Users	at Risk	at Risk	at Risk	Events	Years	Users	Years	New Users	Interval)	P-Value
<b>Unmatched Analysis (Sit</b>	te-adjusted o	nly)										
Saxagliptin	18-64	85,272	43,280.87	185.39	0.51	135	3.12	1.58	-5.18	-1.19	0.48 ( 0.40, 0.58)	<0.001
Long-Acting Insulins	18-64	491,949	164,238.59	121.94	0.33	1,363	8.30	2.77	-5.16	-1.19	0.48 ( 0.40, 0.38)	\0.001
1:1 Matched Conditiona	l Predefined	Analysis;	Caliper= 0.01									
Saxagliptin	18-64	70,388	11,806.89	61.27	0.17	44	3.73	0.63	-1.19	-0.20	0.76 ( 0.51, 1.12)	0.167
Long-Acting Insulins	18-64	70,388	11,806.89	61.27	0.17	58	4.91	0.82	-1.15	-0.20	0.70 ( 0.51, 1.12)	0.107
1:1 Matched Uncondition	onal Predefin	ed Analysi	s; Caliper= 0.0	01								
Saxagliptin	18-64	70,388	34,926.54	181.24	0.50	117	3.35	1.66	-1.89	-0.03	0.68 ( 0.52, 0.88)	0.003
Long-Acting Insulins	18-64	70,388	22,728.45	117.94	0.32	119	5.24	1.69	1.03	0.03	0.00 ( 0.52, 0.00)	0.005
<b>Unmatched Analysis (Sit</b>	te-adjusted o	nly)										
Saxagliptin	65+	109,115	66,840.96	223.74	0.61	534	7.99	4.89	-8.43	-1.38	0.51 ( 0.47, 0.56)	<0.001
Long-Acting Insulins	65+	648,109	247,586.74	139.53	0.38	4,065	16.42	6.27	0.43	1.50	0.51 ( 0.47,  0.50)	10.001
1:1 Matched Conditiona	l Predefined	Analysis;	Caliper= 0.01									
Saxagliptin	65+	101,757	22,020.57	79.04	0.22	198	8.99	1.95	-5.09	-1.10	0.64 ( 0.53, 0.76)	<0.001
Long-Acting Insulins	65+	101,757	22,020.57	79.04	0.22	310	14.08	3.05	-3.03	-1.10	0.04 ( 0.55, 0.70)	\0.001
1:1 Matched Uncondition	onal Predefin	ed Analysi	s; Caliper= 0.0	01								
Saxagliptin	65+	101,757	60,936.44	218.73	0.60	508	8.34	4.99	-4.31	-0.66	0.68 ( 0.60, 0.76)	<0.001
Long-Acting Insulins	65+	101,757	45,466.48	163.20	0.45	575	12.65	5.65	7.51	0.00	0.00 ( 0.00, 0.70)	10.001

cder\_mpl2r\_wp011 Page 64 of 259



Table 14. Effect Estimates for New Users of Saxagliptin vs New Users of Second-Generation Sulfonylureas with Acute Myocardial Infarction in the Sentinel Distributed Database (SDD) between August 1, 2009 and September 30 2015 (Updated) by Analysis Type

Medical Product	Number of New Users	Person-Years at Risk	Average Person Days at Risk	Average Person- Years at Risk	Number of Events	Incidence Rate per 1000 Person- Years	Risk per 1000 New Users	Incidence Rate Difference per 1000 Person- Years	Difference in Risk per 1000 New Users	Hazard Ratio (95% Confidence Interval)	Wald P-Value
<b>Unmatched Analysis (Site-adjusted o</b>	nly)										
Saxagliptin	119,601	64,309.55	196.40	0.54	415	6.45	3.47	-2.51	-2.47	0.75 ( 0.68, 0.83)	<0.001
Second-Generation Sulfonylureas	1,382,227	916,728.97	242.24	0.66	8,215	8.96	5.94	-2.51	-2.47	0.73 (0.08, 0.83)	<0.001
1:1 Matched Conditional Predefined	Analysis; Calip	er= 0.01									
Saxagliptin	117,137	29,307.64	91.39	0.25	203	6.93	1.73	-2.05	-0.51	0.77 ( 0.64, 0.93)	0.006
Second-Generation Sulfonylureas	117,137	29,307.64	91.39	0.25	263	8.97	2.25	-2.05	-0.51	0.77 (0.04, 0.93)	0.006
1:1 Matched Unconditional Predefine	ed Analysis; Ca	liper= 0.01									
Saxagliptin	117,137	63,081.65	196.70	0.54	411	6.52	3.51	-1.70	-1.96	0.81 ( 0.72,  0.92)	<0.001
Second-Generation Sulfonylureas	117,137	78,064.27	243.42	0.67	641	8.21	5.47	-1.70	-1.90	0.01 (0.72, 0.92)	\0.001

cder\_mpl2r\_wp011 Page 65 of 259



Table 15. Effect Estimates for New Users of Saxagliptin vs New Users of Second-Generation Sulfonylureas with Acute Myocardial Infarction in the Sentinel Distributed Database (SDD) between August 1, 2009 and September 30 2015 (Updated) by Analysis Type and Prior Cardiovascular Disease Status

Medical Product	Number of New Users	Person- Years at Risk	Average Person Days at Risk	Average Person- Years at Risk	Number of Events	Incidence Rate per 1000 Person- Years	Risk per 1000 New Users	Incidence Rate Difference per 1000 Person- Years	Difference in Risk per 1000 New Users	Hazard Ratio (95% Confidence Interval)	Wald P-Value
No prior cardiovascular disease covar											
Unmatched Analysis (Site-adjusted onl	.,	25.054.02	101.00	0.50	440	2.40	1.70				
Saxagliptin	65,931	35,054.93	194.20	0.53	112	3.19	1.70	-1.33	-1.31	0.74 ( 0.61, 0.89)	0.002
Second-Generation Sulfonylureas	737,326	489,585.90	242.53	0.66	2,217	4.53	3.01			· · ·	
1:1 Matched Conditional Predefined A	,										
Saxagliptin	64,055	15,434.32	88.01	0.24	57	3.69	0.89	-1.36	-0.33	0.73 ( 0.52, 1.03)	0.072
Second-Generation Sulfonylureas	64,055	15,434.32	88.01	0.24	78	5.05	1.22	1.50	0.55	0.75 ( 0.52) 1.05)	0.072
1:1 Matched Unconditional Predefined	d Analysis; Cali	per= 0.01									
Saxagliptin	64,055	34,126.93	194.60	0.53	112	3.28	1.75	-1.00	-0.97	0.79 ( 0.62, 1.01)	0.058
Second-Generation Sulfonylureas	64,055	40,643.59	231.76	0.63	174	4.28	2.72	-1.00	-0.97	0.79 (0.62, 1.01)	0.056
Presence of prior cardiovascular disea	se covariates										
Unmatched Analysis (Site-adjusted onl	ly)										
Saxagliptin	53,670	29,254.62	199.09	0.55	303	10.36	5.65	2.60	2.66	0.75 / 0.67 . 0.94)	<0.001
Second-Generation Sulfonylureas	644,901	427,143.07	241.92	0.66	5,998	14.04	9.30	-3.68	-3.66	0.75 ( 0.67, 0.84)	<0.001
1:1 Matched Conditional Predefined A	nalysis; Calipe	r= 0.01									
Saxagliptin	53,045	13,894.35	95.67	0.26	151	10.87	2.85	-3.38	-0.89	0.76 / 0.62 . 0.04)	0.012
Second-Generation Sulfonylureas	53,045	13,894.35	95.67	0.26	198	14.25	3.73	-3.38	-0.89	0.76 ( 0.62, 0.94)	0.012
1:1 Matched Unconditional Predefined	d Analysis; Cali	per= 0.01									
Saxagliptin	53,045	28,947.85	199.33	0.55	297	10.26	5.60	1 10	2.75	0.00/.0.75 4.00\	0.053
Second-Generation Sulfonylureas	53,045	37,731.85	259.81	0.71	443	11.74	8.35	-1.48	-2.75	0.86 ( 0.75, 1.00)	0.053

cder\_mpl2r\_wp011 Page 66 of 259



Table 16. Effect Estimates for New Users of Saxagliptin vs New Users of Second-Generation Sulfonylureas with Acute Myocardial Infarction in the Sentinel Distributed Database (SDD) between August 1, 2009 and September 30 2015 (Updated) by Analysis Type and Sex

							Incidence		Incidence Rate	Difference		
		Number		Average	Average		Rate per	Risk per	Difference	in		
		of	Person-	Person	Person-	Number	1000	1000	per 1000	Risk per	Hazard Ratio	
		New	Years	Days	Years	of	Person-	New	Person-	1000	(95% Confidence	Wald
Medical Product	Sex	Users	at Risk	at Risk	at Risk	Events	Years	Users	Years	<b>New Users</b>	Interval)	P-Value
<b>Unmatched Analysis (Site-adjusted o</b>	nly)											
Saxagliptin	Male	57,745	31,978.72	202.27	0.55	227	7.10	3.93	-2.67	-2.71	0.78 ( 0.68, 0.89)	<0.001
Second-Generation Sulfonylureas	Male	688,829	468,339.54	248.34	0.68	4,576	9.77	6.64	-2.07	-2.71	0.78 ( 0.08, 0.89)	<0.001
1:1 Matched Conditional Predefined	Analysis;	Caliper= 0	.01									
Saxagliptin	Male	56,209	14,519.88	94.35	0.26	109	7.51	1.94	-2.14	-0.55	0.78 ( 0.61, 1.00)	0.05
Second-Generation Sulfonylureas	Male	56,209	14,519.88	94.35	0.26	140	9.64	2.49	-2.14 -0.5	-0.55	0.78 ( 0.01, 1.00)	0.03
1:1 Matched Unconditional Predefin	ed Analys	is; Caliper:	= 0.01									
Saxagliptin	Male	56,209	31,224.40	202.90	0.56	224	7.17	3.99	-2.08	-2.30	0.80 ( 0.67, 0.94)	0.008
Second-Generation Sulfonylureas	Male	56,209	38,128.81	247.76	0.68	353	9.26	6.28	-2.00	-2.30	0.80 ( 0.07,  0.94)	0.008
<b>Unmatched Analysis (Site-adjusted o</b>	nly)											
Saxagliptin	Female	61,856	32,330.83	190.91	0.52	188	5.81	3.04	-2.30	-2.21	0.73 ( 0.63,  0.85)	<0.001
Second-Generation Sulfonylureas	Female	693,398	448,389.43	236.19	0.65	3,639	8.12	5.25	-2.30	-2.21	0.73 (0.03, 0.83)	<u> </u>
1:1 Matched Conditional Predefined	Analysis;	Caliper= 0	.01									
Saxagliptin	Female	60,900	14,757.12	88.51	0.24	93	6.30	1.53	-2.24	-0.54	0.74 ( 0.56,  0.96)	0.026
Second-Generation Sulfonylureas	Female	60,900	14,757.12	88.51	0.24	126	8.54	2.07	-2.24	-0.54	0.74 ( 0.30, 0.30)	0.020
1:1 Matched Unconditional Predefin	ed Analys	is; Caliper	= 0.01									
Saxagliptin	Female	60,900	31,871.99	191.15	0.52	187	5.87	3.07	-1.70	-1.89	0.79 ( 0.66,  0.95)	0.013
Second-Generation Sulfonylureas	Female	60,900	39,889.95	239.24	0.66	302	7.57	4.96	-1.70	-1.09	0.75 (0.00, 0.33)	0.013

cder\_mpl2r\_wp011 Page 67 of 259



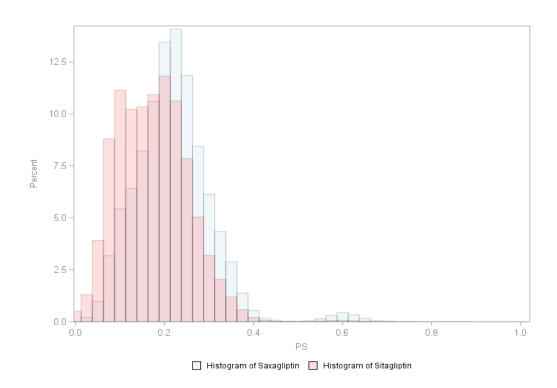
Table 17. Effect Estimates for New Users of Saxagliptin vs New Users of Second-Generation Sulfonylureas with Acute Myocardial Infarction in the Sentinel Distributed Database (SDD) between August 1, 2009 and September 30 2015 (Updated) by Analysis Type and Age Group

							Incidence		Incidence Rate	Difference		
		Number		Average	Average		Rate per	Risk per	Difference	in		
		of	Person-	Person	Person-	Number	1000	1000	per 1000	Risk per	<b>Hazard Ratio</b>	
	Age Group	New	Years	Days	Years	of	Person-	New	Person-	1000	(95% Confidence	Wald
Medical Product	(years)	Users	at Risk	at Risk	at Risk	Events	Years	Users	Years	New Users	Interval)	P-Value
<b>Unmatched Analysis (Site-adjusted</b>	only)											
Saxagliptin	18-64	58,728	28,472.44	177.08	0.48	108	3.79	1.84	-1.34	-1.05	0.81 ( 0.66, 0.99)	0.035
Second-Generation Sulfonylureas	18-64	592,534	334,105.07	205.95	0.56	1,714	5.13	2.89				
1:1 Matched Conditional Predefined	d Analysis; Ca	aliper= 0.0	1									
Saxagliptin	18-64	56,524	11,933.51	77.11	0.21	50	4.19	0.88	-1.17	-0.25	0.78 ( 0.54, 1.13)	0.191
Second-Generation Sulfonylureas	18-64	56,524	11,933.51	77.11	0.21	64	5.36	1.13				
1:1 Matched Unconditional Predefin	ned Analysis;	Caliper=	0.01									
Saxagliptin	18-64	56,524	27,410.68	177.12	0.48	108	3.94	1.91	-1.06	-0.74	0.81 ( 0.63, 1.04)	0.106
Second-Generation Sulfonylureas	18-64	56,524	30,001.16	193.86	0.53	150	5.00	2.65				0.100
<b>Unmatched Analysis (Site-adjusted</b>	only)											
Saxagliptin	65+	60,873	35,837.11	215.03	0.59	307	8.57	5.04	-2.59	-3.19	0.74 ( 0.66, 0.83)	<0.001
Second-Generation Sulfonylureas	65+	789,693	582,623.90	269.48	0.74	6,501	11.16	8.23				
1:1 Matched Conditional Predefined	d Analysis; Ca	aliper= 0.0	1									
Saxagliptin	65+	60,599	17,488.49	105.41	0.29	160	9.15	2.64	-2.74	-0.79	0.77 ( 0.63, 0.95)	0.013
Second-Generation Sulfonylureas	65+	60,599	17,488.49	105.41	0.29	208	11.89	3.43				
1:1 Matched Unconditional Predefin	ned Analysis;	Caliper=	0.01									
Saxagliptin	65+	60,599	35,684.34	215.08	0.59	304	8.52	5.02	-2.12	-3.45	0.78 ( 0.68, 0.90)	<0.001
Second-Generation Sulfonylureas	65+	60,599	48,197.47	290.50	0.80	513	10.64	8.47				-0.001

cder\_mpl2r\_wp011 Page 68 of 259



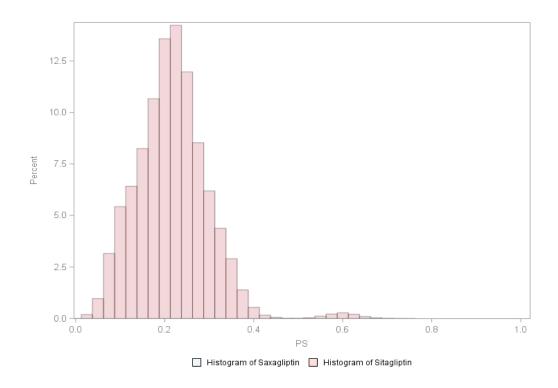
Figure 1a. Propensity Score Distributions for New Users of Saxagliptin and Sitagliptin with Acute Myocardial Infarction in the Sentinel Distributed Database (SDD) between August 1, 2009 and September 30 2015 (Updated), Unmatched, Aggregated



cder\_mpl2r\_wp011 Page 69 of 259



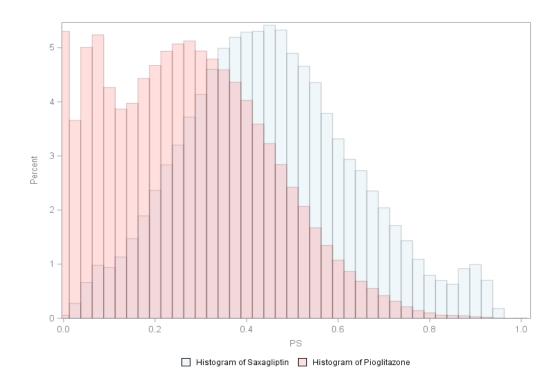
Figure 1b. Propensity Score Distributions for New Users of Saxagliptin and Sitagliptin with Acute Myocardial Infarction in the Sentinel Distributed Database (SDD) between August 1, 2009 and September 30 2015 (Updated), Matched, Aggregated



cder\_mpl2r\_wp011 Page 70 of 259



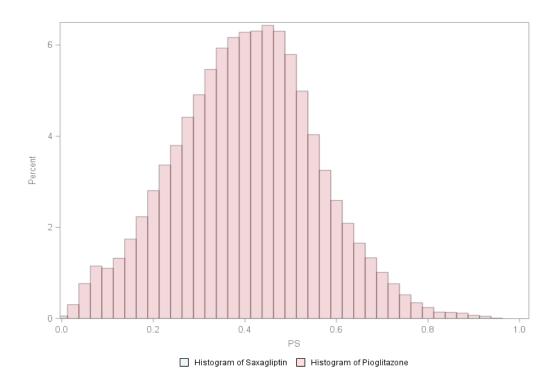
Figure 2a. Propensity Score Distributions for New Users of Saxagliptin and Pioglitazone with Acute Myocardial Infarction in the Sentinel Distributed Database (SDD) between August 1, 2009 and September 30 2015 (Updated), Unmatched, Aggregated



cder\_mpl2r\_wp011 Page 71 of 259



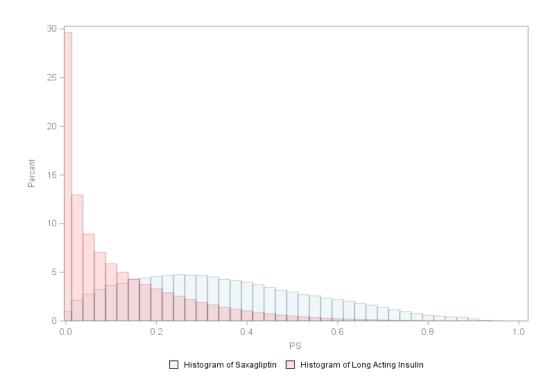
Figure 2b. Propensity Score Distributions for New Users of Saxagliptin and Pioglitazone with Acute Myocardial Infarction in the Sentinel Distributed Database (SDD) between August 1, 2009 and September 30 2015 (Updated), Matched, Aggregated



cder\_mpl2r\_wp011 Page 72 of 259



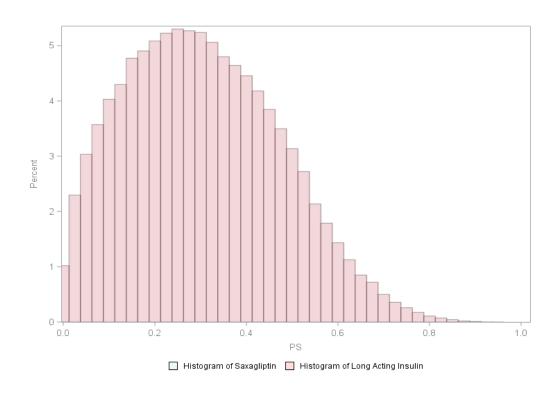
Figure 3a. Propensity Score Distributions for New Users of Saxagliptin and Long-Acting Insulins with Acute Myocardial Infarction in the Sentinel Distributed Database (SDD) between August 1, 2009 and September 30 2015 (Updated), Unmatched, Aggregated



cder\_mpl2r\_wp011 Page 73 of 259



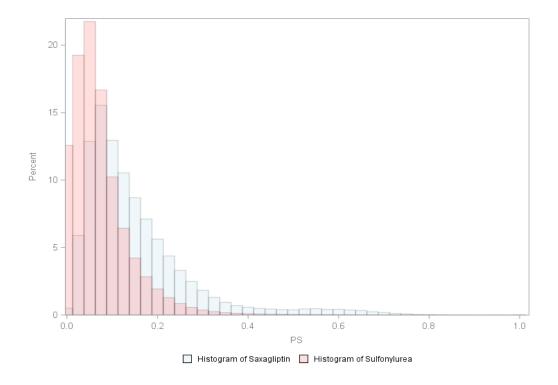
Figure 3b. Propensity Score Distributions for New Users of Saxagliptin and Long-Acting Insulins with Acute Myocardial Infarction in the Sentinel Distributed Database (SDD) between August 1, 2009 and September 30 2015 (Updated), Matched, Aggregated



cder\_mpl2r\_wp011 Page 74 of 259



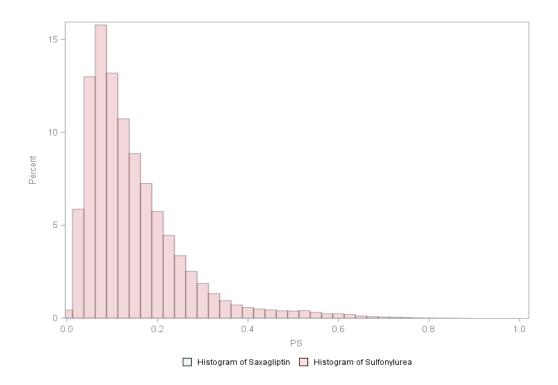
Figure 4a. Propensity Score Distributions for New Users of Saxagliptin and Second-Generation Sulfonylureas with Acute Myocardial Infarction in the Sentinel Distributed Database (SDD) between August 1, 2009 and September 30 2015 (Updated), Unmatched, Aggregated



cder\_mpl2r\_wp011 Page 75 of 259



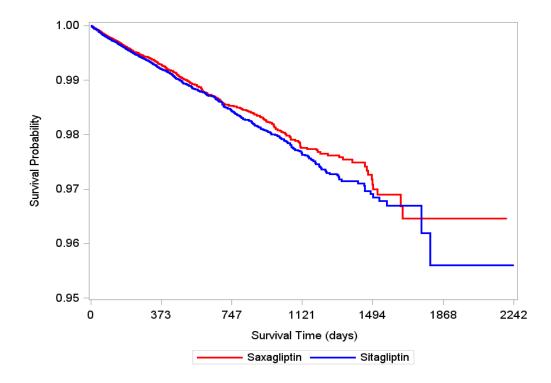
Figure 4b. Propensity Score Distributions for New Users of Saxagliptin and Second-Generation Sulfonylureas with Acute Myocardial Infarction in the Sentinel Distributed Database (SDD) between August 1, 2009 and September 30 2015 (Updated), Matched, Aggregated



cder\_mpl2r\_wp011 Page 76 of 259



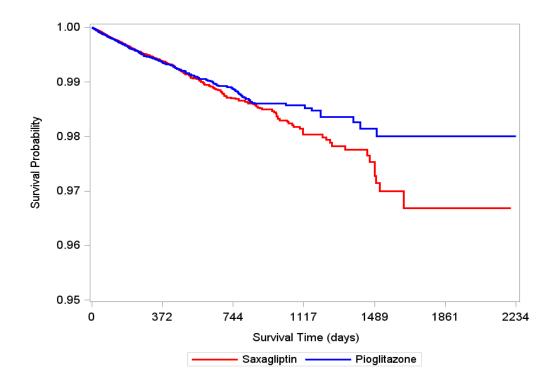
Figure 5. Kaplan Meier Survival Curves for Acute Myocardial Infarction Among New Users of Saxagliptin vs New Users of Sitagliptin in the Sentinel Distributed Database (SDD) between August 1, 2009 and September 30 2015, (Updated) Unconditional Matched Cohort



cder\_mpl2r\_wp011 Page 77 of 259



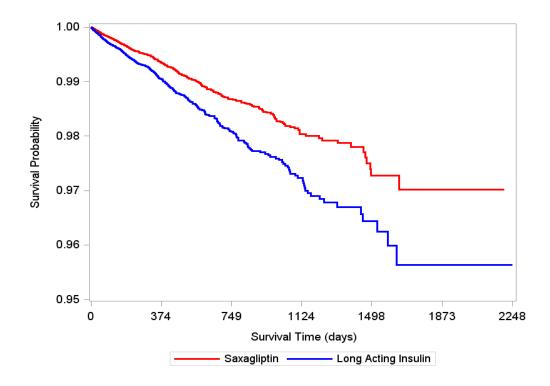
Figure 6. Kaplan Meier Survival Curves for Acute Myocardial Infarction Among New Users of Saxagliptin vs New Users of Pioglitazone in the Sentinel Distributed Database (SDD) between August 1, 2009 and September 30 2015, (Updated) Unconditional Matched Cohort



cder\_mpl2r\_wp011 Page 78 of 259



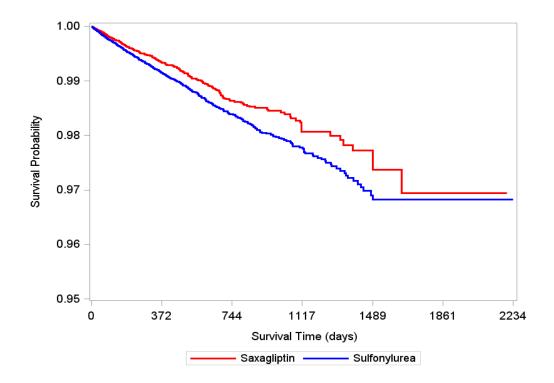
Figure 7. Kaplan Meier Survival Curves for Acute Myocardial Infarction Among New Users of Saxagliptin vs New Users of Long-Acting Insulins in the Sentinel Distributed Database (SDD) between August 1, 2009 and September 30 2015, (Updated) Unconditional Matched Cohort



cder\_mpl2r\_wp011 Page 79 of 259



Figure 8. Kaplan Meier Survival Curves for Acute Myocardial Infarction Among New Users of Saxagliptin vs New Users of Second-Generation Sulfonylureas in the Sentinel Distributed Database (SDD) between August 1, 2009 and September 30 2015, (Updated) Unconditional Matched Cohort



cder\_mpl2r\_wp011 Page 80 of 259



Appendix A. Dates of Available Data for Each Data Partner (DP) as of Request End Date (September 30, 2015)

DP ID	DP Start Date <sup>1</sup>	DP End Date <sup>1</sup>
DP01	01/01/2000	09/30/2015
DP02	01/01/2004	09/30/2015
DP03	01/01/2000	09/30/2015
DP04	01/01/2005	09/30/2015
DP05	01/01/2006	09/30/2015
DP06	01/01/2000	09/30/2015
DP07	06/01/2007	09/30/2015
DP08	01/01/2000	09/30/2015
DP09	01/01/2000	09/30/2015
DP10	01/01/2000	09/30/2015
DP11	01/01/2010	09/30/2015
DP12	01/01/2012	09/30/2015
DP13	01/01/2008	09/30/2015
DP14	01/01/2000	09/30/2015
DP15	01/01/2008	09/30/2015
DP16	01/01/2000	09/30/2015

<sup>&</sup>lt;sup>1</sup>The start and end dates are based on the minimum and maximum dates within each DP. The month with the maximum date must have at least 80% of the number of records in the previous month.

cder\_mpl2r\_wp011 Page 81 of 259



# Appendix B. List of Generic and Brand Names of Medical Products Used to Define Exposure and Incidence Criteria in this Report

Generic Name	Brand Name
Sa	xagliptin
dapagliflozin propanediol/saxagliptin hcl	Qtern
saxagliptin hcl	Onglyza
saxagliptin hcl/metformin hcl	Kombiglyze XR
Si	tagliptin
ertugliflozin pidolate/sitagliptin phosphate	Steglujan
sitagliptin phosphate	Januvia
sitagliptin phosphate/metformin hcl	Janumet
sitagliptin phosphate/metformin hcl	Janumet XR
sitagliptin phosphate/simvastatin	Juvisync
Long-A	cting Insulins
insulin aspart protamine human/insulin aspart	Novolog Mix 70-30flexpen U-100
insulin aspart protamine human/insulin aspart	Novolog Mix 70-30 U-100 Insuln
insulin degludec	Tresiba Flextouch U-200
insulin degludec	Tresiba Flextouch U-100
insulin degludec/liraglutide	Xultophy 100/3.6
insulin detemir	Levemir Flextouch U-100 Insuln
insulin detemir	Levemir Flexpen
insulin detemir	Levemir U-100 Insulin
insulin glargine, human recombinant analog	Lantus U-100 Insulin
insulin glargine, human recombinant analog	Basaglar Kwikpen U-100 Insulin
insulin glargine, human recombinant analog	Toujeo Solostar U-300 Insulin
insulin glargine, human recombinant analog	Lantus Solostar U-100 Insulin
insulin glargine, human recombinant analog/lixisenatide	Soliqua 100/33
insulin lispro protamine and insulin lispro	Humalog Mix 50-50 Insuln U-100
insulin lispro protamine and insulin lispro	Humalog Mix 75-25(U-100)Insuln
insulin lispro protamine and insulin lispro	Humalog Mix 75-25 Kwikpen
insulin lispro protamine and insulin lispro	Humalog Mix 50-50 Kwikpen
insulin nph human isophane	Novolin N Penfill
insulin nph human isophane	Humulin N Pen
insulin nph human isophane	Humulin N NPH Insulin Kwikpen
insulin nph human isophane	Novolin N Innolet
insulin nph human isophane	Humulin N Nph U-100 Insulin
insulin nph human isophane	Novolin N Nph U-100 Insulin
insulin nph human isophane/insulin regular, human	Novolin 70/30 Penfill
insulin nph human isophane/insulin regular, human	Humulin 70/30 Insulin Pen
insulin nph human isophane/insulin regular, human	Humulin 70/30 U-100 Kwikpen
insulin nph human isophane/insulin regular, human	Novolin 70/30 Innolet Insulin
insulin nph human isophane/insulin regular, human	Humulin 70/30 U-100 Insulin
insulin nph human isophane/insulin regular, human	Humulin 50/50
insulin nph human isophane/insulin regular, human	Novolin 70/30 U-100 Insulin

cder\_mpl2r\_wp011 Page 82 of 259



# Appendix B. List of Generic and Brand Names of Medical Products Used to Define Exposure and Incidence Criteria in this Report

Generic Name	Brand Name		
Pioglitazone			
alogliptin benzoate/pioglitazone hcl	Alogliptin-Pioglitazone		
alogliptin benzoate/pioglitazone hcl	Oseni		
pioglitazone hcl	Pioglitazone		
pioglitazone hcl	Actos		
pioglitazone hcl/glimepiride	Pioglitazone-Glimepiride		
pioglitazone hcl/glimepiride	Duetact		
pioglitazone hcl/metformin hcl	Pioglitazone-Metformin		
pioglitazone hcl/metformin hcl	Actoplus MET		
pioglitazone hcl/metformin hcl	Actoplus Met Xr		
Secon	nd-Generation Sulfonylureas		
glimepiride	Amaryl		
glimepiride	Glimepiride		
glipizide	Glucotrol		
glipizide	Glipizide		
glipizide	Glucotrol XL		
glipizide/metformin hcl	Metaglip		
glipizide/metformin hcl	Glipizide-Metformin		
glyburide	Micronase		
glyburide	Diabeta		
glyburide	Glyburide		
glyburide,micronized	Glynase		
glyburide,micronized	Glyburide Micronized		
glyburide/metformin hcl	Glucovance		
glyburide/metformin hcl	Glyburide-Metformin		
pioglitazone hcl/glimepiride	Pioglitazone-Glimepiride		
pioglitazone hcl/glimepiride	Duetact		
rosiglitazone maleate/glimepiride	Avandaryl		

cder\_mpl2r\_wp011 Page 83 of 259



Code	Description	Code Type	Code Category
	Diabetes		
250	Diabetes mellitus	ICD-9-CM	Diagnosis
250.0	Diabetes mellitus without mention of complication	ICD-9-CM	Diagnosis
250.00	Diabetes mellitus without mention of complication, type II or unspecified type, not stated as uncontrolled	ICD-9-CM	Diagnosis
250.01	Diabetes mellitus without mention of complication, type I [juvenile type], not stated as uncontrolled	ICD-9-CM	Diagnosis
250.02	Diabetes mellitus without mention of complication, type II or unspecified type, uncontrolled	ICD-9-CM	Diagnosis
250.03	Diabetes mellitus without mention of complication, type I [juvenile type], uncontrolled	ICD-9-CM	Diagnosis
250.1	Diabetes with ketoacidosis	ICD-9-CM	Diagnosis
250.10	Diabetes with ketoacidosis, type II or unspecified type, not stated as uncontrolled	ICD-9-CM	Diagnosis
250.11	Diabetes with ketoacidosis, type I [juvenile type], not stated as uncontrolled	ICD-9-CM	Diagnosis
250.12	Diabetes with ketoacidosis, type II or unspecified type, uncontrolled	ICD-9-CM	Diagnosis
250.13	Diabetes with ketoacidosis, type I [juvenile type], uncontrolled	ICD-9-CM	Diagnosis
250.2	Diabetes with hyperosmolarity	ICD-9-CM	Diagnosis
250.20	Diabetes with hyperosmolarity, type II or unspecified type, not stated as uncontrolled	ICD-9-CM	Diagnosis
250.21	Diabetes with hyperosmolarity, type I [juvenile type], not stated as uncontrolled	ICD-9-CM	Diagnosis
250.22	Diabetes with hyperosmolarity, type II or unspecified type, uncontrolled	ICD-9-CM	Diagnosis
250.23	Diabetes with hyperosmolarity, type I [juvenile type], uncontrolled	ICD-9-CM	Diagnosis
250.3	Diabetes with other coma	ICD-9-CM	Diagnosis
250.30	Diabetes with other coma, type II or unspecified type, not stated as uncontrolled	ICD-9-CM	Diagnosis
250.31	Diabetes with other coma, type I [juvenile type], not stated as uncontrolled	ICD-9-CM	Diagnosis
250.32	Diabetes with other coma, type II or unspecified type, uncontrolled	ICD-9-CM	Diagnosis
250.33	Diabetes with other coma, type I [juvenile type], uncontrolled	ICD-9-CM	Diagnosis
250.4	Diabetes with renal manifestations	ICD-9-CM	Diagnosis
250.40	Diabetes with renal manifestations, type II or unspecified type, not stated as uncontrolled	ICD-9-CM	Diagnosis
250.41	Diabetes with renal manifestations, type I [juvenile type], not stated as uncontrolled	ICD-9-CM	Diagnosis
250.42	Diabetes with renal manifestations, type II or unspecified type, uncontrolled	ICD-9-CM	Diagnosis
250.43	Diabetes with renal manifestations, type I [juvenile type], uncontrolled	ICD-9-CM	Diagnosis
250.5	Diabetes with ophthalmic manifestations	ICD-9-CM	Diagnosis
250.50	Diabetes with ophthalmic manifestations, type II or unspecified type, not stated as uncontrolled	ICD-9-CM	Diagnosis
250.51	Diabetes with ophthalmic manifestations, type I [juvenile type], not stated as uncontrolled	ICD-9-CM	Diagnosis
250.52	Diabetes with ophthalmic manifestations, type II or unspecified type, uncontrolled	ICD-9-CM	Diagnosis

cder\_mpl2r\_wp011 Page 84 of 259



Code	Description	Code Type	Code Category
250.53	Diabetes with ophthalmic manifestations, type I [juvenile type], uncontrolled	ICD-9-CM	Diagnosis
250.6	Diabetes with neurological manifestations	ICD-9-CM	Diagnosis
250.60	_	ICD-9-CM	Diagnosis
230.00	uncontrolled	ICD-3-CIVI	Diagnosis
250.61	Diabetes with neurological manifestations, type I [juvenile type], not stated as uncontrolled	ICD-9-CM	Diagnosis
250.62	Diabetes with neurological manifestations, type II or unspecified type, uncontrolled	ICD-9-CM	Diagnosis
250.63	Diabetes with neurological manifestations, type I [juvenile type], uncontrolled	ICD-9-CM	Diagnosis
250.7	Diabetes with peripheral circulatory disorders	ICD-9-CM	Diagnosis
250.70	Diabetes with peripheral circulatory disorders, type II or unspecified type, not stated as uncontrolled	ICD-9-CM	Diagnosis
250.71	Diabetes with peripheral circulatory disorders, type I [juvenile type], not stated as uncontrolled	ICD-9-CM	Diagnosis
250.72	Diabetes with peripheral circulatory disorders, type II or unspecified type, uncontrolled	ICD-9-CM	Diagnosis
250.73	Diabetes with peripheral circulatory disorders, type I [juvenile type], uncontrolled	ICD-9-CM	Diagnosis
250.8	Diabetes with other specified manifestations	ICD-9-CM	Diagnosis
250.80	Diabetes with other specified manifestations, type II or unspecified type, not stated as uncontrolled	ICD-9-CM	Diagnosis
250.81	Diabetes with other specified manifestations, type I [juvenile type], not stated as uncontrolled	ICD-9-CM	Diagnosis
250.82	Diabetes with other specified manifestations, type II or unspecified type, uncontrolled	ICD-9-CM	Diagnosis
250.83	Diabetes with other specified manifestations, type I [juvenile type], uncontrolled	ICD-9-CM	Diagnosis
250.9	Diabetes with unspecified complication	ICD-9-CM	Diagnosis
250.90	Diabetes with unspecified complication, type II or unspecified type, not stated as uncontrolled	ICD-9-CM	Diagnosis
250.91	Diabetes with unspecified complication, type I [juvenile type], not stated as uncontrolled	ICD-9-CM	Diagnosis
250.92	Diabetes with unspecified complication, type II or unspecified type, uncontrolled	ICD-9-CM	Diagnosis
250.93	Diabetes with unspecified complication, type I [juvenile type], uncontrolled	ICD-9-CM	Diagnosis
	Congestive Heart Failure		
402.01	Malignant hypertensive heart disease with heart failure	ICD-9-CM	Diagnosis
402.11	Benign hypertensive heart disease with heart failure	ICD-9-CM	Diagnosis
402.91	Hypertensive heart disease, unspecified, with heart failure	ICD-9-CM	Diagnosis
404.01	Hypertensive heart and chronic kidney disease, malignant, with heart failure and with chronic kidney disease stage I through stage IV, or unspecified	ICD-9-CM	Diagnosis

cder\_mpl2r\_wp011 Page 85 of 259



Code	Description	Code Type	Code Category
404.03	Hypertensive heart and chronic kidney disease, malignant, with heart failure and	ICD-9-CM	Diagnosis
	with chronic kidney disease stage V or end-stage renal disease		
404.11	Hypertensive heart and chronic kidney disease, benign, with heart failure and with	ICD-9-CM	Diagnosis
	chronic kidney disease stage I through stage IV, or unspecified		
404.13	Hypertensive heart and chronic kidney disease, benign, with heart failure and	ICD-9-CM	Diagnosis
	chronic kidney disease stage V or end-stage renal disease		
404.91	Hypertensive heart and chronic kidney disease, unspecified, with heart failure and	ICD-9-CM	Diagnosis
	with chronic kidney disease stage I through stage IV, or unspecified		
404.93	Hypertensive heart and chronic kidney disease, unspecified, with heart failure and	ICD-9-CM	Diagnosis
	chronic kidney disease stage V or end-stage renal disease		0
428	Heart failure	ICD-9-CM	Diagnosis
428.0	Congestive heart failure, unspecified	ICD-9-CM	Diagnosis
428.1	Left heart failure	ICD-9-CM	Diagnosis
428.2	Systolic heart failure	ICD-9-CM	Diagnosis
428.20	Unspecified systolic heart failure	ICD-9-CM	Diagnosis
428.21	Acute systolic heart failure	ICD-9-CM	Diagnosis
428.22	Chronic systolic heart failure	ICD-9-CM	Diagnosis
428.23	Acute on chronic systolic heart failure	ICD-9-CM	Diagnosis
428.3	Diastolic heart failure	ICD-9-CM	Diagnosis
428.30	Unspecified diastolic heart failure	ICD-9-CM	Diagnosis
428.31	Acute diastolic heart failure	ICD-9-CM	Diagnosis
428.32	Chronic diastolic heart failure	ICD-9-CM	Diagnosis
428.33	Acute on chronic diastolic heart failure	ICD-9-CM	Diagnosis
428.4	Combined systolic and diastolic heart failure	ICD-9-CM	Diagnosis
428.40	Unspecified combined systolic and diastolic heart failure	ICD-9-CM	Diagnosis
428.41	Acute combined systolic and diastolic heart failure	ICD-9-CM	Diagnosis
428.42	Chronic combined systolic and diastolic heart failure	ICD-9-CM	Diagnosis
428.43	Acute on chronic combined systolic and diastolic heart failure	ICD-9-CM	Diagnosis
428.9	Unspecified heart failure	ICD-9-CM	Diagnosis
	End of Pregnancy		
630	Hydatidiform mole	ICD-9-CM	Diagnosis
631	Other abnormal product of conception	ICD-9-CM	Diagnosis
631.0	Inappropriate change in quantitative human chorionic gonadotropin (hCG) in early pregnancy	ICD-9-CM	Diagnosis
631.8	Other abnormal products of conception	ICD-9-CM	Diagnosis
632	Missed abortion	ICD-9-CM	Diagnosis
633	Ectopic pregnancy	ICD-9-CM	Diagnosis
633.0	Abdominal pregnancy	ICD-9-CM	Diagnosis
633.00	Abdominal pregnancy without intrauterine pregnancy	ICD-9-CM	Diagnosis
633.01	Abdominal pregnancy with intrauterine pregnancy	ICD-9-CM	Diagnosis
633.1	Tubal pregnancy	ICD-9-CM	Diagnosis
633.10	Tubal pregnancy without intrauterine pregnancy	ICD-9-CM	Diagnosis
633.11	Tubal pregnancy with intrauterine pregnancy	ICD-9-CM	Diagnosis
			-

cder\_mpl2r\_wp011 Page 86 of 259



Code	Description	Code Type	Code Category
633.2	Ovarian pregnancy	ICD-9-CM	Diagnosis
633.20	Ovarian pregnancy without intrauterine pregnancy	ICD-9-CM	Diagnosis
633.21	Ovarian pregnancy with intrauterine pregnancy	ICD-9-CM	Diagnosis
633.8	Other ectopic pregnancy	ICD-9-CM	Diagnosis
633.80	Other ectopic pregnancy without intrauterine pregnancy	ICD-9-CM	Diagnosis
633.81	Other ectopic pregnancy with intrauterine pregnancy	ICD-9-CM	Diagnosis
633.9	Unspecified ectopic pregnancy	ICD-9-CM	Diagnosis
633.90	Unspecified ectopic pregnancy without intrauterine pregnancy	ICD-9-CM	Diagnosis
633.91	Unspecified ectopic pregnancy with intrauterine pregnancy	ICD-9-CM	Diagnosis
634	Spontaneous abortion	ICD-9-CM	Diagnosis
634.0	Spontaneous abortion complicated by genital tract and pelvic infection	ICD-9-CM	Diagnosis
634.00	Unspecified spontaneous abortion complicated by genital tract and pelvic infection	ICD-9-CM	Diagnosis
634.01	Incomplete spontaneous abortion complicated by genital tract and pelvic infection	ICD-9-CM	Diagnosis
634.02	Complete spontaneous abortion complicated by genital tract and pelvic infection	ICD-9-CM	Diagnosis
634.1	Spontaneous abortion complicated by delayed or excessive hemorrhage	ICD-9-CM	Diagnosis
634.10	Unspecified spontaneous abortion complicated by delayed or excessive hemorrhage	ICD-9-CM	Diagnosis
634.11	Incomplete spontaneous abortion complicated by delayed or excessive hemorrhage	ICD-9-CM	Diagnosis
634.12	Complete spontaneous abortion complicated by delayed or excessive hemorrhage	ICD-9-CM	Diagnosis
634.2	Spontaneous abortion complicated by damage to pelvic organs or tissues	ICD-9-CM	Diagnosis
634.20	Unspecified spontaneous abortion complicated by damage to pelvic organs or	ICD-9-CM	Diagnosis
	tissues		J
634.21	Incomplete spontaneous abortion complicated by damage to pelvic organs or	ICD-9-CM	Diagnosis
	tissues		
634.22	Complete spontaneous abortion complicated by damage to pelvic organs or tissues	ICD-9-CM	Diagnosis
634.3	Spontaneous abortion complicated by renal failure	ICD-9-CM	Diagnosis
634.30	Unspecified spontaneous abortion complicated by renal failure	ICD-9-CM	Diagnosis
634.31	Incomplete spontaneous abortion complicated by renal failure	ICD-9-CM	Diagnosis
634.32	Complete spontaneous abortion complicated by renal failure	ICD-9-CM	Diagnosis
634.4	Spontaneous abortion complicated by metabolic disorder	ICD-9-CM	Diagnosis
634.40	Unspecified spontaneous abortion complicated by metabolic disorder	ICD-9-CM	Diagnosis
634.41	Incomplete spontaneous abortion complicated by metabolic disorder	ICD-9-CM	Diagnosis
634.42	Complete spontaneous abortion complicated by metabolic disorder	ICD-9-CM	Diagnosis
634.5	Spontaneous abortion complicated by shock	ICD-9-CM	Diagnosis
634.50	Unspecified spontaneous abortion complicated by shock	ICD-9-CM	Diagnosis
634.51	Incomplete spontaneous abortion complicated by shock	ICD-9-CM	Diagnosis
634.52	Complete spontaneous abortion complicated by shock	ICD-9-CM	Diagnosis
634.6	Spontaneous abortion complicated by embolism	ICD-9-CM	Diagnosis

cder\_mpl2r\_wp011 Page 87 of 259



Code	Description	Code Type	Code Category
634.60	Unspecified spontaneous abortion complicated by embolism	ICD-9-CM	Diagnosis
634.61	Incomplete spontaneous abortion complicated by embolism	ICD-9-CM	Diagnosis
634.62	Complete spontaneous abortion complicated by embolism	ICD-9-CM	Diagnosis
634.7	Spontaneous abortion with other specified complications	ICD-9-CM	Diagnosis
634.70	Unspecified spontaneous abortion with other specified complications	ICD-9-CM	Diagnosis
634.71	Incomplete spontaneous abortion with other specified complications	ICD-9-CM	Diagnosis
634.72	Complete spontaneous abortion with other specified complications	ICD-9-CM	Diagnosis
634.8	Spontaneous abortion with unspecified complication	ICD-9-CM	Diagnosis
634.80	Unspecified spontaneous abortion with unspecified complication	ICD-9-CM	Diagnosis
634.81	Incomplete spontaneous abortion with unspecified complication	ICD-9-CM	Diagnosis
634.82	Complete spontaneous abortion with unspecified complication	ICD-9-CM	Diagnosis
634.9	Spontaneous abortion without mention of complication	ICD-9-CM	Diagnosis
634.90	Unspecified spontaneous abortion without mention of complication	ICD-9-CM	Diagnosis
634.91	Incomplete spontaneous abortion without mention of complication	ICD-9-CM	Diagnosis
634.92	Complete spontaneous abortion without mention of complication	ICD-9-CM	Diagnosis
635	Legally induced abortion	ICD-9-CM	Diagnosis
635.0	Legally induced abortion complicated by genital tract and pelvic infection	ICD-9-CM	Diagnosis
635.00	Unspecified legally induced abortion complicated by genital tract and pelvic infection	ICD-9-CM	Diagnosis
635.01	Incomplete legally induced abortion complicated by genital tract and pelvic infection	ICD-9-CM	Diagnosis
635.02	Complete legally induced abortion complicated by genital tract and pelvic infection	ICD-9-CM	Diagnosis
635.1	Legally induced abortion complicated by delayed or excessive hemorrhage	ICD-9-CM	Diagnosis
635.10	Unspecified legally induced abortion complicated by delayed or excessive hemorrhage	ICD-9-CM	Diagnosis
635.11	Incomplete legally induced abortion complicated by delayed or excessive hemorrhage	ICD-9-CM	Diagnosis
635.12	Complete legally induced abortion complicated by delayed or excessive hemorrhage	ICD-9-CM	Diagnosis
635.2	Legally induced abortion complicated by damage to pelvic organs or tissues	ICD-9-CM	Diagnosis
635.20	Unspecified legally induced abortion complicated by damage to pelvic organs or tissues	ICD-9-CM	Diagnosis
635.21	Legally induced abortion complicated by damage to pelvic organs or tissues, incomplete	ICD-9-CM	Diagnosis
635.22	Complete legally induced abortion complicated by damage to pelvic organs or tissues	ICD-9-CM	Diagnosis
635.3	Legally induced abortion complicated by renal failure	ICD-9-CM	Diagnosis
635.30	Unspecified legally induced abortion complicated by renal failure	ICD-9-CM	Diagnosis
635.31	Incomplete legally induced abortion complicated by renal failure	ICD-9-CM	Diagnosis
635.32	Complete legally induced abortion complicated by renal failure	ICD-9-CM	Diagnosis
635.4	Legally induced abortion complicated by metabolic disorder	ICD-9-CM	Diagnosis
635.40	Unspecified legally induced abortion complicated by metabolic disorder	ICD-9-CM	Diagnosis
635.41	Incomplete legally induced abortion complicated by metabolic disorder	ICD-9-CM	Diagnosis

cder\_mpl2r\_wp011 Page 88 of 259



Code	Description	Code Type	Code Category
635.42	Complete legally induced abortion complicated by metabolic disorder	ICD-9-CM	Diagnosis
635.5	Legally induced abortion complicated by shock	ICD-9-CM	Diagnosis
635.50	Unspecified legally induced abortion complicated by shock	ICD-9-CM	Diagnosis
635.51	Legally induced abortion, complicated by shock, incomplete	ICD-9-CM	Diagnosis
635.52	Complete legally induced abortion complicated by shock	ICD-9-CM	Diagnosis
635.6	Legally induced abortion complicated by embolism	ICD-9-CM	Diagnosis
635.60	Unspecified legally induced abortion complicated by embolism	ICD-9-CM	Diagnosis
635.61	Incomplete legally induced abortion complicated by embolism	ICD-9-CM	Diagnosis
635.62	Complete legally induced abortion complicated by embolism	ICD-9-CM	Diagnosis
635.7	Legally induced abortion with other specified complications	ICD-9-CM	Diagnosis
635.70	Unspecified legally induced abortion with other specified complications	ICD-9-CM	Diagnosis
635.71	Incomplete legally induced abortion with other specified complications	ICD-9-CM	Diagnosis
635.72	Complete legally induced abortion with other specified complications	ICD-9-CM	Diagnosis
635.8	Legally induced abortion with unspecified complication	ICD-9-CM	Diagnosis
635.80	Unspecified legally induced abortion with unspecified complication	ICD-9-CM	Diagnosis
635.81	Incomplete legally induced abortion with unspecified complication	ICD-9-CM	Diagnosis
635.82	Complete legally induced abortion with unspecified complication	ICD-9-CM	Diagnosis
635.9	Legally induced abortion without mention of complication	ICD-9-CM	Diagnosis
635.90	Unspecified legally induced abortion without mention of complication	ICD-9-CM	Diagnosis
635.91	Incomplete legally induced abortion without mention of complication	ICD-9-CM	Diagnosis
635.92	Complete legally induced abortion without mention of complication	ICD-9-CM	Diagnosis
636	Illegally induced abortion	ICD-9-CM	Diagnosis
636.0	Illegally induced abortion complicated by genital tract and pelvic infection	ICD-9-CM	Diagnosis
636.00	Unspecified illegally induced abortion complicated by genital tract and pelvic infection	ICD-9-CM	Diagnosis
636.01	Incomplete illegally induced abortion complicated by genital tract and pelvic infection	ICD-9-CM	Diagnosis
636.02	Complete illegally induced abortion complicated by genital tract and pelvic infection	ICD-9-CM	Diagnosis
636.1	Illegally induced abortion complicated by delayed or excessive hemorrhage	ICD-9-CM	Diagnosis
636.10	Unspecified illegally induced abortion complicated by delayed or excessive hemorrhage	ICD-9-CM	Diagnosis
636.11	Incomplete illegally induced abortion complicated by delayed or excessive hemorrhage	ICD-9-CM	Diagnosis
636.12	Complete illegally induced abortion complicated by delayed or excessive hemorrhage	ICD-9-CM	Diagnosis
636.2	Illegally induced abortion complicated by damage to pelvic organs or tissue	ICD-9-CM	Diagnosis
636.20	Unspecified illegally induced abortion complicated by damage to pelvic organs or tissues	ICD-9-CM	Diagnosis
636.21	Incomplete illegally induced abortion complicated by damage to pelvic organs or tissues	ICD-9-CM	Diagnosis
636.22	Complete illegally induced abortion complicated by damage to pelvic organs or tissues	ICD-9-CM	Diagnosis
636.3	Illegally induced abortion complicated by renal failure	ICD-9-CM	Diagnosis

cder\_mpl2r\_wp011 Page 89 of 259



Code	Description	Code Type	Code Category
636.30	Unspecified illegally induced abortion complicated by renal failure	ICD-9-CM	Diagnosis
636.31	Incomplete illegally induced abortion complicated by renal failure	ICD-9-CM	Diagnosis
636.32	Complete illegally induced abortion complicated by renal failure	ICD-9-CM	Diagnosis
636.4	Illegally induced abortion complicated by metabolic disorder	ICD-9-CM	Diagnosis
636.40	Unspecified illegally induced abortion complicated by metabolic disorder	ICD-9-CM	Diagnosis
636.41	Incomplete illegally induced abortion complicated by metabolic disorder	ICD-9-CM	Diagnosis
636.42	Complete illegally induced abortion complicated by metabolic disorder	ICD-9-CM	Diagnosis
636.5	Illegally induced abortion complicated by shock	ICD-9-CM	Diagnosis
636.50	Unspecified illegally induced abortion complicated by shock	ICD-9-CM	Diagnosis
636.51	Incomplete illegally induced abortion complicated by shock	ICD-9-CM	Diagnosis
636.52	Complete illegally induced abortion complicated by shock	ICD-9-CM	Diagnosis
636.6	Illegally induced abortion complicated by embolism	ICD-9-CM	Diagnosis
636.60	Unspecified illegally induced abortion complicated by embolism	ICD-9-CM	Diagnosis
636.61	Incomplete illegally induced abortion complicated by embolism	ICD-9-CM	Diagnosis
636.62	Complete illegally induced abortion complicated by embolism	ICD-9-CM	Diagnosis
636.7	Illegally induced abortion with other specified complications	ICD-9-CM	Diagnosis
636.70	Unspecified illegally induced abortion with other specified complications	ICD-9-CM	Diagnosis
636.71	Incomplete illegally induced abortion with other specified complications	ICD-9-CM	Diagnosis
636.72	Complete illegally induced abortion with other specified complications	ICD-9-CM	Diagnosis
636.8	Illegally induced abortion with unspecified complication	ICD-9-CM	Diagnosis
636.80	Unspecified illegally induced abortion with unspecified complication	ICD-9-CM	Diagnosis
636.81	Incomplete illegally induced abortion with unspecified complication	ICD-9-CM	Diagnosis
636.82	Complete illegally induced abortion with unspecified complication	ICD-9-CM	Diagnosis
636.9	Illegally induced abortion without mention of complication	ICD-9-CM	Diagnosis
636.90	Unspecified illegally induced abortion without mention of complication	ICD-9-CM	Diagnosis
636.91	Incomplete illegally induced abortion without mention of complication	ICD-9-CM	Diagnosis
636.92	Complete illegally induced abortion without mention of complication	ICD-9-CM	Diagnosis
637	Abortion, unspecified as to legality	ICD-9-CM	Diagnosis
637.0	Abortion, unspecified as to legality, complicated by genital tract and pelvic infection	ICD-9-CM	Diagnosis
637.00	Abortion, unspecified as to completion or legality, complicated by genital tract and	ICD-9-CM	Diagnosis
	pelvic infection		
637.01	Abortion, unspecified as to legality, incomplete, complicated by genital tract and pelvic infection	ICD-9-CM	Diagnosis
637.02	Abortion, unspecified as to legality, complete, complicated by genital tract and pelvic infection	ICD-9-CM	Diagnosis
637.1	Abortion, unspecified as to legality, complicated by delayed or excessive hemorrhage	ICD-9-CM	Diagnosis
637.10	Abortion, unspecified as to completion or legality, complicated by delayed or excessive hemorrhage	ICD-9-CM	Diagnosis
637.11	Abortion, unspecified as to legality, incomplete, complicated by delayed or excessive hemorrhage	ICD-9-CM	Diagnosis
637.12	Abortion, unspecified as to legality, complete, complicated by delayed or excessive hemorrhage	ICD-9-CM	Diagnosis

cder\_mpl2r\_wp011 Page 90 of 259



Code	Description	Code Type	Code Category
637.2	Abortion, unspecified as to legality, complicated by damage to pelvic organs or	ICD-9-CM	Diagnosis
	tissues		
637.20	Abortion, unspecified as to completion or legality, complicated by damage to pelvic organs or tissues	ICD-9-CM	Diagnosis
637.21	Abortion, unspecified as to legality, incomplete, complicated by damage to pelvic organs or tissues	ICD-9-CM	Diagnosis
637.22	Abortion, unspecified as to legality, complete, complicated by damage to pelvic organs or tissues	ICD-9-CM	Diagnosis
637.3	Abortion, unspecified as to legality, complicated by renal failure	ICD-9-CM	Diagnosis
637.30	Abortion, unspecified as to completion or legality, complicated by renal failure	ICD-9-CM	Diagnosis
637.31	Abortion, unspecified as to legality, incomplete, complicated by renal failure	ICD-9-CM	Diagnosis
637.32	Abortion, unspecified as to legality, complete, complicated by renal failure	ICD-9-CM	Diagnosis
637.4	Abortion, unspecified as to legality, complicated by metabolic disorder	ICD-9-CM	Diagnosis
637.40	Abortion, unspecified as to completion or legality, complicated by metabolic disorder	ICD-9-CM	Diagnosis
637.41	Abortion, unspecified as to legality, incomplete, complicated by metabolic disorder	ICD-9-CM	Diagnosis
637.42	Abortion, unspecified as to legality, complete, complicated by metabolic disorder	ICD-9-CM	Diagnosis
637.5	Abortion, unspecified as to legality, complicated by shock	ICD-9-CM	Diagnosis
637.50	Abortion, unspecified as to completion or legality, complicated by shock	ICD-9-CM	Diagnosis
637.51	Abortion, unspecified as to legality, incomplete, complicated by shock	ICD-9-CM	Diagnosis
637.52	Abortion, unspecified as to legality, complete, complicated by shock	ICD-9-CM	Diagnosis
637.6	Abortion, unspecified as to legality, complicated by embolism	ICD-9-CM	Diagnosis
637.60	Abortion, unspecified as to completion or legality, complicated by embolism	ICD-9-CM	Diagnosis
637.61	Abortion, unspecified as to legality, incomplete, complicated by embolism	ICD-9-CM	Diagnosis
637.62	Abortion, unspecified as to legality, complete, complicated by embolism	ICD-9-CM	Diagnosis
637.7	Abortion, unspecified as to legality, with other specified complications	ICD-9-CM	Diagnosis
637.70	Abortion, unspecified as to completion or legality, with other specified complications	ICD-9-CM	Diagnosis
637.71	Abortion, unspecified as to legality, incomplete, with other specified complications	ICD-9-CM	Diagnosis
637.72	Abortion, unspecified as to legality, complete, with other specified complications	ICD-9-CM	Diagnosis
637.8	Abortion, unspecified as to legality, with unspecified complication	ICD-9-CM	Diagnosis
637.80	Abortion, unspecified as to completion or legality, with unspecified complication	ICD-9-CM	Diagnosis
637.81	Abortion, unspecified as to legality, incomplete, with unspecified complication	ICD-9-CM	Diagnosis
637.82	Abortion, unspecified as to legality, complete, with unspecified complication	ICD-9-CM	Diagnosis
637.9	Abortion, unspecified as to legality, without mention of complication	ICD-9-CM	Diagnosis
637.90	Unspecified type of abortion, unspecified as to completion or legality, without mention of complication	ICD-9-CM	Diagnosis

cder\_mpl2r\_wp011 Page 91 of 259



Code	Description	Code Type	Code Category
637.91	Abortion, unspecified as to legality, incomplete, without mention of complication	ICD-9-CM	Diagnosis
637.92	Abortion, unspecified as to legality, complete, without mention of complication	ICD-9-CM	Diagnosis
628	Failed attempted abortion	ICD O CM	Diagnosis
638 638.0	Failed attempted abortion  Failed attempted abortion complicated by genital tract and pelvic infection	ICD-9-CM ICD-9-CM	Diagnosis Diagnosis
638.1	Failed attempted abortion complicated by delayed or excessive hemorrhage	ICD-9-CM	Diagnosis
638.2	Failed attempted abortion complicated by denayed or excessive hemorrhage  Failed attempted abortion complicated by damage to pelvic organs or tissues	ICD-9-CM	Diagnosis
030.2	railed attempted abortion complicated by damage to pervic organs or tissues	ICD-3-CIVI	Diagnosis
638.3	Failed attempted abortion complicated by renal failure	ICD-9-CM	Diagnosis
638.4	Failed attempted abortion complicated by metabolic disorder	ICD-9-CM	Diagnosis
638.5	Failed attempted abortion complicated by shock	ICD-9-CM	Diagnosis
638.6	Failed attempted abortion complicated by embolism	ICD-9-CM	Diagnosis
638.7	Failed attempted abortion with other specified complication	ICD-9-CM	Diagnosis
638.8	Failed attempted abortion with unspecified complication	ICD-9-CM	Diagnosis
638.9	Failed attempted abortion without mention of complication	ICD-9-CM	Diagnosis
639	Complications following abortion or ectopic and molar pregnancies	ICD-9-CM	Diagnosis
639.0	Genital tract and pelvic infection following abortion or ectopic and molar	ICD-9-CM	Diagnosis
639.1	pregnancies  Delayed or excessive hemorrhage following abortion or ectopic and molar	ICD-9-CM	Diagnosis
639.2	pregnancies  Damage to pelvic organs and tissues following abortion or ectopic and molar pregnancies	ICD-9-CM	Diagnosis
639.3	Complications following abortion and ectopic and molar pregnancies, kidney failure	ICD-9-CM	Diagnosis
639.4	Metabolic disorders following abortion or ectopic and molar pregnancies	ICD-9-CM	Diagnosis
639.5	Shock following abortion or ectopic and molar pregnancies	ICD-9-CM	Diagnosis
639.6	Embolism following abortion or ectopic and molar pregnancies	ICD-9-CM	Diagnosis
639.8	Other specified complication following abortion or ectopic and molar pregnancies	ICD-9-CM	Diagnosis
639.9	Unspecified complication following abortion or ectopic and molar pregnancies	ICD-9-CM	Diagnosis
640	Hemorrhage in early pregnancy	ICD-9-CM	Diagnosis
640.0	Threatened abortion	ICD-9-CM	Diagnosis
640.00	Threatened abortion, unspecified as to episode of care	ICD-9-CM	Diagnosis
640.01	Threatened abortion, delivered	ICD-9-CM	Diagnosis
640.03	Threatened abortion, antepartum	ICD-9-CM	Diagnosis
640.8	Other specified hemorrhage in early pregnancy	ICD-9-CM	Diagnosis
640.80	Other specified hemorrhage in early pregnancy, unspecified as to episode of care	ICD-9-CM	Diagnosis
640.81	Other specified hemorrhage in early pregnancy, delivered	ICD-9-CM	Diagnosis
640.83	Other specified hemorrhage in early pregnancy, antepartum	ICD-9-CM	Diagnosis
640.9	Unspecified hemorrhage in early pregnancy	ICD-9-CM	Diagnosis

cder\_mpl2r\_wp011 Page 92 of 259



Code	Description	Code Type	Code Category
640.90	Unspecified hemorrhage in early pregnancy, unspecified as to episode of care	ICD-9-CM	Diagnosis
640.91	Unspecified hemorrhage in early pregnancy, delivered	ICD-9-CM	Diagnosis
640.93	Unspecified hemorrhage in early pregnancy, antepartum	ICD-9-CM	Diagnosis
641	Antepartum hemorrhage, abruptio placentae, and placenta previa	ICD-9-CM	Diagnosis
641.0	Placenta previa without hemorrhage	ICD-9-CM	Diagnosis
641.00	Placenta previa without hemorrhage, unspecified as to episode of care	ICD-9-CM	Diagnosis
641.01	Placenta previa without hemorrhage, with delivery	ICD-9-CM	Diagnosis
641.03	Placenta previa without hemorrhage, antepartum	ICD-9-CM	Diagnosis
641.1	Hemorrhage from placenta previa	ICD-9-CM	Diagnosis
641.10	Hemorrhage from placenta previa, unspecified as to episode of care	ICD-9-CM	Diagnosis
641.11	Hemorrhage from placenta previa, with delivery	ICD-9-CM	Diagnosis
641.13	Hemorrhage from placenta previa, antepartum	ICD-9-CM	Diagnosis
641.2	Premature separation of placenta	ICD-9-CM	Diagnosis
641.20	Premature separation of placenta, unspecified as to episode of care	ICD-9-CM	Diagnosis
641.21	Premature separation of placenta, with delivery	ICD-9-CM	Diagnosis
641.23	Premature separation of placenta, antepartum	ICD-9-CM	Diagnosis
641.3	Antepartum hemorrhage associated with coagulation defects	ICD-9-CM	Diagnosis
641.30	Antepartum hemorrhage associated with coagulation defects, unspecified as to episode of care	ICD-9-CM	Diagnosis
641.31	Antepartum hemorrhage associated with coagulation defects, with delivery	ICD-9-CM	Diagnosis
641.33	Antepartum hemorrhage associated with coagulation defect, antepartum	ICD-9-CM	Diagnosis
641.8	Other antepartum hemorrhage	ICD-9-CM	Diagnosis
641.80	Other antepartum hemorrhage, unspecified as to episode of care	ICD-9-CM	Diagnosis
641.81	Other antepartum hemorrhage, with delivery	ICD-9-CM	Diagnosis
641.83	Other antepartum hemorrhage, antepartum	ICD-9-CM	Diagnosis
641.9	Unspecified antepartum hemorrhage	ICD-9-CM	Diagnosis
641.90	Unspecified antepartum hemorrhage, unspecified as to episode of care	ICD-9-CM	Diagnosis
641.91	Unspecified antepartum hemorrhage, with delivery	ICD-9-CM	Diagnosis
641.93	Unspecified antepartum hemorrhage, antepartum	ICD-9-CM	Diagnosis
642	Hypertension complicating pregnancy, childbirth, and the puerperium	ICD-9-CM	Diagnosis
642.0	Benign essential hypertension complicating pregnancy, childbirth, and the puerperium	ICD-9-CM	Diagnosis
642.00	Benign essential hypertension complicating pregnancy, childbirth, and the puerperium, unspecified as to episode of care	ICD-9-CM	Diagnosis
642.01	Benign essential hypertension with delivery	ICD-9-CM	Diagnosis
642.02	Benign essential hypertension, with delivery, with current postpartum complication		Diagnosis
			_
642.03	Benign essential hypertension antepartum	ICD-9-CM	Diagnosis
642.04	Benign essential hypertension, complicating pregnancy, childbirth, and the puerperium, postpartum condition or complication	ICD-9-CM	Diagnosis
642.1	Hypertension secondary to renal disease, complicating pregnancy, childbirth, and the puerperium	ICD-9-CM	Diagnosis

cder\_mpl2r\_wp011 Page 93 of 259



Code	Description	Code Type	Code Category
642.10	Hypertension secondary to renal disease, complicating pregnancy, childbirth, and	ICD-9-CM	Diagnosis
	the puerperium, unspecified as to episode of care		
642.11	Hypertension secondary to renal disease, with delivery	ICD-9-CM	Diagnosis
642.12	Hypertension secondary to renal disease, with delivery, with current postpartum	ICD-9-CM	Diagnosis
	complication		
642.13	Hypertension secondary to renal disease, antepartum	ICD-9-CM	Diagnosis
642.14	Hypertension secondary to renal disease, complicating pregnancy, childbirth, and	ICD-9-CM	Diagnosis
	the puerperium, postpartum condition or complication		
642.2	Other pre-existing hypertension complicating pregnancy, childbirth, and the puerperium	ICD-9-CM	Diagnosis
642.20	Other pre-existing hypertension complicating pregnancy, childbirth, and the	ICD-9-CM	Diagnosis
	puerperium, unspecified as to episode of care		_
642.21	Other pre-existing hypertension, with delivery	ICD-9-CM	Diagnosis
642.22	Other pre-existing hypertension, with delivery, with current postpartum	ICD-9-CM	Diagnosis
	complication		
642.23	Other pre-existing hypertension, antepartum	ICD-9-CM	Diagnosis
642.24	Other pre-existing hypertension complicating pregnancy, childbirth, and the	ICD-9-CM	Diagnosis
	puerperium, postpartum condition or complication		
642.3	Transient hypertension of pregnancy	ICD-9-CM	Diagnosis
642.30	Transient hypertension of pregnancy, unspecified as to episode of care	ICD-9-CM	Diagnosis
642.31	Transient hypertension of pregnancy, with delivery	ICD-9-CM	Diagnosis
642.32	Transient hypertension of pregnancy, with delivery, with current postpartum	ICD-9-CM	Diagnosis
	complication		
642.33	Transient hypertension of pregnancy, antepartum	ICD-9-CM	Diagnosis
642.34	Transient hypertension of pregnancy, postpartum condition or complication	ICD-9-CM	Diagnosis
642.4	Mild or unspecified pre-eclampsia	ICD-9-CM	Diagnosis
642.40	Mild or unspecified pre-eclampsia, unspecified as to episode of care	ICD-9-CM	Diagnosis
642.41	Mild or unspecified pre-eclampsia, with delivery	ICD-9-CM	Diagnosis
642.42	Mild or unspecified pre-eclampsia, with delivery, with current postpartum complication	ICD-9-CM	Diagnosis
642.43	Mild or unspecified pre-eclampsia, antepartum	ICD-9-CM	Diagnosis
642.44	Mild or unspecified pre-eclampsia, postpartum condition or complication	ICD-9-CM	Diagnosis
642.5	Severe pre-eclampsia	ICD-9-CM	Diagnosis
642.50	Severe pre-eclampsia, unspecified as to episode of care	ICD-9-CM	Diagnosis
642.51	Severe pre-eclampsia, with delivery	ICD-9-CM	Diagnosis
642.52	Severe pre-eclampsia, with delivery, with current postpartum complication	ICD-9-CM	Diagnosis
642.53	Severe pre-eclampsia, antepartum	ICD-9-CM	Diagnosis
642.54	Severe pre-eclampsia, postpartum condition or complication	ICD-9-CM	Diagnosis
642.6	Eclampsia complicating pregnancy, childbirth or the puerperium	ICD-9-CM	Diagnosis
642.60	Eclampsia complicating pregnancy, childbirth or the puerperium, unspecified as to episode of care	ICD-9-CM	Diagnosis
642.61	Eclampsia, with delivery	ICD-9-CM	Diagnosis
642.62	Eclampsia, with delivery, with current postpartum complication	ICD-9-CM	Diagnosis
642.63	Eclampsia, antepartum	ICD-9-CM	Diagnosis

cder\_mpl2r\_wp011 Page 94 of 259



Code	Description	Code Type	Code Category
642.64	Eclampsia, postpartum condition or complication	ICD-9-CM	Diagnosis
642.7	Pre-eclampsia or eclampsia superimposed on pre-existing hypertension	ICD-9-CM	Diagnosis
642.70	Pre-eclampsia or eclampsia superimposed on pre-existing hypertension,	ICD-9-CM	Diagnosis
	complicating pregnancy, childbirth, or the puerperium, unspecified as to episode of care		
642.71	Pre-eclampsia or eclampsia superimposed on pre-existing hypertension, with delivery	ICD-9-CM	Diagnosis
642.72	Pre-eclampsia or eclampsia superimposed on pre-existing hypertension, with delivery, with current postpartum complication	ICD-9-CM	Diagnosis
642.73	Pre-eclampsia or eclampsia superimposed on pre-existing hypertension, antepartum	ICD-9-CM	Diagnosis
642.74	Pre-eclampsia or eclampsia superimposed on pre-existing hypertension, postpartum condition or complication	ICD-9-CM	Diagnosis
642.9	Unspecified hypertension complicating pregnancy, childbirth, or the puerperium	ICD-9-CM	Diagnosis
642.90	Unspecified hypertension complicating pregnancy, childbirth, or the puerperium, unspecified as to episode of care	ICD-9-CM	Diagnosis
642.91	Unspecified hypertension, with delivery	ICD-9-CM	Diagnosis
642.92	Unspecified hypertension, with delivery, with current postpartum complication	ICD-9-CM	Diagnosis
642.93	Unspecified hypertension antepartum	ICD-9-CM	Diagnosis
642.94	Unspecified hypertension complicating pregnancy, childbirth, or the puerperium, postpartum condition or complication	ICD-9-CM	Diagnosis
643	Excessive vomiting in pregnancy	ICD-9-CM	Diagnosis
643.0	Mild hyperemesis gravidarum	ICD-9-CM	Diagnosis
643.00	Mild hyperemesis gravidarum, unspecified as to episode of care	ICD-9-CM	Diagnosis
643.01	Mild hyperemesis gravidarum, delivered	ICD-9-CM	Diagnosis
643.03	Mild hyperemesis gravidarum, antepartum	ICD-9-CM	Diagnosis
643.1	Hyperemesis gravidarum with metabolic disturbance	ICD-9-CM	Diagnosis
643.10	Hyperemesis gravidarum with metabolic disturbance, unspecified as to episode of care	ICD-9-CM	Diagnosis
643.11	Hyperemesis gravidarum with metabolic disturbance, delivered	ICD-9-CM	Diagnosis
643.13	Hyperemesis gravidarum with metabolic disturbance, antepartum	ICD-9-CM	Diagnosis
643.2	Late vomiting of pregnancy	ICD-9-CM	Diagnosis
643.20	Late vomiting of pregnancy, unspecified as to episode of care	ICD-9-CM	Diagnosis
643.21	Late vomiting of pregnancy, delivered	ICD-9-CM	Diagnosis
643.23	Late vomiting of pregnancy, antepartum	ICD-9-CM	Diagnosis
643.8	Other vomiting complicating pregnancy	ICD-9-CM	Diagnosis
643.80	Other vomiting complicating pregnancy, unspecified as to episode of care	ICD-9-CM	Diagnosis
643.81	Other vomiting complicating pregnancy, delivered	ICD-9-CM	Diagnosis
643.83	Other vomiting complicating pregnancy, antepartum	ICD-9-CM	Diagnosis
643.9	Unspecified vomiting of pregnancy	ICD-9-CM	Diagnosis
643.90	Unspecified vomiting of pregnancy, unspecified as to episode of care	ICD-9-CM	Diagnosis
643.91	Unspecified vomiting of pregnancy, delivered	ICD-9-CM	Diagnosis

cder\_mpl2r\_wp011 Page 95 of 259



Code	Description	Code Type	Code Category
643.93	Unspecified vomiting of pregnancy, antepartum	ICD-9-CM	Diagnosis
644	Early or threatened labor	ICD-9-CM	Diagnosis
644.0	Threatened premature labor	ICD-9-CM	Diagnosis
644.00	Threatened premature labor, unspecified as to episode of care	ICD-9-CM	Diagnosis
644.03	Threatened premature labor, antepartum	ICD-9-CM	Diagnosis
644.1	Other threatened labor	ICD-9-CM	Diagnosis
644.10	Other threatened labor, unspecified as to episode of care	ICD-9-CM	Diagnosis
644.13	Other threatened labor, antepartum	ICD-9-CM	Diagnosis
644.2	Early onset of delivery	ICD-9-CM	Diagnosis
644.20	Early onset of delivery, unspecified as to episode of care	ICD-9-CM	Diagnosis
644.21	Early onset of delivery, delivered, with or without mention of antepartum condition	ICD-9-CM	Diagnosis
645	Late pregnancy	ICD-9-CM	Diagnosis
645.0	Prolonged pregnancy	ICD-9-CM	Diagnosis
645.00	Prolonged pregnancy, unspecified as to episode of care	ICD-9-CM	Diagnosis
645.01	Prolonged pregnancy, with delivery	ICD-9-CM	Diagnosis
645.03	Prolonged pregnancy, antepartum	ICD-9-CM	Diagnosis
645.1	Post term pregnancy	ICD-9-CM	Diagnosis
645.10	Post term pregnancy, unspecified as to episode of care or not applicable	ICD-9-CM	Diagnosis
645.11	Post term pregnancy, delivered, with or without mention of antepartum condition	ICD-9-CM	Diagnosis
645.13	Post term pregnancy, antepartum condition or complication	ICD-9-CM	Diagnosis
645.2	Prolonged pregnancy	ICD-9-CM	Diagnosis
645.20	Prolonged pregnancy, unspecified as to episode of care or not applicable	ICD-9-CM	Diagnosis
645.21	Prolonged pregnancy, delivered, with or without mention of antepartum condition	ICD-9-CM	Diagnosis
645.23	Prolonged pregnancy, antepartum condition or complication	ICD-9-CM	Diagnosis
646	Other complications of pregnancy, not elsewhere classified	ICD-9-CM	Diagnosis
646.0	Papyraceous fetus	ICD-9-CM	Diagnosis
646.00	Papyraceous fetus, unspecified as to episode of care	ICD-9-CM	Diagnosis
646.01	Papyraceous fetus, delivered, with or without mention of antepartum condition	ICD-9-CM	Diagnosis
C4C 02	Dominio con la fotura di managina di	ICD O CM	Diamenia
646.03	Papyraceous fetus, antepartum	ICD-9-CM	Diagnosis
646.1	Edema or excessive weight gain in pregnancy, without mention of hypertension	ICD-9-CM	Diagnosis
646.10	Edema or excessive weight gain in pregnancy, unspecified as to episode of care	ICD-9-CM	Diagnosis
646.11	Edema or excessive weight gain in pregnancy, with delivery, with or without	ICD-9-CM	Diagnosis
	mention of antepartum complication		
646.12	Edema or excessive weight gain in pregnancy, with delivery, with current	ICD-9-CM	Diagnosis
	postpartum complication		
646.13	Edema or excessive weight gain, antepartum	ICD-9-CM	Diagnosis
646.14	Edema or excessive weight gain in pregnancy, without mention of hypertension,	ICD-9-CM	Diagnosis
	postpartum condition or complication		

cder\_mpl2r\_wp011 Page 96 of 259



Code	Description	Code Type	Code Category
646.2	Unspecified renal disease in pregnancy, without mention of hypertension	ICD-9-CM	Diagnosis
646.20	Unspecified renal disease in pregnancy, unspecified as to episode of care	ICD-9-CM	Diagnosis
646.21	Unspecified renal disease in pregnancy, with delivery	ICD-9-CM	Diagnosis
646.22	Unspecified renal disease in pregnancy, with delivery, with current postpartum complication	ICD-9-CM	Diagnosis
646.23	Unspecified antepartum renal disease	ICD-9-CM	Diagnosis
646.24	Unspecified renal disease in pregnancy, without mention of hypertension, postpartum condition or complication	ICD-9-CM	Diagnosis
646.3	Pregnancy complication, recurrent pregnancy loss	ICD-9-CM	Diagnosis
646.30	Pregnancy complication, recurrent pregnancy loss, unspecified as to episode of care	ICD-9-CM	Diagnosis
646.31	Pregnancy complication, recurrent pregnancy loss, with or without mention of antepartum condition	ICD-9-CM	Diagnosis
646.33	Pregnancy complication, recurrent pregnancy loss, antepartum condition or complication	ICD-9-CM	Diagnosis
646.4	Peripheral neuritis in pregnancy	ICD-9-CM	Diagnosis
646.40	Peripheral neuritis in pregnancy, unspecified as to episode of care	ICD-9-CM	Diagnosis
646.41	Peripheral neuritis in pregnancy, with delivery	ICD-9-CM	Diagnosis
646.42	Peripheral neuritis in pregnancy, with delivery, with current postpartum complication	ICD-9-CM	Diagnosis
646.43	Peripheral neuritis antepartum	ICD-9-CM	Diagnosis
646.44	Peripheral neuritis in pregnancy, postpartum condition or complication	ICD-9-CM	Diagnosis
646.5	Asymptomatic bacteriuria in pregnancy	ICD-9-CM	Diagnosis
646.50	Asymptomatic bacteriuria in pregnancy, unspecified as to episode of care	ICD-9-CM	Diagnosis
646.51	Asymptomatic bacteriuria in pregnancy, with delivery	ICD-9-CM	Diagnosis
646.52	Asymptomatic bacteriuria in pregnancy, with delivery, with current postpartum complication	ICD-9-CM	Diagnosis
646.53	Asymptomatic bacteriuria antepartum	ICD-9-CM	Diagnosis
646.54	Asymptomatic bacteriuria in pregnancy, postpartum condition or complication	ICD-9-CM	Diagnosis
646.6	Infections of genitourinary tract in pregnancy	ICD-9-CM	Diagnosis
646.60	Infections of genitourinary tract in pregnancy, unspecified as to episode of care	ICD-9-CM	Diagnosis
646.61	Infections of genitourinary tract in pregnancy, with delivery	ICD-9-CM	Diagnosis
646.62	Infections of genitourinary tract in pregnancy, with delivery, with current postpartum complication	ICD-9-CM	Diagnosis
646.63	Infections of genitourinary tract antepartum	ICD-9-CM	Diagnosis
646.64	Infections of genitourinary tract in pregnancy, postpartum condition or complication	ICD-9-CM	Diagnosis
646.7	Liver and biliary tract disorders in pregnancy	ICD-9-CM	Diagnosis
646.70	Liver and biliary tract disorders in pregnancy, unspecified as to episode of care or not applicable	ICD-9-CM	Diagnosis
646.71	Liver and biliary tract disorders in pregnancy, delivered, with or without mention of antepartum condition	ICD-9-CM	Diagnosis

cder\_mpl2r\_wp011 Page 97 of 259



Code	Description	Code Type	Code Category
646.73	Liver and biliary tract disorders in pregnancy, antepartum condition or complication	ICD-9-CM	Diagnosis
646.0		160 0 614	<b>5</b> .
646.8	Other specified complications of pregnancy	ICD-9-CM	Diagnosis
646.80	Other specified complication of pregnancy, unspecified as to episode of care	ICD-9-CM	Diagnosis
646.81	Other specified complication of pregnancy, with delivery	ICD-9-CM	Diagnosis
646.82	Other specified complications of pregnancy, with delivery, with current postpartum complication	ICD-9-CM	Diagnosis
646.83	Other specified complication, antepartum	ICD-9-CM	Diagnosis
646.84	Other specified complications of pregnancy, postpartum condition or complication	ICD-9-CM	Diagnosis
646.9	Unspecified complication of pregnancy	ICD-9-CM	Diagnosis
646.90	Unspecified complication of pregnancy, unspecified as to episode of care	ICD-9-CM	Diagnosis
646.91	Unspecified complication of pregnancy, with delivery	ICD-9-CM	Diagnosis
646.93	Unspecified complication of pregnancy, antepartum	ICD-9-CM	Diagnosis
647	Infectious and parasitic conditions in the mother classifiable elsewhere, but	ICD-9-CM	Diagnosis
	complicating pregnancy, childbirth, or the puerperium		
647.0	Maternal syphilis complicating pregnancy, childbirth, or the puerperium	ICD-9-CM	Diagnosis
647.00	Maternal syphilis, complicating pregnancy, childbirth, or the puerperium, unspecified as to episode of care	ICD-9-CM	Diagnosis
647.01	Maternal syphilis, complicating pregnancy, with delivery	ICD-9-CM	Diagnosis
647.02	Maternal syphilis, complicating pregnancy, with delivery, with current postpartum complication	ICD-9-CM	Diagnosis
647.03	Maternal syphilis, antepartum	ICD-9-CM	Diagnosis
647.04	Maternal syphilis complicating pregnancy, childbrith, or the puerperium, postpartum condition or complication	ICD-9-CM	Diagnosis
647.1	Maternal gonorrhea complicating pregnancy, childbirth, or the puerperium	ICD-9-CM	Diagnosis
647.10	Maternal gonorrhea complicating pregnancy, childbirth, or the puerperium, unspecified as to episode of care	ICD-9-CM	Diagnosis
647.11	Maternal gonorrhea with delivery	ICD-9-CM	Diagnosis
647.12	Maternal gonorrhea, with delivery, with current postpartum complication	ICD-9-CM	Diagnosis
647.13	Maternal gonorrhea, antepartum	ICD-9-CM	Diagnosis
647.14	Maternal gonorrhea complicating pregnancy, childbrith, or the puerperium, postpartum condition or complication	ICD-9-CM	Diagnosis
647.2	Other maternal venereal diseases complicating pregnancy, childbirth, or the puerperium	ICD-9-CM	Diagnosis
647.20	Other maternal venereal diseases, complicating pregnancy, childbirth, or the puerperium, unspecified as to episode of care	ICD-9-CM	Diagnosis
647.21	Other maternal venereal diseases with delivery	ICD-9-CM	Diagnosis
647.22	Other maternal venereal diseases with delivery, with current postpartum complication	ICD-9-CM	Diagnosis
647.23	Other maternal venereal diseases, antepartum condition or complication	ICD-9-CM	Diagnosis
647.24	Other venereal diseases complicating pregnancy, childbirth, or the puerperium, postpartum condition or complication	ICD-9-CM	Diagnosis

cder\_mpl2r\_wp011 Page 98 of 259



Code	Description	Code Type	Code Category
647.3	Maternal tuberculosis complicating pregnancy, childbirth, or the puerperium	ICD-9-CM	Diagnosis
647.30	Maternal tuberculosis complicating pregnancy, childbirth, or the puerperium, unspecified as to episode of care	ICD-9-CM	Diagnosis
647.31	Maternal tuberculosis with delivery	ICD-9-CM	Diagnosis
647.32	Maternal tuberculosis with delivery, with current postpartum complication	ICD-9-CM	Diagnosis
647.33	Maternal tuberculosis, antepartum	ICD-9-CM	Diagnosis
647.34	Maternal tuberculosis complicating pregnancy, childbirth, or the puerperium, postpartum condition or complication	ICD-9-CM	Diagnosis
647.4	Maternal malaria complicating pregnancy, childbirth, or the puerperium	ICD-9-CM	Diagnosis
647.40	Maternal malaria complicating pregnancy, childbirth or the puerperium, unspecified as to episode of care	ICD-9-CM	Diagnosis
647.41	Maternal malaria with delivery	ICD-9-CM	Diagnosis
647.42	Maternal malaria with delivery, with current postpartum complication	ICD-9-CM	Diagnosis
647.43	Maternal malaria, antepartum	ICD-9-CM	Diagnosis
647.44	Maternal malaria, complicating pregnancy, childbirth, or the puerperium, postpartum condition or complication	ICD-9-CM	Diagnosis
647.5	Maternal rubella complicating pregnancy, childbirth, or the puerperium	ICD-9-CM	Diagnosis
647.50	Maternal rubella complicating pregnancy, childbirth, or the puerperium, unspecified as to episode of care	ICD-9-CM	Diagnosis
647.51	Maternal rubella with delivery	ICD-9-CM	Diagnosis
647.52	Maternal rubella with delivery, with current postpartum complication	ICD-9-CM	Diagnosis
647.53	Maternal rubella, antepartum	ICD-9-CM	Diagnosis
647.54	Maternal rubella complicating pregnancy, childbirth, or the puerperium, postpartum condition or complication	ICD-9-CM	Diagnosis
647.6	Other maternal viral disease complicating pregnancy, childbirth, or the puerperium	ICD-9-CM	Diagnosis
647.60	Other maternal viral disease complicating pregnancy, childbirth, or the puerperium, unspecified as to episode of care	ICD-9-CM	Diagnosis
647.61	Other maternal viral disease with delivery	ICD-9-CM	Diagnosis
647.62	Other maternal viral disease with delivery, with current postpartum complication	ICD-9-CM	Diagnosis
647.63	Other maternal viral disease, antepartum	ICD-9-CM	Diagnosis
647.64	Other maternal viral diseases complicating pregnancy, childbirth, or the puerperium, postpartum condition or complication	ICD-9-CM	Diagnosis
647.8	Other specified maternal infectious and parasitic disease complicating pregnancy, childbirth, or the puerperium	ICD-9-CM	Diagnosis
647.80	Other specified maternal infectious and parasitic disease complicating pregnancy, childbirth, or the puerperium, unspecified as to episode of care	ICD-9-CM	Diagnosis
647.81	Other specified maternal infectious and parasitic disease with delivery	ICD-9-CM	Diagnosis
647.82	Other specified maternal infectious and parasitic disease with delivery, with current postpartum complication	ICD-9-CM	Diagnosis
647.83	Other specified maternal infectious and parasitic disease, antepartum	ICD-9-CM	Diagnosis

cder\_mpl2r\_wp011 Page 99 of 259



Code	Description	Code Type	Code Category
647.84	Other specified maternal infectious and parasitic diseases complicating pregnancy,	ICD-9-CM	Diagnosis
	childbirth, or the puerperium, postpartum condition or complication		
647.9	Unspecified maternal infection or infestation complicating pregnancy, childbirth, or	ICD-9-CM	Diagnosis
	the puerperium		
647.90	Unspecified maternal infection or infestation complicating pregnancy, childbirth, or the puerperium, unspecified as to episode of care	ICD-9-CM	Diagnosis
647.91	Unspecified maternal infection or infestation with delivery	ICD-9-CM	Diagnosis
647.92	Unspecified maternal infection or infestation with delivery, with current postpartum complication	ICD-9-CM	Diagnosis
647.93	Unspecified maternal infection or infestation, antepartum	ICD-9-CM	Diagnosis
647.94	Unspecified maternal infection or infestation complicating pregnancy, childbirth, or the puerperium, postpartum condition or complication	ICD-9-CM	Diagnosis
648	Other current conditions in the mother classifiable elsewhere, but complicating pregnancy, childbirth, or the puerperium	ICD-9-CM	Diagnosis
648.0	Maternal diabetes mellitus complicating pregnancy, childbirth, or the puerperium	ICD-9-CM	Diagnosis
648.00	Maternal diabetes mellitus, complicating pregnancy, childbirth, or the puerperium, unspecified as to episode of care	ICD-9-CM	Diagnosis
648.01	Maternal diabetes mellitus with delivery	ICD-9-CM	Diagnosis
648.02	Maternal diabetes mellitus with delivery, with current postpartum complication	ICD-9-CM	Diagnosis
648.03	Maternal diabetes mellitus, antepartum	ICD-9-CM	Diagnosis
648.04	Maternal diabetes mellitus, complicating pregnancy, childbirth, or the puerperium, postpartum condition or complication	ICD-9-CM	Diagnosis
648.1	Thyroid dysfunction complicating pregnancy, childbirth, or the puerperium	ICD-9-CM	Diagnosis
648.10	Maternal thyroid dysfunction complicating pregnancy, childbirth, or the puerperium, unspecified as to episode of care or not applicable	ICD-9-CM	Diagnosis
648.11	Maternal thyroid dysfunction with delivery, with or without mention of antepartum condition	ICD-9-CM	Diagnosis
648.12	Maternal thyroid dysfunction with delivery, with current postpartum complication	ICD-9-CM	Diagnosis
648.13	Maternal thyroid dysfunction, antepartum condition or complication	ICD-9-CM	Diagnosis
648.14	Maternal thyroid dysfunction complicating pregnancy, childbirth, or the puerperium, postpartum condition or complication	ICD-9-CM	Diagnosis
648.2	Maternal anemia complicating pregnancy, childbirth, or the puerperium	ICD-9-CM	Diagnosis
648.20	Maternal anemia of mother, complicating pregnancy, childbirth, or the puerperium, unspecified as to episode of care	ICD-9-CM	Diagnosis
648.21	Maternal anemia, with delivery	ICD-9-CM	Diagnosis
648.22	Maternal anemia with delivery, with current postpartum complication	ICD-9-CM	Diagnosis
648.23	Maternal anemia, antepartum	ICD-9-CM	Diagnosis
648.24	Maternal anemia complicating pregnancy, childbirth, or the puerperium, postpartum condition or complication	ICD-9-CM	Diagnosis

cder\_mpl2r\_wp011 Page 100 of 259



Code	Description	Code Type	Code Category
648.3	Maternal drug dependence complicating pregnancy, childbirth, or the puerperium	ICD-9-CM	Diagnosis
648.30	Maternal drug dependence complicating pregnancy, childbirth, or the puerperium, unspecified as to episode of care	ICD-9-CM	Diagnosis
648.31	Maternal drug dependence, with delivery	ICD-9-CM	Diagnosis
648.32	Maternal drug dependence, with delivery, with current postpartum complication	ICD-9-CM	Diagnosis
648.33	Maternal drug dependence, antepartum	ICD-9-CM	Diagnosis
648.34	Maternal drug dependence complicating pregnancy, childbirth, or the puerperium, postpartum condition or complication	ICD-9-CM	Diagnosis
648.4	Maternal mental disorders complicating pregnancy, childbirth, or the puerperium	ICD-9-CM	Diagnosis
648.40	Maternal mental disorders, complicating pregnancy, childbirth, or the puerperium, unspecified as to episode of care	ICD-9-CM	Diagnosis
648.41	Maternal mental disorders, with delivery	ICD-9-CM	Diagnosis
648.42	Maternal mental disorders, with delivery, with current postpartum complication	ICD-9-CM	Diagnosis
648.43	Maternal mental disorders, antepartum	ICD-9-CM	Diagnosis
648.44	Maternal mental disorders complicating pregnancy, childbirth, or the puerperium, postpartum condition or complication	ICD-9-CM	Diagnosis
648.5	Maternal congenital cardiovascular disorders complicating pregnancy, childbirth, or the puerperium	ICD-9-CM	Diagnosis
648.50	Maternal congenital cardiovascular disorders, complicating pregnancy, childbirth, or the puerperium, unspecified as to episode of care	ICD-9-CM	Diagnosis
648.51	Maternal congenital cardiovascular disorders, with delivery	ICD-9-CM	Diagnosis
648.52	Maternal congenital cardiovascular disorders, with delivery, with current	ICD-9-CM	Diagnosis
	postpartum complication		
648.53	Maternal congenital cardiovascular disorders, antepartum	ICD-9-CM	Diagnosis
648.54	Maternal congenital cardiovascular disorders complicating pregnancy, childbirth, or the puerperium, postpartum condition or complication	ICD-9-CM	Diagnosis
648.6	Other maternal cardiovascular diseases complicating pregnancy, childbirth, or the puerperium	ICD-9-CM	Diagnosis
648.60	Other maternal cardiovascular diseases complicating pregnancy, childbirth, or the puerperium, unspecified as to episode of care	ICD-9-CM	Diagnosis
648.61	Other maternal cardiovascular diseases, with delivery	ICD-9-CM	Diagnosis
648.62	Other maternal cardiovascular diseases, with delivery, with current postpartum complication	ICD-9-CM	Diagnosis
648.63	Other maternal cardiovascular diseases, antepartum	ICD-9-CM	Diagnosis
648.64	Other maternal cardiovascular diseases complicating pregnancy, childbirth, or the	ICD-9-CM	Diagnosis
	puerperium, postpartum condition or complication		-
648.7	Bone and joint disorders of maternal back, pelvis, and lower limbs, complicating pregnancy, childbirth, or the puerperium	ICD-9-CM	Diagnosis

cder\_mpl2r\_wp011 Page 101 of 259



Code	Description	Code Type	Code Category
648.70	Bone and joint disorders of maternal back, pelvis, and lower limbs, complicating	ICD-9-CM	Diagnosis
	pregnancy, childbirth, or the puerperium, unspecified as to episode of care		
648.71	Bone and joint disorders of maternal back, pelvis, and lower limbs, with delivery	ICD-9-CM	Diagnosis
648.72	Bone and joint disorders of maternal back, pelvis, and lower limbs, with delivery, with current postpartum complication	ICD-9-CM	Diagnosis
648.73	Bone and joint disorders of maternal back, pelvis, and lower limbs, antepartum	ICD-9-CM	Diagnosis
648.74	Bone and joint disorders of maternal back, pelvis, and lower limbs complicating pregnancy, childbirth, or the puerperium, postpartum condition or complication	ICD-9-CM	Diagnosis
648.8	Abnormal maternal glucose tolerance, complicating pregnancy, childbirth, or the puerperium	ICD-9-CM	Diagnosis
648.80	Abnormal maternal glucose tolerance, complicating pregnancy, childbirth, or the puerperium, unspecified as to episode of care	ICD-9-CM	Diagnosis
648.81	Abnormal maternal glucose tolerance, with delivery	ICD-9-CM	Diagnosis
648.82	Abnormal maternal glucose tolerance, with delivery, with current postpartum complication	ICD-9-CM	Diagnosis
648.83	Abnormal maternal glucose tolerance, antepartum	ICD-9-CM	Diagnosis
648.84	Abnormal maternal glucose tolerance complicating pregnancy, childbirth, or the puerperium, postpartum condition or complication	ICD-9-CM	Diagnosis
648.9	Other current maternal conditions complicating pregnancy, childbirth, or the puerperium	ICD-9-CM	Diagnosis
648.90	Other current maternal conditions classifiable elsewhere, complicating pregnancy, childbirth, or the puerperium, unspecified as to episode of care	ICD-9-CM	Diagnosis
648.91	Other current maternal conditions classifiable elsewhere, with delivery	ICD-9-CM	Diagnosis
648.92	Other current maternal conditions classifiable elsewhere, with delivery, with current postpartum complication	ICD-9-CM	Diagnosis
648.93	Other current maternal conditions classifiable elsewhere, antepartum	ICD-9-CM	Diagnosis
648.94	Other current maternal conditions classifiable elsewhere complicating pregnancy, childbirth, or the puerperium, postpartum condition or complication	ICD-9-CM	Diagnosis
649	Other conditions or status of the mother complicating pregnancy, childbirth, or puerperium	ICD-9-CM	Diagnosis
649.0	Tobacco use disorder complicating pregnancy, childbirth, or the puerperium	ICD-9-CM	Diagnosis
649.00	Tobacco use disorder complicating pregnancy, childbirth, or the puerperium, unspecified as to episode of care or not applicable	ICD-9-CM	Diagnosis
649.01	Tobacco use disorder complicating pregnancy, childbirth, or the puerperium, delivered, with or without mention of antepartum condition	ICD-9-CM	Diagnosis
649.02	Tobacco use disorder complicating pregnancy, childbirth, or the puerperium, delivered, with mention of postpartum complication	ICD-9-CM	Diagnosis
649.03	Tobacco use disorder complicating pregnancy, childbirth, or the puerperium, antepartum condition or complication	ICD-9-CM	Diagnosis

cder\_mpl2r\_wp011 Page 102 of 259



Code	Description	Code Type	Code Category
649.04	Tobacco use disorder complicating pregnancy, childbirth, or the puerperium, postpartum condition or complication	ICD-9-CM	Diagnosis
649.1	Obesity complicating pregnancy, childbirth, or the puerperium	ICD-9-CM	Diagnosis
649.10	Obesity complicating pregnancy, childbirth, or the puerperium, unspecified as to	ICD-9-CM	Diagnosis
043.10	episode of care or not applicable	ieb 5 civi	Diagnosis
649.11	Obesity complicating pregnancy, childbirth, or the puerperium, delivered, with or without mention of antepartum condition	ICD-9-CM	Diagnosis
649.12	Obesity complicating pregnancy, childbirth, or the puerperium, delivered, with mention of postpartum complication	ICD-9-CM	Diagnosis
649.13	Obesity complicating pregnancy, childbirth, or the puerperium, antepartum condition or complication	ICD-9-CM	Diagnosis
649.14	Obesity complicating pregnancy, childbirth, or the puerperium, postpartum condition or complication	ICD-9-CM	Diagnosis
649.2	Bariatric surgery status complicating pregnancy, childbirth, or the puerperium	ICD-9-CM	Diagnosis
649.20	Bariatric surgery status complicating pregnancy, childbirth, or the puerperium, unspecified as to episode of care or not applicable	ICD-9-CM	Diagnosis
649.21	Bariatric surgery status complicating pregnancy, childbirth, or the puerperium, delivered, with or without mention of antepartum condition	ICD-9-CM	Diagnosis
649.22	Bariatric surgery status complicating pregnancy, childbirth, or the puerperium, delivered, with mention of postpartum complication	ICD-9-CM	Diagnosis
649.23	Bariatric surgery status complicating pregnancy, childbirth, or the puerperium, antepartum condition or complication	ICD-9-CM	Diagnosis
649.24	Bariatric surgery status complicating pregnancy, childbirth, or the puerperium, postpartum condition or complication	ICD-9-CM	Diagnosis
649.3	Coagulation defects complicating pregnancy, childbirth, or the puerperium	ICD-9-CM	Diagnosis
649.30	Coagulation defects complicating pregnancy, childbirth, or the puerperium, unspecified as to episode of care or not applicable	ICD-9-CM	Diagnosis
649.31	Coagulation defects complicating pregnancy, childbirth, or the puerperium, delivered, with or without mention of antepartum condition	ICD-9-CM	Diagnosis
649.32	Coagulation defects complicating pregnancy, childbirth, or the puerperium, delivered, with mention of postpartum complication	ICD-9-CM	Diagnosis
649.33	Coagulation defects complicating pregnancy, childbirth, or the puerperium, antepartum condition or complication	ICD-9-CM	Diagnosis
649.34	Coagulation defects complicating pregnancy, childbirth, or the puerperium, postpartum condition or complication	ICD-9-CM	Diagnosis
649.4	Epilepsy complicating pregnancy, childbirth, or the puerperium	ICD-9-CM	Diagnosis
649.40	Epilepsy complicating pregnancy, childbirth, or the puerperium, unspecified as to	ICD-9-CM	Diagnosis
	episode of care or not applicable		
649.41	Epilepsy complicating pregnancy, childbirth, or the puerperium, delivered, with or without mention of antepartum condition	ICD-9-CM	Diagnosis
649.42	Epilepsy complicating pregnancy, childbirth, or the puerperium, delivered, with mention of postpartum complication	ICD-9-CM	Diagnosis

cder\_mpl2r\_wp011 Page 103 of 259



Code	Description	Code Type	Code Category
649.43	Epilepsy complicating pregnancy, childbirth, or the puerperium, antepartum	ICD-9-CM	Diagnosis
	condition or complication		J
649.44	Epilepsy complicating pregnancy, childbirth, or the puerperium, postpartum	ICD-9-CM	Diagnosis
	condition or complication		
649.5	Spotting complicating pregnancy	ICD-9-CM	Diagnosis
649.50	Spotting complicating pregnancy, unspecified as to episode of care or not applicable	ICD-9-CM	Diagnosis
649.51	Spotting complicating pregnancy, delivered, with or without mention of antepartum	ICD-9-CM	Diagnosis
	condition		
649.53	Spotting complicating pregnancy, antepartum condition or complication	ICD-9-CM	Diagnosis
649.6	Uterine size date discrepancy	ICD-9-CM	Diagnosis
649.60	Uterine size date discrepancy, unspecified as to episode of care or not applicable	ICD-9-CM	Diagnosis
C40 C1	I libraria o cina daba di caranggan, deli rarad rejibb arrejibb arrejibb arrejibb arrejibb arrejibb	ICD O CM	Diamania
649.61	Uterine size date discrepancy, delivered, with or without mention of antepartum condition	ICD-9-CM	Diagnosis
649.62	Uterine size date discrepancy, delivered, with mention of postpartum complication	ICD-9-CM	Diagnosis
049.02	oterme size date discrepancy, delivered, with mention of postpartum complication	ICD-9-CIVI	Diagnosis
649.63	Uterine size date discrepancy, antepartum condition or complication	ICD-9-CM	Diagnosis
649.64	Uterine size date discrepancy, postpartum condition or complication	ICD-9-CM	Diagnosis
649.7	Cervical shortening	ICD-9-CM	Diagnosis
649.70	Cervical shortening, unspecified as to episode of care or not applicable	ICD-9-CM	Diagnosis
649.71	Cervical shortening, delivered, with or without mention of antepartum condition	ICD-9-CM	Diagnosis
649.73	Cervical shortening, antepartum condition or complication	ICD-9-CM	Diagnosis
649.8	Onset (spontaneous) of labor after 37 completed weeks of gestation but before 39	ICD-9-CM	Diagnosis
	completed weeks gestation, with delivery by (planned) cesarean section		
649.81	Onset (spontaneous) of labor after 37 completed weeks of gestation but before 39	ICD-9-CM	Diagnosis
	completed weeks gestation, with delivery by (planned) cesarean section, delivered,		
640.02	with or without mention of antepartum condition	ICD 0 CM	Diamonto
649.82	Onset (spontaneous) of labor after 37 completed weeks of gestation but before 39 completed weeks gestation, with delivery by (planned) cesarean section, delivered,	ICD-9-CM	Diagnosis
	with mention of postpartum complication		
650	Normal delivery	ICD-9-CM	Diagnosis
651	Multiple gestation	ICD-9-CM	Diagnosis
651.0	Twin pregnancy	ICD-9-CM	Diagnosis
651.00	Twin pregnancy, unspecified as to episode of care	ICD-9-CM	Diagnosis
651.01	Twin pregnancy, delivered	ICD-9-CM	Diagnosis
651.03	Twin pregnancy, antepartum	ICD-9-CM	Diagnosis
651.1	Triplet pregnancy	ICD-9-CM	Diagnosis
651.10	Triplet pregnancy, unspecified as to episode of care	ICD-9-CM	Diagnosis
651.11	Triplet pregnancy, delivered	ICD-9-CM	Diagnosis
651.13	Triplet pregnancy, antepartum	ICD-9-CM	Diagnosis
651.2	Quadruplet pregnancy	ICD-9-CM	Diagnosis

cder\_mpl2r\_wp011 Page 104 of 259



Code	Description	Code Type	Code Category
651.20	Quadruplet pregnancy, unspecified as to episode of care	ICD-9-CM	Diagnosis
651.21	Quadruplet pregnancy, delivered	ICD-9-CM	Diagnosis
651.23	Quadruplet pregnancy, antepartum	ICD-9-CM	Diagnosis
651.3	Twin pregnancy with fetal loss and retention of one fetus	ICD-9-CM	Diagnosis
651.30	Twin pregnancy with fetal loss and retention of one fetus, unspecified as to episode of care or not applicable	ICD-9-CM	Diagnosis
651.31	Twin pregnancy with fetal loss and retention of one fetus, delivered	ICD-9-CM	Diagnosis
651.33	Twin pregnancy with fetal loss and retention of one fetus, antepartum	ICD-9-CM	Diagnosis
651.4	Triplet pregnancy with fetal loss and retention of one or more	ICD-9-CM	Diagnosis
651.40	Triplet pregnancy with fetal loss and retention of one or more, unspecified as to episode of care or not applicable	ICD-9-CM	Diagnosis
651.41	Triplet pregnancy with fetal loss and retention of one or more, delivered	ICD-9-CM	Diagnosis
651.43	Triplet pregnancy with fetal loss and retention of one or more, antepartum	ICD-9-CM	Diagnosis
651.5	Quadruplet pregnancy with fetal loss and retention of one or more	ICD-9-CM	Diagnosis
651.50	Quadruplet pregnancy with fetal loss and retention of one or more, unspecified as to episode of care or not applicable	ICD-9-CM	Diagnosis
651.51	Quadruplet pregnancy with fetal loss and retention of one or more, delivered	ICD-9-CM	Diagnosis
651.53	Quadruplet pregnancy with fetal loss and retention of one or more, antepartum	ICD-9-CM	Diagnosis
651.6	Other multiple pregnancy with fetal loss and retention of one or more fetus(es)	ICD-9-CM	Diagnosis
651.60	Other multiple pregnancy with fetal loss and retention of one or more fetus(es),	ICD-9-CM	Diagnosis
	unspecified as to episode of care or not applicable		
651.61	Other multiple pregnancy with fetal loss and retention of one or more fetus(es), delivered	ICD-9-CM	Diagnosis
651.63	Other multiple pregnancy with fetal loss and retention of one or more fetus(es), antepartum	ICD-9-CM	Diagnosis
651.7	Multiple gestation following (elective) fetal reduction	ICD-9-CM	Diagnosis
651.70	Multiple gestation following (elective) fetal reduction, unspecified as to episode of care or not applicable	ICD-9-CM	Diagnosis
651.71	Multiple gestation following (elective) fetal reduction, delivered, with or without mention of antepartum condition	ICD-9-CM	Diagnosis
651.73	Multiple gestation following (elective) fetal reduction, antepartum condition or complication	ICD-9-CM	Diagnosis
651.8	Other specified multiple gestation	ICD-9-CM	Diagnosis
651.80	Other specified multiple gestation, unspecified as to episode of care	ICD-9-CM	Diagnosis
651.81	Other specified multiple gestation, delivered	ICD-9-CM	Diagnosis
651.83	Other specified multiple gestation, antepartum	ICD-9-CM	Diagnosis
651.9	Unspecified multiple gestation	ICD-9-CM	Diagnosis
651.90	Unspecified multiple gestation, unspecified as to episode of care	ICD-9-CM	Diagnosis
651.91	Unspecified multiple gestation, delivered	ICD-9-CM	Diagnosis
651.93	Unspecified multiple gestation, antepartum	ICD-9-CM	Diagnosis
652	Malposition and malpresentation of fetus	ICD-9-CM	Diagnosis

cder\_mpl2r\_wp011 Page 105 of 259



Code	Description	Code Type	Code Category
652.0	Unstable lie of fetus	ICD-9-CM	Diagnosis
652.00	Unstable lie of fetus, unspecified as to episode of care	ICD-9-CM	Diagnosis
652.01	Unstable lie of fetus, delivered	ICD-9-CM	Diagnosis
652.03	Unstable lie of fetus, antepartum	ICD-9-CM	Diagnosis
652.1	Breech or other malpresentation successfully converted to cephalic presentation	ICD-9-CM	Diagnosis
652.10	Breech or other malpresentation successfully converted to cephalic presentation, unspecified as to episode of care	ICD-9-CM	Diagnosis
652.11	Breech or other malpresentation successfully converted to cephalic presentation, delivered	ICD-9-CM	Diagnosis
652.13	Breech or other malpresentation successfully converted to cephalic presentation, antepartum	ICD-9-CM	Diagnosis
652.2	Breech presentation without mention of version	ICD-9-CM	Diagnosis
652.20	Breech presentation without mention of version, unspecified as to episode of care	ICD-9-CM	Diagnosis
652.21	Breech presentation without mention of version, delivered	ICD-9-CM	Diagnosis
652.23	Breech presentation without mention of version, antepartum	ICD-9-CM	Diagnosis
652.3	Transverse or oblique presentation of fetus	ICD-9-CM	Diagnosis
652.30	Transverse or oblique fetal presentation, unspecified as to episode of care	ICD-9-CM	Diagnosis
652.31	Transverse or oblique fetal presentation, delivered	ICD-9-CM	Diagnosis
652.33	Transverse or oblique fetal presentation, antepartum	ICD-9-CM	Diagnosis
652.4	Fetal face or brow presentation of fetus	ICD-9-CM	Diagnosis
652.40	Fetal face or brow presentation, unspecified as to episode of care	ICD-9-CM	Diagnosis
652.41	Fetal face or brow presentation, delivered	ICD-9-CM	Diagnosis
652.43	Fetal face or brow presentation, antepartum	ICD-9-CM	Diagnosis
652.5	High fetal head at term	ICD-9-CM	Diagnosis
652.50	High fetal head at term, unspecified as to episode of care	ICD-9-CM	Diagnosis
652.51	High fetal head at term, delivered	ICD-9-CM	Diagnosis
652.53	High fetal head at term, antepartum	ICD-9-CM	Diagnosis
652.6	Multiple gestation with malpresentation of one fetus or more	ICD-9-CM	Diagnosis
652.60	Multiple gestation with malpresentation of one fetus or more, unspecified as to episode of care	ICD-9-CM	Diagnosis
652.61	Multiple gestation with malpresentation of one fetus or more, delivered	ICD-9-CM	Diagnosis
652.63	Multiple gestation with malpresentation of one fetus or more, antepartum	ICD-9-CM	Diagnosis
652.7	Prolapsed arm of fetus	ICD-9-CM	Diagnosis
652.70	Prolapsed arm of fetus, unspecified as to episode of care	ICD-9-CM	Diagnosis
652.71	Prolapsed arm of fetus, delivered	ICD-9-CM	Diagnosis
652.73	Prolapsed arm of fetus, antepartum condition or complication	ICD-9-CM	Diagnosis
652.8	Other specified malposition or malpresentation of fetus	ICD-9-CM	Diagnosis
652.80	Other specified malposition or malpresentation of fetus, unspecified as to episode of care	ICD-9-CM	Diagnosis
652.81	Other specified malposition or malpresentation of fetus, delivered	ICD-9-CM	Diagnosis
652.83	Other specified malposition or malpresentation of fetus, antepartum	ICD-9-CM	Diagnosis
652.9	Unspecified malposition or malpresentation of fetus	ICD-9-CM	Diagnosis

cder\_mpl2r\_wp011 Page 106 of 259



Code	Description	Code Type	Code Category
652.90	Unspecified malposition or malpresentation of fetus, unspecified as to episode of	ICD-9-CM	Diagnosis
	care		
652.91	Unspecified malposition or malpresentation of fetus, delivered	ICD-9-CM	Diagnosis
652.93	Unspecified malposition or malpresentation of fetus, antepartum	ICD-9-CM	Diagnosis
653	Disproportion in pregnancy, labor, and delivery	ICD-9-CM	Diagnosis
653.0	Major abnormality of bony pelvis, not further specified, in pregnancy	ICD-9-CM	Diagnosis
653.00	Major abnormality of bony pelvis, not further specified in pregnancy, unspecified as to episode of care	ICD-9-CM	Diagnosis
653.01	Major abnormality of bony pelvis, not further specified, delivered	ICD-9-CM	Diagnosis
653.03	Major abnormality of bony pelvis, not further specified, antepartum	ICD-9-CM	Diagnosis
653.1	Generally contracted pelvis in pregnancy	ICD-9-CM	Diagnosis
653.10	Generally contracted pelvis in pregnancy, unspecified as to episode of care in pregnancy	ICD-9-CM	Diagnosis
653.11	Generally contracted pelvis in pregnancy, delivered	ICD-9-CM	Diagnosis
653.13	Generally contracted pelvis in pregnancy, antepartum	ICD-9-CM	Diagnosis
653.2	Inlet contraction of pelvis in pregnancy	ICD-9-CM	Diagnosis
653.20	Inlet contraction of pelvis in pregnancy, unspecified as to episode of care in pregnancy	ICD-9-CM	Diagnosis
653.21	Inlet contraction of pelvis in pregnancy, delivered	ICD-9-CM	Diagnosis
653.23	Inlet contraction of pelvis in pregnancy, antepartum	ICD-9-CM	Diagnosis
653.3	Outlet contraction of pelvis in pregnancy	ICD-9-CM	Diagnosis
653.30	Outlet contraction of pelvis in pregnancy, unspecified as to episode of care in pregnancy	ICD-9-CM	Diagnosis
653.31	Outlet contraction of pelvis in pregnancy, delivered	ICD-9-CM	Diagnosis
653.33	Outlet contraction of pelvis in pregnancy, antepartum	ICD-9-CM	Diagnosis
653.4	Fetopelvic disproportion	ICD-9-CM	Diagnosis
653.40	Fetopelvic disproportion, unspecified as to episode of care	ICD-9-CM	Diagnosis
653.41	Fetopelvic disproportion, delivered	ICD-9-CM	Diagnosis
653.43	Fetopelvic disproportion, antepartum	ICD-9-CM	Diagnosis
653.5	Unusually large fetus causing disproportion	ICD-9-CM	Diagnosis
653.50	Unusually large fetus causing disproportion, unspecified as to episode of care	ICD-9-CM	Diagnosis
653.51	Unusually large fetus causing disproportion, delivered	ICD-9-CM	Diagnosis
653.53	Unusually large fetus causing disproportion, antepartum	ICD-9-CM	Diagnosis
653.6	Hydrocephalic fetus causing disproportion	ICD-9-CM	Diagnosis
653.60	Hydrocephalic fetus causing disproportion, unspecified as to episode of care	ICD-9-CM	Diagnosis
653.61	Hydrocephalic fetus causing disproportion, delivered	ICD-9-CM	Diagnosis
653.63	Hydrocephalic fetus causing disproportion, antepartum	ICD-9-CM	Diagnosis
653.7	Other fetal abnormality causing disproportion	ICD-9-CM	Diagnosis
653.70	Other fetal abnormality causing disproportion, unspecified as to episode of care	ICD-9-CM	Diagnosis
653.71	Other fetal abnormality causing disproportion, delivered	ICD-9-CM	Diagnosis
653.73	Other fetal abnormality causing disproportion, antepartum	ICD-9-CM	Diagnosis
653.8	Fetal disproportion of other origin	ICD-9-CM	Diagnosis
	1 1 · · · · · · · · · · · · · · · · · ·		-0 -2

cder\_mpl2r\_wp011 Page 107 of 259



Code	Description	Code Type	Code Category
653.80	Fetal disproportion of other origin, unspecified as to episode of care	ICD-9-CM	Diagnosis
653.81	Fetal disproportion of other origin, delivered	ICD-9-CM	Diagnosis
653.83	Fetal disproportion of other origin, antepartum	ICD-9-CM	Diagnosis
653.9	Unspecified fetal disproportion	ICD-9-CM	Diagnosis
653.90	Unspecified fetal disproportion, unspecified as to episode of care	ICD-9-CM	Diagnosis
653.91	Unspecified fetal disproportion, delivered	ICD-9-CM	Diagnosis
653.93	Unspecified fetal disproportion, antepartum	ICD-9-CM	Diagnosis
654	Abnormality of organs and soft tissues of pelvis complicating pregnancy, childbirth, or the puerperium	ICD-9-CM	Diagnosis
654.0	Congenital abnormalities of pregnant uterus complicating pregnancy, childbirth, or the puerperium	ICD-9-CM	Diagnosis
654.00	Congenital abnormalities of pregnant uterus, unspecified as to episode of care	ICD-9-CM	Diagnosis
654.01	Congenital abnormalities of pregnant uterus, delivered	ICD-9-CM	Diagnosis
654.02	Congenital abnormalities of pregnant uterus, delivered, with mention of postpartum complication	ICD-9-CM	Diagnosis
654.03	Congenital abnormalities of pregnant uterus, antepartum	ICD-9-CM	Diagnosis
654.04	Congenital abnormalities of uterus, postpartum condition or complication	ICD-9-CM	Diagnosis
654.1	Tumors of body of pregnant uterus	ICD-9-CM	Diagnosis
654.10	Tumors of body of pregnant uterus, unspecified as to episode of care in pregnancy	ICD-9-CM	Diagnosis
654.11	Tumors of body of uterus, delivered	ICD-9-CM	Diagnosis
654.12	Tumors of body of uterus, delivered, with mention of postpartum complication	ICD-9-CM	Diagnosis
654.13	Tumors of body of uterus, antepartum condition or complication	ICD-9-CM	Diagnosis
654.14	Tumors of body of uterus, postpartum condition or complication	ICD-9-CM	Diagnosis
654.2	Previous cesarean section complicating pregnancy, childbirth, or the puerperium	ICD-9-CM	Diagnosis
654.20	Previous cesarean delivery, unspecified as to episode of care or not applicable	ICD-9-CM	Diagnosis
654.21	Previous cesarean delivery, delivered, with or without mention of antepartum condition	ICD-9-CM	Diagnosis
654.23	Previous cesarean delivery, antepartum condition or complication	ICD-9-CM	Diagnosis
654.3	Retroverted and incarcerated gravid uterus	ICD-9-CM	Diagnosis
654.30	Retroverted and incarcerated gravid uterus, unspecified as to episode of care	ICD-9-CM	Diagnosis
654.31	Retroverted and incarcerated gravid uterus, delivered	ICD-9-CM	Diagnosis
654.32		ICD-9-CM	Diagnosis
654.33	Retroverted and incarcerated gravid uterus, antepartum	ICD-9-CM	Diagnosis
654.34	Retroverted and incarcerated gravid uterus, postpartum condition or complication	ICD-9-CM	Diagnosis
654.4	Other abnormalities in shape or position of gravid uterus and of neighboring structures	ICD-9-CM	Diagnosis

cder\_mpl2r\_wp011 Page 108 of 259



Code	Description	Code Type	Code Category
654.40	Other abnormalities in shape or position of gravid uterus and of neighboring	ICD-9-CM	Diagnosis
	structures, unspecified as to episode of care		
654.41	Other abnormalities in shape or position of gravid uterus and of neighboring structures, delivered	ICD-9-CM	Diagnosis
654.42	Other abnormalities in shape or position of gravid uterus and of neighboring structures, delivered, with mention of postpartum complication	ICD-9-CM	Diagnosis
654.43	Other abnormalities in shape or position of gravid uterus and of neighboring structures, antepartum	ICD-9-CM	Diagnosis
654.44	Other abnormalities in shape or position of gravid uterus and of neighboring structures, postpartum condition or complication	ICD-9-CM	Diagnosis
654.5	Cervical incompetence complicating pregnancy, childbirth, or the puerperium	ICD-9-CM	Diagnosis
654.50	Cervical incompetence, unspecified as to episode of care in pregnancy	ICD-9-CM	Diagnosis
654.51	Cervical incompetence, delivered	ICD-9-CM	Diagnosis
654.52	Cervical incompetence, delivered, with mention of postpartum complication	ICD-9-CM	Diagnosis
654.53	Cervical incompetence, antepartum condition or complication	ICD-9-CM	Diagnosis
654.54	Cervical incompetence, postpartum condition or complication	ICD-9-CM	Diagnosis
654.6	Other congenital or acquired abnormality of cervix complicating pregnancy, childbirth, or the puerperium	ICD-9-CM	Diagnosis
654.60	Other congenital or acquired abnormality of cervix, unspecified as to episode of care in pregnancy	ICD-9-CM	Diagnosis
654.61	Other congenital or acquired abnormality of cervix, with delivery	ICD-9-CM	Diagnosis
654.62	Other congenital or acquired abnormality of cervix, delivered, with mention of postpartum complication	ICD-9-CM	Diagnosis
654.63	Other congenital or acquired abnormality of cervix, antepartum condition or complication	ICD-9-CM	Diagnosis
654.64	Other congenital or acquired abnormality of cervix, postpartum condition or complication	ICD-9-CM	Diagnosis
654.7	Congenital or acquired abnormality of vagina complicating pregnancy, childbirth, or the puerperium	ICD-9-CM	Diagnosis
654.70	Congenital or acquired abnormality of vagina, unspecified as to episode of care in pregnancy	ICD-9-CM	Diagnosis
654.71	Congenital or acquired abnormality of vagina, with delivery	ICD-9-CM	Diagnosis
654.72	Congenital or acquired abnormality of vagina, delivered, with mention of postpartum complication	ICD-9-CM	Diagnosis
654.73	Congenital or acquired abnormality of vagina, antepartum condition or complication	ICD-9-CM	Diagnosis
654.74	Congenital or acquired abnormality of vagina, postpartum condition or complication	ICD-9-CM	Diagnosis
654.8	Congenital or acquired abnormality of vulva complicating pregnancy, childbirth, or the puerperium	ICD-9-CM	Diagnosis
654.80	Congenital or acquired abnormality of vulva, unspecified as to episode of care in pregnancy	ICD-9-CM	Diagnosis
654.81	Congenital or acquired abnormality of vulva, with delivery	ICD-9-CM	Diagnosis

cder\_mpl2r\_wp011 Page 109 of 259



Code	Description	Code Type	Code Category
654.82	Congenital or acquired abnormality of vulva, delivered, with mention of postpartum complication	ICD-9-CM	Diagnosis
654.83	Congenital or acquired abnormality of vulva, antepartum condition or complication	ICD-9-CM	Diagnosis
654.84	Congenital or acquired abnormality of vulva, postpartum condition or complication	ICD-9-CM	Diagnosis
654.9	Other and unspecified abnormality of organs and soft tissues of pelvis complicating pregnancy, childbirth, and the puerperium	ICD-9-CM	Diagnosis
654.90	Other and unspecified abnormality of organs and soft tissues of pelvis, unspecified as to episode of care in pregnancy	ICD-9-CM	Diagnosis
654.91	Other and unspecified abnormality of organs and soft tissues of pelvis, with delivery	ICD-9-CM	Diagnosis
654.92	Other and unspecified abnormality of organs and soft tissues of pelvis, delivered, with mention of postpartum complication	ICD-9-CM	Diagnosis
654.93	Other and unspecified abnormality of organs and soft tissues of pelvis, antepartum condition or complication	ICD-9-CM	Diagnosis
654.94	Other and unspecified abnormality of organs and soft tissues of pelvis, postpartum condition or complication	ICD-9-CM	Diagnosis
655	Known or suspected fetal abnormality affecting management of mother	ICD-9-CM	Diagnosis
655.0	Central nervous system malformation in fetus affecting management of mother	ICD-9-CM	Diagnosis
655.00	Central nervous system malformation in fetus, unspecified as to episode of care in pregnancy	ICD-9-CM	Diagnosis
655.01	Central nervous system malformation in fetus, with delivery	ICD-9-CM	Diagnosis
655.03	Central nervous system malformation in fetus, antepartum	ICD-9-CM	Diagnosis
655.1	Chromosomal abnormality in fetus affecting management of mother	ICD-9-CM	Diagnosis
655.10	Chromosomal abnormality in fetus, affecting management of mother, unspecified as to episode of care in pregnancy	ICD-9-CM	Diagnosis
655.11	Chromosomal abnormality in fetus, affecting management of mother, with delivery	ICD-9-CM	Diagnosis
655.13	Chromosomal abnormality in fetus, affecting management of mother, antepartum	ICD-9-CM	Diagnosis
655.2	Hereditary disease in family possibly affecting fetus, affecting management of mother	ICD-9-CM	Diagnosis
655.20	Hereditary disease in family possibly affecting fetus, affecting management of mother, unspecified as to episode of care in pregnancy	ICD-9-CM	Diagnosis
655.21	Hereditary disease in family possibly affecting fetus, affecting management of mother, with delivery	ICD-9-CM	Diagnosis
655.23	Hereditary disease in family possibly affecting fetus, affecting management of mother, antepartum condition or complication	ICD-9-CM	Diagnosis
655.3	Suspected damage to fetus from viral disease in mother, affecting management of mother	ICD-9-CM	Diagnosis
655.30	Suspected damage to fetus from viral disease in mother, affecting management of mother, unspecified as to episode of care in pregnancy	ICD-9-CM	Diagnosis

cder\_mpl2r\_wp011 Page 110 of 259



Code	Description	Code Type	Code Category
655.31	Suspected damage to fetus from viral disease in mother, affecting management of mother, with delivery	ICD-9-CM	Diagnosis
655.33	Suspected damage to fetus from viral disease in mother, affecting management of mother, antepartum condition or complication	ICD-9-CM	Diagnosis
655.4	Suspected damage to fetus from other disease in mother, affecting management of mother	ICD-9-CM	Diagnosis
655.40	Suspected damage to fetus from other disease in mother, affecting management of mother, unspecified as to episode of care in pregnancy	ICD-9-CM	Diagnosis
655.41	Suspected damage to fetus from other disease in mother, affecting management of mother, with delivery	ICD-9-CM	Diagnosis
655.43	Suspected damage to fetus from other disease in mother, affecting management of mother, antepartum condition or complication	ICD-9-CM	Diagnosis
655.5	Suspected damage to fetus from drugs, affecting management of mother	ICD-9-CM	Diagnosis
655.50	Suspected damage to fetus from drugs, affecting management of mother, unspecified as to episode of care	ICD-9-CM	Diagnosis
655.51	Suspected damage to fetus from drugs, affecting management of mother, delivered	ICD-9-CM	Diagnosis
655.53	Suspected damage to fetus from drugs, affecting management of mother, antepartum	ICD-9-CM	Diagnosis
655.6	Suspected damage to fetus from radiation, affecting management of mother	ICD-9-CM	Diagnosis
655.60	Suspected damage to fetus from radiation, affecting management of mother, unspecified as to episode of care	ICD-9-CM	Diagnosis
655.61	Suspected damage to fetus from radiation, affecting management of mother, delivered	ICD-9-CM	Diagnosis
655.63	Suspected damage to fetus from radiation, affecting management of mother, antepartum condition or complication	ICD-9-CM	Diagnosis
655.7	Decreased fetal movements	ICD-9-CM	Diagnosis
655.70	Decreased fetal movements, unspecified as to episode of care	ICD-9-CM	Diagnosis
655.71	Decreased fetal movements, affecting management of mother, delivered	ICD-9-CM	Diagnosis
655.73	Decreased fetal movements, affecting management of mother, antepartum condition or complication	ICD-9-CM	Diagnosis
655.8	Other known or suspected fetal abnormality, not elsewhere classified, affecting management of mother	ICD-9-CM	Diagnosis
655.80	Other known or suspected fetal abnormality, not elsewhere classified, affecting management of mother, unspecified as to episode of care	ICD-9-CM	Diagnosis
655.81	Other known or suspected fetal abnormality, not elsewhere classified, affecting management of mother, delivery	ICD-9-CM	Diagnosis
655.83	Other known or suspected fetal abnormality, not elsewhere classified, affecting management of mother, antepartum condition or complication	ICD-9-CM	Diagnosis
655.9	Unspecified fetal abnormality affecting management of mother	ICD-9-CM	Diagnosis
655.90	Unspecified fetal abnormality affecting management of mother, unspecified as to episode of care	ICD-9-CM	Diagnosis
655.91	Unspecified fetal abnormality affecting management of mother, delivery	ICD-9-CM	Diagnosis

cder\_mpl2r\_wp011 Page 111 of 259



Code	Description	Code Type	Code Category
655.93	Unspecified fetal abnormality affecting management of mother, antepartum condition or complication	ICD-9-CM	Diagnosis
656	Other known or suspected fetal and placental problems affecting management of mother	ICD-9-CM	Diagnosis
656.0	Fetal-maternal hemorrhage affecting management of mother	ICD-9-CM	Diagnosis
656.00	Fetal-maternal hemorrhage, unspecified as to episode of care in pregnancy	ICD-9-CM	Diagnosis
656.01	Fetal-maternal hemorrhage, with delivery	ICD-9-CM	Diagnosis
656.03	Fetal-maternal hemorrhage, antepartum condition or complication	ICD-9-CM	Diagnosis
656.1	Rhesus isoimmunization affecting management of mother	ICD-9-CM	Diagnosis
656.10	Rhesus isoimmunization unspecified as to episode of care in pregnancy	ICD-9-CM	Diagnosis
656.11	Rhesus isoimmunization affecting management of mother, delivered	ICD-9-CM	Diagnosis
656.13	Rhesus isoimmunization affecting management of mother, antepartum condition	ICD-9-CM	Diagnosis
656.2	Isoimmunization from other and unspecified blood-group incompatibility affecting management of mother	ICD-9-CM	Diagnosis
656.20	Isoimmunization from other and unspecified blood-group incompatibility, unspecified as to episode of care in pregnancy	ICD-9-CM	Diagnosis
656.21	Isoimmunization from other and unspecified blood-group incompatibility, affecting management of mother, delivered	ICD-9-CM	Diagnosis
656.23	Isoimmunization from other and unspecified blood-group incompatibility, affecting management of mother, antepartum	ICD-9-CM	Diagnosis
656.3	Fetal distress affecting management of mother	ICD-9-CM	Diagnosis
656.30	Fetal distress affecting management of mother, unspecified as to episode of care	ICD-9-CM	Diagnosis
656.31	Fetal distress affecting management of mother, delivered	ICD-9-CM	Diagnosis
656.33	Fetal distress affecting management of mother, antepartum	ICD-9-CM	Diagnosis
656.4	Intrauterine death affecting management of mother	ICD-9-CM	Diagnosis
656.40	Intrauterine death affecting management of mother, unspecified as to episode of care	ICD-9-CM	Diagnosis
656.41	Intrauterine death affecting management of mother, delivered	ICD-9-CM	Diagnosis
656.43	Intrauterine death affecting management of mother, antepartum	ICD-9-CM	Diagnosis
656.5	Poor fetal growth affecting management of mother	ICD-9-CM	Diagnosis
656.50	Poor fetal growth, affecting management of mother, unspecified as to episode of care	ICD-9-CM	Diagnosis
656.51	Poor fetal growth, affecting management of mother, delivered	ICD-9-CM	Diagnosis
656.53	Poor fetal growth, affecting management of mother, antepartum condition or complication	ICD-9-CM	Diagnosis
656.6	Excessive fetal growth affecting management of mother	ICD-9-CM	Diagnosis
656.60	Excessive fetal growth affecting management of mother, unspecified as to episode of care	ICD-9-CM	Diagnosis
656.61	Excessive fetal growth affecting management of mother, delivered	ICD-9-CM	Diagnosis
656.63	Excessive fetal growth affecting management of mother, antepartum	ICD-9-CM	Diagnosis
656.7	Other placental conditions affecting management of mother	ICD-9-CM	Diagnosis

cder\_mpl2r\_wp011 Page 112 of 259



Code	Description	Code Type	Code Category
656.70	Other placental conditions affecting management of mother, unspecified as to	ICD-9-CM	Diagnosis
	episode of care		
656.71	Other placental conditions affecting management of mother, delivered	ICD-9-CM	Diagnosis
656.73	Other placental conditions affecting management of mother, antepartum	ICD-9-CM	Diagnosis
656.8	Other specified fetal and placental problems affecting management of mother	ICD-9-CM	Diagnosis
656.80	Other specified fetal and placental problems affecting management of mother, unspecified as to episode of care	ICD-9-CM	Diagnosis
656.81	Other specified fetal and placental problems affecting management of mother, delivered	ICD-9-CM	Diagnosis
656.83	Other specified fetal and placental problems affecting management of mother, antepartum	ICD-9-CM	Diagnosis
656.9	Unspecified fetal and placental problem affecting management of mother	ICD-9-CM	Diagnosis
656.90	Unspecified fetal and placental problem affecting management of mother, unspecified as to episode of care	ICD-9-CM	Diagnosis
656.91	Unspecified fetal and placental problem affecting management of mother, delivered	ICD-9-CM	Diagnosis
656.93	Unspecified fetal and placental problem affecting management of mother, antepartum	ICD-9-CM	Diagnosis
657	Polyhydramnios	ICD-9-CM	Diagnosis
657.0	Polyhydramnios	ICD-9-CM	Diagnosis
657.00	Polyhydramnios, unspecified as to episode of care	ICD-9-CM	Diagnosis
657.01	Polyhydramnios, with delivery	ICD-9-CM	Diagnosis
657.03	Polyhydramnios, antepartum complication	ICD-9-CM	Diagnosis
658	Other problems associated with amniotic cavity and membranes	ICD-9-CM	Diagnosis
658.0	Oligohydramnios	ICD-9-CM	Diagnosis
658.00	Oligohydramnios, unspecified as to episode of care	ICD-9-CM	Diagnosis
658.01	Oligohydramnios, delivered	ICD-9-CM	Diagnosis
658.03	Oligohydramnios, antepartum	ICD-9-CM	Diagnosis
658.1	Premature rupture of membranes in pregnancy	ICD-9-CM	Diagnosis
658.10	Premature rupture of membranes in pregnancy, unspecified as to episode of care	ICD-9-CM	Diagnosis
658.11	Premature rupture of membranes in pregnancy, delivered	ICD-9-CM	Diagnosis
658.13	Premature rupture of membranes in pregnancy, antepartum	ICD-9-CM	Diagnosis
658.2	Delayed delivery after spontaneous or unspecified rupture of membranes	ICD-9-CM	Diagnosis
658.20	Delayed delivery after spontaneous or unspecified rupture of membranes, unspecified as to episode of care	ICD-9-CM	Diagnosis
658.21	Delayed delivery after spontaneous or unspecified rupture of membranes, delivered	ICD-9-CM	Diagnosis
658.23	Delayed delivery after spontaneous or unspecified rupture of membranes, antepartum	ICD-9-CM	Diagnosis
658.3	Delayed delivery after artificial rupture of membranes	ICD-9-CM	Diagnosis
658.30	Delayed delivery after artificial rupture of membranes, unspecified as to episode of care	ICD-9-CM	Diagnosis

cder\_mpl2r\_wp011 Page 113 of 259



Code	Description	Code Type	Code Category
658.31	Delayed delivery after artificial rupture of membranes, delivered	ICD-9-CM	Diagnosis
658.33	Delayed delivery after artificial rupture of membranes, antepartum	ICD-9-CM	Diagnosis
658.4	Infection of amniotic cavity	ICD-9-CM	Diagnosis
658.40	Infection of amniotic cavity, unspecified as to episode of care	ICD-9-CM	Diagnosis
658.41	Infection of amniotic cavity, delivered	ICD-9-CM	Diagnosis
658.43	Infection of amniotic cavity, antepartum	ICD-9-CM	Diagnosis
658.8	Other problems associated with amniotic cavity and membranes	ICD-9-CM	Diagnosis
658.80	Other problem associated with amniotic cavity and membranes, unspecified as to episode of care	ICD-9-CM	Diagnosis
658.81	Other problem associated with amniotic cavity and membranes, delivered	ICD-9-CM	Diagnosis
658.83	Other problem associated with amniotic cavity and membranes, antepartum	ICD-9-CM	Diagnosis
658.9	Unspecified problem associated with amniotic cavity and membranes	ICD-9-CM	Diagnosis
658.90	Unspecified problem associated with amniotic cavity and membranes, unspecified as to episode of care	ICD-9-CM	Diagnosis
658.91	Unspecified problem associated with amniotic cavity and membranes, delivered	ICD-9-CM	Diagnosis
658.93	Unspecified problem associated with amniotic cavity and membranes, antepartum	ICD-9-CM	Diagnosis
659	Other indications for care or intervention related to labor and delivery, not elsewhere classified	ICD-9-CM	Diagnosis
659.0	Failed mechanical induction of labor	ICD-9-CM	Diagnosis
659.00	Failed mechanical induction of labor, unspecified as to episode of care	ICD-9-CM	Diagnosis
659.01	Failed mechanical induction of labor, delivered	ICD-9-CM	Diagnosis
659.03	Failed mechanical induction of labor, antepartum	ICD-9-CM	Diagnosis
659.1	Failed medical or unspecified induction of labor	ICD-9-CM	Diagnosis
659.10	Failed medical or unspecified induction of labor, unspecified as to episode of care	ICD-9-CM	Diagnosis
659.11	Failed medical or unspecified induction of labor, delivered	ICD-9-CM	Diagnosis
659.13	Failed medical or unspecified induction of labor, antepartum	ICD-9-CM	Diagnosis
659.2	Maternal pyrexia during labor, unspecified	ICD-9-CM	Diagnosis
659.20	Unspecified maternal pyrexia during labor, unspecified as to episode of care	ICD-9-CM	Diagnosis
659.21	Unspecified maternal pyrexia during labor, delivered	ICD-9-CM	Diagnosis
659.23	Unspecified maternal pyrexia, antepartum	ICD-9-CM	Diagnosis
659.3	Generalized infection during labor	ICD-9-CM	Diagnosis
659.30	Generalized infection during labor, unspecified as to episode of care	ICD-9-CM	Diagnosis
659.31	Generalized infection during labor, delivered	ICD-9-CM	Diagnosis
659.33	Generalized infection during labor, antepartum	ICD-9-CM	Diagnosis
659.4	Grand multiparity, with current pregnancy	ICD-9-CM	Diagnosis
659.40	Grand multiparity with current pregnancy, unspecified as to episode of care	ICD-9-CM	Diagnosis
659.41	Grand multiparity, delivered, with or without mention of antepartum condition	ICD-9-CM	Diagnosis
659.43	Grand multiparity with current pregnancy, antepartum	ICD-9-CM	Diagnosis
659.5	Elderly primigravida	ICD-9-CM	Diagnosis

cder\_mpl2r\_wp011 Page 114 of 259



Code	Description	Code Type	Code Category
659.50	Elderly primigravida, unspecified as to episode of care	ICD-9-CM	Diagnosis
659.51	Elderly primigravida, delivered	ICD-9-CM	Diagnosis
659.53	Elderly primigravida, antepartum	ICD-9-CM	Diagnosis
659.6	Elderly multigravida	ICD-9-CM	Diagnosis
659.60	Elderly multigravida, unspecified as to episode of care or not applicable	ICD-9-CM	Diagnosis
659.61	Elderly multigravida, delivered, with mention of antepartum condition	ICD-9-CM	Diagnosis
659.63	Elderly multigravida, with antepartum condition or complication	ICD-9-CM	Diagnosis
659.7	Abnormality in fetal heart rate or rhythm	ICD-9-CM	Diagnosis
659.70	Abnormality in fetal heart rate or rhythm, unspecified as to episode of care or not applicable	ICD-9-CM	Diagnosis
659.71	Abnormality in fetal heart rate or rhythm, delivered, with or without mention of antepartum condition	ICD-9-CM	Diagnosis
659.73	Abnormality in fetal heart rate or rhythm, antepartum condition or complication	ICD-9-CM	Diagnosis
659.8	Other specified indications for care or intervention related to labor and delivery	ICD-9-CM	Diagnosis
659.80	Other specified indication for care or intervention related to labor and delivery, unspecified as to episode of care	ICD-9-CM	Diagnosis
659.81	Other specified indication for care or intervention related to labor and delivery, delivered	ICD-9-CM	Diagnosis
659.83	Other specified indication for care or intervention related to labor and delivery, antepartum	ICD-9-CM	Diagnosis
659.9	Unspecified indication for care or intervention related to labor and delivery	ICD-9-CM	Diagnosis
659.90	Unspecified indication for care or intervention related to labor and delivery, unspecified as to episode of care	ICD-9-CM	Diagnosis
659.91	Unspecified indication for care or intervention related to labor and delivery, delivered	ICD-9-CM	Diagnosis
659.93	Unspecified indication for care or intervention related to labor and delivery, antepartum	ICD-9-CM	Diagnosis
660	Obstructed labor	ICD-9-CM	Diagnosis
660.0	Obstruction caused by malposition of fetus at onset of labor	ICD-9-CM	Diagnosis
660.00	Obstruction caused by malposition of fetus at onset of labor, unspecified as to episode of care	ICD-9-CM	Diagnosis
660.01	Obstruction caused by malposition of fetus at onset of labor, delivered	ICD-9-CM	Diagnosis
660.03	Obstruction caused by malposition of fetus at onset of labor, antepartum	ICD-9-CM	Diagnosis
660.1	Obstruction by bony pelvis during labor and delivery	ICD-9-CM	Diagnosis
660.10	Obstruction by bony pelvis during labor and delivery, unspecified as to episode of care	ICD-9-CM	Diagnosis
660.11	Obstruction by bony pelvis during labor and delivery, delivered	ICD-9-CM	Diagnosis
660.13	Obstruction by bony pelvis during labor and delivery, antepartum	ICD-9-CM	Diagnosis
660.2	Obstruction by abnormal pelvic soft tissues during labor and delivery	ICD-9-CM	Diagnosis
660.20	Obstruction by abnormal pelvic soft tissues during labor and delivery, unspecified as to episode of care	ICD-9-CM	Diagnosis

cder\_mpl2r\_wp011 Page 115 of 259



Code	Description	Code Type	Code Category
660.21	Obstruction by abnormal pelvic soft tissues during labor and delivery, delivered	ICD-9-CM	Diagnosis
660.23	Obstruction by abnormal pelvic soft tissues during labor and delivery, antepartum	ICD-9-CM	Diagnosis
660.3	Deep transverse arrest and persistent occipitoposterior position during labor and delivery	ICD-9-CM	Diagnosis
660.20	Deep transverse arrest and persistent occipitoposterior position during labor and	ICD 0 CM	Diagnosis
660.30	delivery, unspecified as to episode of care	ICD-9-CM	Diagnosis
660.31	Deep transverse arrest and persistent occipitoposterior position during labor and	ICD-9-CM	Diagnosis
	deliver, delivered		g
660.33	Deep transverse arrest and persistent occipitoposterior position during labor and	ICD-9-CM	Diagnosis
	delivery, antepartum		
660.4	Shoulder (girdle) dystocia during labor and delivery	ICD-9-CM	Diagnosis
660.40	Shoulder (girdle) dystocia during labor and delivery, unspecified as to episode of	ICD-9-CM	Diagnosis
	care		
660.41	Shoulder (girdle) dystocia during labor and deliver, delivered	ICD-9-CM	Diagnosis
660.43	Shoulder (girdle) dystocia during labor and delivery, antepartum	ICD-9-CM	Diagnosis
660.5	Locked twins	ICD-9-CM	Diagnosis
660.50	Locked twins during labor and delivery, unspecified as to episode of care in	ICD-9-CM	Diagnosis
	pregnancy		
660.51	Locked twins, delivered	ICD-9-CM	Diagnosis
660.53	Locked twins, antepartum	ICD-9-CM	Diagnosis
660.6	Unspecified failed trial of labor	ICD-9-CM	Diagnosis
660.60	Unspecified failed trial of labor, unspecified as to episode	ICD-9-CM	Diagnosis
660.61	Unspecified failed trial of labor, delivered	ICD-9-CM	Diagnosis
660.63	Unspecified failed trial of labor, antepartum	ICD-9-CM	Diagnosis
660.7	Unspecified failed forceps or vacuum extractor	ICD-9-CM	Diagnosis
660.70	Unspecified failed forceps or vacuum extractor, unspecified as to episode of care	ICD-9-CM	Diagnosis
660.71	Unapposition failed forecase as year year and extractor, delivered	ICD 0 CM	Diagnosis
	Unspecified failed forceps or vacuum extractor, delivered Failed forceps or vacuum extractor, unspecified, antepartum	ICD-9-CM	Diagnosis
660.73 660.8	Other causes of obstructed labor	ICD-9-CM ICD-9-CM	Diagnosis
660.80	Other causes of obstructed labor, unspecified as to episode of care	ICD-9-CIVI	Diagnosis Diagnosis
660.81	Other causes of obstructed labor, delivered	ICD-9-CIVI	Diagnosis
660.83	Other causes of obstructed labor, antepartum	ICD-9-CM	Diagnosis
660.9	Unspecified obstructed labor	ICD-9-CM	Diagnosis
660.90	Unspecified obstructed labor, unspecified as to episode of care	ICD-9-CM	Diagnosis
660.91	Unspecified obstructed labor, with delivery	ICD-9-CM	Diagnosis
660.93	Unspecified obstructed labor, antepartum	ICD-9-CM	Diagnosis
661	Abnormality of forces of labor	ICD-9-CM	Diagnosis
661.0	Primary uterine inertia	ICD-9-CIVI	Diagnosis
661.00	Primary uterine inertia, unspecified as to episode of care	ICD-9-CIVI	Diagnosis
661.01	Primary uterine inertia, with delivery	ICD-9-CIVI	Diagnosis
661.03	Primary uterine inertia, antepartum	ICD-9-CIVI	Diagnosis
001.03	ramary accome mercia, antepartam	ICD J-CIVI	Piagilosis

cder\_mpl2r\_wp011 Page 116 of 259



Code	Description	Code Type	Code Category
661.1	Secondary uterine inertia	ICD-9-CM	Diagnosis
661.10	Secondary uterine inertia, unspecified as to episode of care	ICD-9-CM	Diagnosis
661.11	Secondary uterine inertia, with delivery	ICD-9-CM	Diagnosis
661.13	Secondary uterine inertia, antepartum	ICD-9-CM	Diagnosis
661.2	Other and unspecified uterine inertia	ICD-9-CM	Diagnosis
661.20	Other and unspecified uterine inertia, unspecified as to episode of care	ICD-9-CM	Diagnosis
661.21	Other and unspecified uterine inertia, with delivery	ICD-9-CM	Diagnosis
661.23	Other and unspecified uterine inertia, antepartum	ICD-9-CM	Diagnosis
661.3	Precipitate labor	ICD-9-CM	Diagnosis
661.30	Precipitate labor, unspecified as to episode of care	ICD-9-CM	Diagnosis
661.31	Precipitate labor, with delivery	ICD-9-CM	Diagnosis
661.33	Precipitate labor, antepartum	ICD-9-CM	Diagnosis
661.4	Hypertonic, incoordinate, or prolonged uterine contractions	ICD-9-CM	Diagnosis
661.40	Hypertonic, incoordinate, or prolonged uterine contractions, unspecified as to episode of care	ICD-9-CM	Diagnosis
661.41	Hypertonic, incoordinate, or prolonged uterine contractions, with delivery	ICD-9-CM	Diagnosis
661.43	Hypertonic, incoordinate, or prolonged uterine contractions, antepartum	ICD-9-CM	Diagnosis
661.9	Unspecified abnormality of labor	ICD-9-CM	Diagnosis
661.90	Unspecified abnormality of labor, unspecified as to episode of care	ICD-9-CM	Diagnosis
661.91	Unspecified abnormality of labor, with delivery	ICD-9-CM	Diagnosis
661.93	Unspecified abnormality of labor, antepartum	ICD-9-CM	Diagnosis
662	Long labor	ICD-9-CM	Diagnosis
662.0	Prolonged first stage of labor	ICD-9-CM	Diagnosis
662.00	Prolonged first stage of labor, unspecified as to episode of care	ICD-9-CM	Diagnosis
662.01	Prolonged first stage of labor, delivered	ICD-9-CM	Diagnosis
662.03	Prolonged first stage of labor, antepartum	ICD-9-CM	Diagnosis
662.1	Unspecified prolonged labor	ICD-9-CM	Diagnosis
662.10	Unspecified prolonged labor, unspecified as to episode of care	ICD-9-CM	Diagnosis
662.11	Unspecified prolonged labor, delivered	ICD-9-CM	Diagnosis
662.13	Unspecified prolonged labor, antepartum	ICD-9-CM	Diagnosis
662.2	Prolonged second stage of labor	ICD-9-CM	Diagnosis
662.20	Prolonged second stage of labor, unspecified as to episode of care	ICD-9-CM	Diagnosis
662.21	Prolonged second stage of labor, delivered	ICD-9-CM	Diagnosis
662.23	Prolonged second stage of labor, antepartum	ICD-9-CM	Diagnosis
662.3	Delayed delivery of second twin, triplet, etc.	ICD-9-CM	Diagnosis
662.30	Delayed delivery of second twin, triplet, etc., unspecified as to episode of care	ICD-9-CM	Diagnosis
662.31	Delayed delivery of second twin, triplet, etc., delivered	ICD-9-CM	Diagnosis
662.33	Delayed delivery of second twin, triplet, etc., antepartum	ICD-9-CM	Diagnosis
663	Umbilical cord complications during labor and delivery	ICD-9-CM	Diagnosis
663.0	Prolapse of cord, complicating labor and delivery	ICD-9-CM	Diagnosis
663.00	Prolapse of cord, complicating labor and delivery, unspecified as to episode of care	ICD-9-CM	Diagnosis
663.01	Prolapse of cord, complicating labor and delivery, delivered	ICD-9-CM	Diagnosis

cder\_mpl2r\_wp011 Page 117 of 259



Code	Description	Code Type	Code Category
663.03	Prolapse of cord, complicating labor and delivery, antepartum	ICD-9-CM	Diagnosis
663.1	Cord around neck, with compression, complicating labor and delivery	ICD-9-CM	Diagnosis
663.10	Cord around neck, with compression, complicating labor and delivery, unspecified as to episode of care	ICD-9-CM	Diagnosis
663.11	Cord around neck, with compression, complicating labor and delivery, delivered	ICD-9-CM	Diagnosis
663.13	Cord around neck, with compression, complicating labor and delivery, antepartum	ICD-9-CM	Diagnosis
663.2	Other and unspecified cord entanglement, with compression, complicating labor and delivery	ICD-9-CM	Diagnosis
663.20	Other and unspecified cord entanglement, with compression, complicating labor and delivery, unspecified as to episode of care	ICD-9-CM	Diagnosis
663.21	Other and unspecified cord entanglement, with compression, complicating labor and delivery, delivered	ICD-9-CM	Diagnosis
663.23	Other and unspecified cord entanglement, with compression, complicating labor and delivery, antepartum	ICD-9-CM	Diagnosis
663.3	Other and unspecified cord entanglement, without mention of compression, complicating labor and delivery	ICD-9-CM	Diagnosis
663.30	Other and unspecified cord entanglement, without mention of compression, complicating labor and delivery, unspecified as to episode of care	ICD-9-CM	Diagnosis
663.31	Other and unspecified cord entanglement, without mention of compression, complicating labor and delivery, delivered	ICD-9-CM	Diagnosis
663.33	Other and unspecified cord entanglement, without mention of compression, complicating labor and delivery, antepartum	ICD-9-CM	Diagnosis
663.4	Short cord complicating labor and delivery	ICD-9-CM	Diagnosis
663.40	Short cord complicating labor and delivery, unspecified as to episode of care	ICD-9-CM	Diagnosis
663.41	Short cord complicating labor and delivery, delivered	ICD-9-CM	Diagnosis
663.43	Short cord complicating labor and delivery, antepartum	ICD-9-CM	Diagnosis
663.5	Vasa previa complicating labor and delivery	ICD-9-CM	Diagnosis
663.50	Vasa previa complicating labor and delivery, unspecified as to episode of care	ICD-9-CM	Diagnosis
663.51	Vasa previa complicating labor and delivery, delivered	ICD-9-CM	Diagnosis
663.53	Vasa previa complicating labor and delivery, antepartum	ICD-9-CM	Diagnosis
663.6	Vascular lesions of cord complicating labor and delivery	ICD-9-CM	Diagnosis
663.60	Vascular lesions of cord complicating labor and delivery, unspecified as to episode of care	ICD-9-CM	Diagnosis
663.61	Vascular lesions of cord complicating labor and delivery, delivered	ICD-9-CM	Diagnosis
663.63	Vascular lesions of cord complicating labor and delivery, antepartum	ICD-9-CM	Diagnosis
663.8	Other umbilical cord complications during labor and delivery	ICD-9-CM	Diagnosis
663.80	Other umbilical cord complications during labor and delivery, unspecified as to episode of care	ICD-9-CM	Diagnosis
663.81	Other umbilical cord complications during labor and delivery, delivered	ICD-9-CM	Diagnosis
663.83	Other umbilical cord complications during labor and delivery, antepartum	ICD-9-CM	Diagnosis
663.9	Unspecified umbilical cord complication during labor and delivery	ICD-9-CM	Diagnosis

cder\_mpl2r\_wp011 Page 118 of 259



Code	Description	Code Type	Code Category
663.90	Unspecified umbilical cord complication during labor and delivery, unspecified as to	ICD-9-CM	Diagnosis
	episode of care		
663.91	Unspecified umbilical cord complication during labor and delivery, delivered	ICD-9-CM	Diagnosis
663.93	Unspecified umbilical cord complication during labor and delivery, antepartum	ICD-9-CM	Diagnosis
664	Trauma to perineum and vulva during delivery	ICD-9-CM	Diagnosis
664.0	First-degree perineal laceration during delivery	ICD-9-CM	Diagnosis
664.00	First-degree perineal laceration, unspecified as to episode of care in pregnancy	ICD-9-CM	Diagnosis
664.01	First-degree perineal laceration, with delivery	ICD-9-CM	Diagnosis
664.04			=
664.1	First-degree perineal laceration, postpartum condition or complication	ICD-9-CM	Diagnosis
	Second-degree perineal laceration during delivery	ICD-9-CM	Diagnosis
664.10	Second-degree perineal laceration, unspecified as to episode of care in pregnancy	ICD-9-CM	Diagnosis
664.11	Second-degree perineal laceration, with delivery	ICD-9-CM	Diagnosis
664.14	Second-degree perineal laceration, postpartum condition or complication	ICD-9-CM	Diagnosis
664.2	Third-degree perineal laceration during delivery	ICD-9-CM	Diagnosis
664.20	Third-degree perineal laceration, unspecified as to episode of care in pregnancy	ICD-9-CM	Diagnosis
			J
664.21	Third-degree perineal laceration, with delivery	ICD-9-CM	Diagnosis
664.24	Third-degree perineal laceration, postpartum condition or complication	ICD-9-CM	Diagnosis
664.3	Fourth-degree perineal laceration during delivery	ICD-9-CM	Diagnosis
664.30	Fourth-degree perineal laceration, unspecified as to episode of care in pregnancy	ICD-9-CM	Diagnosis
664.31	Fourth-degree perineal laceration, with delivery	ICD-9-CM	Diagnosis
664.34	Fourth-degree perineal laceration, postpartum condition or complication	ICD-9-CM	Diagnosis
664.4	Unspecified perineal laceration during delivery	ICD-9-CM	Diagnosis
664.40	Unspecified perineal laceration, unspecified as to episode of care in pregnancy	ICD-9-CM	Diagnosis
664.41	Unspecified perineal laceration, with delivery	ICD-9-CM	Diagnosis
664.44	Unspecified perineal laceration, postpartum condition or complication	ICD-9-CM	Diagnosis
664.5	Vulvar and perineal hematoma during delivery	ICD-9-CM	Diagnosis
664.50	Vulvar and perineal hematoma, unspecified as to episode of care in pregnancy	ICD-9-CM	Diagnosis
664 = 4		100.0.014	<b>5</b>
664.51	Vulvar and perineal hematoma, with delivery	ICD-9-CM	Diagnosis
664.54	Vulvar and perineal hematoma, postpartum condition or complication	ICD-9-CM	Diagnosis
664.6	Anal sphincter tear complicating delivery, not associated with third-degree perineal laceration	ICD-9-CM	Diagnosis
664.60	Anal sphincter tear complicating delivery, not associated with third-degree perineal	ICD-9-CM	Diagnosis
664.61	laceration, unspecified as to episode of care or not applicable	ICD 0 CN4	Diagnosis
664.61	Anal sphincter tear complicating delivery, not associated with third-degree perineal	ICD-9-CIVI	Diagnosis
	laceration, delivered, with or without mention of antepartum condition		

cder\_mpl2r\_wp011 Page 119 of 259



Code	Description	Code Type	Code Category
664.64	Anal sphincter tear complicating delivery, not associated with third-degree perineal	ICD-9-CM	Diagnosis
	laceration, postpartum condition or complication		
664.8	Other specified trauma to perineum and vulva during delivery	ICD-9-CM	Diagnosis
664.80	Other specified trauma to perineum and vulva, unspecified as to episode of care in	ICD-9-CM	Diagnosis
	pregnancy		
664.81	Other specified trauma to perineum and vulva, with delivery	ICD-9-CM	Diagnosis
664.84	Other specified trauma to perineum and vulva, postpartum condition or complication	ICD-9-CM	Diagnosis
664.9	Unspecified trauma to perineum and vulva during delivery	ICD-9-CM	Diagnosis
664.90	Unspecified trauma to perineum and vulva, unspecified as to episode of care in pregnancy	ICD-9-CM	Diagnosis
664.91	Unspecified trauma to perineum and vulva, with delivery	ICD-9-CM	Diagnosis
664.94	Unspecified trauma to perineum and vulva, postpartum condition or complication	ICD-9-CM	Diagnosis
			_
665	Other obstetrical trauma	ICD-9-CM	Diagnosis
665.0	Rupture of uterus before onset of labor	ICD-9-CM	Diagnosis
665.00	Rupture of uterus before onset of labor, unspecified as to episode of care	ICD-9-CM	Diagnosis
665.01	Rupture of uterus before onset of labor, with delivery	ICD-9-CM	Diagnosis
665.03	Rupture of uterus before onset of labor, antepartum	ICD-9-CM	Diagnosis
665.1	Rupture of uterus during and after labor	ICD-9-CM	Diagnosis
665.10	Rupture of uterus during labor, unspecified as to episode	ICD-9-CM	Diagnosis
665.11	Rupture of uterus during labor, with delivery	ICD-9-CM	Diagnosis
665.2	Obstetrical inversion of uterus	ICD-9-CM	Diagnosis
665.20	Inversion of uterus, unspecified as to episode of care in pregnancy	ICD-9-CM	Diagnosis
665.22	Inversion of uterus, delivered with postpartum complication	ICD-9-CM	Diagnosis
665.24	Inversion of uterus, postpartum condition or complication	ICD-9-CM	Diagnosis
665.3	Obstetrical laceration of cervix	ICD-9-CM	Diagnosis
665.30	Laceration of cervix, unspecified as to episode of care in pregnancy	ICD-9-CM	Diagnosis
665.31	Laceration of cervix, with delivery	ICD-9-CM	Diagnosis
665.34	Laceration of cervix, postpartum condition or complication	ICD-9-CM	Diagnosis
665.4	High vaginal laceration during and after labor	ICD-9-CM	Diagnosis
665.40	High vaginal laceration, unspecified as to episode of care in pregnancy	ICD-9-CM	Diagnosis
665.41	High vaginal laceration, with delivery	ICD-9-CM	Diagnosis
665.44	High vaginal laceration, postpartum condition or complication	ICD-9-CM	Diagnosis
665.5	Other obstetrical injury to pelvic organs	ICD-9-CM	Diagnosis
665.50	Other injury to pelvic organs, unspecified as to episode of care in pregnancy	ICD-9-CM	Diagnosis
665.51	Other injury to pelvic organs, with delivery	ICD-9-CM	Diagnosis
665.54	Other injury to pelvic organs, postpartum condition or complication	ICD-9-CM	Diagnosis
665.6	Obstetrical damage to pelvic joints and ligaments	ICD-9-CM	Diagnosis
665.60	Damage to pelvic joints and ligaments, unspecified as to episode of care in pregnancy	ICD-9-CM	Diagnosis
665.61	Damage to pelvic joints and ligaments, with delivery	ICD-9-CM	Diagnosis
665.64	Damage to pelvic joints and ligaments, postpartum condition or complication	ICD-9-CM	Diagnosis

cder\_mpl2r\_wp011 Page 120 of 259



Code	Description	Code Type	Code Category
665.7	Obstetrical pelvic hematoma	ICD-9-CM	Diagnosis
665.70	Pelvic hematoma, unspecified as to episode of care	ICD-9-CM	Diagnosis
665.71	Pelvic hematoma, with delivery	ICD-9-CM	Diagnosis
665.72	Pelvic hematoma, delivered with postpartum complication	ICD-9-CM	Diagnosis
665.74	Pelvic hematoma, postpartum condition or complication	ICD-9-CM	Diagnosis
665.8	Other specified obstetrical trauma	ICD-9-CM	Diagnosis
665.80	Other specified obstetrical trauma, unspecified as to episode of care	ICD-9-CM	Diagnosis
665.81	Other specified obstetrical trauma, with delivery	ICD-9-CM	Diagnosis
665.82	Other specified obstetrical trauma, delivered, with postpartum	ICD-9-CM	Diagnosis
665.83	Other specified obstetrical trauma, antepartum	ICD-9-CM	Diagnosis
665.84	Other specified obstetrical trauma, postpartum condition or complication	ICD-9-CM	Diagnosis
665.9	Unspecified obstetrical trauma	ICD-9-CM	Diagnosis
665.90	Unspecified obstetrical trauma, unspecified as to episode of care	ICD-9-CM	Diagnosis
665.91	Unspecified obstetrical trauma, with delivery	ICD-9-CM	Diagnosis
665.92	Unspecified obstetrical trauma, delivered, with postpartum complication	ICD-9-CM	Diagnosis
665.93	Unspecified obstetrical trauma, antepartum	ICD-9-CM	Diagnosis
665.94	Unspecified obstetrical trauma, postpartum condition or complication	ICD-9-CM	Diagnosis
666	Postpartum hemorrhage	ICD-9-CM	Diagnosis
666.0	Third-stage postpartum hemorrhage	ICD-9-CM	Diagnosis
666.00	Third-stage postpartum hemorrhage, unspecified as to episode of care	ICD-9-CM	Diagnosis
666.02	Third-stage postpartum hemorrhage, with delivery	ICD-9-CM	Diagnosis
666.04	Third-stage postpartum hemorrhage, postpartum condition or complication	ICD-9-CM	Diagnosis
666.1	Other immediate postpartum hemorrhage	ICD-9-CM	Diagnosis
666.10	Other immediate postpartum hemorrhage, unspecified as to episode of care	ICD-9-CM	Diagnosis
666.12	Other immediate postpartum hemorrhage, with delivery	ICD-9-CM	Diagnosis
666.14	Other immediate postpartum hemorrhage, postpartum condition or complication	ICD-9-CM	Diagnosis
666.2	Delayed and secondary postpartum hemorrhage	ICD-9-CM	Diagnosis
666.20	Delayed and secondary postpartum hemorrhage, unspecified as to episode of care	ICD-9-CM	Diagnosis
666.22	Delayed and secondary postpartum hemorrhage, with delivery	ICD-9-CM	Diagnosis
666.24	Delayed and secondary postpartum hemorrhage, postpartum condition or complication	ICD-9-CM	Diagnosis
666.3	Postpartum coagulation defects	ICD-9-CM	Diagnosis
666.30	Postpartum coagulation defects, unspecified as to episode of care	ICD-9-CM	Diagnosis
666.32	Postpartum coagulation defects, with delivery	ICD-9-CM	Diagnosis
666.34	Postpartum coagulation defects, postpartum condition or complication	ICD-9-CM	Diagnosis
667	Retained placenta or membranes, without hemorrhage	ICD-9-CM	Diagnosis
667.0	Retained placenta without hemorrhage	ICD-9-CM	Diagnosis
667.00	Retained placenta without hemorrhage, unspecified as to episode of care	ICD-9-CM	Diagnosis
667.02	Retained placenta without hemorrhage, with delivery, with mention of postpartum complication	ICD-9-CM	Diagnosis
667.04	Retained placenta without hemorrhage, postpartum condition or complication	ICD-9-CM	Diagnosis

cder\_mpl2r\_wp011 Page 121 of 259



Code	Description	Code Type	Code Category
667.1	Retained portions of placenta or membranes, without hemorrhage	ICD-9-CM	Diagnosis
667.10	Retained portions of placenta or membranes, without hemorrhage, unspecified as to episode of care	ICD-9-CM	Diagnosis
667.12	Retained portions of placenta or membranes, without hemorrhage, delivered, with mention of postpartum complication	ICD-9-CM	Diagnosis
667.14	Retained portions of placenta or membranes, without hemorrhage, postpartum condition or complication	ICD-9-CM	Diagnosis
668	Complications of the administration of anesthetic or other sedation in labor and delivery	ICD-9-CM	Diagnosis
668.0	Pulmonary complications of the administration of anesthesia or other sedation in labor and delivery	ICD-9-CM	Diagnosis
668.00	Pulmonary complications of the administration of anesthesia or other sedation in labor and delivery, unspecified as to episode of care	ICD-9-CM	Diagnosis
668.01	Pulmonary complications of the administration of anesthesia or other sedation in labor and delivery, delivered	ICD-9-CM	Diagnosis
668.02	Pulmonary complications of the administration of anesthesia or other sedation in labor and delivery, delivered, with mention of postpartum complication	ICD-9-CM	Diagnosis
668.03	Pulmonary complications of the administration of anesthesia or other sedation in labor and delivery, antepartum	ICD-9-CM	Diagnosis
668.04	Pulmonary complications of the administration of anesthesia or other sedation in labor and delivery, postpartum condition or complication	ICD-9-CM	Diagnosis
668.1	Cardiac complications of the administration of anesthesia or other sedation in labor and delivery	ICD-9-CM	Diagnosis
668.10	Cardiac complications of the administration of anesthesia or other sedation in labor and delivery, unspecified as to episode of care	ICD-9-CM	Diagnosis
668.11	Cardiac complications of the administration of anesthesia or other sedation in labor and delivery, delivered	ICD-9-CM	Diagnosis
668.12	Cardiac complications of the administration of anesthesia or other sedation in labor and delivery, delivered, with mention of postpartum complication	ICD-9-CM	Diagnosis
668.13	Cardiac complications of the administration of anesthesia or other sedation in labor and delivery, antepartum	ICD-9-CM	Diagnosis
668.14	Cardiac complications of the administration of anesthesia or other sedation in labor and delivery, postpartum condition or complication	ICD-9-CM	Diagnosis
668.2	Central nervous system complications of the administration of anesthesia or other sedation in labor and delivery	ICD-9-CM	Diagnosis
668.20	Central nervous system complications of the administration of anesthesia or other sedation in labor and delivery, unspecified as to episode of care	ICD-9-CM	Diagnosis
668.21	Central nervous system complications of the administration of anesthesia or other sedation in labor and delivery, delivered	ICD-9-CM	Diagnosis
668.22	Central nervous system complications of the administration of anesthesia or other sedation in labor and delivery, delivered, with mention of postpartum complication	ICD-9-CM	Diagnosis

cder\_mpl2r\_wp011 Page 122 of 259



Code	Description	Code Type	Code Category
668.23	Central nervous system complications of the administration of anesthesia or other sedation in labor and delivery, antepartum	ICD-9-CM	Diagnosis
668.24	Central nervous system complications of the administration of anesthesia or other sedation in labor and delivery, postpartum condition or complication	ICD-9-CM	Diagnosis
668.8	Other complications of the administration of anesthesia or other sedation in labor and delivery	ICD-9-CM	Diagnosis
668.80	Other complications of the administration of anesthesia or other sedation in labor and delivery, unspecified as to episode of care	ICD-9-CM	Diagnosis
668.81	Other complications of the administration of anesthesia or other sedation in labor and delivery, delivered	ICD-9-CM	Diagnosis
668.82	Other complications of the administration of anesthesia or other sedation in labor and delivery, delivered, with mention of postpartum complication	ICD-9-CM	Diagnosis
668.83	Other complications of the administration of anesthesia or other sedation in labor and delivery, antepartum	ICD-9-CM	Diagnosis
668.84	Other complications of the administration of anesthesia or other sedation in labor and delivery, postpartum condition or complication	ICD-9-CM	Diagnosis
668.9	Unspecified complication of the administration of anesthesia or other sedation in labor and delivery	ICD-9-CM	Diagnosis
668.90	Unspecified complication of the administration of anesthesia or other sedation in labor and delivery, unspecified as to episode of care	ICD-9-CM	Diagnosis
668.91	Unspecified complication of the administration of anesthesia or other sedation in labor and delivery, delivered	ICD-9-CM	Diagnosis
668.92	Unspecified complication of the administration of anesthesia or other sedation in labor and delivery, delivered, with mention of postpartum complication	ICD-9-CM	Diagnosis
668.93	Unspecified complication of the administration of anesthesia or other sedation in labor and delivery, antepartum	ICD-9-CM	Diagnosis
668.94	Unspecified complication of the administration of anesthesia or other sedation in labor and delivery, postpartum condition or complication	ICD-9-CM	Diagnosis
669	Other complications of labor and delivery, not elsewhere classified	ICD-9-CM	Diagnosis
669.0	Maternal distress	ICD-9-CM	Diagnosis
669.00	Maternal distress complicating labor and delivery, unspecified as to episode of care	ICD-9-CM	Diagnosis
669.01	Maternal distress, with delivery, with or without mention of antepartum condition	ICD-9-CM	Diagnosis
669.02	Maternal distress, with delivery, with mention of postpartum complication	ICD-9-CM	Diagnosis
669.03	Maternal distress complicating labor and delivery, antepartum condition or complication	ICD-9-CM	Diagnosis
669.04	Maternal distress complicating labor and delivery, postpartum condition or complication	ICD-9-CM	Diagnosis
669.1	Shock during or following labor and delivery	ICD-9-CM	Diagnosis
669.10	Shock during or following labor and delivery, unspecified as to episode of care	ICD-9-CM	Diagnosis

cder\_mpl2r\_wp011 Page 123 of 259



Code	Description	Code Type	Code Category
669.11	Shock during or following labor and delivery, with delivery, with or without mention of antepartum condition	ICD-9-CM	Diagnosis
669.12	Shock during or following labor and delivery, with delivery, with mention of postpartum complication	ICD-9-CM	Diagnosis
669.13	Shock during or following labor and delivery, antepartum shock	ICD-9-CM	Diagnosis
669.14	Shock during or following labor and delivery, postpartum condition or complication	ICD-9-CM	Diagnosis
669.2	Maternal hypotension syndrome	ICD-9-CM	Diagnosis
669.20	Maternal hypotension syndrome complicating labor and delivery, unspecified as to episode of care	ICD-9-CM	Diagnosis
669.21	Maternal hypotension syndrome, with delivery, with or without mention of antepartum condition	ICD-9-CM	Diagnosis
669.22	Maternal hypotension syndrome, with delivery, with mention of postpartum complication	ICD-9-CM	Diagnosis
669.23	Maternal hypotension syndrome, antepartum	ICD-9-CM	Diagnosis
669.24	Maternal hypotension syndrome, postpartum condition or complication	ICD-9-CM	Diagnosis
669.3	Acute kidney failure following labor and delivery	ICD-9-CM	Diagnosis
669.30	Acute kidney failure following labor and delivery, unspecified as to episode of care or not applicable	ICD-9-CM	Diagnosis
669.32	Acute kidney failure following labor and delivery, delivered, with mention of postpartum complication	ICD-9-CM	Diagnosis
669.34	Acute kidney failure following labor and delivery, postpartum condition or complication	ICD-9-CM	Diagnosis
669.4	Other complications of obstetrical surgery and procedures	ICD-9-CM	Diagnosis
669.40	Other complications of obstetrical surgery and procedures, unspecified as to episode of care	ICD-9-CM	Diagnosis
669.41	Other complications of obstetrical surgery and procedures, with delivery, with or without mention of antepartum condition	ICD-9-CM	Diagnosis
669.42	Other complications of obstetrical surgery and procedures, with delivery, with mention of postpartum complication	ICD-9-CM	Diagnosis
669.43	Other complications of obstetrical surgery and procedures, antepartum condition or complication	ICD-9-CM	Diagnosis
669.44	Other complications of obstetrical surgery and procedures, postpartum condition or complication	ICD-9-CM	Diagnosis
669.5	Forceps or vacuum extractor delivery without mention of indication	ICD-9-CM	Diagnosis
669.50	Forceps or vacuum extractor delivery without mention of indication, unspecified as to episode of care	ICD-9-CM	Diagnosis
669.51	Forceps or vacuum extractor delivery without mention of indication, delivered, with or without mention of antepartum condition	ICD-9-CM	Diagnosis
669.6	Breech extraction, without mention of indication	ICD-9-CM	Diagnosis
669.60	Breech extraction, without mention of indication, unspecified as to episode of care	ICD-9-CM	Diagnosis
669.61	Breech extraction, without mention of indication, delivered, with or without mention of antepartum condition	ICD-9-CM	Diagnosis

cder\_mpl2r\_wp011 Page 124 of 259



Code	Description	Code Type	Code Category
669.7	Cesarean delivery, without mention of indication	ICD-9-CM	Diagnosis
669.70	Cesarean delivery, without mention of indication, unspecified as to episode of care	ICD-9-CM	Diagnosis
669.71	Cesarean delivery, without mention of indication, delivered, with or without mention of antepartum condition	ICD-9-CM	Diagnosis
669.8	Other complications of labor and delivery	ICD-9-CM	Diagnosis
669.80	Other complication of labor and delivery, unspecified as to episode of care	ICD-9-CM	Diagnosis
669.81	Other complication of labor and delivery, delivered, with or without mention of antepartum condition	ICD-9-CM	Diagnosis
669.82	Other complication of labor and delivery, delivered, with mention of postpartum complication	ICD-9-CM	Diagnosis
669.83	Other complication of labor and delivery, antepartum condition or complication	ICD-9-CM	Diagnosis
669.84	Other complication of labor and delivery, postpartum condition or complication	ICD-9-CM	Diagnosis
669.9	Unspecified complication of labor and delivery	ICD-9-CM	Diagnosis
669.90	Unspecified complication of labor and delivery, unspecified as to episode of care	ICD-9-CM	Diagnosis
669.91	Unspecified complication of labor and delivery, with delivery, with or without mention of antepartum condition	ICD-9-CM	Diagnosis
669.92	Unspecified complication of labor and delivery, with delivery, with mention of postpartum complication	ICD-9-CM	Diagnosis
669.93	Unspecified complication of labor and delivery, antepartum condition or complication	ICD-9-CM	Diagnosis
669.94	Unspecified complication of labor and delivery, postpartum condition or complication	ICD-9-CM	Diagnosis
670	Major puerperal infection	ICD-9-CM	Diagnosis
670.0	Major puerperal infection, unspecified	ICD-9-CM	Diagnosis
670.00	Major puerperal infection, unspecified, unspecified as to episode of care or not applicable	ICD-9-CM	Diagnosis
670.02	Major puerperal infection, unspecified, delivered, with mention of postpartum complication	ICD-9-CM	Diagnosis
670.04	Major puerperal infection, unspecified, postpartum condition or complication	ICD-9-CM	Diagnosis
670.1	Puerperal endometritis	ICD-9-CM	Diagnosis
670.10	Puerperal endometritis, unspecified as to episode of care or not applicable	ICD-9-CM	Diagnosis
670.12	Puerperal endometritis, delivered, with mention of postpartum complication	ICD-9-CM	Diagnosis
670.14	Puerperal endometritis, postpartum condition or complication	ICD-9-CM	Diagnosis
670.2	Puerperal sepsis	ICD-9-CM	Diagnosis
670.20	Puerperal sepsis, unspecified as to episode of care or not applicable	ICD-9-CM	Diagnosis
670.22	Puerperal sepsis, delivered, with mention of postpartum complication	ICD-9-CM	Diagnosis
670.24	Puerperal sepsis, postpartum condition or complication	ICD-9-CM	Diagnosis
670.3	Puerperal septic thrombophlebitis	ICD-9-CM	Diagnosis

cder\_mpl2r\_wp011 Page 125 of 259



Code	Description	Code Type	Code Category
670.30	Puerperal septic thrombophlebitis, unspecified as to episode of care or not applicable	ICD-9-CM	Diagnosis
670.32	Puerperal septic thrombophlebitis, delivered, with mention of postpartum complication	ICD-9-CM	Diagnosis
670.34	Puerperal septic thrombophlebitis, postpartum condition or complication	ICD-9-CM	Diagnosis
670.8	Other major puerperal infection	ICD-9-CM	Diagnosis
670.80	Other major puerperal infection, unspecified as to episode of care or not applicable	ICD-9-CM	Diagnosis
670.82	Other major puerperal infection, delivered, with mention of postpartum complication	ICD-9-CM	Diagnosis
670.84	Other major puerperal infection, postpartum condition or complication	ICD-9-CM	Diagnosis
671	Venous complications in pregnancy and the puerperium	ICD-9-CM	Diagnosis
671.0	Varicose veins of legs in pregnancy and the puerperium	ICD-9-CM	Diagnosis
671.00	Varicose veins of legs complicating pregnancy and the puerperium, unspecified as to episode of care	ICD-9-CM	Diagnosis
671.01	Varicose veins of legs, with delivery, with or without mention of antepartum condition	ICD-9-CM	Diagnosis
671.02	Varicose veins of legs, with delivery, with mention of postpartum complication	ICD-9-CM	Diagnosis
671.03	Varicose veins of legs, antepartum	ICD-9-CM	Diagnosis
671.04	Varicose veins of legs, postpartum condition or complication	ICD-9-CM	Diagnosis
671.1	Varicose veins of vulva and perineum in pregnancy and the puerperium	ICD-9-CM	Diagnosis
671.10	Varicose veins of vulva and perineum complicating pregnancy and the puerperium, unspecified as to episode of care	ICD-9-CM	Diagnosis
671.11	Varicose veins of vulva and perineum, with delivery, with or without mention of antepartum condition	ICD-9-CM	Diagnosis
671.12	Varicose veins of vulva and perineum, with delivery, with mention of postpartum complication	ICD-9-CM	Diagnosis
671.13	Varicose veins of vulva and perineum, antepartum	ICD-9-CM	Diagnosis
671.14	Varicose veins of vulva and perineum, postpartum condition or complication	ICD-9-CM	Diagnosis
671.2	Superficial thrombophlebitis in pregnancy and the puerperium	ICD-9-CM	Diagnosis
671.20	Superficial thrombophlebitis complicating pregnancy and the puerperium, unspecified as to episode of care	ICD-9-CM	Diagnosis
671.21	Superficial thrombophlebitis with delivery, with or without mention of antepartum condition	ICD-9-CM	Diagnosis
671.22	Superficial thrombophlebitis with delivery, with mention of postpartum complication	ICD-9-CM	Diagnosis
671.23	Superficial thrombophlebitis, antepartum	ICD-9-CM	Diagnosis
671.24	Superficial thrombophlebitis, postpartum condition or complication	ICD-9-CM	Diagnosis
671.3	Deep phlebothrombosis, antepartum	ICD-9-CM	Diagnosis
671.30	Deep phlebothrombosis, antepartum, unspecified as to episode of care	ICD-9-CM	Diagnosis
671.31	Deep phlebothrombosis, antepartum, with delivery	ICD-9-CM	Diagnosis
671.33	Deep phlebothrombosis, antepartum	ICD-9-CM	Diagnosis

cder\_mpl2r\_wp011 Page 126 of 259



Code	Description	Code Type	Code Category
671.4	Deep phlebothrombosis, postpartum	ICD-9-CM	Diagnosis
671.40	Deep phlebothrombosis, postpartum, unspecified as to episode of care	ICD-9-CM	Diagnosis
671.42	Deep phlebothrombosis, postpartum, with delivery	ICD-9-CM	Diagnosis
671.44	Deep phlebothrombosis, postpartum condition or complication	ICD-9-CM	Diagnosis
671.5	Other phlebitis and thrombosis in pregnancy and the puerperium	ICD-9-CM	Diagnosis
671.50	Other phlebitis and thrombosis complicating pregnancy and the puerperium, unspecified as to episode of care	ICD-9-CM	Diagnosis
671.51	Other phlebitis and thrombosis with delivery, with or without mention of antepartum condition	ICD-9-CM	Diagnosis
671.52	Other phlebitis and thrombosis with delivery, with mention of postpartum complication	ICD-9-CM	Diagnosis
671.53	Other antepartum phlebitis and thrombosis	ICD-9-CM	Diagnosis
671.54	Other phlebitis and thrombosis, postpartum condition or complication	ICD-9-CM	Diagnosis
671.8	Other venous complications in pregnancy and the puerperium	ICD-9-CM	Diagnosis
671.80	Other venous complication of pregnancy and the puerperium, unspecified as to episode of care	ICD-9-CM	Diagnosis
671.81	Other venous complication, with delivery, with or without mention of antepartum condition	ICD-9-CM	Diagnosis
671.82	Other venous complication, with delivery, with mention of postpartum complication	ICD-9-CM	Diagnosis
671.83	Other venous complication, antepartum	ICD-9-CM	Diagnosis
671.84	Other venous complications, postpartum condition or complication	ICD-9-CM	Diagnosis
671.9	Unspecified venous complication in pregnancy and the puerperium	ICD-9-CM	Diagnosis
671.90	Unspecified venous complication of pregnancy and the puerperium, unspecified as to episode of care	ICD-9-CM	Diagnosis
671.91	Unspecified venous complication, with delivery, with or without mention of antepartum condition	ICD-9-CM	Diagnosis
671.92	Unspecified venous complication, with delivery, with mention of postpartum complication	ICD-9-CM	Diagnosis
671.93	Unspecified venous complication, antepartum	ICD-9-CM	Diagnosis
671.94	Unspecified venous complication, postpartum condition or complication	ICD-9-CM	Diagnosis
672	Pyrexia of unknown origin during the puerperium	ICD-9-CM	Diagnosis
672.0	Pyrexia of unknown origin during the puerperium	ICD-9-CM	Diagnosis
672.00	Puerperal pyrexia of unknown origin, unspecified as to episode of care	ICD-9-CM	Diagnosis
672.02	Puerperal pyrexia of unknown origin, delivered, with mention of postpartum complication	ICD-9-CM	Diagnosis
672.04	Puerperal pyrexia of unknown origin, postpartum condition or complication	ICD-9-CM	Diagnosis
673	Obstetrical pulmonary embolism	ICD-9-CM	Diagnosis
673.0	Obstetrical air embolism	ICD-9-CM	Diagnosis
673.00	Obstetrical air embolism, unspecified as to episode of care	ICD-9-CM	Diagnosis
673.01	Obstetrical air embolism, with delivery, with or without mention of antepartum condition	ICD-9-CM	Diagnosis
673.02	Obstetrical air embolism, with delivery, with mention of postpartum complication	ICD-9-CM	Diagnosis

cder\_mpl2r\_wp011 Page 127 of 259



Code	Description	Code Type	Code Category
673.03	Obstetrical air embolism, antepartum condition or complication	ICD-9-CM	Diagnosis
673.04	Obstetrical air embolism, postpartum condition or complication	ICD-9-CM	Diagnosis
673.1	Amniotic fluid embolism	ICD-9-CM	Diagnosis
673.10	Amniotic fluid embolism, unspecified as to episode of care	ICD-9-CM	Diagnosis
673.11	Amniotic fluid embolism, with delivery, with or without mention of antepartum condition	ICD-9-CM	Diagnosis
673.12	Amniotic fluid embolism, with delivery, with mention of postpartum complication	ICD-9-CM	Diagnosis
673.13	Amniotic fluid embolism, antepartum condition or complication	ICD-9-CM	Diagnosis
673.14	Amniotic fluid embolism, postpartum condition or complication	ICD-9-CM	Diagnosis
673.2	Obstetrical blood-clot embolism	ICD-9-CM	Diagnosis
673.20	Obstetrical blood-clot embolism, unspecified as to episode of care	ICD-9-CM	Diagnosis
673.21	Obstetrical blood-clot embolism, with delivery, with or without mention of antepartum condition	ICD-9-CM	Diagnosis
673.22	Obstetrical blood-clot embolism, with mention of postpartum complication	ICD-9-CM	Diagnosis
673.23	Obstetrical blood-clot embolism, antepartum	ICD-9-CM	Diagnosis
673.24	Obstetrical blood-clot embolism, postpartum condition or complication	ICD-9-CM	Diagnosis
673.3	Obstetrical pyemic and septic embolism	ICD-9-CM	Diagnosis
673.30	Obstetrical pyemic and septic embolism, unspecified as to episode of care	ICD-9-CM	Diagnosis
673.31	Obstetrical pyemic and septic embolism, with delivery, with or without mention of antepartum condition	ICD-9-CM	Diagnosis
673.32	Obstetrical pyemic and septic embolism, with delivery, with mention of postpartum complication	ICD-9-CM	Diagnosis
673.33	Obstetrical pyemic and septic embolism, antepartum	ICD-9-CM	Diagnosis
673.34	Obstetrical pyemic and septic embolism, postpartum condition or complication	ICD-9-CM	Diagnosis
673.8	Other obstetrical pulmonary embolism	ICD-9-CM	Diagnosis
673.80	Other obstetrical pulmonary embolism, unspecified as to episode of care	ICD-9-CM	Diagnosis
673.81	Other obstetrical pulmonary embolism, with delivery, with or without mention of antepartum condition	ICD-9-CM	Diagnosis
673.82	Other obstetrical pulmonary embolism, with delivery, with mention of postpartum complication	ICD-9-CM	Diagnosis
673.83	Other obstetrical pulmonary embolism, antepartum	ICD-9-CM	Diagnosis
673.84	Other obstetrical pulmonary embolism, postpartum condition or complication	ICD-9-CM	Diagnosis
674	Other and unspecified complications of the puerperium, not elsewhere classified	ICD-9-CM	Diagnosis
674.0	Cerebrovascular disorders in the puerperium	ICD-9-CM	Diagnosis
674.00	Cerebrovascular disorder occurring in pregnancy, childbirth, or the puerperium,	ICD-9-CM	Diagnosis
	unspecified as to episode of care		
674.01	Cerebrovascular disorder, with delivery, with or without mention of antepartum condition	ICD-9-CM	Diagnosis
674.02	Cerebrovascular disorder, with delivery, with mention of postpartum complication	ICD-9-CM	Diagnosis

cder\_mpl2r\_wp011 Page 128 of 259



Code	Description	Code Type	Code Category
674.03	Cerebrovascular disorder, antepartum	ICD-9-CM	Diagnosis
674.04	Cerebrovascular disorders in the puerperium, postpartum condition or complication	ICD-9-CM	Diagnosis
674.1	Disruption of cesarean wound	ICD-9-CM	Diagnosis
674.10	Disruption of cesarean wound, unspecified as to episode of care	ICD-9-CM	Diagnosis
674.12	Disruption of cesarean wound, with delivery, with mention of postpartum complication	ICD-9-CM	Diagnosis
674.14	Disruption of cesarean wound, postpartum condition or complication	ICD-9-CM	Diagnosis
674.2	Disruption of obstetrical perineal wound	ICD-9-CM	Diagnosis
674.20	Disruption of perineal wound, unspecified as to episode of care in pregnancy	ICD-9-CM	Diagnosis
674.22	Disruption of perineal wound, with delivery, with mention of postpartum complication	ICD-9-CM	Diagnosis
674.24	Disruption of perineal wound, postpartum condition or complication	ICD-9-CM	Diagnosis
674.3	Other complications of obstetrical surgical wounds	ICD-9-CM	Diagnosis
674.30	Other complication of obstetrical surgical wounds, unspecified as to episode of care	ICD-9-CM	Diagnosis
674.32	Other complication of obstetrical surgical wounds, with delivery, with mention of postpartum complication	ICD-9-CM	Diagnosis
674.34	Other complications of obstetrical surgical wounds, postpartum condition or complication	ICD-9-CM	Diagnosis
674.4	Placental polyp	ICD-9-CM	Diagnosis
674.40	Placental polyp, unspecified as to episode of care	ICD-9-CM	Diagnosis
674.42	Placental polyp, with delivery, with mention of postpartum complication	ICD-9-CM	Diagnosis
674.44	Placental polyp, postpartum condition or complication	ICD-9-CM	Diagnosis
674.5	Peripartum cardiomyopathy	ICD-9-CM	Diagnosis
674.50	Peripartum cardiomyopathy, unspecified as to episode of care or not applicable	ICD-9-CM	Diagnosis
674.51	Peripartum cardiomyopathy, delivered, with or without mention of antepartum condition	ICD-9-CM	Diagnosis
674.52	Peripartum cardiomyopathy, delivered, with mention of postpartum condition	ICD-9-CM	Diagnosis
674.53	Peripartum cardiomyopathy, antepartum condition or complication	ICD-9-CM	Diagnosis
674.54	Peripartum cardiomyopathy, postpartum condition or complication	ICD-9-CM	Diagnosis
674.8	Other complications of the puerperium	ICD-9-CM	Diagnosis
674.80	Other complication of puerperium, unspecified as to episode of care	ICD-9-CM	Diagnosis
674.82	Other complication of puerperium, with delivery, with mention of postpartum complication	ICD-9-CM	Diagnosis
674.84	Other complications of puerperium, postpartum condition or complication	ICD-9-CM	Diagnosis
674.9	Unspecified complications of the puerperium	ICD-9-CM	Diagnosis
674.90	Unspecified complications of puerperium, unspecified as to episode of care	ICD-9-CM	Diagnosis
674.92	Unspecified complications of puerperium, with delivery, with mention of postpartum complication	ICD-9-CM	Diagnosis
674.94	Unspecified complications of puerperium, postpartum condition or complication	ICD-9-CM	Diagnosis

cder\_mpl2r\_wp011 Page 129 of 259



Code	Description	Code Type	Code Category
675	Infection of the breast and nipple associated with childbirth	ICD-9-CM	Diagnosis
675.0	Infection of nipple associated with childbirth	ICD-9-CM	Diagnosis
675.00	Infection of nipple associated with childbirth, unspecified as to episode of care	ICD-9-CM	Diagnosis
675.01	Infection of nipple associated with childbirth, delivered, with or without mention of antepartum condition	ICD-9-CM	Diagnosis
675.02	Infection of nipple associated with childbirth, delivered with mention of postpartum complication	ICD-9-CM	Diagnosis
675.03	Infection of nipple, antepartum	ICD-9-CM	Diagnosis
675.04	Infection of nipple, postpartum condition or complication	ICD-9-CM	Diagnosis
675.1	Abscess of breast associated with childbirth	ICD-9-CM	Diagnosis
675.10	Abscess of breast associated with childbirth, unspecified as to episode of care	ICD-9-CM	Diagnosis
675.11	Abscess of breast associated with childbirth, delivered, with or without mention of antepartum condition	ICD-9-CM	Diagnosis
675.12	Abscess of breast associated with childbirth, delivered, with mention of postpartum complication	ICD-9-CM	Diagnosis
675.13	Abscess of breast, antepartum	ICD-9-CM	Diagnosis
675.14	Abscess of breast, postpartum condition or complication	ICD-9-CM	Diagnosis
675.2	Nonpurulent mastitis associated with childbirth	ICD-9-CM	Diagnosis
675.20	Nonpurulent mastitis, unspecified as to episode of prenatal or postnatal care	ICD-9-CM	Diagnosis
675.21	Nonpurulent mastitis, delivered, with or without mention of antepartum condition	ICD-9-CM	Diagnosis
675.22	Nonpurulent mastitis, delivered, with mention of postpartum complication	ICD-9-CM	Diagnosis
675.23	Nonpurulent mastitis, antepartum	ICD-9-CM	Diagnosis
675.24	Nonpurulent mastitis, postpartum condition or complication	ICD-9-CM	Diagnosis
675.8	Other specified infection of the breast and nipple associated with childbirth	ICD-9-CM	Diagnosis
675.80	Other specified infection of the breast and nipple associated with childbirth, unspecified as to episode of care	ICD-9-CM	Diagnosis
675.81	Other specified infection of the breast and nipple associated with childbirth, delivered, with or without mention of antepartum condition	ICD-9-CM	Diagnosis
675.82	Other specified infection of the breast and nipple associated with childbirth, delivered, with mention of postpartum complication	ICD-9-CM	Diagnosis
675.83	Other specified infection of the breast and nipple, antepartum	ICD-9-CM	Diagnosis
675.84	Other specified infections of the breast and nipple, postpartum condition or complication	ICD-9-CM	Diagnosis
675.9	Unspecified infection of the breast and nipple associated with childbirth	ICD-9-CM	Diagnosis
675.90	Unspecified infection of the breast and nipple, unspecified as to prenatal or postnatal episode of care	ICD-9-CM	Diagnosis
675.91	Unspecified infection of the breast and nipple, delivered, with or without mention of antepartum condition	ICD-9-CM	Diagnosis
675.92	Unspecified infection of the breast and nipple, delivered, with mention of postpartum complication	ICD-9-CM	Diagnosis

cder\_mpl2r\_wp011 Page 130 of 259



Code	Description	Code Type	Code Category
675.93	Unspecified infection of the breast and nipple, antepartum	ICD-9-CM	Diagnosis
675.94	Unspecified infection of the breast and nipple, postpartum condition or complication	ICD-9-CM	Diagnosis
676	Other disorders of the breast associated with childbirth and disorders of lactation	ICD-9-CM	Diagnosis
676.0	Retracted nipple associated with childbirth	ICD-9-CM	Diagnosis
676.00	Retracted nipple, unspecified as to prenatal or postnatal episode of care	ICD-9-CM	Diagnosis
676.01	Retracted nipple, delivered, with or without mention of antepartum condition	ICD-9-CM	Diagnosis
676.02	Retracted nipple, delivered, with mention of postpartum complication	ICD-9-CM	Diagnosis
676.03	Retracted nipple, antepartum condition or complication	ICD-9-CM	Diagnosis
676.04	Retracted nipple, postpartum condition or complication	ICD-9-CM	Diagnosis
676.1	Cracked nipple associated with childbirth	ICD-9-CM	Diagnosis
676.10	Cracked nipple, unspecified as to prenatal or postnatal episode of care	ICD-9-CM	Diagnosis
676.11	Cracked nipple, delivered, with or without mention of antepartum condition	ICD-9-CM	Diagnosis
676.12	Cracked nipple, delivered, with mention of postpartum complication	ICD-9-CM	Diagnosis
676.13	Cracked nipple, antepartum condition or complication	ICD-9-CM	Diagnosis
676.14	Cracked nipple, postpartum condition or complication	ICD-9-CM	Diagnosis
676.2	Engorgement of breasts associated with childbirth	ICD-9-CM	Diagnosis
676.20	Engorgement of breasts, unspecified as to prenatal or postnatal episode of care	ICD-9-CM	Diagnosis
676.21	Engorgement of breasts, delivered, with or without mention of antepartum condition	ICD-9-CM	Diagnosis
676.22	Engorgement of breasts, delivered, with mention of postpartum complication	ICD-9-CM	Diagnosis
676.23	Engorgement of breast, antepartum	ICD-9-CM	Diagnosis
676.24	Engorgement of breasts, postpartum condition or complication	ICD-9-CM	Diagnosis
676.3	Other and unspecified disorder of breast associated with childbirth	ICD-9-CM	Diagnosis
676.30	Other and unspecified disorder of breast associated with childbirth, unspecified as to episode of care	ICD-9-CM	Diagnosis
676.31	Other and unspecified disorder of breast associated with childbirth, delivered, with or without mention of antepartum condition	ICD-9-CM	Diagnosis
676.32	Other and unspecified disorder of breast associated with childbirth, delivered, with mention of postpartum complication	ICD-9-CM	Diagnosis
676.33	Other and unspecified disorder of breast associated with childbirth, antepartum condition or complication	ICD-9-CM	Diagnosis
676.34	Other and unspecified disorder of breast associated with childbirth, postpartum condition or complication	ICD-9-CM	Diagnosis
676.4	Failure of lactation	ICD-9-CM	Diagnosis
676.40	Failure of lactation, unspecified as to episode of care	ICD-9-CM	Diagnosis
676.41	Failure of lactation, with delivery, with or without mention of antepartum condition		Diagnosis
676.42	Failure of lactation, with delivery, with mention of postpartum complication	ICD-9-CM	Diagnosis
676.43	Failure of lactation, antepartum condition or complication	ICD-9-CM	Diagnosis

cder\_mpl2r\_wp011 Page 131 of 259



Code	Description	Code Type	Code Category
676.44	Failure of lactation, postpartum condition or complication	ICD-9-CM	Diagnosis
676.5	Suppressed lactation	ICD-9-CM	Diagnosis
676.50	Suppressed lactation, unspecified as to episode of care	ICD-9-CM	Diagnosis
676.51	Suppressed lactation, with delivery, with or without mention of antepartum condition	ICD-9-CM	Diagnosis
676.52	Suppressed lactation, with delivery, with mention of postpartum complication	ICD-9-CM	Diagnosis
676.53	Suppressed lactation, antepartum condition or complication	ICD-9-CM	Diagnosis
676.54	Suppressed lactation, postpartum condition or complication	ICD-9-CM	Diagnosis
676.6	Galactorrhea	ICD-9-CM	Diagnosis
676.60	Galactorrhea associated with childbirth, unspecified as to episode of care	ICD-9-CM	Diagnosis
676.61	Galactorrhea, with delivery, with or without mention of antepartum condition	ICD-9-CM	Diagnosis
676.62	Galactorrhea, with delivery, with mention of postpartum complication	ICD-9-CM	Diagnosis
676.63	Galactorrhea, antepartum condition or complication	ICD-9-CM	Diagnosis
676.64	Galactorrhea, postpartum condition or complication	ICD-9-CM	Diagnosis
676.8	Other disorders of lactation	ICD-9-CM	Diagnosis
676.80	Other disorder of lactation, unspecified as to episode of care	ICD-9-CM	Diagnosis
676.81	Other disorder of lactation, with delivery, with or without mention of antepartum condition	ICD-9-CM	Diagnosis
676.82	Other disorder of lactation, with delivery, with mention of postpartum complication	ICD-9-CM	Diagnosis
676.83	Other disorder of lactation, antepartum condition or complication	ICD-9-CM	Diagnosis
676.84	Other disorders of lactation, postpartum condition or complication	ICD-9-CM	Diagnosis
676.9	Unspecified disorder of lactation	ICD-9-CM	Diagnosis
676.90	Unspecified disorder of lactation, unspecified as to episode of care	ICD-9-CM	Diagnosis
676.91	Unspecified disorder of lactation, with delivery, with or without mention of antepartum condition	ICD-9-CM	Diagnosis
676.92	Unspecified disorder of lactation, with delivery, with mention of postpartum complication	ICD-9-CM	Diagnosis
676.93	Unspecified disorder of lactation, antepartum condition or complication	ICD-9-CM	Diagnosis
676.94	Unspecified disorder of lactation, postpartum condition or complication	ICD-9-CM	Diagnosis
677	Late effect of complication of pregnancy, childbirth, and the puerperium	ICD-9-CM	Diagnosis
678	Other fetal conditions	ICD-9-CM	Diagnosis
678.0	Fetal hematologic conditions	ICD-9-CM	Diagnosis
678.00	Fetal hematologic conditions, unspecified as to episode of care or not applicable	ICD-9-CM	Diagnosis
678.01	Fetal hematologic conditions, delivered, with or without mention of antepartum condition	ICD-9-CM	Diagnosis
678.03	Fetal hematologic conditions, antepartum condition or complication	ICD-9-CM	Diagnosis
678.1	Fetal conjoined twins	ICD-9-CM	Diagnosis
678.10	Fetal conjoined twins, unspecified as to episode of care or not applicable	ICD-9-CM	Diagnosis
678.11	Fetal conjoined twins, delivered, with or without mention of antepartum condition	ICD-9-CM	Diagnosis

cder\_mpl2r\_wp011 Page 132 of 259



Code	Description	Code Type	Code Category
678.13	Fetal conjoined twins, antepartum condition or complication	ICD-9-CM	Diagnosis
679	Complications of in utero procedures	ICD-9-CM	Diagnosis
679.0	Maternal complications from in utero procedure	ICD-9-CM	Diagnosis
679.00	Maternal complications from in utero procedure, unspecified as to episode of care or not applicable	ICD-9-CM	Diagnosis
679.01	Maternal complications from in utero procedure, delivered, with or without mention of antepartum condition	ICD-9-CM	Diagnosis
679.02	Maternal complications from in utero procedure, delivered, with mention of postpartum complication	ICD-9-CM	Diagnosis
679.03	Maternal complications from in utero procedure, antepartum condition or complication	ICD-9-CM	Diagnosis
679.04	Maternal complications from in utero procedure, postpartum condition or complication	ICD-9-CM	Diagnosis
679.1	Fetal complications from in utero procedure	ICD-9-CM	Diagnosis
679.10	Fetal complications from in utero procedure, unspecified as to episode of care or not applicable	ICD-9-CM	Diagnosis
679.11	Fetal complications from in utero procedure, delivered, with or without mention of antepartum condition	ICD-9-CM	Diagnosis
679.12	Fetal complications from in utero procedure, delivered, with mention of postpartum complication	ICD-9-CM	Diagnosis
679.13	Fetal complications from in utero procedure, antepartum condition or complication	ICD-9-CM	Diagnosis
679.14	Fetal complications from in utero procedure, postpartum condition or complication	ICD-9-CM	Diagnosis
V22	Normal pregnancy	ICD-9-CM	Diagnosis
V22.0	Supervision of normal first pregnancy	ICD-9-CM	Diagnosis
V22.1	Supervision of other normal pregnancy	ICD-9-CM	Diagnosis
V22.2	Pregnant state, incidental	ICD-9-CM	Diagnosis
V23	Supervision of high-risk pregnancy	ICD-9-CM	Diagnosis
V23.0	Pregnancy with history of infertility	ICD-9-CM	Diagnosis
V23.1	Pregnancy with history of trophoblastic disease	ICD-9-CM	Diagnosis
V23.2	Pregnancy with history of abortion	ICD-9-CM	Diagnosis
V23.3	Pregnancy with grand multiparity	ICD-9-CM	Diagnosis
V23.4	Pregnancy with other poor obstetric history	ICD-9-CM	Diagnosis
V23.41	Supervision of pregnancy with history of pre-term labor	ICD-9-CM	Diagnosis
V23.42	Pregnancy with history of ectopic pregnancy	ICD-9-CM	Diagnosis
V23.49	Supervision of pregnancy with other poor obstetric history	ICD-9-CM	Diagnosis
V23.5	Pregnancy with other poor reproductive history	ICD-9-CM	Diagnosis
V23.7	Insufficient prenatal care	ICD-9-CM	Diagnosis
V23.8	Supervision of other high-risk pregnancy	ICD-9-CM	Diagnosis
V23.81	Supervision of high-risk pregnancy of elderly primigravida	ICD-9-CM	Diagnosis
V23.82	Supervision of high-risk pregnancy of elderly multigravida	ICD-9-CM	Diagnosis
V23.83	Supervision of high-risk pregnancy of young primigravida	ICD-9-CM	Diagnosis
V23.84	Supervision of high-risk pregnancy of young multigravida	ICD-9-CM	Diagnosis

cder\_mpl2r\_wp011 Page 133 of 259



Code	Description	Code Type	Code Category
V23.85	Supervision of high risk pregnancy, pregnancy resulting from assisted reproductive	ICD-9-CM	Diagnosis
	technology		
V23.86	Supervision of high risk pregnancy, pregnancy with history of in utero procedure	ICD-9-CM	Diagnosis
	during previous pregnancy		
V23.87	Pregnancy with inconclusive fetal viability	ICD-9-CM	Diagnosis
V23.89	Supervision of other high-risk pregnancy	ICD-9-CM	Diagnosis
V23.9	Unspecified high-risk pregnancy	ICD-9-CM	Diagnosis
V28	Encounter for antenatal screening of mother	ICD-9-CM	Diagnosis
V28.0	Screening for chromosomal anomalies by amniocentesis	ICD-9-CM	Diagnosis
V28.1	Screening for raised alpha-fetoprotein levels in amniotic fluid	ICD-9-CM	Diagnosis
V28.2	Other antenatal screening based on amniocentesis	ICD-9-CM	Diagnosis
V28.3	Encounter for routine screening for malformation using ultrasonics	ICD-9-CM	Diagnosis
V28.4	Antenatal screening for fetal growth retardation using ultrasonics	ICD-9-CM	Diagnosis
V28.5	Antenatal screening for isoimmunization	ICD-9-CM	Diagnosis
V28.6	Screening of Streptococcus B	ICD-9-CM	Diagnosis
V28.8	Encounter for other specified antenatal screening	ICD-9-CM	Diagnosis
V28.81	Encounter for fetal anatomic survey	ICD-9-CM	Diagnosis
V28.82	Encounter for screening for risk of pre-term labor	ICD-9-CM	Diagnosis
V28.89	Other specified antenatal screening	ICD-9-CM	Diagnosis
V28.9	Unspecified antenatal screening	ICD-9-CM	Diagnosis

cder\_mpl2r\_wp011 Page 134 of 259



Appendix D. List of Generic and Brand Names of Medical Products Used to Define Inclusion and Exclusion Criteria in this Report

Generic Name	Brand Name	
S	hort-Acting Insulins	
insulin lispro	Humalog U-100 Insulin	
insulin lispro	Humalog Kwikpen Insulin	
insulin lispro Humalog Junior Kwikpen U-100		
insulin regular, human Humulin R Regular U-100 Insuln		
insulin regular, human Humulin R U-500 (Conc) Insulin		
insulin lispro	Humalog Pen	
insulin regular, human	Humulin R U-500 (Conc) Kwikpen	
insulin regular, human	Afrezza	
insulin lispro	Admelog U-100 Insulin Lispro	
insulin lispro	Admelog Solostar U-100 Insulin	
insulin glulisine	Apidra U-100 Insulin	
insulin glulisine	Apidra Solostar U-100 Insulin	
insulin regular, human	Novolin R Regular U-100 Insuln	
insulin regular, human	Novolin R Innolet	
insulin aspart (niacinamide)	Fiasp U-100 Insulin	
insulin aspart (niacinamide)	Fiasp Flextouch U-100 Insulin	
insulin aspart	Novolog Penfill U-100 Insulin	
insulin regular, human	Novolin R Penfill	
insulin aspart	Novolog Flexpen U-100 Insulin	
insulin aspart	Novolog U-100 Insulin Aspart	
Anti-Diabetes Med	ication (Except Short-Acting Insulins)	
	Saxagliptin	
saxagliptin hcl	Onglyza	
saxagliptin hcl/metformin hcl	Kombiglyze XR	
dapagliflozin propanediol/saxagliptin hcl	Qtern	
	Sitagliptin	
sitagliptin phosphate/metformin hcl	Janumet XR	
sitagliptin phosphate	Januvia	
sitagliptin phosphate/simvastatin	Juvisync	
sitagliptin phosphate/metformin hcl	Janumet	
ertugliflozin pidolate/sitagliptin phosphate	Steglujan	
L	ong-Acting Insulins	
insulin glargine, human recombinant analog	Basaglar Kwikpen U-100 Insulin	
insulin nph human isophane	Humulin N Nph U-100 Insulin	
insulin nph human isophane	Humulin N Pen	
insulin nph human isophane	Humulin N NPH Insulin Kwikpen	
nsulin glargine, human recombinant analog Toujeo Solostar U-300 Insulin		
nsulin glargine, human recombinant analog Lantus Solostar U-100 Insulin		
nsulin glargine,human recombinant analog Lantus U-100 Insulin		
nsulin nph human isophane Novolin N Nph U-100 Insulin		
insulin nph human isophane	Novolin N Innolet	
insulin degludec	Tresiba Flextouch U-200	
insulin degludec	Tresiba Flextouch U-100	

cder\_mpl2r\_wp011 Page 135 of 259



# Appendix D. List of Generic and Brand Names of Medical Products Used to Define Inclusion and Exclusion Criteria in this Report

Generic Name	Brand Name
insulin nph human isophane	Novolin N Penfill
insulin detemir	Levemir U-100 Insulin
insulin detemir	Levemir Flextouch U-100 Insuln
insulin detemir	Levemir Flexpen
insulin lispro protamine and insulin lispro	Humalog Mix 75-25(U-100)Insuln
insulin lispro protamine and insulin lispro	Humalog Mix 50-50 Insuln U-100
insulin nph human isophane/insulin regular, human	Humulin 70/30 U-100 Insulin
insulin nph human isophane/insulin regular, human	Humulin 70/30 Insulin Pen
insulin lispro protamine and insulin lispro	Humalog Mix 75-25 Kwikpen
insulin lispro protamine and insulin lispro	Humalog Mix 50-50 Kwikpen
insulin nph human isophane/insulin regular, human	Humulin 70/30 U-100 Kwikpen
insulin nph human isophane/insulin regular, human	Humulin 50/50
insulin nph human isophane/insulin regular, human	Novolin 70/30 U-100 Insulin
insulin nph human isophane/insulin regular, human	Novolin 70/30 Innolet Insulin
insulin nph human isophane/insulin regular, human	Novolin 70/30 Penfill
insulin aspart protamine human/insulin aspart	Novolog Mix 70-30 U-100 Insuln
insulin aspart protamine human/insulin aspart	Novolog Mix 70-30flexpen U-100
insulin glargine, human recombinant analog/lixisenatide	Soliqua 100/33
insulin degludec/liraglutide	Xultophy 100/3.6
Piog	litazone
pioglitazone hcl	Pioglitazone
pioglitazone hcl/metformin hcl Pioglitazone-Metformin	
pioglitazone hcl/glimepiride Pioglitazone-Glimepiride	
pioglitazone hcl Actos	
pioglitazone hcl/metformin hcl Actoplus MET	
alogliptin benzoate/pioglitazone hcl	Alogliptin-Pioglitazone
alogliptin benzoate/pioglitazone hcl	Oseni
pioglitazone hcl/glimepiride	Duetact
pioglitazone hcl/metformin hcl	Actoplus Met Xr
	ation Sulfonylurea
rosiglitazone maleate/glimepiride	Avandaryl
glyburide	Micronase
glyburide,micronized	Glynase
glyburide	Diabeta
glimepiride	Amaryl
glipizide	Glucotrol XL
glipizide	Glucotrol
glyburide/metformin hcl	Glucovance
glipizide/metformin hcl	Metaglip
glyburide/metformin hcl	Glyburide-Metformin
glimepiride	Glimepiride
glipizide/metformin hcl	Glipizide-Metformin
glyburide,micronized	Glyburide Micronized
glyburide	Glyburide

cder\_mpl2r\_wp011 Page 136 of 259



# Appendix D. List of Generic and Brand Names of Medical Products Used to Define Inclusion and Exclusion Criteria in this Report

Generic Name	Brand Name	
glipizide	Glipizide	
pioglitazone hcl/glimepiride	Pioglitazone-Glimepiride	
pioglitazone hcl/glimepiride	Duetact	
Alph	na-Glucosidase Inhibitor	
miglitol	Glyset	
acarbose	Precose	
acarbose	Acarbose	
miglitol	Miglitol	
	Amylin Analog-Type	
oramlintide acetate	Symlinpen 60	
pramlintide acetate	Symlinpen 120	
pramlintide acetate	Symlin	
	Biguanide	
saxagliptin hcl/metformin hcl	Kombiglyze XR	
sitagliptin phosphate/metformin hcl	Janumet XR	
sitagliptin phosphate/metformin hcl	Janumet	
rosiglitazone maleate/metformin hcl	Avandamet	
metformin hcl	Glucophage	
metformin hcl	Glucophage XR	
glyburide/metformin hcl	Glucovance	
glipizide/metformin hcl	Metaglip	
metformin hcl	Metformin	
pioglitazone hcl/metformin hcl	Pioglitazone-Metformin	
glyburide/metformin hcl	Glyburide-Metformin	
glipizide/metformin hcl	Glipizide-Metformin	
repaglinide/metformin hcl	Prandimet	
dapagliflozin propanediol/metformin hcl	Xigduo XR	
inagliptin/metformin hcl	Jentadueto	
empagliflozin/metformin hcl	Synjardy	
inagliptin/metformin hcl	Jentadueto XR	
empagliflozin/metformin hcl	Synjardy XR	
metformin hcl	Riomet	
metformin hcl	Glumetza	
pioglitazone hcl/metformin hcl	Actoplus MET	
alogliptin benzoate/metformin hcl	Alogliptin-Metformin	
canagliflozin/metformin hcl	Invokamet	
canagliflozin/metformin hcl	Invokamet XR	
metformin hcl	Fortamet	
pioglitazone hcl/metformin hcl	Actoplus Met Xr	
alogliptin benzoate/metformin hcl	Kazano	
repaglinide/metformin hcl	Repaglinide-Metformin	
metformin/caffeine/amino acids 7/herbal comb 125,	/choline b Appformin	
metformin/amino acids no.7/herbal cmb.125/choline	e bitartrat Appformin-D	
metformin hcl/blood sugar diagnostic	Dm2	

cder\_mpl2r\_wp011 Page 137 of 259



Appendix D. List of Generic and Brand Names of Medical Products Used to Define Inclusion and Exclusion Criteria in this Report

Generic Name	Brand Name
Other Dipeptidyl Pept	idase-4 (Dpp-4) Inhibitor
linagliptin	Tradjenta
linagliptin/metformin hcl	Jentadueto
empagliflozin/linagliptin	Glyxambi
linagliptin/metformin hcl	Jentadueto XR
alogliptin benzoate	Alogliptin
alogliptin benzoate/metformin hcl	Alogliptin-Metformin
alogliptin benzoate	Nesina
alogliptin benzoate/metformin hcl	Kazano
alogliptin benzoate/pioglitazone hcl	Alogliptin-Pioglitazone
alogliptin benzoate/pioglitazone hcl	Oseni
Glucagon-Like Pept	ide-1 (GLP-1) Analogue
dulaglutide	Trulicity
lixisenatide	Adlyxin
insulin glargine, human recombinant analog/lixisenatide	Soliqua 100/33
insulin degludec/liraglutide	Xultophy 100/3.6
liraglutide	Victoza 2-Pak
liraglutide	Victoza 3-Pak
semaglutide	Ozempic
albiglutide	Tanzeum
exenatide	Byetta
exenatide microspheres	Bydureon
exenatide microspheres	Bydureon Bcise
Meg	litinide
nateglinide	Starlix
repaglinide	Prandin
repaglinide/metformin hcl	Prandimet
repaglinide	Repaglinide
nateglinide	Nateglinide
Sodium-Glucose Cotrar	sporter-2 (Sglt-2) Inhibitor
dapagliflozin propanediol	Farxiga
ertugliflozin pidolate	Steglatro
ertugliflozin pidolate/sitagliptin phosphate	Steglujan
dapagliflozin propanediol/metformin hcl	Xigduo XR
dapagliflozin propanediol/saxagliptin hcl	Qtern
empagliflozin	Jardiance
empagliflozin/metformin hcl	Synjardy
empagliflozin/linagliptin	Glyxambi
empagliflozin/metformin hcl	Synjardy XR
cilipagiii oziriyi iletrori ilir nei	
canagliflozin	Invokana
· -	Invokana Invokamet
canagliflozin	
canagliflozin canagliflozin/metformin hcl canagliflozin/metformin hcl	Invokamet

cder\_mpl2r\_wp011 Page 138 of 259



## Appendix D. List of Generic and Brand Names of Medical Products Used to Define Inclusion and Exclusion Criteria in this Report

Generic Name	Brand Name	
tolbutamide	Tolbutamide	
tolazamide	Tolazamide	
	Other Thiazolidinedione	
rosiglitazone maleate/glimepiride	Avandaryl	
rosiglitazone maleate/metformin hcl	Avandamet	
rosiglitazone maleate	Avandia	

cder\_mpl2r\_wp011 Page 139 of 259



Code	Description	Code Type	<b>Code Category</b>	
Acute Myocardial Infarction				
410.00	Acute myocardial infarction of anterolateral wall, episode of care unspecified	ICD-9-CM	Diagnosis	
410.01	Acute myocardial infarction of anterolateral wall, initial episode of care	ICD-9-CM	Diagnosis	
410.10	Acute myocardial infarction of other anterior wall, episode of care unspecified	ICD-9-CM	Diagnosis	
410.11	Acute myocardial infarction of other anterior wall, initial episode of care	ICD-9-CM	Diagnosis	
410.20	Acute myocardial infarction of inferolateral wall, episode of care unspecified	ICD-9-CM	Diagnosis	
410.21	Acute myocardial infarction of inferolateral wall, initial episode of care	ICD-9-CM	Diagnosis	
410.30	Acute myocardial infarction of inferoposterior wall, episode of care unspecified	ICD-9-CM	Diagnosis	
410.31	Acute myocardial infarction of inferoposterior wall, initial episode of care	ICD-9-CM	Diagnosis	
410.40	Acute myocardial infarction of other inferior wall, episode of care unspecified	ICD-9-CM	Diagnosis	
410.41	Acute myocardial infarction of other inferior wall, initial episode of care	ICD-9-CM	Diagnosis	
410.50	Acute myocardial infarction of other lateral wall, episode of care unspecified	ICD-9-CM	Diagnosis	
410.51	Acute myocardial infarction of other lateral wall, initial episode of care	ICD-9-CM	Diagnosis	
410.60	Acute myocardial infarction, true posterior wall infarction, episode of care unspecified	ICD-9-CM	Diagnosis	
410.61	Acute myocardial infarction, true posterior wall infarction, initial episode of care	ICD-9-CM	Diagnosis	
410.70	Acute myocardial infarction, subendocardial infarction, episode of care unspecified	ICD-9-CM	Diagnosis	
410.71	Acute myocardial infarction, subendocardial infarction, initial episode of care	ICD-9-CM	Diagnosis	
410.80	Acute myocardial infarction of other specified sites, episode of care unspecified	ICD-9-CM	Diagnosis	
410.81	Acute myocardial infarction of other specified sites, initial episode of care	ICD-9-CM	Diagnosis	
410.90	Acute myocardial infarction, unspecified site, episode of care unspecified	ICD-9-CM	Diagnosis	
410.91	Acute myocardial infarction, unspecified site, initial episode of care	ICD-9-CM	Diagnosis	

cder\_mpl2r\_wp011 Page 140 of 259



Appendix F. List of International Classification of Diseases, Ninth Revision, Clinical Modification (ICD-9-CM), Current Procedural Terminology, Fourth Edition (CPT-4, Category I-III), and Healthcare Common Procedure Coding System (HCPCS) Diagnosis and Procedure Codes Used to Define Covariates and Subgroup Criteria in this Report

Code	Description	Code Type	Code Category
	Cardiovascular Disease		
	Prior Acute Myocardial Infarction (AMI)		
410	Acute myocardial infarction	ICD-9-CM	Diagnosis
410.0	Acute myocardial infarction of anterolateral wall	ICD-9-CM	Diagnosis
410.00	Acute myocardial infarction of anterolateral wall, episode of care unspecified	ICD-9-CM	Diagnosis
410.01	Acute myocardial infarction of anterolateral wall, initial episode of care	ICD-9-CM	Diagnosis
410.02	Acute myocardial infarction of anterolateral wall, subsequent episode of care	ICD-9-CM	Diagnosis
410.1	Acute myocardial infarction of other anterior wall	ICD-9-CM	Diagnosis
410.10	Acute myocardial infarction of other anterior wall, episode of care unspecified	ICD-9-CM	Diagnosis
410.11	Acute myocardial infarction of other anterior wall, initial episode of care	ICD-9-CM	Diagnosis
410.12	Acute myocardial infarction of other anterior wall, subsequent episode of care	ICD-9-CM	Diagnosis
410.2	Acute myocardial infarction of inferolateral wall	ICD-9-CM	Diagnosis
410.20	Acute myocardial infarction of inferolateral wall, episode of care unspecified	ICD-9-CM	Diagnosis
410.21	Acute myocardial infarction of inferolateral wall, initial episode of care	ICD-9-CM	Diagnosis
410.22	Acute myocardial infarction of inferolateral wall, subsequent episode of care	ICD-9-CM	Diagnosis
410.3	Acute myocardial infarction of inferoposterior wall	ICD-9-CM	Diagnosis
410.30	Acute myocardial infarction of inferoposterior wall, episode of care unspecified	ICD-9-CM	Diagnosis
410.31	Acute myocardial infarction of inferoposterior wall, initial episode of care	ICD-9-CM	Diagnosis
410.32	Acute myocardial infarction of inferoposterior wall, subsequent episode of care	ICD-9-CM	Diagnosis
410.4	Acute myocardial infarction of other inferior wall	ICD-9-CM	Diagnosis
410.40	Acute myocardial infarction of other inferior wall, episode of care unspecified	ICD-9-CM	Diagnosis
410.41	Acute myocardial infarction of other inferior wall, initial episode of care	ICD-9-CM	Diagnosis
410.42	Acute myocardial infarction of other inferior wall, subsequent episode of care	ICD-9-CM	Diagnosis
410.5	Acute myocardial infarction of other lateral wall	ICD-9-CM	Diagnosis
410.50	Acute myocardial infarction of other lateral wall, episode of care unspecified	ICD-9-CM	Diagnosis
410.51	Acute myocardial infarction of other lateral wall, initial episode of care	ICD-9-CM	Diagnosis

cder\_mpl2r\_wp011 Page 141 of 259



Appendix F. List of International Classification of Diseases, Ninth Revision, Clinical Modification (ICD-9-CM), Current Procedural Terminology, Fourth Edition (CPT-4, Category I-III), and Healthcare Common Procedure Coding System (HCPCS) Diagnosis and Procedure Codes Used to Define Covariates and Subgroup Criteria in this Report

Code	Description	Code Type	Code Category
410.52	Acute myocardial infarction of other lateral wall, subsequent episode of care	ICD-9-CM	Diagnosis
410.6	Acute myocardial infarction, true posterior wall infarction	ICD-9-CM	Diagnosis
410.60	Acute myocardial infarction, true posterior wall infarction, episode of care unspecified	ICD-9-CM	Diagnosis
410.61	Acute myocardial infarction, true posterior wall infarction, initial episode of care	ICD-9-CM	Diagnosis
410.62	Acute myocardial infarction, true posterior wall infarction, subsequent episode of care	ICD-9-CM	Diagnosis
410.7	Acute myocardial infarction, subendocardial infarction	ICD-9-CM	Diagnosis
410.70	Acute myocardial infarction, subendocardial infarction, episode of care unspecified	ICD-9-CM	Diagnosis
410.71	Acute myocardial infarction, subendocardial infarction, initial episode of care	ICD-9-CM	Diagnosis
410.72	Acute myocardial infarction, subendocardial infarction, subsequent episode of care	ICD-9-CM	Diagnosis
410.8	Acute myocardial infarction of other specified sites	ICD-9-CM	Diagnosis
410.80	Acute myocardial infarction of other specified sites, episode of care unspecified	ICD-9-CM	Diagnosis
410.81	Acute myocardial infarction of other specified sites, initial episode of care	ICD-9-CM	Diagnosis
410.82	Acute myocardial infarction of other specified sites, subsequent episode of care	ICD-9-CM	Diagnosis
410.9	Acute myocardial infarction, unspecified site	ICD-9-CM	Diagnosis
410.90	Acute myocardial infarction, unspecified site, episode of care unspecified	ICD-9-CM	Diagnosis
410.91	Acute myocardial infarction, unspecified site, initial episode of care	ICD-9-CM	Diagnosis
410.92	Acute myocardial infarction, unspecified site, subsequent episode of care	ICD-9-CM	Diagnosis
	Other Ischemic Heart Disease		
411	Other acute and subacute forms of ischemic heart disease	ICD-9-CM	Diagnosis
411.0	Postmyocardial infarction syndrome	ICD-9-CM	Diagnosis
411.1	Intermediate coronary syndrome	ICD-9-CM	Diagnosis
411.8	Other acute and subacute forms of ischemic heart disease	ICD-9-CM	Diagnosis
411.81	Acute coronary occlusion without myocardial infarction	ICD-9-CM	Diagnosis
411.89	Other acute and subacute form of ischemic heart disease	ICD-9-CM	Diagnosis
412	Old myocardial infarction	ICD-9-CM	Diagnosis
413	Angina pectoris	ICD-9-CM	Diagnosis
413.0	Angina decubitus	ICD-9-CM	Diagnosis
413.1	Prinzmetal angina	ICD-9-CM	Diagnosis
413.9	Other and unspecified angina pectoris	ICD-9-CM	Diagnosis
414	Other forms of chronic ischemic heart disease	ICD-9-CM	Diagnosis
414.0	Coronary atherosclerosis	ICD-9-CM	Diagnosis

cder\_mpl2r\_wp011 Page 142 of 259



Appendix F. List of International Classification of Diseases, Ninth Revision, Clinical Modification (ICD-9-CM), Current Procedural Terminology, Fourth Edition (CPT-4, Category I-III), and Healthcare Common Procedure Coding System (HCPCS) Diagnosis and Procedure Codes Used to Define Covariates and Subgroup Criteria in this Report

Code	Description	Code Type	Code Category
414.00	Coronary atherosclerosis of unspecified type of vessel, native or graft	ICD-9-CM	Diagnosis
414.01	Coronary atherosclerosis of native coronary artery	ICD-9-CM	Diagnosis
414.02	Coronary atherosclerosis of autologous vein bypass graft	ICD-9-CM	Diagnosis
414.03	Coronary atherosclerosis of nonautologous biological bypass graft	ICD-9-CM	Diagnosis
414.04	Coronary atherosclerosis of artery bypass graft	ICD-9-CM	Diagnosis
414.05	Coronary atherosclerosis of unspecified type of bypass graft	ICD-9-CM	Diagnosis
414.06	Coronary atherosclerosis, of native coronary artery of transplanted heart	ICD-9-CM	Diagnosis
414.07	Coronary atherosclerosis, of bypass graft (artery) (vein) of transplanted heart	ICD-9-CM	Diagnosis
414.1	Aneurysm and dissection of heart	ICD-9-CM	Diagnosis
414.10	Aneurysm of heart	ICD-9-CM	Diagnosis
414.11	Aneurysm of coronary vessels	ICD-9-CM	Diagnosis
414.12	Dissection of coronary artery	ICD-9-CM	Diagnosis
414.19	Other aneurysm of heart	ICD-9-CM	Diagnosis
414.2	Chronic total occlusion of coronary artery	ICD-9-CM	Diagnosis
414.3	Coronary atherosclerosis due to lipid rich plaque	ICD-9-CM	Diagnosis
414.4	Coronary atherosclerosis due to calcified coronary lesion	ICD-9-CM	Diagnosis
414.8	Other specified forms of chronic ischemic heart disease	ICD-9-CM	Diagnosis
414.9	Unspecified chronic ischemic heart disease	ICD-9-CM	Diagnosis
	Congestive Heart Failure		
402.01	Malignant hypertensive heart disease with heart failure	ICD-9-CM	Diagnosis
402.11	Benign hypertensive heart disease with heart failure	ICD-9-CM	Diagnosis
402.91	Hypertensive heart disease, unspecified, with heart failure	ICD-9-CM	Diagnosis
404.01	Hypertensive heart and chronic kidney disease, malignant, with heart	ICD-9-CM	Diagnosis
	failure and with chronic kidney disease stage I through stage IV, or unspecified		
404.03	Hypertensive heart and chronic kidney disease, malignant, with heart failure and with chronic kidney disease stage V or end-stage renal disease	ICD-9-CM	Diagnosis
404.11	Hypertensive heart and chronic kidney disease, benign, with heart failure and with chronic kidney disease stage I through stage IV, or unspecified	ICD-9-CM	Diagnosis
404.13	Hypertensive heart and chronic kidney disease, benign, with heart failure and chronic kidney disease stage V or end-stage renal disease	ICD-9-CM	Diagnosis
404.91	Hypertensive heart and chronic kidney disease, unspecified, with heart failure and with chronic kidney disease stage I through stage IV, or unspecified	ICD-9-CM	Diagnosis
404.93	Hypertensive heart and chronic kidney disease, unspecified, with heart failure and chronic kidney disease stage V or end-stage renal disease	ICD-9-CM	Diagnosis

cder\_mpl2r\_wp011 Page 143 of 259



Code	Description	Code Type	Code Category
428	Heart failure	ICD-9-CM	Diagnosis
428.0	Congestive heart failure, unspecified	ICD-9-CM	Diagnosis
428.1	Left heart failure	ICD-9-CM	Diagnosis
428.2	Systolic heart failure	ICD-9-CM	Diagnosis
428.20	Unspecified systolic heart failure	ICD-9-CM	Diagnosis
428.21	Acute systolic heart failure	ICD-9-CM	Diagnosis
428.22	Chronic systolic heart failure	ICD-9-CM	Diagnosis
428.23	Acute on chronic systolic heart failure	ICD-9-CM	Diagnosis
428.3	Diastolic heart failure	ICD-9-CM	Diagnosis
428.30	Unspecified diastolic heart failure	ICD-9-CM	Diagnosis
428.31	Acute diastolic heart failure	ICD-9-CM	Diagnosis
428.32	Chronic diastolic heart failure	ICD-9-CM	Diagnosis
428.33	Acute on chronic diastolic heart failure	ICD-9-CM	Diagnosis
428.4	Combined systolic and diastolic heart failure	ICD-9-CM	Diagnosis
428.40	Unspecified combined systolic and diastolic heart failure	ICD-9-CM	Diagnosis
428.41	Acute combined systolic and diastolic heart failure	ICD-9-CM	Diagnosis
428.42	Chronic combined systolic and diastolic heart failure	ICD-9-CM	Diagnosis
428.43	Acute on chronic combined systolic and diastolic heart failure	ICD-9-CM	Diagnosis
428.9	Unspecified heart failure	ICD-9-CM	Diagnosis
	Other Heart Disease		_
402.00	Malignant hypertensive heart disease without heart failure	ICD-9-CM	Diagnosis
402.10	Benign hypertensive heart disease without heart failure	ICD-9-CM	Diagnosis
402.90	Unspecified hypertensive heart disease without heart failure	ICD-9-CM	Diagnosis
404.00	Hypertensive heart and chronic kidney disease, malignant, without heart failure and with chronic kidney disease stage I through stage IV, or unspecified	ICD-9-CM	Diagnosis
404.02	Hypertensive heart and chronic kidney disease, malignant, without heart failure and with chronic kidney disease stage V or end-stage renal disease	ICD-9-CM	Diagnosis
404.10	Hypertensive heart and chronic kidney disease, benign, without heart failure and with chronic kidney disease stage I through stage IV, or unspecified	ICD-9-CM	Diagnosis
404.12	Hypertensive heart and chronic kidney disease, benign, without heart failure and with chronic kidney disease stage V or end-stage renal disease	ICD-9-CM	Diagnosis
404.90	Hypertensive heart and chronic kidney disease, unspecified, without heart failure and with chronic kidney disease stage I through stage IV, or unspecified	ICD-9-CM	Diagnosis
404.92	Hypertensive heart and chronic kidney disease, unspecified, without heart failure and with chronic kidney disease stage V or end-stage renal disease	ICD-9-CM	Diagnosis
420	Acute pericarditis	ICD-9-CM	Diagnosis
420.0	Acute pericarditis in diseases classified elsewhere	ICD-9-CM	Diagnosis
	•		Č

cder\_mpl2r\_wp011 Page 144 of 259



Code	Description	Code Type	Code Category
420.9	Other and unspecified acute pericarditis	ICD-9-CM	Diagnosis
420.90	Unspecified acute pericarditis	ICD-9-CM	Diagnosis
420.91	Acute idiopathic pericarditis	ICD-9-CM	Diagnosis
420.99	Other acute pericarditis	ICD-9-CM	Diagnosis
421	Acute and subacute endocarditis	ICD-9-CM	Diagnosis
421.0	Acute and subacute bacterial endocarditis	ICD-9-CM	Diagnosis
421.1	Acute and subacute infective endocarditis in diseases classified elsewhere	ICD-9-CM	Diagnosis
421.9	Unspecified acute endocarditis	ICD-9-CM	Diagnosis
422	Acute myocarditis	ICD-9-CM	Diagnosis
422.0	Acute myocarditis in diseases classified elsewhere	ICD-9-CM	Diagnosis
422.9	Other and unspecified acute myocarditis	ICD-9-CM	Diagnosis
422.90	Unspecified acute myocarditis	ICD-9-CM	Diagnosis
422.91	Idiopathic myocarditis	ICD-9-CM	Diagnosis
422.92	Septic myocarditis	ICD-9-CM	Diagnosis
422.93	Toxic myocarditis	ICD-9-CM	Diagnosis
422.99	Other acute myocarditis	ICD-9-CM	Diagnosis
423	Other diseases of pericardium	ICD-9-CM	Diagnosis
423.0	Hemopericardium	ICD-9-CM	Diagnosis
423.1	Adhesive pericarditis	ICD-9-CM	Diagnosis
423.2	Constrictive pericarditis	ICD-9-CM	Diagnosis
423.3	Cardiac tamponade	ICD-9-CM	Diagnosis
423.8	Other specified diseases of pericardium	ICD-9-CM	Diagnosis
423.9	Unspecified disease of pericardium	ICD-9-CM	Diagnosis
424	Other diseases of endocardium	ICD-9-CM	Diagnosis
424.0	Mitral valve disorders	ICD-9-CM	Diagnosis
424.1	Aortic valve disorders	ICD-9-CM	Diagnosis
424.2	Tricuspid valve disorders, specified as nonrheumatic	ICD-9-CM	Diagnosis
424.3	Pulmonary valve disorders	ICD-9-CM	Diagnosis
424.9	Endocarditis, valve unspecified	ICD-9-CM	Diagnosis
424.90	Endocarditis, valve unspecified, unspecified cause	ICD-9-CM	Diagnosis
424.91	Endocarditis in diseases classified elsewhere	ICD-9-CM	Diagnosis
424.99	Other endocarditis, valve unspecified	ICD-9-CM	Diagnosis
425	Cardiomyopathy	ICD-9-CM	Diagnosis
425.0	Endomyocardial fibrosis	ICD-9-CM	Diagnosis
425.1	Hypertrophic cardiomyopathy	ICD-9-CM	Diagnosis
425.11	Hypertrophic obstructive cardiomyopathy	ICD-9-CM	Diagnosis
425.18	Other hypertrophic cardiomyopathy	ICD-9-CM	Diagnosis
425.2	Obscure cardiomyopathy of Africa	ICD-9-CM	Diagnosis
425.3	Endocardial fibroelastosis	ICD-9-CM	Diagnosis
425.4	Other primary cardiomyopathies	ICD-9-CM	Diagnosis
425.5	Alcoholic cardiomyopathy	ICD-9-CM	Diagnosis
425.7	Nutritional and metabolic cardiomyopathy	ICD-9-CM	Diagnosis

cder\_mpl2r\_wp011 Page 145 of 259



Appendix F. List of International Classification of Diseases, Ninth Revision, Clinical Modification (ICD-9-CM), Current Procedural Terminology, Fourth Edition (CPT-4, Category I-III), and Healthcare Common Procedure Coding System (HCPCS) Diagnosis and Procedure Codes Used to Define Covariates and Subgroup Criteria in this Report

Code	Description	Code Type	Code Category
425.8	Cardiomyopathy in other diseases classified elsewhere	ICD-9-CM	Diagnosis
425.9	Unspecified secondary cardiomyopathy	ICD-9-CM	Diagnosis
426	Conduction disorders	ICD-9-CM	Diagnosis
426.0	Atrioventricular block, complete	ICD-9-CM	Diagnosis
426.1	Atrioventricular block, other and unspecified	ICD-9-CM	Diagnosis
426.10	Unspecified atrioventricular block	ICD-9-CM	Diagnosis
426.11	First degree atrioventricular block	ICD-9-CM	Diagnosis
426.12	Mobitz (type) II atrioventricular block	ICD-9-CM	Diagnosis
426.13	Other second degree atrioventricular block	ICD-9-CM	Diagnosis
426.2	Left bundle branch hemiblock	ICD-9-CM	Diagnosis
426.3	Other left bundle branch block	ICD-9-CM	Diagnosis
426.4	Right bundle branch block	ICD-9-CM	Diagnosis
426.5	Bundle branch block, other and unspecified	ICD-9-CM	Diagnosis
426.50	Unspecified bundle branch block	ICD-9-CM	Diagnosis
426.51	Right bundle branch block and left posterior fascicular block	ICD-9-CM	Diagnosis
426.52	Right bundle branch block and left anterior fascicular block	ICD-9-CM	Diagnosis
426.53	Other bilateral bundle branch block	ICD-9-CM	Diagnosis
426.54	Trifascicular block	ICD-9-CM	Diagnosis
426.6	Other heart block	ICD-9-CM	Diagnosis
426.7	Anomalous atrioventricular excitation	ICD-9-CM	Diagnosis
426.8	Other specified conduction disorders	ICD-9-CM	Diagnosis
426.81	Lown-Ganong-Levine syndrome	ICD-9-CM	Diagnosis
426.82	Long QT syndrome	ICD-9-CM	Diagnosis
426.89	Other specified conduction disorder	ICD-9-CM	Diagnosis
426.9	Unspecified conduction disorder	ICD-9-CM	Diagnosis
427	Cardiac dysrhythmias	ICD-9-CM	Diagnosis
427.0	Paroxysmal supraventricular tachycardia	ICD-9-CM	Diagnosis
427.1	Paroxysmal ventricular tachycardia	ICD-9-CM	Diagnosis
427.2	Unspecified paroxysmal tachycardia	ICD-9-CM	Diagnosis
427.3	Atrial fibrillation and flutter	ICD-9-CM	Diagnosis
427.31	Atrial fibrillation	ICD-9-CM	Diagnosis
427.32	Atrial flutter	ICD-9-CM	Diagnosis
427.4	Ventricular fibrillation and flutter	ICD-9-CM	Diagnosis
427.41	Ventricular fibrillation	ICD-9-CM	Diagnosis
427.42	Ventricular flutter	ICD-9-CM	Diagnosis
427.5	Cardiac arrest	ICD-9-CM	Diagnosis
427.6	Premature beats	ICD-9-CM	Diagnosis
427.60	Unspecified premature beats	ICD-9-CM	Diagnosis
427.61	Supraventricular premature beats	ICD-9-CM	Diagnosis
427.69	Other premature beats	ICD-9-CM	Diagnosis
427.8	Other specified cardiac dysrhythmias	ICD-9-CM	Diagnosis
427.81	Sinoatrial node dysfunction	ICD-9-CM	Diagnosis
427.89	Other specified cardiac dysrhythmias	ICD-9-CM	Diagnosis

cder\_mpl2r\_wp011 Page 146 of 259



Appendix F. List of International Classification of Diseases, Ninth Revision, Clinical Modification (ICD-9-CM), Current Procedural Terminology, Fourth Edition (CPT-4, Category I-III), and Healthcare Common Procedure Coding System (HCPCS) Diagnosis and Procedure Codes Used to Define Covariates and Subgroup Criteria in this Report

Code	Description	Code Type	Code Category
427.9	Unspecified cardiac dysrhythmia	ICD-9-CM	Diagnosis
429	Ill-defined descriptions and complications of heart disease	ICD-9-CM	Diagnosis
429.0	Unspecified myocarditis	ICD-9-CM	Diagnosis
429.1	Myocardial degeneration	ICD-9-CM	Diagnosis
429.2	Unspecified cardiovascular disease	ICD-9-CM	Diagnosis
429.3	Cardiomegaly	ICD-9-CM	Diagnosis
429.4	Functional disturbances following cardiac surgery	ICD-9-CM	Diagnosis
429.5	Rupture of chordae tendineae	ICD-9-CM	Diagnosis
429.6	Rupture of papillary muscle	ICD-9-CM	Diagnosis
429.7	Certain sequelae of myocardial infarction, not elsewhere classified	ICD-9-CM	Diagnosis
429.71	Acquired cardiac septal defect	ICD-9-CM	Diagnosis
429.79	Other certain sequelae of myocardial infarction, not elsewhere classified	ICD-9-CM	Diagnosis
429.8	Other ill-defined heart diseases	ICD-9-CM	Diagnosis
429.81	Other disorders of papillary muscle	ICD-9-CM	Diagnosis
429.82	Hyperkinetic heart disease	ICD-9-CM	Diagnosis
429.83	Takotsubo syndrome	ICD-9-CM	Diagnosis
429.89	Other ill-defined heart disease	ICD-9-CM	Diagnosis
429.9	Unspecified heart disease	ICD-9-CM	Diagnosis
440	Atherosclerosis	ICD-9-CM	Diagnosis
440.0	Atherosclerosis of aorta	ICD-9-CM	Diagnosis
440.1	Atherosclerosis of renal artery	ICD-9-CM	Diagnosis
440.2	Atherosclerosis of native arteries of the extremities	ICD-9-CM	Diagnosis
440.20	Atherosclerosis of native arteries of the extremities, unspecified	ICD-9-CM	Diagnosis
440.21	Atherosclerosis of native arteries of the extremities with intermittent claudication	ICD-9-CM	Diagnosis
440.22	Atherosclerosis of native arteries of the extremities with rest pain	ICD-9-CM	Diagnosis
440.23	Atherosclerosis of native arteries of the extremities with ulceration	ICD-9-CM	Diagnosis
440.24	Atherosclerosis of native arteries of the extremities with gangrene	ICD-9-CM	Diagnosis
440.29	Other atherosclerosis of native arteries of the extremities	ICD-9-CM	Diagnosis
440.3	Atherosclerosis of bypass graft of extremities	ICD-9-CM	Diagnosis
440.30	Atherosclerosis of unspecified bypass graft of extremities	ICD-9-CM	Diagnosis
440.31	Atherosclerosis of autologous vein bypass graft of extremities	ICD-9-CM	Diagnosis
440.32	Atherosclerosis of nonautologous biological bypass graft of extremities	ICD-9-CM	Diagnosis
440.4	Chronic total occlusion of artery of the extremities	ICD-9-CM	Diagnosis
440.8	Atherosclerosis of other specified arteries	ICD-9-CM	Diagnosis
440.9	Generalized and unspecified atherosclerosis	ICD-9-CM	Diagnosis
	Stroke (Broad Definition)		
430	Subarachnoid hemorrhage	ICD-9-CM	Diagnosis
431	Intracerebral hemorrhage	ICD-9-CM	Diagnosis
432	Other and unspecified intracranial hemorrhage	ICD-9-CM	Diagnosis
432.0	Nontraumatic extradural hemorrhage	ICD-9-CM	Diagnosis

cder\_mpl2r\_wp011 Page 147 of 259



Appendix F. List of International Classification of Diseases, Ninth Revision, Clinical Modification (ICD-9-CM), Current Procedural Terminology, Fourth Edition (CPT-4, Category I-III), and Healthcare Common Procedure Coding System (HCPCS) Diagnosis and Procedure Codes Used to Define Covariates and Subgroup Criteria in this Report

Code	Description	Code Type	Code Category
432.1	Subdural hemorrhage	ICD-9-CM	Diagnosis
432.9	Unspecified intracranial hemorrhage	ICD-9-CM	Diagnosis
433	Occlusion and stenosis of precerebral arteries	ICD-9-CM	Diagnosis
433.0	Occlusion and stenosis of basilar artery	ICD-9-CM	Diagnosis
433.00	Occlusion and stenosis of basilar artery without mention of cerebral infarction	ICD-9-CM	Diagnosis
433.01	Occlusion and stenosis of basilar artery with cerebral infarction	ICD-9-CM	Diagnosis
433.1	Occlusion and stenosis of carotid artery	ICD-9-CM	Diagnosis
433.10	Occlusion and stenosis of carotid artery without mention of cerebral infarction	ICD-9-CM	Diagnosis
433.11	Occlusion and stenosis of carotid artery with cerebral infarction	ICD-9-CM	Diagnosis
433.2	Occlusion and stenosis of vertebral artery	ICD-9-CM	Diagnosis
433.20	Occlusion and stenosis of vertebral artery without mention of cerebral infarction	ICD-9-CM	Diagnosis
433.21	Occlusion and stenosis of vertebral artery with cerebral infarction	ICD-9-CM	Diagnosis
433.3	Occlusion and stenosis of multiple and bilateral precerebral arteries	ICD-9-CM	Diagnosis
433.30	Occlusion and stenosis of multiple and bilateral precerebral arteries without mention of cerebral infarction	ICD-9-CM	Diagnosis
433.31	Occlusion and stenosis of multiple and bilateral precerebral arteries with cerebral infarction	ICD-9-CM	Diagnosis
433.8	Occlusion and stenosis of other specified precerebral artery	ICD-9-CM	Diagnosis
433.80	Occlusion and stenosis of other specified precerebral artery without mention of cerebral infarction	ICD-9-CM	Diagnosis
433.81	Occlusion and stenosis of other specified precerebral artery with cerebral infarction	ICD-9-CM	Diagnosis
433.9	Occlusion and stenosis of unspecified precerebral artery	ICD-9-CM	Diagnosis
433.90	Occlusion and stenosis of unspecified precerebral artery without mention of cerebral infarction	ICD-9-CM	Diagnosis
433.91	Occlusion and stenosis of unspecified precerebral artery with cerebral infarction	ICD-9-CM	Diagnosis
434	Occlusion of cerebral arteries	ICD-9-CM	Diagnosis
434.0	Cerebral thrombosis	ICD-9-CM	Diagnosis
434.00	Cerebral thrombosis without mention of cerebral infarction	ICD-9-CM	Diagnosis
434.01	Cerebral thrombosis with cerebral infarction	ICD-9-CM	Diagnosis
434.1	Cerebral embolism	ICD-9-CM	Diagnosis
434.10	Cerebral embolism without mention of cerebral infarction	ICD-9-CM	Diagnosis
434.11	Cerebral embolism with cerebral infarction	ICD-9-CM	Diagnosis
434.9	Unspecified cerebral artery occlusion	ICD-9-CM	Diagnosis
434.90	Unspecified cerebral artery occlusion without mention of cerebral infarction	ICD-9-CM	Diagnosis
434.91	Unspecified cerebral artery occlusion with cerebral infarction	ICD-9-CM	Diagnosis
436	Acute, but ill-defined, cerebrovascular disease	ICD-9-CM	Diagnosis

cder\_mpl2r\_wp011 Page 148 of 259



Code	Description	Code Type	Code Category
	Stroke (Narrow Definition)		
430	Subarachnoid hemorrhage	ICD-9-CM	Diagnosis
431	Intracerebral hemorrhage	ICD-9-CM	Diagnosis
433.01	Occlusion and stenosis of basilar artery with cerebral infarction	ICD-9-CM	Diagnosis
433.11	Occlusion and stenosis of carotid artery with cerebral infarction	ICD-9-CM	Diagnosis
433.21	Occlusion and stenosis of vertebral artery with cerebral infarction	ICD-9-CM	Diagnosis
433.31	Occlusion and stenosis of multiple and bilateral precerebral arteries with cerebral infarction	ICD-9-CM	Diagnosis
433.81	Occlusion and stenosis of other specified precerebral artery with cerebral infarction	ICD-9-CM	Diagnosis
433.91	Occlusion and stenosis of unspecified precerebral artery with cerebral infarction	ICD-9-CM	Diagnosis
434.01	Cerebral thrombosis with cerebral infarction	ICD-9-CM	Diagnosis
434.11	Cerebral embolism with cerebral infarction	ICD-9-CM	Diagnosis
434.91	Unspecified cerebral artery occlusion with cerebral infarction	ICD-9-CM	Diagnosis
436	Acute, but ill-defined, cerebrovascular disease	ICD-9-CM	Diagnosis
	Peripheral Arterial Disease		J
443.9	Unspecified peripheral vascular disease	ICD-9-CM	Diagnosis
	Coronary Revascularization Procedure		
	Coronary Artery Bypass Graft		
33510	Coronary artery bypass, vein only; single coronary venous graft	CPT-4	Procedure
33511	Coronary artery bypass, vein only; 2 coronary venous grafts	CPT-4	Procedure
33512	Coronary artery bypass, vein only; 3 coronary venous grafts	CPT-4	Procedure
33513	Coronary artery bypass, vein only; 4 coronary venous grafts	CPT-4	Procedure
33514	Coronary artery bypass, vein only; 5 coronary venous grafts	CPT-4	Procedure
33516	Coronary artery bypass, vein only; 6 or more coronary venous grafts	CPT-4	Procedure
33517	Coronary artery bypass, using venous graft(s) and arterial graft(s); single vein graft (List separately in addition to code for primary procedure)	CPT-4	Procedure
33518	Coronary artery bypass, using venous graft(s) and arterial graft(s); 2 venous grafts (List separately in addition to code for primary procedure)	CPT-4	Procedure
33519	Coronary artery bypass, using venous graft(s) and arterial graft(s); 3 venous grafts (List separately in addition to code for primary procedure)	CPT-4	Procedure
3351F	Negative screen for depressive symptoms as categorized by using a standardized depression screening/assessment tool (MDD)	CPT-2	Procedure
33520	Coronary Artery Bypass, Nonautogenous Graft (eg, Synthetic Or Cadaver); Single Graft	CPT-4	Procedure
33521	Coronary artery bypass, using venous graft(s) and arterial graft(s); 4 venous grafts (List separately in addition to code for primary procedure)	CPT-4	Procedure

cder\_mpl2r\_wp011 Page 149 of 259



Code	Description	Code Type	<b>Code Category</b>
33522	Coronary artery bypass, using venous graft(s) and arterial graft(s); 5 venous grafts (List separately in addition to code for primary procedure)	CPT-4	Procedure
33523	Coronary artery bypass, using venous graft(s) and arterial graft(s); 6 or more venous grafts (List separately in addition to code for primary procedure)	CPT-4	Procedure
33525	Coronary Artery Bypass, Nonautogenous Graft (eg, Synthetic Or Cadaver); Two Coronary Grafts	CPT-4	Procedure
33528	Coronary Artery Bypass, Nonautogenous Graft (eg, Synthetic Or Cadaver); Three Or More Coronary Grafts	CPT-4	Procedure
33530	Reoperation, coronary artery bypass procedure or valve procedure, more than 1 month after original operation (List separately in addition to code for primary procedure)	CPT-4	Procedure
33533	Coronary artery bypass, using arterial graft(s); single arterial graft	CPT-4	Procedure
33534	Coronary artery bypass, using arterial graft(s); 2 coronary arterial grafts	CPT-4	Procedure
33535	Coronary artery bypass, using arterial graft(s); 3 coronary arterial grafts	CPT-4	Procedure
33536	Coronary artery bypass, using arterial graft(s); 4 or more coronary arterial grafts	CPT-4	Procedure
33560	Myocardial Operation Combined With Coronary Bypass Procedure	CPT-4	Procedure
33570	CORONARY ANGIOPLASTY W/BYPASS	CPT-4	Procedure
33572	Coronary endarterectomy, open, any method, of left anterior descending, circumflex, or right coronary artery performed in conjunction with coronary artery bypass graft procedure, each vessel (List separately in addition to primary procedure)	CPT-4	Procedure
33575	CORON ANGIOPLSTY W/BYPASS; COMBO W/VASCULARIZAT	CPT-4	Procedure
35600	Harvest of upper extremity artery, 1 segment, for coronary artery bypass procedure (List separately in addition to code for primary procedure)	CPT-4	Procedure
36.10	Aortocoronary bypass for heart revascularization, not otherwise specified	ICD-9-CM	Procedure
36.11	(Aorto)coronary bypass of one coronary artery	ICD-9-CM	Procedure
36.12	(Aorto)coronary bypass of two coronary arteries	ICD-9-CM	Procedure
36.13	(Aorto)coronary bypass of three coronary arteries	ICD-9-CM	Procedure
36.14	(Aorto)coronary bypass of four or more coronary arteries	ICD-9-CM	Procedure
36.15	Single internal mammary-coronary artery bypass	ICD-9-CM	Procedure
36.16	Double internal mammary-coronary artery bypass	ICD-9-CM	Procedure
36.17	Abdominal-coronary artery bypass	ICD-9-CM	Procedure
36.19	Other bypass anastomosis for heart revascularization	ICD-9-CM	Procedure
36.2	Heart revascularization by arterial implant	ICD-9-CM	Procedure
996.03	Mechanical complication due to coronary bypass graft	ICD-9-CM	Diagnosis

cder\_mpl2r\_wp011 Page 150 of 259



Code	Description	Code Type	Code Category
S2205	Minimally invasive direct coronary artery bypass surgery involving minithoracotomy or mini-sternotomy surgery, performed under direct vision; using arterial graft(s), single coronary arterial graft	HCPCS	Procedure
S2206	Minimally invasive direct coronary artery bypass surgery involving minithoracotomy or mini-sternotomy surgery, performed under direct vision; using arterial graft(s), 2 coronary arterial grafts	HCPCS	Procedure
S2207	Minimally invasive direct coronary artery bypass surgery involving minithoracotomy or mini-sternotomy surgery, performed under direct vision; using venous graft only, single coronary venous graft	HCPCS	Procedure
S2208	Minimally invasive direct coronary artery bypass surgery involving minithoracotomy or mini-sternotomy surgery, performed under direct vision; using single arterial and venous graft(s), single venous graft	HCPCS	Procedure
S2209	Minimally invasive direct coronary artery bypass surgery involving minithoracotomy or mini-sternotomy surgery, performed under direct vision; using 2 arterial grafts and single venous graft	HCPCS	Procedure
V45.81	Postprocedural aortocoronary bypass status	ICD-9-CM	Diagnosis
	Percutaneous Coronary Intervention		
00.66	Percutaneous transluminal coronary angioplasty [PTCA]	ICD-9-CM	Procedure
17.55	Transluminal coronary atherectomy	ICD-9-CM	Procedure
36.01	Single vessel percutaneous transluminal coronary angioplasty [PTCA] or coronary atherectomy without mention of thrombolytic agent	ICD-9-CM	Procedure
36.02	Single vessel percutaneous transluminal coronary angioplasty [PTCA] or coronary atherectomy with thrombolytic agent	ICD-9-CM	Procedure
36.03	Open chest coronary artery angioplasty	ICD-9-CM	Procedure
36.04	Intracoronary artery thrombolytic infusion	ICD-9-CM	Procedure
36.05	Multiple vessel (percutaneous) transluminal coronary angioplasty [PTCA] or coronary atherectomy performed during the same operation, with or without mention of thrombolytic agent	ICD-9-CM	Procedure
36.06	Insertion of non-drug-eluting coronary artery stent(s)	ICD-9-CM	Procedure
36.07	Insertion of drug-eluting coronary artery stent(s)	ICD-9-CM	Procedure
36.09	Other removal of coronary artery obstruction	ICD-9-CM	Procedure
37.22	Left heart cardiac catheterization	ICD-9-CM	Procedure
37.23	Combined right and left heart cardiac catheterization	ICD-9-CM	Procedure
88.50	Angiocardiography, not otherwise specified	ICD-9-CM	Procedure
88.51	Angiocardiography of venae cavae	ICD-9-CM	Procedure
88.52	Angiocardiography of right heart structures	ICD-9-CM	Procedure
88.53	Angiocardiography of left heart structures	ICD-9-CM	Procedure
88.54	Combined right and left heart angiocardiography	ICD-9-CM	Procedure
88.55	Coronary arteriography using single catheter	ICD-9-CM	Procedure
88.56	Coronary arteriography using two catheters	ICD-9-CM	Procedure
88.57	Other and unspecified coronary arteriography	ICD-9-CM	Procedure

cder\_mpl2r\_wp011 Page 151 of 259



Code	Description	Code Type	Code Category
88.58	Negative-contrast cardiac roentgenography	ICD-9-CM	Procedure
38.59	Intra-operative coronary fluorescence vascular angiography	ICD-9-CM	Procedure
92973	Percutaneous transluminal coronary thrombectomy mechanical (List separately in addition to code for primary procedure)	CPT-4	Procedure
92974	Transcatheter placement of radiation delivery device for subsequent coronary intravascular brachytherapy (List separately in addition to code for primary procedure)	CPT-4	Procedure
92977	Thrombolysis, coronary; by intravenous infusion	CPT-4	Procedure
92980	Transcatheter placement of an intracoronary stent(s), percutaneous, with or without other therapeutic intervention, any method; single vessel	CPT-4	Procedure
92981	Transcatheter placement of an intracoronary stent(s), percutaneous, with or without other therapeutic intervention, any method; each additional vessel (List separately in addition to code for primary procedure)	CPT-4	Procedure
92982	Percutaneous transluminal coronary balloon angioplasty; single vessel	CPT-4	Procedure
92984	Percutaneous transluminal coronary balloon angioplasty; each additional vessel (List separately in addition to code for primary procedure)	CPT-4	Procedure
92987	Percutaneous balloon valvuloplasty; mitral valve	CPT-4	Procedure
92995	Percutaneous transluminal coronary atherectomy, by mechanical or other method, with or without balloon angioplasty; single vessel	CPT-4	Procedure
92996	Percutaneous transluminal coronary atherectomy, by mechanical or other method, with or without balloon angioplasty; each additional vessel (List separately in addition to code for primary procedure)	CPT-4	Procedure
G0290	Transcatheter placement of a drug eluting intracoronary stent(s), percutaneous, with or without other therapeutic intervention, any method; single vessel	HCPCS	Procedure
G0291	Transcatheter placement of a drug eluting intracoronary stent(s), percutaneous, with or without other therapeutic intervention, any method; each additional vessel	HCPCS	Procedure
V45.82	Postprocedural percutaneous transluminal coronary angioplasty status	ICD-9-CM	Diagnosis
	Carotid Revascularization Procedure		
	Carotid Endarterectomy, Stenting, Angioplasty or Atherec	tomy	
00.61	Percutaneous angioplasty of extracranial vessel(s)	ICD-9-CM	Procedure
00.63	Percutaneous insertion of carotid artery stent(s)	ICD-9-CM	Procedure
0075T	Transcatheter placement of extracranial vertebral artery stent(s), including radiologic supervision and interpretation, open or percutaneous; initial vessel	CPT Category III	Procedure

cder\_mpl2r\_wp011 Page 152 of 259



Code	Description	Code Type	Code Category
0076T	Transcatheter placement of extracranial vertebral artery stent(s), including radiologic supervision and interpretation, open or percutaneous; each additional vessel (List separately in addition to code for primary procedure)	CPT Category III	Procedure
35301	Thromboendarterectomy, including patch graft, if performed; carotid, vertebral, subclavian, by neck incision	CPT-4	Procedure
35390	Reoperation, carotid, thromboendarterectomy, more than 1 month after original operation (List separately in addition to code for primary procedure)	CPT-4	Procedure
35501	Bypass graft, with vein; common carotid-ipsilateral internal carotid	CPT-4	Procedure
35601	Bypass graft, with other than vein; common carotid-ipsilateral internal carotid	CPT-4	Procedure
35901	Excision of infected graft; neck	CPT-4	Procedure
37215	Transcatheter placement of intravascular stent(s), cervical carotid artery, open or percutaneous, including angioplasty, when performed, and radiological supervision and interpretation; with distal embolic protection	CPT-4	Procedure
37216	Transcatheter placement of intravascular stent(s), cervical carotid artery, open or percutaneous, including angioplasty, when performed, and radiological supervision and interpretation; without distal embolic protection	CPT-4	Procedure
38.11	Endarterectomy of intracranial vessels	ICD-9-CM	Procedure
38.12	Endarterectomy of other vessels of head and neck	ICD-9-CM	Procedure
S2211	Transcatheter placement of intravascular stent(s), carotid artery,	HCPCS	Procedure
	percutaneous, unilateral (if performed bilaterally, use-50 modifier)		
	Carotid Bypass		
39.28	Extracranial-intracranial (EC-IC) vascular bypass	ICD-9-CM	Procedure
	Lower Extremity Revascularization Procedure		
	Lower Extremity Endarterectomy, Stenting, Angioplasty or Art	herectomy	
35454	Transluminal balloon angioplasty, open; iliac	CPT-4	Procedure
35456	Transluminal balloon angioplasty, open; femoral-popliteal	CPT-4	Procedure
35459	Transluminal balloon angioplasty, open; tibioperoneal trunk and branches	CPT-4	Procedure
35470	Transluminal balloon angioplasty, percutaneous; tibioperoneal trunk or branches, each vessel	CPT-4	Procedure
35473	Transluminal balloon angioplasty, percutaneous; iliac	CPT-4	Procedure
35474	Transluminal balloon angioplasty, percutaneous; femoral-popliteal	CPT-4	Procedure
35482	Transluminal peripheral atherectomy, open; iliac	CPT-4	Procedure
35483	Transluminal peripheral atherectomy, open; femoral-popliteal	CPT-4	Procedure
35492	Transluminal peripheral atherectomy, percutaneous; iliac	CPT-4	Procedure
35493	Transluminal peripheral atherectomy, percutaneous; femoral-popliteal	CPT-4	Procedure

cder\_mpl2r\_wp011 Page 153 of 259



Code	Description	Code Type	<b>Code Category</b>
35495	Transluminal peripheral atherectomy, percutaneous; tibioperoneal trunk and branches	CPT-4	Procedure
37207	Transcatheter placement of an intravascular stent(s) (except coronary, carotid, vertebral, iliac and lower extremity arteries), open; initial vessel	CPT-4	Procedure
37208	Transcatheter placement of an intravascular stent(s) (except coronary, carotid, vertebral, iliac and lower extremity arteries), open; each additional vessel (List separately in addition to code for primary procedure)	CPT-4	Procedure
37220	Revascularization, endovascular, open or percutaneous, iliac artery, unilateral, initial vessel; with transluminal angioplasty	CPT-4	Procedure
37221	Revascularization, endovascular, open or percutaneous, iliac artery, unilateral, initial vessel; with transluminal stent placement(s), includes angioplasty within the same vessel, when performed	CPT-4	Procedure
37222	Revascularization, endovascular, open or percutaneous, iliac artery, each additional ipsilateral iliac vessel; with transluminal angioplasty (List separately in addition to code for primary procedure)	CPT-4	Procedure
37223	Revascularization, endovascular, open or percutaneous, iliac artery, each additional ipsilateral iliac vessel; with transluminal stent placement(s), includes angioplasty within the same vessel, when performed (List separately in addition to code for primary procedure)	CPT-4	Procedure
37224	Revascularization, endovascular, open or percutaneous, femoral, popliteal artery(s), unilateral; with transluminal angioplasty	CPT-4	Procedure
37225	Revascularization, endovascular, open or percutaneous, femoral, popliteal artery(s), unilateral; with atherectomy, includes angioplasty within the same vessel, when performed	CPT-4	Procedure
37226	Revascularization, endovascular, open or percutaneous, femoral, popliteal artery(s), unilateral; with transluminal stent placement(s), includes angioplasty within the same vessel, when performed	CPT-4	Procedure
37227	Revascularization, endovascular, open or percutaneous, femoral, popliteal artery(s), unilateral; with transluminal stent placement(s) and atherectomy, includes angioplasty within the same vessel, when performed	CPT-4	Procedure
37228	Revascularization, endovascular, open or percutaneous, tibial, peroneal artery, unilateral, initial vessel; with transluminal angioplasty	CPT-4	Procedure
37229	Revascularization, endovascular, open or percutaneous, tibial, peroneal artery, unilateral, initial vessel; with atherectomy, includes angioplasty within the same vessel, when performed	CPT-4	Procedure

cder\_mpl2r\_wp011 Page 154 of 259



Code	Description	Code Type	Code Category
37230	Revascularization, endovascular, open or percutaneous, tibial, peroneal artery, unilateral, initial vessel; with transluminal stent placement(s), includes angioplasty within the same vessel, when performed	CPT-4	Procedure
37231	Revascularization, endovascular, open or percutaneous, tibial, peroneal artery, unilateral, initial vessel; with transluminal stent placement(s) and atherectomy, includes angioplasty within the same vessel, when performed	CPT-4	Procedure
37232	Revascularization, endovascular, open or percutaneous, tibial/peroneal artery, unilateral, each additional vessel; with transluminal angioplasty (List separately in addition to code for primary procedure)	CPT-4	Procedure
37233	Revascularization, endovascular, open or percutaneous, tibial/peroneal artery, unilateral, each additional vessel; with atherectomy, includes angioplasty within the same vessel, when performed (List separately in addition to code for primary procedure)	CPT-4	Procedure
37234	Revascularization, endovascular, open or percutaneous, tibial/peroneal artery, unilateral, each additional vessel; with transluminal stent placement(s), includes angioplasty within the same vessel, when performed (List separately in addition to code for primary procedure)	CPT-4	Procedure
37235	Revascularization, endovascular, open or percutaneous, tibial/peroneal artery, unilateral, each additional vessel; with transluminal stent placement(s) and atherectomy, includes angioplasty within the same vessel, when performed (List separately in addition to code for primary procedure)	CPT-4	Procedure
38.10	Endarterectomy, unspecified site	ICD-9-CM	Procedure
38.18	Endarterectomy of lower limb arteries	ICD-9-CM	Procedure
	Lower Extremity Bypass		
35666	Bypass graft, with other than vein; femoral-anterior tibial, posterior tibial, or peroneal artery	CPT-4	Procedure
35351	Thromboendarterectomy, including patch graft, if performed; iliac	CPT-4	Procedure
35355	Thromboendarterectomy, including patch graft, if performed; iliofemoral	CPT-4	Procedure
35361	Thromboendarterectomy, including patch graft, if performed; combined aortoiliac	CPT-4	Procedure
35363	Thromboendarterectomy, including patch graft, if performed; combined aortoiliofemoral	CPT-4	Procedure
35371	Thromboendarterectomy, including patch graft, if performed; common femoral	CPT-4	Procedure
35372	Thromboendarterectomy, including patch graft, if performed; deep (profunda) femoral	CPT-4	Procedure

cder\_mpl2r\_wp011 Page 155 of 259



Appendix F. List of International Classification of Diseases, Ninth Revision, Clinical Modification (ICD-9-CM), Current Procedural Terminology, Fourth Edition (CPT-4, Category I-III), and Healthcare Common Procedure Coding System (HCPCS) Diagnosis and Procedure Codes Used to Define Covariates and Subgroup Criteria in this Report

Code	Description	Code Type	Code Category
35521	Bypass graft, with vein; axillary-femoral	CPT-4	Procedure
35533	Bypass graft, with vein; axillary-femoral-femoral	CPT-4	Procedure
35541	Bypass graft, with vein; aortoiliac or bi-iliac	CPT-4	Procedure
35546	Bypass graft, with vein; aortofemoral or bifemoral	CPT-4	Procedure
35548	Bypass graft, with vein; aortoiliofemoral, unilateral	CPT-4	Procedure
35549	Bypass graft, with vein; aortoiliofemoral, bilateral	CPT-4	Procedure
35551	Bypass graft, with vein; aortofemoral-popliteal	CPT-4	Procedure
35556	Bypass graft, with vein; femoral-popliteal	CPT-4	Procedure
35558	Bypass graft, with vein; femoral-femoral	CPT-4	Procedure
35563	Bypass graft, with vein; ilioiliac	CPT-4	Procedure
35565	Bypass graft, with vein; iliofemoral	CPT-4	Procedure
35566	Bypass graft, with vein; femoral-anterior tibial, posterior tibial, peroneal	CPT-4	Procedure
	artery or other distal vessels		
35570	Bypass graft, with vein; tibial-tibial, peroneal-tibial, or tibial/peroneal trunk-tibial	CPT-4	Procedure
35571	Bypass graft, with vein; popliteal-tibial, -peroneal artery or other distal vessels	CPT-4	Procedure
35582	In-situ vein bypass; aortofemoral-popliteal (only femoral-popliteal portion in-situ)	n CPT-4	Procedure
35583	In-situ vein bypass; femoral-popliteal	CPT-4	Procedure
35585	In-situ vein bypass; femoral-anterior tibial, posterior tibial, or peroneal artery	CPT-4	Procedure
35587	In-situ vein bypass; popliteal-tibial, peroneal	CPT-4	Procedure
35621	Bypass graft, with other than vein; axillary-femoral	CPT-4	Procedure
35623	Bypass graft, with other than vein; axillary-popliteal or -tibial	CPT-4	Procedure
35637	Bypass graft, with other than vein; aortoiliac	CPT-4	Procedure
35638	Bypass graft, with other than vein; aortobi-iliac	CPT-4	Procedure
35641	Bypass graft, with other than vein; aortoiliac or bi-iliac	CPT-4	Procedure
35646	Bypass graft, with other than vein; aortobifemoral	CPT-4	Procedure
35647	Bypass graft, with other than vein; aortofemoral	CPT-4	Procedure
35651	Bypass graft, with other than vein; aortofemoral-popliteal	CPT-4	Procedure
35654	Bypass graft, with other than vein; axillary-femoral-femoral	CPT-4	Procedure
35656	Bypass graft, with other than vein; femoral-popliteal	CPT-4	Procedure
35661	Bypass graft, with other than vein; femoral-femoral	CPT-4	Procedure
35663	Bypass graft, with other than vein; ilioiliac	CPT-4	Procedure
35665	Bypass graft, with other than vein; iliofemoral	CPT-4	Procedure
35671	Bypass graft, with other than vein; popliteal-tibial or -peroneal artery	CPT-4	Procedure
35681	Bypass graft; composite, prosthetic and vein (List separately in addition to code for primary procedure)	CPT-4	Procedure
35682	Bypass graft; autogenous composite, 2 segments of veins from 2 locations (List separately in addition to code for primary procedure)	s CPT-4	Procedure

cder\_mpl2r\_wp011 Page 156 of 259



Code	Description	Code Type	Code Category
35683	Bypass graft; autogenous composite, 3 or more segments of vein from 2	CPT-4	Procedure
	or more locations (List separately in addition to code for primary procedure)		
35879	Revision, lower extremity arterial bypass, without thrombectomy, open; with vein patch angioplasty	CPT-4	Procedure
39.25	Aorta-iliac-femoral bypass	ICD-9-CM	Procedure
39.29	Other (peripheral) vascular shunt or bypass	ICD-9-CM	Procedure
	Lower Extremity Amputation		
27295	Disarticulation of hip	CPT-4	Procedure
27590	Amputation, thigh, through femur, any level;	CPT-4	Procedure
27591	Amputation, thigh, through femur, any level; immediate fitting technique including first cast	CPT-4	Procedure
27592	Amputation, thigh, through femur, any level; open, circular (guillotine)	CPT-4	Procedure
27598	Disarticulation at knee	CPT-4	Procedure
27880	Amputation, leg, through tibia and fibula;	CPT-4	Procedure
27881	Amputation, leg, through tibia and fibula; with immediate fitting technique including application of first cast	CPT-4	Procedure
27882	Amputation, leg, through tibia and fibula; open, circular (guillotine)	CPT-4	Procedure
27888	Amputation, ankle, through malleoli of tibia and fibula (eg, Syme, Pirogoff type procedures), with plastic closure and resection of nerves	CPT-4	Procedure
27889	Ankle disarticulation	CPT-4	Procedure
28800	Amputation, foot; midtarsal (eg, Chopart type procedure)	CPT-4	Procedure
28805	Amputation, foot; transmetatarsal	CPT-4	Procedure
28810	Amputation, metatarsal, with toe, single	CPT-4	Procedure
28820	Amputation, toe; metatarsophalangeal joint	CPT-4	Procedure
28825	Amputation, toe; interphalangeal joint	CPT-4	Procedure
84.10	Lower limb amputation, not otherwise specified	ICD-9-CM	Procedure
84.11	Amputation of toe	ICD-9-CM	Procedure
84.12	Amputation through foot	ICD-9-CM	Procedure
84.13	Disarticulation of ankle	ICD-9-CM	Procedure
84.14	Amputation of ankle through malleoli of tibia and fibula	ICD-9-CM	Procedure
84.15	Other amputation below knee	ICD-9-CM	Procedure
84.16	Disarticulation of knee	ICD-9-CM	Procedure
84.17	Amputation above knee	ICD-9-CM	Procedure
	Comorbidity		
	Asthma		
493	Asthma	ICD-9-CM	Diagnosis
493.0	Extrinsic asthma	ICD-9-CM	Diagnosis
493.00	Extrinsic asthma, unspecified	ICD-9-CM	Diagnosis
493.01	Extrinsic asthma with status asthmaticus	ICD-9-CM	Diagnosis

cder\_mpl2r\_wp011 Page 157 of 259



Appendix F. List of International Classification of Diseases, Ninth Revision, Clinical Modification (ICD-9-CM), Current Procedural Terminology, Fourth Edition (CPT-4, Category I-III), and Healthcare Common Procedure Coding System (HCPCS) Diagnosis and Procedure Codes Used to Define Covariates and Subgroup Criteria in this Report

Code	Description	Code Type	Code Category
493.02	Extrinsic asthma, with (acute) exacerbation	ICD-9-CM	Diagnosis
493.1	Intrinsic asthma	ICD-9-CM	Diagnosis
493.10	Intrinsic asthma, unspecified	ICD-9-CM	Diagnosis
493.11	Intrinsic asthma with status asthmaticus	ICD-9-CM	Diagnosis
493.12	Intrinsic asthma, with (acute) exacerbation	ICD-9-CM	Diagnosis
493.2	Chronic obstructive asthma	ICD-9-CM	Diagnosis
493.20	Chronic obstructive asthma, unspecified	ICD-9-CM	Diagnosis
493.21	Chronic obstructive asthma with status asthmaticus	ICD-9-CM	Diagnosis
493.22	Chronic obstructive asthma, with (acute) exacerbation	ICD-9-CM	Diagnosis
493.8	Other forms of asthma	ICD-9-CM	Diagnosis
493.81	Exercise induced bronchospasm	ICD-9-CM	Diagnosis
493.82	Cough variant asthma	ICD-9-CM	Diagnosis
493.9	Unspecified asthma	ICD-9-CM	Diagnosis
493.90	Asthma, unspecified, unspecified status	ICD-9-CM	Diagnosis
493.91	Asthma, unspecified with status asthmaticus	ICD-9-CM	Diagnosis
493.92	Asthma, unspecified, with (acute) exacerbation	ICD-9-CM	Diagnosis
	Cancer (Excluding Non-Melanoma Skin Cancer)		
140	Malignant neoplasm of lip	ICD-9-CM	Diagnosis
140.0	Malignant neoplasm of upper lip, vermilion border	ICD-9-CM	Diagnosis
140.1	Malignant neoplasm of lower lip, vermilion border	ICD-9-CM	Diagnosis
140.3	Malignant neoplasm of upper lip, inner aspect	ICD-9-CM	Diagnosis
140.4	Malignant neoplasm of lower lip, inner aspect	ICD-9-CM	Diagnosis
140.5	Malignant neoplasm of lip, inner aspect, unspecified as to upper or lower	ICD-9-CM	Diagnosis
140.6	Malignant neoplasm of commissure of lip	ICD-9-CM	Diagnosis
140.8	Malignant neoplasm of other sites of lip	ICD-9-CM	Diagnosis
140.9	Malignant neoplasm of lip, vermilion border, unspecified as to upper or lower	ICD-9-CM	Diagnosis
141	Malignant neoplasm of tongue	ICD-9-CM	Diagnosis
141.0	Malignant neoplasm of base of tongue	ICD-9-CM	Diagnosis
141.1	Malignant neoplasm of dorsal surface of tongue	ICD-9-CM	Diagnosis
141.2	Malignant neoplasm of tip and lateral border of tongue	ICD-9-CM	Diagnosis
141.3	Malignant neoplasm of ventral surface of tongue	ICD-9-CM	Diagnosis
141.4	Malignant neoplasm of anterior two-thirds of tongue, part unspecified	ICD-9-CM	Diagnosis
141.5	Malignant neoplasm of junctional zone of tongue	ICD-9-CM	Diagnosis
141.6	Malignant neoplasm of lingual tonsil	ICD-9-CM	Diagnosis
141.8	Malignant neoplasm of other sites of tongue	ICD-9-CM	Diagnosis
141.9	Malignant neoplasm of tongue, unspecified site	ICD-9-CM	Diagnosis
142	Malignant neoplasm of major salivary glands	ICD-9-CM	Diagnosis
142.0	Malignant neoplasm of parotid gland	ICD-9-CM	Diagnosis
142.1	Malignant neoplasm of submandibular gland	ICD-9-CM	Diagnosis
142.2	Malignant neoplasm of sublingual gland	ICD-9-CM	Diagnosis

cder\_mpl2r\_wp011 Page 158 of 259



Appendix F. List of International Classification of Diseases, Ninth Revision, Clinical Modification (ICD-9-CM), Current Procedural Terminology, Fourth Edition (CPT-4, Category I-III), and Healthcare Common Procedure Coding System (HCPCS) Diagnosis and Procedure Codes Used to Define Covariates and Subgroup Criteria in this Report

Code	Description	Code Type	Code Category
142.8	Malignant neoplasm of other major salivary glands	ICD-9-CM	Diagnosis
142.9	Malignant neoplasm of salivary gland, unspecified	ICD-9-CM	Diagnosis
143	Malignant neoplasm of gum	ICD-9-CM	Diagnosis
143.0	Malignant neoplasm of upper gum	ICD-9-CM	Diagnosis
143.1	Malignant neoplasm of lower gum	ICD-9-CM	Diagnosis
143.8	Malignant neoplasm of other sites of gum	ICD-9-CM	Diagnosis
143.9	Malignant neoplasm of gum, unspecified site	ICD-9-CM	Diagnosis
144	Malignant neoplasm of floor of mouth	ICD-9-CM	Diagnosis
144.0	Malignant neoplasm of anterior portion of floor of mouth	ICD-9-CM	Diagnosis
144.1	Malignant neoplasm of lateral portion of floor of mouth	ICD-9-CM	Diagnosis
144.8	Malignant neoplasm of other sites of floor of mouth	ICD-9-CM	Diagnosis
144.9	Malignant neoplasm of floor of mouth, part unspecified	ICD-9-CM	Diagnosis
145	Malignant neoplasm of other and unspecified parts of mouth	ICD-9-CM	Diagnosis
145.0	Malignant neoplasm of cheek mucosa	ICD-9-CM	Diagnosis
145.1	Malignant neoplasm of vestibule of mouth	ICD-9-CM	Diagnosis
145.2	Malignant neoplasm of hard palate	ICD-9-CM	Diagnosis
145.3	Malignant neoplasm of soft palate	ICD-9-CM	Diagnosis
145.4	Malignant neoplasm of uvula	ICD-9-CM	Diagnosis
145.5	Malignant neoplasm of palate, unspecified	ICD-9-CM	Diagnosis
145.6	Malignant neoplasm of retromolar area	ICD-9-CM	Diagnosis
145.8	Malignant neoplasm of other specified parts of mouth	ICD-9-CM	Diagnosis
145.9	Malignant neoplasm of mouth, unspecified site	ICD-9-CM	Diagnosis
146	Malignant neoplasm of oropharynx	ICD-9-CM	Diagnosis
146.0	Malignant neoplasm of tonsil	ICD-9-CM	Diagnosis
146.1	Malignant neoplasm of tonsillar fossa	ICD-9-CM	Diagnosis
146.2	Malignant neoplasm of tonsillar pillars (anterior) (posterior)	ICD-9-CM	Diagnosis
146.3	Malignant neoplasm of vallecula	ICD-9-CM	Diagnosis
146.4	Malignant neoplasm of anterior aspect of epiglottis	ICD-9-CM	Diagnosis
146.5	Malignant neoplasm of junctional region of oropharynx	ICD-9-CM	Diagnosis
146.6	Malignant neoplasm of lateral wall of oropharynx	ICD-9-CM	Diagnosis
146.7	Malignant neoplasm of posterior wall of oropharynx	ICD-9-CM	Diagnosis
146.8	Malignant neoplasm of other specified sites of oropharynx	ICD-9-CM	Diagnosis
146.9	Malignant neoplasm of oropharynx, unspecified site	ICD-9-CM	Diagnosis
147	Malignant neoplasm of nasopharynx	ICD-9-CM	Diagnosis
147.0	Malignant neoplasm of superior wall of nasopharynx	ICD-9-CM	Diagnosis
147.1	Malignant neoplasm of posterior wall of nasopharynx	ICD-9-CM	Diagnosis
147.2	Malignant neoplasm of lateral wall of nasopharynx	ICD-9-CM	Diagnosis
147.3	Malignant neoplasm of anterior wall of nasopharynx	ICD-9-CM	Diagnosis
147.8	Malignant neoplasm of other specified sites of nasopharynx	ICD-9-CM	Diagnosis
147.9	Malignant neoplasm of nasopharynx, unspecified site	ICD-9-CM	Diagnosis
148	Malignant neoplasm of hypopharynx	ICD-9-CM	Diagnosis
148.0	Malignant neoplasm of postcricoid region of hypopharynx	ICD-9-CM	Diagnosis
148.1	Malignant neoplasm of pyriform sinus	ICD-9-CM	Diagnosis
			5

cder\_mpl2r\_wp011 Page 159 of 259



Appendix F. List of International Classification of Diseases, Ninth Revision, Clinical Modification (ICD-9-CM), Current Procedural Terminology, Fourth Edition (CPT-4, Category I-III), and Healthcare Common Procedure Coding System (HCPCS) Diagnosis and Procedure Codes Used to Define Covariates and Subgroup Criteria in this Report

Code	Description	Code Type	Code Category
148.2	Malignant neoplasm of aryepiglottic fold, hypopharyngeal aspect	ICD-9-CM	Diagnosis
148.3	Malignant neoplasm of posterior hypopharyngeal wall	ICD-9-CM	Diagnosis
148.8	Malignant neoplasm of other specified sites of hypopharynx	ICD-9-CM	Diagnosis
148.9	Malignant neoplasm of hypopharynx, unspecified site	ICD-9-CM	Diagnosis
149	Malignant neoplasm of other and ill-defined sites within the lip, oral	ICD-9-CM	Diagnosis
	cavity, and pharynx		
149.0	Malignant neoplasm of pharynx, unspecified	ICD-9-CM	Diagnosis
149.1	Malignant neoplasm of Waldeyer's ring	ICD-9-CM	Diagnosis
149.8	Malignant neoplasm of other sites within the lip and oral cavity	ICD-9-CM	Diagnosis
149.9	Malignant neoplasm of ill-defined sites of lip and oral cavity	ICD-9-CM	Diagnosis
150	Malignant neoplasm of esophagus	ICD-9-CM	Diagnosis
150.0	Malignant neoplasm of cervical esophagus	ICD-9-CM	Diagnosis
150.1	Malignant neoplasm of thoracic esophagus	ICD-9-CM	Diagnosis
150.2	Malignant neoplasm of abdominal esophagus	ICD-9-CM	Diagnosis
150.3	Malignant neoplasm of upper third of esophagus	ICD-9-CM	Diagnosis
150.4	Malignant neoplasm of middle third of esophagus	ICD-9-CM	Diagnosis
150.5	Malignant neoplasm of lower third of esophagus	ICD-9-CM	Diagnosis
150.8	Malignant neoplasm of other specified part of esophagus	ICD-9-CM	Diagnosis
150.9	Malignant neoplasm of esophagus, unspecified site	ICD-9-CM	Diagnosis
151	Malignant neoplasm of stomach	ICD-9-CM	Diagnosis
151.0	Malignant neoplasm of cardia	ICD-9-CM	Diagnosis
151.1	Malignant neoplasm of pylorus	ICD-9-CM	Diagnosis
151.2	Malignant neoplasm of pyloric antrum	ICD-9-CM	Diagnosis
151.3	Malignant neoplasm of fundus of stomach	ICD-9-CM	Diagnosis
151.4	Malignant neoplasm of body of stomach	ICD-9-CM	Diagnosis
151.5	Malignant neoplasm of lesser curvature of stomach, unspecified	ICD-9-CM	Diagnosis
151.6	Malignant neoplasm of greater curvature of stomach, unspecified	ICD-9-CM	Diagnosis
151.8	Malignant neoplasm of other specified sites of stomach	ICD-9-CM	Diagnosis
151.9	Malignant neoplasm of stomach, unspecified site	ICD-9-CM	Diagnosis
152	Malignant neoplasm of small intestine, including duodenum	ICD-9-CM	Diagnosis
152.0	Malignant neoplasm of duodenum	ICD-9-CM	Diagnosis
152.1	Malignant neoplasm of jejunum	ICD-9-CM	Diagnosis
152.2	Malignant neoplasm of ileum	ICD-9-CM	Diagnosis
152.3	Malignant neoplasm of Meckel's diverticulum	ICD-9-CM	Diagnosis
152.8	Malignant neoplasm of other specified sites of small intestine	ICD-9-CM	Diagnosis
152.9	Malignant neoplasm of small intestine, unspecified site	ICD-9-CM	Diagnosis
153	Malignant neoplasm of colon	ICD-9-CM	Diagnosis
153.0	Malignant neoplasm of hepatic flexure	ICD-9-CM	Diagnosis
153.1	Malignant neoplasm of transverse colon	ICD-9-CM	Diagnosis
153.2	Malignant neoplasm of descending colon	ICD-9-CM	Diagnosis
153.3	Malignant neoplasm of sigmoid colon	ICD-9-CM	Diagnosis
153.4	Malignant neoplasm of cecum	ICD-9-CM	Diagnosis
153.5	Malignant neoplasm of appendix	ICD-9-CM	Diagnosis

cder\_mpl2r\_wp011 Page 160 of 259



Appendix F. List of International Classification of Diseases, Ninth Revision, Clinical Modification (ICD-9-CM), Current Procedural Terminology, Fourth Edition (CPT-4, Category I-III), and Healthcare Common Procedure Coding System (HCPCS) Diagnosis and Procedure Codes Used to Define Covariates and Subgroup Criteria in this Report

Code	Description	Code Type	<b>Code Category</b>
153.6	Malignant neoplasm of ascending colon	ICD-9-CM	Diagnosis
153.7	Malignant neoplasm of splenic flexure	ICD-9-CM	Diagnosis
153.8	Malignant neoplasm of other specified sites of large intestine	ICD-9-CM	Diagnosis
153.9	Malignant neoplasm of colon, unspecified site	ICD-9-CM	Diagnosis
154	Malignant neoplasm of rectum, rectosigmoid junction, and anus	ICD-9-CM	Diagnosis
154.0	Malignant neoplasm of rectosigmoid junction	ICD-9-CM	Diagnosis
154.1	Malignant neoplasm of rectum	ICD-9-CM	Diagnosis
154.2	Malignant neoplasm of anal canal	ICD-9-CM	Diagnosis
154.3	Malignant neoplasm of anus, unspecified site	ICD-9-CM	Diagnosis
154.8	Malignant neoplasm of other sites of rectum, rectosigmoid junction, and anus	ICD-9-CM	Diagnosis
155	Malignant neoplasm of liver and intrahepatic bile ducts	ICD-9-CM	Diagnosis
155.0	Malignant neoplasm of liver, primary	ICD-9-CM	Diagnosis
155.1	Malignant neoplasm of intrahepatic bile ducts	ICD-9-CM	Diagnosis
155.2	Malignant neoplasm of liver, not specified as primary or secondary	ICD-9-CM	Diagnosis
156	Malignant neoplasm of gallbladder and extrahepatic bile ducts	ICD-9-CM	Diagnosis
156.0	Malignant neoplasm of gallbladder	ICD-9-CM	Diagnosis
156.1	Malignant neoplasm of extrahepatic bile ducts	ICD-9-CM	Diagnosis
156.2	Malignant neoplasm of ampulla of Vater	ICD-9-CM	Diagnosis
156.8	Malignant neoplasm of other specified sites of gallbladder and extrahepatic bile ducts	ICD-9-CM	Diagnosis
156.9	Malignant neoplasm of biliary tract, part unspecified site	ICD-9-CM	Diagnosis
150.5	Malignant neoplasm of pancreas	ICD-9-CM	Diagnosis
157.0	Malignant neoplasm of head of pancreas	ICD-9-CM	Diagnosis
157.0	Malignant neoplasm of body of pancreas	ICD-9-CM	Diagnosis
157.1	Malignant neoplasm of tail of pancreas	ICD-9-CM	Diagnosis
157.2	Malignant neoplasm of pancreatic duct	ICD-9-CM	Diagnosis
157.4	Malignant neoplasm of islets of Langerhans	ICD-9-CM	Diagnosis
157.4	Malignant neoplasm of other specified sites of pancreas	ICD-9-CM	Diagnosis
157.9	Malignant neoplasm of pancreas, part unspecified	ICD-9-CM	Diagnosis
158	Malignant neoplasm of retroperitoneum and peritoneum	ICD-9-CM	Diagnosis
158.0	Malignant neoplasm of retroperitoneum	ICD-9-CM	Diagnosis
158.8	Malignant neoplasm of specified parts of peritoneum	ICD-9-CM	Diagnosis
158.9	Malignant neoplasm of peritoneum, unspecified	ICD-9-CM	Diagnosis
158.5	Malignant neoplasm of other and ill-defined sites within the digestive	ICD-9-CM	Diagnosis
133	organs and peritoneum	ICD-3-CIVI	Diagnosis
159.0	Malignant neoplasm of intestinal tract, part unspecified	ICD-9-CM	Diagnosis
159.1	Malignant neoplasm of spleen, not elsewhere classified	ICD-9-CM	Diagnosis
159.8	Malignant neoplasm of other sites of digestive system and intra- abdominal organs	ICD-9-CM	Diagnosis
159.9	Malignant neoplasm of ill-defined sites of digestive organs and peritoneum	ICD-9-CM	Diagnosis

cder\_mpl2r\_wp011 Page 161 of 259



Appendix F. List of International Classification of Diseases, Ninth Revision, Clinical Modification (ICD-9-CM), Current Procedural Terminology, Fourth Edition (CPT-4, Category I-III), and Healthcare Common Procedure Coding System (HCPCS) Diagnosis and Procedure Codes Used to Define Covariates and Subgroup Criteria in this Report

Code	Description	Code Type	Code Category
160	Malignant neoplasm of nasal cavities, middle ear, and accessory sinuses	ICD-9-CM	Diagnosis
160.0	Malignant neoplasm of nasal cavities	ICD-9-CM	Diagnosis
160.1	Malignant neoplasm of auditory tube, middle ear, and mastoid air cells	ICD-9-CM	Diagnosis
160.2	Malignant neoplasm of maxillary sinus	ICD-9-CM	Diagnosis
160.3	Malignant neoplasm of ethmoidal sinus	ICD-9-CM	Diagnosis
160.4	Malignant neoplasm of frontal sinus	ICD-9-CM	Diagnosis
160.5	Malignant neoplasm of sphenoidal sinus	ICD-9-CM	Diagnosis
160.8	Malignant neoplasm of other sites of nasal cavities, middle ear, and accessory sinuses	ICD-9-CM	Diagnosis
160.9	Malignant neoplasm of site of nasal cavities, middle ear, and accessory sinus, unspecified site	ICD-9-CM	Diagnosis
161	Malignant neoplasm of larynx	ICD-9-CM	Diagnosis
161.0	Malignant neoplasm of glottis	ICD-9-CM	Diagnosis
161.1	Malignant neoplasm of supraglottis	ICD-9-CM	Diagnosis
161.2	Malignant neoplasm of subglottis	ICD-9-CM	Diagnosis
161.3	Malignant neoplasm of laryngeal cartilages	ICD-9-CM	Diagnosis
161.8	Malignant neoplasm of other specified sites of larynx	ICD-9-CM	Diagnosis
161.9	Malignant neoplasm of larynx, unspecified site	ICD-9-CM	Diagnosis
162	Malignant neoplasm of trachea, bronchus, and lung	ICD-9-CM	Diagnosis
162.0	Malignant neoplasm of trachea	ICD-9-CM	Diagnosis
162.2	Malignant neoplasm of main bronchus	ICD-9-CM	Diagnosis
162.3	Malignant neoplasm of upper lobe, bronchus, or lung	ICD-9-CM	Diagnosis
162.4	Malignant neoplasm of middle lobe, bronchus, or lung	ICD-9-CM	Diagnosis
162.5	Malignant neoplasm of lower lobe, bronchus, or lung	ICD-9-CM	Diagnosis
162.8	Malignant neoplasm of other parts of bronchus or lung	ICD-9-CM	Diagnosis
162.9	Malignant neoplasm of bronchus and lung, unspecified site	ICD-9-CM	Diagnosis
163	Malignant neoplasm of pleura	ICD-9-CM	Diagnosis
163.0	Malignant neoplasm of parietal pleura	ICD-9-CM	Diagnosis
163.1	Malignant neoplasm of visceral pleura	ICD-9-CM	Diagnosis
163.8	Malignant neoplasm of other specified sites of pleura	ICD-9-CM	Diagnosis
163.9	Malignant neoplasm of pleura, unspecified site	ICD-9-CM	Diagnosis
164	Malignant neoplasm of thymus, heart, and mediastinum	ICD-9-CM	Diagnosis
164.0	Malignant neoplasm of thymus	ICD-9-CM	Diagnosis
164.1	Malignant neoplasm of heart	ICD-9-CM	Diagnosis
164.2	Malignant neoplasm of anterior mediastinum	ICD-9-CM	Diagnosis
164.3	Malignant neoplasm of posterior mediastinum	ICD-9-CM	Diagnosis
164.8	Malignant neoplasm of other parts of mediastinum	ICD-9-CM	Diagnosis
164.9	Malignant neoplasm of mediastinum, part unspecified	ICD-9-CM	Diagnosis
165	Malignant neoplasm of other and ill-defined sites within the respiratory system and intrathoracic organs	ICD-9-CM	Diagnosis
165.0	Malignant neoplasm of upper respiratory tract, part unspecified	ICD-9-CM	Diagnosis

cder\_mpl2r\_wp011 Page 162 of 259



Code	Description	Code Type	Code Category
165.8	Malignant neoplasm of other sites within the respiratory system and intrathoracic organs	ICD-9-CM	Diagnosis
165.9	Malignant neoplasm of ill-defined sites within the respiratory system	ICD-9-CM	Diagnosis
170	Malignant neoplasm of bone and articular cartilage	ICD-9-CM	Diagnosis
170.0	Malignant neoplasm of bones of skull and face, except mandible	ICD-9-CM	Diagnosis
170.1	Malignant neoplasm of mandible	ICD-9-CM	Diagnosis
170.2	Malignant neoplasm of vertebral column, excluding sacrum and coccyx	ICD-9-CM	Diagnosis
170.3	Malignant neoplasm of ribs, sternum, and clavicle	ICD-9-CM	Diagnosis
170.4	Malignant neoplasm of scapula and long bones of upper limb	ICD-9-CM	Diagnosis
170.5	Malignant neoplasm of short bones of upper limb	ICD-9-CM	Diagnosis
170.6	Malignant neoplasm of pelvic bones, sacrum, and coccyx	ICD-9-CM	Diagnosis
170.7	Malignant neoplasm of long bones of lower limb	ICD-9-CM	Diagnosis
170.8	Malignant neoplasm of short bones of lower limb	ICD-9-CM	Diagnosis
170.9	Malignant neoplasm of bone and articular cartilage, site unspecified	ICD-9-CM	Diagnosis
171	Malignant neoplasm of connective and other soft tissue	ICD-9-CM	Diagnosis
171.0	Malignant neoplasm of connective and other soft tissue of head, face, and neck	ICD-9-CM	Diagnosis
171.2	Malignant neoplasm of connective and other soft tissue of upper limb, including shoulder	ICD-9-CM	Diagnosis
171.3	Malignant neoplasm of connective and other soft tissue of lower limb, including hip	ICD-9-CM	Diagnosis
171.4	Malignant neoplasm of connective and other soft tissue of thorax	ICD-9-CM	Diagnosis
171.5	Malignant neoplasm of connective and other soft tissue of abdomen	ICD-9-CM	Diagnosis
171.6	Malignant neoplasm of connective and other soft tissue of pelvis	ICD-9-CM	Diagnosis
171.7	Malignant neoplasm of connective and other soft tissue of trunk, unspecified site	ICD-9-CM	Diagnosis
171.8	Malignant neoplasm of other specified sites of connective and other soft tissue	ICD-9-CM	Diagnosis
171.9	Malignant neoplasm of connective and other soft tissue, site unspecified	ICD-9-CM	Diagnosis
172	Malignant melanoma of skin	ICD-9-CM	Diagnosis
172.0	Malignant melanoma of skin of lip	ICD-9-CM	Diagnosis
172.1	Malignant melanoma of skin of eyelid, including canthus	ICD-9-CM	Diagnosis
172.2	Malignant melanoma of skin of ear and external auditory canal	ICD-9-CM	Diagnosis
172.3	Malignant melanoma of skin of other and unspecified parts of face	ICD-9-CM	Diagnosis
172.4	Malignant melanoma of skin of scalp and neck	ICD-9-CM	Diagnosis
172.5	Malignant melanoma of skin of trunk, except scrotum	ICD-9-CM	Diagnosis
172.6	Malignant melanoma of skin of upper limb, including shoulder	ICD-9-CM	Diagnosis
172.7	Malignant melanoma of skin of lower limb, including hip	ICD-9-CM	Diagnosis

cder\_mpl2r\_wp011 Page 163 of 259



Appendix F. List of International Classification of Diseases, Ninth Revision, Clinical Modification (ICD-9-CM), Current Procedural Terminology, Fourth Edition (CPT-4, Category I-III), and Healthcare Common Procedure Coding System (HCPCS) Diagnosis and Procedure Codes Used to Define Covariates and Subgroup Criteria in this Report

172.8         Malignant melanoma of other specified sites of skin         ICD-9-CM         Diagnosis           172.9         Melanoma of skin, site unspecified         ICD-9-CM         Diagnosis           174.0         Malignant neoplasm of female breast         ICD-9-CM         Diagnosis           174.1         Malignant neoplasm of injople and areola of female breast         ICD-9-CM         Diagnosis           174.2         Malignant neoplasm of upper-inner quadrant of female breast         ICD-9-CM         Diagnosis           174.3         Malignant neoplasm of upper-outer quadrant of female breast         ICD-9-CM         Diagnosis           174.4         Malignant neoplasm of lower-outer quadrant of female breast         ICD-9-CM         Diagnosis           174.5         Malignant neoplasm of axillary tail of female breast         ICD-9-CM         Diagnosis           174.6         Malignant neoplasm of of ther specified sites of female breast         ICD-9-CM         Diagnosis           174.9         Malignant neoplasm of breast (female), unspecified site         ICD-9-CM         Diagnosis           175.0         Malignant neoplasm of nipple and areola of male breast         ICD-9-CM         Diagnosis           175.9         Malignant neoplasm of of ther and unspecified sites of male breast         ICD-9-CM         Diagnosis           175.9         K	Code	Description	Code Type	Code Category
174. Malignant neoplasm of female breast ICD-9-CM Diagnosis 174.0 Malignant neoplasm of nipple and areola of female breast ICD-9-CM Diagnosis 174.1 Malignant neoplasm of central portion of female breast ICD-9-CM Diagnosis 174.2 Malignant neoplasm of upper-inner quadrant of female breast ICD-9-CM Diagnosis 174.3 Malignant neoplasm of upper-outer quadrant of female breast ICD-9-CM Diagnosis 174.4 Malignant neoplasm of upper-outer quadrant of female breast ICD-9-CM Diagnosis 174.5 Malignant neoplasm of lower-outer quadrant of female breast ICD-9-CM Diagnosis 174.6 Malignant neoplasm of oxillary tail of female breast ICD-9-CM Diagnosis 174.8 Malignant neoplasm of other specified sites of female breast ICD-9-CM Diagnosis 174.9 Malignant neoplasm of breast (female), unspecified site ICD-9-CM Diagnosis 175.0 Malignant neoplasm of male breast ICD-9-CM Diagnosis 175.0 Malignant neoplasm of mipple and areola of male breast ICD-9-CM Diagnosis 175.0 Malignant neoplasm of other and unspecified sites of male breast ICD-9-CM Diagnosis 176.0 Kaposi's sarcoma of skin ICD-9-CM Diagnosis 176.0 Kaposi's sarcoma of skin ICD-9-CM Diagnosis 176.1 Kaposi's sarcoma of skin ICD-9-CM Diagnosis 176.2 Kaposi's sarcoma of palate ICD-9-CM Diagnosis 176.3 Kaposi's sarcoma of palate ICD-9-CM Diagnosis 176.4 Kaposi's sarcoma of palate ICD-9-CM Diagnosis 176.5 Kaposi's sarcoma of palate ICD-9-CM Diagnosis 176.6 Kaposi's sarcoma of palate ICD-9-CM Diagnosis 176.8 Kaposi's sarcoma of palate ICD-9-CM Diagnosis 176.9 Kaposi's sarcoma of other specified sites ICD-9-CM Diagnosis 176.9 Kaposi's sarcoma of other specified sites ICD-9-CM Diagnosis 176.9 Malignant neoplasm of cervix uteri ICD-9-CM Diagnosis 176.9 Kaposi's sarcoma of other specified sites ICD-9-CM Diagnosis 176.9 Malignant neoplasm of cervix uteri ICD-9-CM Diagnosis 176.9 Malignant neoplasm of endocervix ICD-9-CM Diagnosis 180.0 Malignant neoplasm of other specified sites of cervix ICD-9-CM Diagnosis 180.1 Malignant neoplasm of other specified sites of cervix ICD-9-CM Diagnosis 180.9 Malig	172.8	Malignant melanoma of other specified sites of skin	ICD-9-CM	Diagnosis
174.0Malignant neoplasm of nipple and areola of female breastICD-9-CMDiagnosis174.1Malignant neoplasm of central portion of female breastICD-9-CMDiagnosis174.2Malignant neoplasm of upper-inner quadrant of female breastICD-9-CMDiagnosis174.3Malignant neoplasm of lower-inner quadrant of female breastICD-9-CMDiagnosis174.4Malignant neoplasm of upper-outer quadrant of female breastICD-9-CMDiagnosis174.5Malignant neoplasm of avillary tail of female breastICD-9-CMDiagnosis174.6Malignant neoplasm of avillary tail of female breastICD-9-CMDiagnosis174.8Malignant neoplasm of other specified sites of female breastICD-9-CMDiagnosis175.9Malignant neoplasm of breast (female), unspecified siteICD-9-CMDiagnosis175.9Malignant neoplasm of other and unspecified sites of male breastICD-9-CMDiagnosis175.9Malignant neoplasm of other and unspecified sites of male breastICD-9-CMDiagnosis176.0Kaposi's sarcomaICD-9-CMDiagnosis176.1Kaposi's sarcoma of skinICD-9-CMDiagnosis176.2Kaposi's sarcoma of palateICD-9-CMDiagnosis176.3Kaposi's sarcoma of gastrointestinal sitesICD-9-CMDiagnosis176.4Kaposi's sarcoma of lungICD-9-CMDiagnosis176.5Kaposi's sarcoma of other specified sitesICD-9-CMDiagnosis176.8Kaposi's sarcoma of other specified sitesICD-9-CMDia	172.9	Melanoma of skin, site unspecified	ICD-9-CM	Diagnosis
174.1Malignant neoplasm of central portion of female breastICD-9-CMDiagnosis174.2Malignant neoplasm of upper-inner quadrant of female breastICD-9-CMDiagnosis174.3Malignant neoplasm of lower-inner quadrant of female breastICD-9-CMDiagnosis174.4Malignant neoplasm of upper-outer quadrant of female breastICD-9-CMDiagnosis174.5Malignant neoplasm of lower-outer quadrant of female breastICD-9-CMDiagnosis174.6Malignant neoplasm of axillary tail of female breastICD-9-CMDiagnosis174.8Malignant neoplasm of other specified sites of female breastICD-9-CMDiagnosis175.9Malignant neoplasm of male breastICD-9-CMDiagnosis175.0Malignant neoplasm of male breastICD-9-CMDiagnosis175.9Malignant neoplasm of other and unspecified sites of male breastICD-9-CMDiagnosis176.0Kaposi's sarcomaICD-9-CMDiagnosis176.1Kaposi's sarcoma of skinICD-9-CMDiagnosis176.2Kaposi's sarcoma of palateICD-9-CMDiagnosis176.3Kaposi's sarcoma of palateICD-9-CMDiagnosis176.5Kaposi's sarcoma of lungICD-9-CMDiagnosis176.6Kaposi's sarcoma of lungICD-9-CMDiagnosis176.7Kaposi's sarcoma of lungICD-9-CMDiagnosis176.8Kaposi's sarcoma of other specified sitesICD-9-CMDiagnosis176.9Kaposi's sarcoma of other specified sitesICD-9-CMDiagno	174	Malignant neoplasm of female breast	ICD-9-CM	Diagnosis
174.2Malignant neoplasm of upper-inner quadrant of female breastICD-9-CMDiagnosis174.3Malignant neoplasm of lower-inner quadrant of female breastICD-9-CMDiagnosis174.4Malignant neoplasm of upper-outer quadrant of female breastICD-9-CMDiagnosis174.5Malignant neoplasm of lower-outer quadrant of female breastICD-9-CMDiagnosis174.6Malignant neoplasm of axillary tail of female breastICD-9-CMDiagnosis174.8Malignant neoplasm of other specified sites of female breastICD-9-CMDiagnosis174.9Malignant neoplasm of breast (female), unspecified siteICD-9-CMDiagnosis175.0Malignant neoplasm of nipple and areola of male breastICD-9-CMDiagnosis175.9Malignant neoplasm of other and unspecified sites of male breastICD-9-CMDiagnosis176.0Kaposi's sarcoma of skinICD-9-CMDiagnosis176.1Kaposi's sarcoma of skinICD-9-CMDiagnosis176.2Kaposi's sarcoma of soft tissueICD-9-CMDiagnosis176.3Kaposi's sarcoma of palateICD-9-CMDiagnosis176.4Kaposi's sarcoma of gastrointestinal sitesICD-9-CMDiagnosis176.5Kaposi's sarcoma of lungICD-9-CMDiagnosis176.5Kaposi's sarcoma of other specified sitesICD-9-CMDiagnosis176.9Kaposi's sarcoma of other specified siteICD-9-CMDiagnosis176.9Malignant neoplasm of uterus, part unspecifiedICD-9-CMDiagnosis180 </td <td>174.0</td> <td>Malignant neoplasm of nipple and areola of female breast</td> <td>ICD-9-CM</td> <td>Diagnosis</td>	174.0	Malignant neoplasm of nipple and areola of female breast	ICD-9-CM	Diagnosis
174.3Malignant neoplasm of lower-inner quadrant of female breastICD-9-CMDiagnosis174.4Malignant neoplasm of upper-outer quadrant of female breastICD-9-CMDiagnosis174.5Malignant neoplasm of lower-outer quadrant of female breastICD-9-CMDiagnosis174.6Malignant neoplasm of axillary tail of female breastICD-9-CMDiagnosis174.8Malignant neoplasm of other specified sites of female breastICD-9-CMDiagnosis174.9Malignant neoplasm of breast (female), unspecified siteICD-9-CMDiagnosis175Malignant neoplasm of male breastICD-9-CMDiagnosis175.0Malignant neoplasm of nipple and areola of male breastICD-9-CMDiagnosis176.0Kaposi's sarcomaICD-9-CMDiagnosis176.1Kaposi's sarcoma of soft tissueICD-9-CMDiagnosis176.2Kaposi's sarcoma of palateICD-9-CMDiagnosis176.3Kaposi's sarcoma of palateICD-9-CMDiagnosis176.4Kaposi's sarcoma of gastrointestinal sitesICD-9-CMDiagnosis176.5Kaposi's sarcoma of lungICD-9-CMDiagnosis176.6Kaposi's sarcoma of lungICD-9-CMDiagnosis176.7Kaposi's sarcoma of other specified sitesICD-9-CMDiagnosis176.8Kaposi's sarcoma of unspecified sitesICD-9-CMDiagnosis176.9Kaposi's sarcoma of unspecified sitesICD-9-CMDiagnosis180Malignant neoplasm of other specified sites of cervixICD-9-CM	174.1	Malignant neoplasm of central portion of female breast	ICD-9-CM	Diagnosis
174.4Malignant neoplasm of upper-outer quadrant of female breastICD-9-CMDiagnosis174.5Malignant neoplasm of lower-outer quadrant of female breastICD-9-CMDiagnosis174.6Malignant neoplasm of axillary tail of female breastICD-9-CMDiagnosis174.8Malignant neoplasm of other specified sites of female breastICD-9-CMDiagnosis174.9Malignant neoplasm of breast (female), unspecified siteICD-9-CMDiagnosis175.0Malignant neoplasm of male breastICD-9-CMDiagnosis175.0Malignant neoplasm of other and unspecified sites of male breastICD-9-CMDiagnosis175.9Malignant neoplasm of other and unspecified sites of male breastICD-9-CMDiagnosis176.0Kaposi's sarcomaICD-9-CMDiagnosis176.1Kaposi's sarcoma of skinICD-9-CMDiagnosis176.2Kaposi's sarcoma of soft tissueICD-9-CMDiagnosis176.3Kaposi's sarcoma of palateICD-9-CMDiagnosis176.4Kaposi's sarcoma of gastrointestinal sitesICD-9-CMDiagnosis176.5Kaposi's sarcoma of lymph nodesICD-9-CMDiagnosis176.9Kaposi's sarcoma of lymph nodesICD-9-CMDiagnosis176.9Kaposi's sarcoma of other specified sitesICD-9-CMDiagnosis180Malignant neoplasm of other specified sitesICD-9-CMDiagnosis180Malignant neoplasm of endocervixICD-9-CMDiagnosis180.0Malignant neoplasm of endocervixICD-9-CM </td <td>174.2</td> <td>Malignant neoplasm of upper-inner quadrant of female breast</td> <td>ICD-9-CM</td> <td>Diagnosis</td>	174.2	Malignant neoplasm of upper-inner quadrant of female breast	ICD-9-CM	Diagnosis
174.5Malignant neoplasm of lower-outer quadrant of female breastICD-9-CMDiagnosis174.6Malignant neoplasm of axillary tail of female breastICD-9-CMDiagnosis174.8Malignant neoplasm of other specified sites of female breastICD-9-CMDiagnosis174.9Malignant neoplasm of breast (female), unspecified siteICD-9-CMDiagnosis175Malignant neoplasm of male breastICD-9-CMDiagnosis175.0Malignant neoplasm of nipple and areola of male breastICD-9-CMDiagnosis175.9Malignant neoplasm of other and unspecified sites of male breastICD-9-CMDiagnosis176Kaposi's sarcomaICD-9-CMDiagnosis176.1Kaposi's sarcoma of skinICD-9-CMDiagnosis176.2Kaposi's sarcoma of palateICD-9-CMDiagnosis176.3Kaposi's sarcoma of gastrointestinal sitesICD-9-CMDiagnosis176.4Kaposi's sarcoma of lungICD-9-CMDiagnosis176.5Kaposi's sarcoma of lungICD-9-CMDiagnosis176.6Kaposi's sarcoma of other specified sitesICD-9-CMDiagnosis176.9Kaposi's sarcoma of unspecified siteICD-9-CMDiagnosis176.9Kaposi's sarcoma of uterus, part unspecifiedICD-9-CMDiagnosis180.0Malignant neoplasm of cervix uteriICD-9-CMDiagnosis180.0Malignant neoplasm of exocervixICD-9-CMDiagnosis180.1Malignant neoplasm of other specified sites of cervixICD-9-CMDiagnosis </td <td>174.3</td> <td>Malignant neoplasm of lower-inner quadrant of female breast</td> <td>ICD-9-CM</td> <td>Diagnosis</td>	174.3	Malignant neoplasm of lower-inner quadrant of female breast	ICD-9-CM	Diagnosis
174.6Malignant neoplasm of axillary tail of female breastICD-9-CMDiagnosis174.8Malignant neoplasm of other specified sites of female breastICD-9-CMDiagnosis174.9Malignant neoplasm of breast (female), unspecified siteICD-9-CMDiagnosis175Malignant neoplasm of miable breastICD-9-CMDiagnosis175.0Malignant neoplasm of nipple and areola of male breastICD-9-CMDiagnosis176.1Kaposi's sarcomaICD-9-CMDiagnosis176.2Kaposi's sarcoma of skinICD-9-CMDiagnosis176.1Kaposi's sarcoma of soft tissueICD-9-CMDiagnosis176.2Kaposi's sarcoma of soft tissueICD-9-CMDiagnosis176.3Kaposi's sarcoma of gastrointestinal sitesICD-9-CMDiagnosis176.4Kaposi's sarcoma of gastrointestinal sitesICD-9-CMDiagnosis176.5Kaposi's sarcoma of lungICD-9-CMDiagnosis176.6Kaposi's sarcoma of lymph nodesICD-9-CMDiagnosis176.7Kaposi's sarcoma of other specified sitesICD-9-CMDiagnosis176.9Kaposi's sarcoma of other specified sitesICD-9-CMDiagnosis176.9Malignant neoplasm of urrus, part unspecifiedICD-9-CMDiagnosis180.0Malignant neoplasm of ecrvix uteriICD-9-CMDiagnosis180.1Malignant neoplasm of ecrvix uteriICD-9-CMDiagnosis180.2Malignant neoplasm of other specified sites of cervixICD-9-CMDiagnosis180.3	174.4	Malignant neoplasm of upper-outer quadrant of female breast	ICD-9-CM	Diagnosis
174.8Malignant neoplasm of other specified sites of female breastICD-9-CMDiagnosis174.9Malignant neoplasm of breast (female), unspecified siteICD-9-CMDiagnosis175Malignant neoplasm of male breastICD-9-CMDiagnosis175.0Malignant neoplasm of nipple and areola of male breastICD-9-CMDiagnosis175.9Malignant neoplasm of other and unspecified sites of male breastICD-9-CMDiagnosis176Kaposi's sarcomaICD-9-CMDiagnosis176.1Kaposi's sarcoma of skinICD-9-CMDiagnosis176.2Kaposi's sarcoma of soft tissueICD-9-CMDiagnosis176.3Kaposi's sarcoma of palateICD-9-CMDiagnosis176.4Kaposi's sarcoma of gastrointestinal sitesICD-9-CMDiagnosis176.5Kaposi's sarcoma of lungICD-9-CMDiagnosis176.6Kaposi's sarcoma of lumph nodesICD-9-CMDiagnosis176.9Kaposi's sarcoma of their specified sitesICD-9-CMDiagnosis176.9Kaposi's sarcoma of uther specified sitesICD-9-CMDiagnosis180Malignant neoplasm of uterus, part unspecifiedICD-9-CMDiagnosis180.0Malignant neoplasm of erevix uteriICD-9-CMDiagnosis180.1Malignant neoplasm of endocervixICD-9-CMDiagnosis180.8Malignant neoplasm of endocervix uteri, unspecified sites of cervixICD-9-CMDiagnosis180.9Malignant neoplasm of other specified sites of cervixICD-9-CMDiagnosis </td <td>174.5</td> <td>Malignant neoplasm of lower-outer quadrant of female breast</td> <td>ICD-9-CM</td> <td>Diagnosis</td>	174.5	Malignant neoplasm of lower-outer quadrant of female breast	ICD-9-CM	Diagnosis
174.9Malignant neoplasm of breast (female), unspecified siteICD-9-CMDiagnosis175Malignant neoplasm of male breastICD-9-CMDiagnosis175.0Malignant neoplasm of nipple and areola of male breastICD-9-CMDiagnosis175.9Malignant neoplasm of other and unspecified sites of male breastICD-9-CMDiagnosis176Kaposi's sarcoma of SkinICD-9-CMDiagnosis176.1Kaposi's sarcoma of soft tissueICD-9-CMDiagnosis176.2Kaposi's sarcoma of palateICD-9-CMDiagnosis176.3Kaposi's sarcoma of gastrointestinal sitesICD-9-CMDiagnosis176.4Kaposi's sarcoma of lungICD-9-CMDiagnosis176.5Kaposi's sarcoma of lymph nodesICD-9-CMDiagnosis176.8Kaposi's sarcoma of other specified sitesICD-9-CMDiagnosis176.9Kaposi's sarcoma of unspecified sitesICD-9-CMDiagnosis180Malignant neoplasm of uterus, part unspecifiedICD-9-CMDiagnosis180.0Malignant neoplasm of cervix uteriICD-9-CMDiagnosis180.1Malignant neoplasm of exocervixICD-9-CMDiagnosis180.8Malignant neoplasm of exocervixICD-9-CMDiagnosis180.9Malignant neoplasm of other specified sites of cervixICD-9-CMDiagnosis181.0Malignant neoplasm of other specified sites of cervixICD-9-CMDiagnosis182.0Malignant neoplasm of other specified sites of body of uterusICD-9-CMDiagnosis	174.6	Malignant neoplasm of axillary tail of female breast	ICD-9-CM	Diagnosis
175Malignant neoplasm of male breastICD-9-CMDiagnosis175.0Malignant neoplasm of nipple and areola of male breastICD-9-CMDiagnosis175.9Malignant neoplasm of other and unspecified sites of male breastICD-9-CMDiagnosis176Kaposi's sarcomaICD-9-CMDiagnosis176.0Kaposi's sarcoma of skinICD-9-CMDiagnosis176.1Kaposi's sarcoma of soft tissueICD-9-CMDiagnosis176.2Kaposi's sarcoma of palateICD-9-CMDiagnosis176.3Kaposi's sarcoma of gastrointestinal sitesICD-9-CMDiagnosis176.4Kaposi's sarcoma of lungICD-9-CMDiagnosis176.5Kaposi's sarcoma of lymph nodesICD-9-CMDiagnosis176.8Kaposi's sarcoma of other specified sitesICD-9-CMDiagnosis176.9Kaposi's sarcoma of unspecified siteICD-9-CMDiagnosis179Malignant neoplasm of uterus, part unspecifiedICD-9-CMDiagnosis180Malignant neoplasm of cervix uteriICD-9-CMDiagnosis180.0Malignant neoplasm of endocervixICD-9-CMDiagnosis180.1Malignant neoplasm of exocervixICD-9-CMDiagnosis180.9Malignant neoplasm of exocervix uteri, unspecified sites of cervixICD-9-CMDiagnosis180.9Malignant neoplasm of other specified sites of cervixICD-9-CMDiagnosis180.0Malignant neoplasm of other specified sites of cervixICD-9-CMDiagnosis180.0Malignant neop	174.8	Malignant neoplasm of other specified sites of female breast	ICD-9-CM	Diagnosis
175.0Malignant neoplasm of nipple and areola of male breastICD-9-CMDiagnosis175.9Malignant neoplasm of other and unspecified sites of male breastICD-9-CMDiagnosis176Kaposi's sarcomaICD-9-CMDiagnosis176.0Kaposi's sarcoma of skinICD-9-CMDiagnosis176.1Kaposi's sarcoma of soft tissueICD-9-CMDiagnosis176.2Kaposi's sarcoma of palateICD-9-CMDiagnosis176.3Kaposi's sarcoma of gastrointestinal sitesICD-9-CMDiagnosis176.4Kaposi's sarcoma of lungICD-9-CMDiagnosis176.5Kaposi's sarcoma of lymph nodesICD-9-CMDiagnosis176.9Kaposi's sarcoma of other specified sitesICD-9-CMDiagnosis176.9Kaposi's sarcoma of unspecified siteICD-9-CMDiagnosis179Malignant neoplasm of uterus, part unspecifiedICD-9-CMDiagnosis180Malignant neoplasm of ervix uteriICD-9-CMDiagnosis180.0Malignant neoplasm of exocervixICD-9-CMDiagnosis180.1Malignant neoplasm of other specified sites of cervixICD-9-CMDiagnosis180.9Malignant neoplasm of other specified sites of cervixICD-9-CMDiagnosis181Malignant neoplasm of body of uterusICD-9-CMDiagnosis182Malignant neoplasm of corpus uteri, except isthmusICD-9-CMDiagnosis182.0Malignant neoplasm of other specified sites of body of uterusICD-9-CMDiagnosis182.1M	174.9	Malignant neoplasm of breast (female), unspecified site	ICD-9-CM	Diagnosis
175.9Malignant neoplasm of other and unspecified sites of male breastICD-9-CMDiagnosis176Kaposi's sarcomaICD-9-CMDiagnosis176.0Kaposi's sarcoma of skinICD-9-CMDiagnosis176.1Kaposi's sarcoma of soft tissueICD-9-CMDiagnosis176.2Kaposi's sarcoma of palateICD-9-CMDiagnosis176.3Kaposi's sarcoma of gastrointestinal sitesICD-9-CMDiagnosis176.4Kaposi's sarcoma of lungICD-9-CMDiagnosis176.5Kaposi's sarcoma of lymph nodesICD-9-CMDiagnosis176.8Kaposi's sarcoma of other specified sitesICD-9-CMDiagnosis176.9Kaposi's sarcoma of unspecified siteICD-9-CMDiagnosis179Malignant neoplasm of uterus, part unspecifiedICD-9-CMDiagnosis180Malignant neoplasm of cervix uteriICD-9-CMDiagnosis180.0Malignant neoplasm of endocervixICD-9-CMDiagnosis180.1Malignant neoplasm of exocervixICD-9-CMDiagnosis180.8Malignant neoplasm of other specified sites of cervixICD-9-CMDiagnosis180.9Malignant neoplasm of cervix uteri, unspecified siteICD-9-CMDiagnosis181Malignant neoplasm of body of uterusICD-9-CMDiagnosis182Malignant neoplasm of corpus uteri, except isthmusICD-9-CMDiagnosis182.1Malignant neoplasm of other specified sites of body of uterusICD-9-CMDiagnosis183Malignant neoplasm of oth	175	Malignant neoplasm of male breast	ICD-9-CM	Diagnosis
176Kaposi's sarcomaICD-9-CMDiagnosis176.0Kaposi's sarcoma of skinICD-9-CMDiagnosis176.1Kaposi's sarcoma of soft tissueICD-9-CMDiagnosis176.2Kaposi's sarcoma of palateICD-9-CMDiagnosis176.3Kaposi's sarcoma of gastrointestinal sitesICD-9-CMDiagnosis176.4Kaposi's sarcoma of lungICD-9-CMDiagnosis176.5Kaposi's sarcoma of lymph nodesICD-9-CMDiagnosis176.8Kaposi's sarcoma of other specified sitesICD-9-CMDiagnosis176.9Kaposi's sarcoma of unspecified siteICD-9-CMDiagnosis179Malignant neoplasm of uterus, part unspecifiedICD-9-CMDiagnosis180Malignant neoplasm of ervix uteriICD-9-CMDiagnosis180.0Malignant neoplasm of endocervixICD-9-CMDiagnosis180.1Malignant neoplasm of exocervixICD-9-CMDiagnosis180.8Malignant neoplasm of other specified sites of cervixICD-9-CMDiagnosis180.9Malignant neoplasm of other specified sites of cervixICD-9-CMDiagnosis181Malignant neoplasm of placentaICD-9-CMDiagnosis182Malignant neoplasm of body of uterusICD-9-CMDiagnosis182.0Malignant neoplasm of other specified sites of body of uterusICD-9-CMDiagnosis182.1Malignant neoplasm of other specified sites of body of uterusICD-9-CMDiagnosis183Malignant neoplasm of other specified sites of b	175.0	Malignant neoplasm of nipple and areola of male breast	ICD-9-CM	Diagnosis
176.0Kaposi's sarcoma of skinICD-9-CMDiagnosis176.1Kaposi's sarcoma of soft tissueICD-9-CMDiagnosis176.2Kaposi's sarcoma of palateICD-9-CMDiagnosis176.3Kaposi's sarcoma of gastrointestinal sitesICD-9-CMDiagnosis176.4Kaposi's sarcoma of lungICD-9-CMDiagnosis176.5Kaposi's sarcoma of lymph nodesICD-9-CMDiagnosis176.8Kaposi's sarcoma of other specified sitesICD-9-CMDiagnosis176.9Kaposi's sarcoma of unspecified siteICD-9-CMDiagnosis179Malignant neoplasm of uterus, part unspecifiedICD-9-CMDiagnosis180Malignant neoplasm of cervix uteriICD-9-CMDiagnosis180.0Malignant neoplasm of endocervixICD-9-CMDiagnosis180.1Malignant neoplasm of exocervixICD-9-CMDiagnosis180.8Malignant neoplasm of other specified sites of cervixICD-9-CMDiagnosis180.9Malignant neoplasm of other specified sites of cervixICD-9-CMDiagnosis181Malignant neoplasm of placentaICD-9-CMDiagnosis182Malignant neoplasm of body of uterusICD-9-CMDiagnosis182.0Malignant neoplasm of corpus uteri, except isthmusICD-9-CMDiagnosis182.1Malignant neoplasm of other specified sites of body of uterusICD-9-CMDiagnosis182.8Malignant neoplasm of other specified sites of body of uterusICD-9-CMDiagnosis183Malignant n	175.9	Malignant neoplasm of other and unspecified sites of male breast	ICD-9-CM	Diagnosis
176.1Kaposi's sarcoma of soft tissueICD-9-CMDiagnosis176.2Kaposi's sarcoma of palateICD-9-CMDiagnosis176.3Kaposi's sarcoma of gastrointestinal sitesICD-9-CMDiagnosis176.4Kaposi's sarcoma of lungICD-9-CMDiagnosis176.5Kaposi's sarcoma of lymph nodesICD-9-CMDiagnosis176.8Kaposi's sarcoma of other specified sitesICD-9-CMDiagnosis176.9Kaposi's sarcoma of unspecified siteICD-9-CMDiagnosis179Malignant neoplasm of uterus, part unspecifiedICD-9-CMDiagnosis180Malignant neoplasm of cervix uteriICD-9-CMDiagnosis180.0Malignant neoplasm of endocervixICD-9-CMDiagnosis180.1Malignant neoplasm of exocervixICD-9-CMDiagnosis180.8Malignant neoplasm of other specified sites of cervixICD-9-CMDiagnosis180.9Malignant neoplasm of cervix uteri, unspecified siteICD-9-CMDiagnosis181Malignant neoplasm of placentaICD-9-CMDiagnosis182Malignant neoplasm of body of uterusICD-9-CMDiagnosis182.0Malignant neoplasm of other specified sites of body of uterusICD-9-CMDiagnosis182.8Malignant neoplasm of other specified sites of body of uterusICD-9-CMDiagnosis183Malignant neoplasm of ovary and other uterine adnexaICD-9-CMDiagnosis	176	Kaposi's sarcoma	ICD-9-CM	Diagnosis
176.2Kaposi's sarcoma of palateICD-9-CMDiagnosis176.3Kaposi's sarcoma of gastrointestinal sitesICD-9-CMDiagnosis176.4Kaposi's sarcoma of lungICD-9-CMDiagnosis176.5Kaposi's sarcoma of lymph nodesICD-9-CMDiagnosis176.8Kaposi's sarcoma of other specified sitesICD-9-CMDiagnosis176.9Kaposi's sarcoma of unspecified siteICD-9-CMDiagnosis179Malignant neoplasm of uterus, part unspecifiedICD-9-CMDiagnosis180Malignant neoplasm of cervix uteriICD-9-CMDiagnosis180.0Malignant neoplasm of endocervixICD-9-CMDiagnosis180.1Malignant neoplasm of exocervixICD-9-CMDiagnosis180.8Malignant neoplasm of other specified sites of cervixICD-9-CMDiagnosis180.9Malignant neoplasm of cervix uteri, unspecified siteICD-9-CMDiagnosis181Malignant neoplasm of placentaICD-9-CMDiagnosis182Malignant neoplasm of body of uterusICD-9-CMDiagnosis182.0Malignant neoplasm of corpus uteri, except isthmusICD-9-CMDiagnosis182.1Malignant neoplasm of other specified sites of body of uterusICD-9-CMDiagnosis182.8Malignant neoplasm of other specified sites of body of uterusICD-9-CMDiagnosis183Malignant neoplasm of ovary and other uterine adnexaICD-9-CMDiagnosis	176.0	Kaposi's sarcoma of skin	ICD-9-CM	Diagnosis
176.3Kaposi's sarcoma of gastrointestinal sitesICD-9-CMDiagnosis176.4Kaposi's sarcoma of lungICD-9-CMDiagnosis176.5Kaposi's sarcoma of lymph nodesICD-9-CMDiagnosis176.8Kaposi's sarcoma of other specified sitesICD-9-CMDiagnosis176.9Kaposi's sarcoma of unspecified siteICD-9-CMDiagnosis179Malignant neoplasm of uterus, part unspecifiedICD-9-CMDiagnosis180Malignant neoplasm of cervix uteriICD-9-CMDiagnosis180.0Malignant neoplasm of endocervixICD-9-CMDiagnosis180.1Malignant neoplasm of exocervixICD-9-CMDiagnosis180.8Malignant neoplasm of other specified sites of cervixICD-9-CMDiagnosis180.9Malignant neoplasm of cervix uteri, unspecified siteICD-9-CMDiagnosis181Malignant neoplasm of placentaICD-9-CMDiagnosis182Malignant neoplasm of body of uterusICD-9-CMDiagnosis182.0Malignant neoplasm of corpus uteri, except isthmusICD-9-CMDiagnosis182.1Malignant neoplasm of other specified sites of body of uterusICD-9-CMDiagnosis182.8Malignant neoplasm of other specified sites of body of uterusICD-9-CMDiagnosis183Malignant neoplasm of ovary and other uterine adnexaICD-9-CMDiagnosis	176.1	Kaposi's sarcoma of soft tissue	ICD-9-CM	Diagnosis
176.4Kaposi's sarcoma of lungICD-9-CMDiagnosis176.5Kaposi's sarcoma of lymph nodesICD-9-CMDiagnosis176.8Kaposi's sarcoma of other specified sitesICD-9-CMDiagnosis176.9Kaposi's sarcoma of unspecified siteICD-9-CMDiagnosis179Malignant neoplasm of uterus, part unspecifiedICD-9-CMDiagnosis180Malignant neoplasm of cervix uteriICD-9-CMDiagnosis180.0Malignant neoplasm of endocervixICD-9-CMDiagnosis180.1Malignant neoplasm of exocervixICD-9-CMDiagnosis180.8Malignant neoplasm of other specified sites of cervixICD-9-CMDiagnosis180.9Malignant neoplasm of cervix uteri, unspecified siteICD-9-CMDiagnosis181Malignant neoplasm of placentaICD-9-CMDiagnosis182Malignant neoplasm of body of uterusICD-9-CMDiagnosis182.0Malignant neoplasm of corpus uteri, except isthmusICD-9-CMDiagnosis182.1Malignant neoplasm of other specified sites of body of uterusICD-9-CMDiagnosis182.8Malignant neoplasm of other specified sites of body of uterusICD-9-CMDiagnosis183Malignant neoplasm of ovary and other uterine adnexaICD-9-CMDiagnosis	176.2	Kaposi's sarcoma of palate	ICD-9-CM	Diagnosis
176.5Kaposi's sarcoma of lymph nodesICD-9-CMDiagnosis176.8Kaposi's sarcoma of other specified sitesICD-9-CMDiagnosis176.9Kaposi's sarcoma of unspecified siteICD-9-CMDiagnosis179Malignant neoplasm of uterus, part unspecifiedICD-9-CMDiagnosis180Malignant neoplasm of cervix uteriICD-9-CMDiagnosis180.0Malignant neoplasm of endocervixICD-9-CMDiagnosis180.1Malignant neoplasm of exocervixICD-9-CMDiagnosis180.8Malignant neoplasm of other specified sites of cervixICD-9-CMDiagnosis180.9Malignant neoplasm of cervix uteri, unspecified siteICD-9-CMDiagnosis181Malignant neoplasm of placentaICD-9-CMDiagnosis182Malignant neoplasm of body of uterusICD-9-CMDiagnosis182.0Malignant neoplasm of corpus uteri, except isthmusICD-9-CMDiagnosis182.1Malignant neoplasm of other specified sites of body of uterusICD-9-CMDiagnosis182.8Malignant neoplasm of other specified sites of body of uterusICD-9-CMDiagnosis183Malignant neoplasm of ovary and other uterine adnexaICD-9-CMDiagnosis	176.3	Kaposi's sarcoma of gastrointestinal sites	ICD-9-CM	Diagnosis
176.8Kaposi's sarcoma of other specified sitesICD-9-CMDiagnosis176.9Kaposi's sarcoma of unspecified siteICD-9-CMDiagnosis179Malignant neoplasm of uterus, part unspecifiedICD-9-CMDiagnosis180Malignant neoplasm of cervix uteriICD-9-CMDiagnosis180.0Malignant neoplasm of endocervixICD-9-CMDiagnosis180.1Malignant neoplasm of exocervixICD-9-CMDiagnosis180.8Malignant neoplasm of other specified sites of cervixICD-9-CMDiagnosis180.9Malignant neoplasm of cervix uteri, unspecified siteICD-9-CMDiagnosis181Malignant neoplasm of placentaICD-9-CMDiagnosis182Malignant neoplasm of body of uterusICD-9-CMDiagnosis182.0Malignant neoplasm of corpus uteri, except isthmusICD-9-CMDiagnosis182.1Malignant neoplasm of isthmusICD-9-CMDiagnosis182.8Malignant neoplasm of other specified sites of body of uterusICD-9-CMDiagnosis183Malignant neoplasm of ovary and other uterine adnexaICD-9-CMDiagnosis	176.4	Kaposi's sarcoma of lung	ICD-9-CM	Diagnosis
176.9Kaposi's sarcoma of unspecified siteICD-9-CMDiagnosis179Malignant neoplasm of uterus, part unspecifiedICD-9-CMDiagnosis180Malignant neoplasm of cervix uteriICD-9-CMDiagnosis180.0Malignant neoplasm of endocervixICD-9-CMDiagnosis180.1Malignant neoplasm of exocervixICD-9-CMDiagnosis180.8Malignant neoplasm of other specified sites of cervixICD-9-CMDiagnosis180.9Malignant neoplasm of cervix uteri, unspecified siteICD-9-CMDiagnosis181Malignant neoplasm of placentaICD-9-CMDiagnosis182Malignant neoplasm of body of uterusICD-9-CMDiagnosis182.0Malignant neoplasm of corpus uteri, except isthmusICD-9-CMDiagnosis182.1Malignant neoplasm of isthmusICD-9-CMDiagnosis182.8Malignant neoplasm of other specified sites of body of uterusICD-9-CMDiagnosis183Malignant neoplasm of ovary and other uterine adnexaICD-9-CMDiagnosis	176.5	Kaposi's sarcoma of lymph nodes	ICD-9-CM	Diagnosis
179Malignant neoplasm of uterus, part unspecifiedICD-9-CMDiagnosis180Malignant neoplasm of cervix uteriICD-9-CMDiagnosis180.0Malignant neoplasm of endocervixICD-9-CMDiagnosis180.1Malignant neoplasm of exocervixICD-9-CMDiagnosis180.8Malignant neoplasm of other specified sites of cervixICD-9-CMDiagnosis180.9Malignant neoplasm of cervix uteri, unspecified siteICD-9-CMDiagnosis181Malignant neoplasm of placentaICD-9-CMDiagnosis182Malignant neoplasm of body of uterusICD-9-CMDiagnosis182.0Malignant neoplasm of corpus uteri, except isthmusICD-9-CMDiagnosis182.1Malignant neoplasm of isthmusICD-9-CMDiagnosis182.8Malignant neoplasm of other specified sites of body of uterusICD-9-CMDiagnosis183Malignant neoplasm of ovary and other uterine adnexaICD-9-CMDiagnosis	176.8	Kaposi's sarcoma of other specified sites	ICD-9-CM	Diagnosis
180Malignant neoplasm of cervix uteriICD-9-CMDiagnosis180.0Malignant neoplasm of endocervixICD-9-CMDiagnosis180.1Malignant neoplasm of exocervixICD-9-CMDiagnosis180.8Malignant neoplasm of other specified sites of cervixICD-9-CMDiagnosis180.9Malignant neoplasm of cervix uteri, unspecified siteICD-9-CMDiagnosis181Malignant neoplasm of placentaICD-9-CMDiagnosis182Malignant neoplasm of body of uterusICD-9-CMDiagnosis182.0Malignant neoplasm of corpus uteri, except isthmusICD-9-CMDiagnosis182.1Malignant neoplasm of isthmusICD-9-CMDiagnosis182.8Malignant neoplasm of other specified sites of body of uterusICD-9-CMDiagnosis183Malignant neoplasm of ovary and other uterine adnexaICD-9-CMDiagnosis	176.9	Kaposi's sarcoma of unspecified site	ICD-9-CM	Diagnosis
Malignant neoplasm of endocervix  180.0 Malignant neoplasm of endocervix  180.1 Malignant neoplasm of exocervix  180.8 Malignant neoplasm of other specified sites of cervix  180.9 Malignant neoplasm of cervix uteri, unspecified site  180.9 Malignant neoplasm of placenta  181 Malignant neoplasm of placenta  182 Malignant neoplasm of body of uterus  183 Malignant neoplasm of corpus uteri, except isthmus  184 Malignant neoplasm of isthmus  185 Diagnosis  186 Malignant neoplasm of other specified sites of body of uterus  186 Diagnosis  187 Malignant neoplasm of other specified sites of body of uterus  188 Malignant neoplasm of other specified sites of body of uterus  188 Malignant neoplasm of ovary and other uterine adnexa  188 Diagnosis	179	Malignant neoplasm of uterus, part unspecified	ICD-9-CM	Diagnosis
180.1 Malignant neoplasm of exocervix  180.8 Malignant neoplasm of other specified sites of cervix  180.9 Malignant neoplasm of cervix uteri, unspecified site  180.9 Malignant neoplasm of cervix uteri, unspecified site  181 Malignant neoplasm of placenta  182 Malignant neoplasm of body of uterus  183 Malignant neoplasm of corpus uteri, except isthmus  184 Malignant neoplasm of corpus uteri, except isthmus  185 Malignant neoplasm of other specified sites of body of uterus  186 Diagnosis  187 Malignant neoplasm of other specified sites of body of uterus  188 Malignant neoplasm of ovary and other uterine adnexa  188 Diagnosis  189 Diagnosis	180	Malignant neoplasm of cervix uteri	ICD-9-CM	Diagnosis
180.8Malignant neoplasm of other specified sites of cervixICD-9-CMDiagnosis180.9Malignant neoplasm of cervix uteri, unspecified siteICD-9-CMDiagnosis181Malignant neoplasm of placentaICD-9-CMDiagnosis182Malignant neoplasm of body of uterusICD-9-CMDiagnosis182.0Malignant neoplasm of corpus uteri, except isthmusICD-9-CMDiagnosis182.1Malignant neoplasm of isthmusICD-9-CMDiagnosis182.8Malignant neoplasm of other specified sites of body of uterusICD-9-CMDiagnosis183Malignant neoplasm of ovary and other uterine adnexaICD-9-CMDiagnosis	180.0	Malignant neoplasm of endocervix	ICD-9-CM	Diagnosis
180.9Malignant neoplasm of cervix uteri, unspecified siteICD-9-CMDiagnosis181Malignant neoplasm of placentaICD-9-CMDiagnosis182Malignant neoplasm of body of uterusICD-9-CMDiagnosis182.0Malignant neoplasm of corpus uteri, except isthmusICD-9-CMDiagnosis182.1Malignant neoplasm of isthmusICD-9-CMDiagnosis182.8Malignant neoplasm of other specified sites of body of uterusICD-9-CMDiagnosis183Malignant neoplasm of ovary and other uterine adnexaICD-9-CMDiagnosis	180.1	Malignant neoplasm of exocervix	ICD-9-CM	Diagnosis
Malignant neoplasm of placenta ICD-9-CM Diagnosis Malignant neoplasm of body of uterus ICD-9-CM Diagnosis Malignant neoplasm of corpus uteri, except isthmus ICD-9-CM Diagnosis Malignant neoplasm of isthmus ICD-9-CM Diagnosis Malignant neoplasm of other specified sites of body of uterus ICD-9-CM Diagnosis Malignant neoplasm of ovary and other uterine adnexa ICD-9-CM Diagnosis	180.8	Malignant neoplasm of other specified sites of cervix	ICD-9-CM	Diagnosis
182Malignant neoplasm of body of uterusICD-9-CMDiagnosis182.0Malignant neoplasm of corpus uteri, except isthmusICD-9-CMDiagnosis182.1Malignant neoplasm of isthmusICD-9-CMDiagnosis182.8Malignant neoplasm of other specified sites of body of uterusICD-9-CMDiagnosis183Malignant neoplasm of ovary and other uterine adnexaICD-9-CMDiagnosis	180.9	Malignant neoplasm of cervix uteri, unspecified site	ICD-9-CM	Diagnosis
182.0Malignant neoplasm of corpus uteri, except isthmusICD-9-CMDiagnosis182.1Malignant neoplasm of isthmusICD-9-CMDiagnosis182.8Malignant neoplasm of other specified sites of body of uterusICD-9-CMDiagnosis183Malignant neoplasm of ovary and other uterine adnexaICD-9-CMDiagnosis	181	Malignant neoplasm of placenta	ICD-9-CM	Diagnosis
182.1Malignant neoplasm of isthmusICD-9-CMDiagnosis182.8Malignant neoplasm of other specified sites of body of uterusICD-9-CMDiagnosis183Malignant neoplasm of ovary and other uterine adnexaICD-9-CMDiagnosis	182	Malignant neoplasm of body of uterus	ICD-9-CM	Diagnosis
182.8 Malignant neoplasm of other specified sites of body of uterus ICD-9-CM Diagnosis 183 Malignant neoplasm of ovary and other uterine adnexa ICD-9-CM Diagnosis	182.0	Malignant neoplasm of corpus uteri, except isthmus	ICD-9-CM	Diagnosis
Malignant neoplasm of ovary and other uterine adnexa ICD-9-CM Diagnosis	182.1	Malignant neoplasm of isthmus	ICD-9-CM	Diagnosis
	182.8	Malignant neoplasm of other specified sites of body of uterus	ICD-9-CM	Diagnosis
183.0 Malignant neoplasm of ovary ICD-9-CM Diagnosis	183	Malignant neoplasm of ovary and other uterine adnexa	ICD-9-CM	Diagnosis
	183.0	Malignant neoplasm of ovary	ICD-9-CM	Diagnosis
183.2 Malignant neoplasm of fallopian tube ICD-9-CM Diagnosis	183.2	Malignant neoplasm of fallopian tube	ICD-9-CM	Diagnosis
183.3 Malignant neoplasm of broad ligament of uterus ICD-9-CM Diagnosis	183.3	Malignant neoplasm of broad ligament of uterus	ICD-9-CM	Diagnosis
183.4 Malignant neoplasm of parametrium of uterus ICD-9-CM Diagnosis	183.4	Malignant neoplasm of parametrium of uterus	ICD-9-CM	Diagnosis
183.5 Malignant neoplasm of round ligament of uterus ICD-9-CM Diagnosis	183.5	Malignant neoplasm of round ligament of uterus	ICD-9-CM	Diagnosis
183.8 Malignant neoplasm of other specified sites of uterine adnexa ICD-9-CM Diagnosis	183.8	Malignant neoplasm of other specified sites of uterine adnexa	ICD-9-CM	
183.9 Malignant neoplasm of uterine adnexa, unspecified site ICD-9-CM Diagnosis	183.9		ICD-9-CM	

cder\_mpl2r\_wp011 Page 164 of 259



Appendix F. List of International Classification of Diseases, Ninth Revision, Clinical Modification (ICD-9-CM), Current Procedural Terminology, Fourth Edition (CPT-4, Category I-III), and Healthcare Common Procedure Coding System (HCPCS) Diagnosis and Procedure Codes Used to Define Covariates and Subgroup Criteria in this Report

Code	Description	Code Type	Code Category
184	Malignant neoplasm of other and unspecified female genital organs	ICD-9-CM	Diagnosis
1040	Malignant peoplesm of vegins	ICD O CM	Diagnosis
184.0	Malignant neoplasm of vagina	ICD-9-CM	Diagnosis
184.1	Malignant neoplasm of labia majora	ICD-9-CM	Diagnosis
184.2	Malignant neoplasm of labia minora	ICD-9-CM	Diagnosis
184.3	Malignant neoplasm of clitoris	ICD-9-CM	Diagnosis
184.4	Malignant neoplasm of vulva, unspecified site	ICD-9-CM	Diagnosis
184.8	Malignant neoplasm of other specified sites of female genital organs	ICD-9-CM	Diagnosis
184.9	Malignant neoplasm of female genital organ, site unspecified	ICD-9-CM	Diagnosis
185	Malignant neoplasm of prostate	ICD-9-CM	Diagnosis
186	Malignant neoplasm of testis	ICD-9-CM	Diagnosis
186.0	Malignant neoplasm of undescended testis	ICD-9-CM	Diagnosis
186.9	Malignant neoplasm of other and unspecified testis	ICD-9-CM	Diagnosis
187	Malignant neoplasm of penis and other male genital organs	ICD-9-CM	Diagnosis
187.1	Malignant neoplasm of prepuce	ICD-9-CM	Diagnosis
187.2	Malignant neoplasm of glans penis	ICD-9-CM	Diagnosis
187.3	Malignant neoplasm of body of penis	ICD-9-CM	Diagnosis
187.4	Malignant neoplasm of penis, part unspecified	ICD-9-CM	Diagnosis
187.5	Malignant neoplasm of epididymis	ICD-9-CM	Diagnosis
187.6	Malignant neoplasm of spermatic cord	ICD-9-CM	Diagnosis
187.7	Malignant neoplasm of scrotum	ICD-9-CM	Diagnosis
187.8	Malignant neoplasm of other specified sites of male genital organs	ICD-9-CM	Diagnosis
187.9	Malignant neoplasm of male genital organ, site unspecified	ICD-9-CM	Diagnosis
188	Malignant neoplasm of bladder	ICD-9-CM	Diagnosis
188.0	Malignant neoplasm of trigone of urinary bladder	ICD-9-CM	Diagnosis
188.1	Malignant neoplasm of dome of urinary bladder	ICD-9-CM	Diagnosis
188.2	Malignant neoplasm of lateral wall of urinary bladder	ICD-9-CM	Diagnosis
188.3	Malignant neoplasm of anterior wall of urinary bladder	ICD-9-CM	Diagnosis
188.4	Malignant neoplasm of posterior wall of urinary bladder	ICD-9-CM	Diagnosis
188.5	Malignant neoplasm of bladder neck	ICD-9-CM	Diagnosis
188.6	Malignant neoplasm of ureteric orifice	ICD-9-CM	Diagnosis
188.7	Malignant neoplasm of urachus	ICD-9-CM	Diagnosis
188.8	Malignant neoplasm of other specified sites of bladder	ICD-9-CM	Diagnosis
188.9	Malignant neoplasm of bladder, part unspecified	ICD-9-CM	Diagnosis
189	Malignant neoplasm of biadder, part unspecified urinary organs	ICD-9-CM	Diagnosis
103	ivialignant neoplasin of kluney and other and unspecified drillary organs	ICD-3-CIVI	Diagnosis
189.0	Malignant neoplasm of kidney, except pelvis	ICD-9-CM	Diagnosis
189.1	Malignant neoplasm of renal pelvis	ICD-9-CM	Diagnosis
189.2	Malignant neoplasm of ureter	ICD-9-CM	Diagnosis
189.3	Malignant neoplasm of urethra	ICD-9-CM	Diagnosis
189.4	Malignant neoplasm of paraurethral glands	ICD-9-CM	Diagnosis
189.8	Malignant neoplasm of other specified sites of urinary organs	ICD-9-CM	Diagnosis

cder\_mpl2r\_wp011 Page 165 of 259



Code	Description	Code Type	Code Category
189.9	Malignant neoplasm of urinary organ, site unspecified	ICD-9-CM	Diagnosis
190	Malignant neoplasm of eye	ICD-9-CM	Diagnosis
190.0	Malignant neoplasm of eyeball, except conjunctiva, cornea, retina, and choroid	ICD-9-CM	Diagnosis
190.1	Malignant neoplasm of orbit	ICD-9-CM	Diagnosis
190.2	Malignant neoplasm of lacrimal gland	ICD-9-CM	Diagnosis
190.3	Malignant neoplasm of conjunctiva	ICD-9-CM	Diagnosis
190.4	Malignant neoplasm of cornea	ICD-9-CM	Diagnosis
190.5	Malignant neoplasm of retina	ICD-9-CM	Diagnosis
190.6	Malignant neoplasm of choroid	ICD-9-CM	Diagnosis
190.7	Malignant neoplasm of lacrimal duct	ICD-9-CM	Diagnosis
190.8	Malignant neoplasm of other specified sites of eye	ICD-9-CM	Diagnosis
190.9	Malignant neoplasm of eye, part unspecified	ICD-9-CM	Diagnosis
191	Malignant neoplasm of brain	ICD-9-CM	Diagnosis
191.0	Malignant neoplasm of cerebrum, except lobes and ventricles	ICD-9-CM	Diagnosis
191.1	Malignant neoplasm of frontal lobe of brain	ICD-9-CM	Diagnosis
191.2	Malignant neoplasm of temporal lobe of brain	ICD-9-CM	Diagnosis
191.3	Malignant neoplasm of parietal lobe of brain	ICD-9-CM	Diagnosis
191.4	Malignant neoplasm of occipital lobe of brain	ICD-9-CM	Diagnosis
191.5	Malignant neoplasm of ventricles of brain	ICD-9-CM	Diagnosis
191.6	Malignant neoplasm of cerebellum NOS	ICD-9-CM	Diagnosis
191.7	Malignant neoplasm of brain stem	ICD-9-CM	Diagnosis
191.8	Malignant neoplasm of other parts of brain	ICD-9-CM	Diagnosis
191.9	Malignant neoplasm of brain, unspecified site	ICD-9-CM	Diagnosis
192	Malignant neoplasm of other and unspecified parts of nervous system	ICD-9-CM	Diagnosis
192.0	Malignant neoplasm of cranial nerves	ICD-9-CM	Diagnosis
192.1	Malignant neoplasm of cerebral meninges	ICD-9-CM	Diagnosis
192.2	Malignant neoplasm of spinal cord	ICD-9-CM	Diagnosis
192.3	Malignant neoplasm of spinal meninges	ICD-9-CM	Diagnosis
192.8	Malignant neoplasm of other specified sites of nervous system	ICD-9-CM	Diagnosis
192.9	Malignant neoplasm of nervous system, part unspecified	ICD-9-CM	Diagnosis
193	Malignant neoplasm of thyroid gland	ICD-9-CM	Diagnosis
194	Malignant neoplasm of other endocrine glands and related structures	ICD-9-CM	Diagnosis
194.0	Malignant neoplasm of adrenal gland	ICD-9-CM	Diagnosis
194.1	Malignant neoplasm of parathyroid gland	ICD-9-CM	Diagnosis
194.3	Malignant neoplasm of pituitary gland and craniopharyngeal duct	ICD-9-CM	Diagnosis
194.4	Malignant neoplasm of pineal gland	ICD-9-CM	Diagnosis
194.5	Malignant neoplasm of carotid body	ICD-9-CM	Diagnosis
194.6	Malignant neoplasm of aortic body and other paraganglia	ICD-9-CM	Diagnosis
194.8	Malignant neoplasm of other endocrine glands and related structures	ICD-9-CM	Diagnosis

cder\_mpl2r\_wp011 Page 166 of 259



Code	Description	Code Type	Code Category
194.9	Malignant neoplasm of endocrine gland, site unspecified	ICD-9-CM	Diagnosis
195	Malignant neoplasm of other and ill-defined sites	ICD-9-CM	Diagnosis
195.0	Malignant neoplasm of head, face, and neck	ICD-9-CM	Diagnosis
195.1	Malignant neoplasm of thorax	ICD-9-CM	Diagnosis
195.2	Malignant neoplasm of abdomen	ICD-9-CM	Diagnosis
195.3	Malignant neoplasm of pelvis	ICD-9-CM	Diagnosis
195.4	Malignant neoplasm of upper limb	ICD-9-CM	Diagnosis
195.5	Malignant neoplasm of lower limb	ICD-9-CM	Diagnosis
195.8	Malignant neoplasm of other specified sites	ICD-9-CM	Diagnosis
196	Secondary and unspecified malignant neoplasm of lymph nodes	ICD-9-CM	Diagnosis
196.0	Secondary and unspecified malignant neoplasm of lymph nodes of head, face, and neck	ICD-9-CM	Diagnosis
196.1	Secondary and unspecified malignant neoplasm of intrathoracic lymph nodes	ICD-9-CM	Diagnosis
196.2	Secondary and unspecified malignant neoplasm of intra-abdominal lymph nodes	ICD-9-CM	Diagnosis
196.3	Secondary and unspecified malignant neoplasm of lymph nodes of axilla and upper limb	ICD-9-CM	Diagnosis
196.5	Secondary and unspecified malignant neoplasm of lymph nodes of inguinal region and lower limb	ICD-9-CM	Diagnosis
196.6	Secondary and unspecified malignant neoplasm of intrapelvic lymph nodes	ICD-9-CM	Diagnosis
196.8	Secondary and unspecified malignant neoplasm of lymph nodes of multiple sites	ICD-9-CM	Diagnosis
196.9	Secondary and unspecified malignant neoplasm of lymph nodes, site unspecified	ICD-9-CM	Diagnosis
197	Secondary malignant neoplasm of respiratory and digestive systems	ICD-9-CM	Diagnosis
197.0	Secondary malignant neoplasm of lung	ICD-9-CM	Diagnosis
197.1	Secondary malignant neoplasm of mediastinum	ICD-9-CM	Diagnosis
197.2	Secondary malignant neoplasm of pleura	ICD-9-CM	Diagnosis
197.3	Secondary malignant neoplasm of other respiratory organs	ICD-9-CM	Diagnosis
197.4	Secondary malignant neoplasm of small intestine including duodenum	ICD-9-CM	Diagnosis
197.5	Secondary malignant neoplasm of large intestine and rectum	ICD-9-CM	Diagnosis
197.6	Secondary malignant neoplasm of retroperitoneum and peritoneum	ICD-9-CM	Diagnosis
197.7	Secondary malignant neoplasm of liver	ICD-9-CM	Diagnosis
197.8	Secondary malignant neoplasm of other digestive organs and spleen	ICD-9-CM	Diagnosis
198	Secondary malignant neoplasm of other specified sites	ICD-9-CM	Diagnosis
198.0	Secondary malignant neoplasm of kidney	ICD-9-CM	Diagnosis
198.1	Secondary malignant neoplasm of other urinary organs	ICD-9-CM	Diagnosis

cder\_mpl2r\_wp011 Page 167 of 259



Appendix F. List of International Classification of Diseases, Ninth Revision, Clinical Modification (ICD-9-CM), Current Procedural Terminology, Fourth Edition (CPT-4, Category I-III), and Healthcare Common Procedure Coding System (HCPCS) Diagnosis and Procedure Codes Used to Define Covariates and Subgroup Criteria in this Report

Code	Description	Code Type	Code Category
198.2	Secondary malignant neoplasm of skin	ICD-9-CM	Diagnosis
198.3	Secondary malignant neoplasm of brain and spinal cord	ICD-9-CM	Diagnosis
198.4	Secondary malignant neoplasm of other parts of nervous system	ICD-9-CM	Diagnosis
198.5	Secondary malignant neoplasm of bone and bone marrow	ICD-9-CM	Diagnosis
198.6	Secondary malignant neoplasm of ovary	ICD-9-CM	Diagnosis
198.7	Secondary malignant neoplasm of adrenal gland	ICD-9-CM	Diagnosis
198.8	Secondary malignant neoplasm of other specified sites	ICD-9-CM	Diagnosis
198.81	Secondary malignant neoplasm of breast	ICD-9-CM	Diagnosis
198.82	Secondary malignant neoplasm of genital organs	ICD-9-CM	Diagnosis
198.89	Secondary malignant neoplasm of other specified sites	ICD-9-CM	Diagnosis
199	Malignant neoplasm without specification of site	ICD-9-CM	Diagnosis
199.0	Disseminated malignant neoplasm	ICD-9-CM	Diagnosis
199.1	Other malignant neoplasm of unspecified site	ICD-9-CM	Diagnosis
199.2	Malignant neoplasm associated with transplanted organ	ICD-9-CM	Diagnosis
200	Lymphosarcoma and reticulosarcoma and other specified malignant	ICD-9-CM	Diagnosis
	tumors of lymphatic tissue		
200.0	Reticulosarcoma	ICD-9-CM	Diagnosis
200.00	Reticulosarcoma, unspecified site, extranodal and solid organ sites	ICD-9-CM	Diagnosis
200.01	Reticulosarcoma of lymph nodes of head, face, and neck	ICD-9-CM	Diagnosis
200.02	Reticulosarcoma of intrathoracic lymph nodes	ICD-9-CM	Diagnosis
200.03	Reticulosarcoma of intra-abdominal lymph nodes	ICD-9-CM	Diagnosis
200.04	Reticulosarcoma of lymph nodes of axilla and upper limb	ICD-9-CM	Diagnosis
200.05	Reticulosarcoma of lymph nodes of inguinal region and lower limb	ICD-9-CM	Diagnosis
200.06	Reticulosarcoma of intrapelvic lymph nodes	ICD-9-CM	Diagnosis
200.07	Reticulosarcoma of spleen	ICD-9-CM	Diagnosis
200.08	Reticulosarcoma of lymph nodes of multiple sites	ICD-9-CM	Diagnosis
200.1	Lymphosarcoma	ICD-9-CM	Diagnosis
200.10	Lymphosarcoma, unspecified site, extranodal and solid organ sites	ICD-9-CM	Diagnosis
200.11	Lymphosarcoma of lymph nodes of head, face, and neck	ICD-9-CM	Diagnosis
200.12	Lymphosarcoma of intrathoracic lymph nodes	ICD-9-CM	Diagnosis
200.13	Lymphosarcoma of intra-abdominal lymph nodes	ICD-9-CM	Diagnosis
200.14	Lymphosarcoma of lymph nodes of axilla and upper limb	ICD-9-CM	Diagnosis
200.15	Lymphosarcoma of lymph nodes of inguinal region and lower limb	ICD-9-CM	Diagnosis
200.16	Lymphosarcoma of intrapelvic lymph nodes	ICD-9-CM	Diagnosis
200.17	Lymphosarcoma of spleen	ICD-9-CM	Diagnosis
200.18	Lymphosarcoma of lymph nodes of multiple sites	ICD-9-CM	Diagnosis
200.2	Burkitt's tumor or lymphoma	ICD-9-CM	Diagnosis
200.20	Burkitt's tumor or lymphoma, unspecified site, extranodal and solid organ		Diagnosis
-	sites	•	<b>5</b>
200.21	Burkitt's tumor or lymphoma of lymph nodes of head, face, and neck	ICD-9-CM	Diagnosis
200.22	Burkitt's tumor or lymphoma of intrathoracic lymph nodes	ICD-9-CM	Diagnosis
200.23	Burkitt's tumor or lymphoma of intra-abdominal lymph nodes	ICD-9-CM	Diagnosis

cder\_mpl2r\_wp011 Page 168 of 259



Code	Description	Code Type	Code Category
200.24	Burkitt's tumor or lymphoma of lymph nodes of axilla and upper limb	ICD-9-CM	Diagnosis
200.25	Burkitt's tumor or lymphoma of lymph nodes of inguinal region and lower limb	ICD-9-CM	Diagnosis
200.26	Burkitt's tumor or lymphoma of intrapelvic lymph nodes	ICD-9-CM	Diagnosis
200.27	Burkitt's tumor or lymphoma of spleen	ICD-9-CM	Diagnosis
200.28	Burkitt's tumor or lymphoma of lymph nodes of multiple sites	ICD-9-CM	Diagnosis
200.3	Marginal zone lymphoma	ICD-9-CM	Diagnosis
200.30	Marginal zone lymphoma, unspecified site, extranodal and solid organ sites	ICD-9-CM	Diagnosis
200.31	Marginal zone lymphoma, lymph nodes of head, face, and neck	ICD-9-CM	Diagnosis
200.32	Marginal zone lymphoma, intrathoracic lymph nodes	ICD-9-CM	Diagnosis
200.33	Marginal zone lymphoma, intra-abdominal lymph nodes	ICD-9-CM	Diagnosis
200.34	Marginal zone lymphoma, lymph nodes of axilla and upper limb	ICD-9-CM	Diagnosis
200.35	Marginal zone lymphoma, lymph nodes of inguinal region and lower limb	ICD-9-CM	Diagnosis
200.36	Marginal zone lymphoma, intrapelvic lymph nodes	ICD-9-CM	Diagnosis
200.37	Marginal zone lymphoma, spleen	ICD-9-CM	Diagnosis
200.38	Marginal zone lymphoma, lymph nodes of multiple sites	ICD-9-CM	Diagnosis
200.4	Mantle cell lymphoma	ICD-9-CM	Diagnosis
200.40	Mantle cell lymphoma, unspecified site, extranodal and solid organ sites	ICD-9-CM	Diagnosis
200.41	Mantle cell lymphoma, lymph nodes of head, face, and neck	ICD-9-CM	Diagnosis
200.42	Mantle cell lymphoma, intrathoracic lymph nodes	ICD-9-CM	Diagnosis
200.43	Mantle cell lymphoma, intra-abdominal lymph nodes	ICD-9-CM	Diagnosis
200.44	Mantle cell lymphoma, lymph nodes of axilla and upper limb	ICD-9-CM	Diagnosis
200.45	Mantle cell lymphoma, lymph nodes of inguinal region and lower limb	ICD-9-CM	Diagnosis
200.46	Mantle cell lymphoma, intrapelvic lymph nodes	ICD-9-CM	Diagnosis
200.47	Mantle cell lymphoma, spleen	ICD-9-CM	Diagnosis
200.48	Mantle cell lymphoma, lymph nodes of multiple sites	ICD-9-CM	Diagnosis
200.5	Primary central nervous system lymphoma	ICD-9-CM	Diagnosis
200.50	Primary central nervous system lymphoma, unspecified site, extranodal and solid organ sites	ICD-9-CM	Diagnosis
200.51	Primary central nervous system lymphoma, lymph nodes of head, face, and neck	ICD-9-CM	Diagnosis
200.52	Primary central nervous system lymphoma, intrathoracic lymph nodes	ICD-9-CM	Diagnosis
200.53	Primary central nervous system lymphoma, intra-abdominal lymph nodes	ICD-9-CM	Diagnosis
200.54	Primary central nervous system lymphoma, lymph nodes of axilla and upper limb	ICD-9-CM	Diagnosis

cder\_mpl2r\_wp011 Page 169 of 259



Code	Description	Code Type	Code Category
200.55	Primary central nervous system lymphoma, lymph nodes of inguinal region and lower limb	ICD-9-CM	Diagnosis
200.56	Primary central nervous system lymphoma, intrapelvic lymph nodes	ICD-9-CM	Diagnosis
200.57	Primary central nervous system lymphoma, spleen	ICD-9-CM	Diagnosis
200.58	Primary central nervous system lymphoma, lymph nodes of multiple sites	ICD-9-CM	Diagnosis
200.6	Anaplastic large cell lymphoma	ICD-9-CM	Diagnosis
200.60	Anaplastic large cell lymphoma, unspecified site, extranodal and solid organ sites	ICD-9-CM	Diagnosis
200.61	Anaplastic large cell lymphoma, lymph nodes of head, face, and neck	ICD-9-CM	Diagnosis
200.62	Anaplastic large cell lymphoma, intrathoracic lymph nodes	ICD-9-CM	Diagnosis
200.63	Anaplastic large cell lymphoma, intra-abdominal lymph nodes	ICD-9-CM	Diagnosis
200.64	Anaplastic large cell lymphoma, lymph nodes of axilla and upper limb	ICD-9-CM	Diagnosis
200.65	Anaplastic large cell lymphoma, lymph nodes of inguinal region and lower limb	ICD-9-CM	Diagnosis
200.66	Anaplastic large cell lymphoma, intrapelvic lymph nodes	ICD-9-CM	Diagnosis
200.67	Anaplastic large cell lymphoma, spleen	ICD-9-CM	Diagnosis
200.68	Anaplastic large cell lymphoma, lymph nodes of multiple sites	ICD-9-CM	Diagnosis
200.7	Large cell lymphoma	ICD-9-CM	Diagnosis
200.70	Large cell lymphoma, unspecified site, extranodal and solid organ sites	ICD-9-CM	Diagnosis
200.71	Large cell lymphoma, lymph nodes of head, face, and neck	ICD-9-CM	Diagnosis
200.72	Large cell lymphoma, intrathoracic lymph nodes	ICD-9-CM	Diagnosis
200.73	Large cell lymphoma, intra-abdominal lymph nodes	ICD-9-CM	Diagnosis
200.74	Large cell lymphoma, lymph nodes of axilla and upper limb	ICD-9-CM	Diagnosis
200.75	Large cell lymphoma, lymph nodes of inguinal region and lower limb	ICD-9-CM	Diagnosis
200.76	Large cell lymphoma, intrapelvic lymph nodes	ICD-9-CM	Diagnosis
200.77	Large cell lymphoma, spleen	ICD-9-CM	Diagnosis
200.78	Large cell lymphoma, lymph nodes of multiple sites	ICD-9-CM	Diagnosis
200.8	Other named variants of lymphosarcoma and reticulosarcoma	ICD-9-CM	Diagnosis
200.80	Other named variants, unspecified site, extranodal and solid organ sites	ICD-9-CM	Diagnosis
200.81	Other named variants of lymphosarcoma and reticulosarcoma of lymph nodes of head, face, and neck	ICD-9-CM	Diagnosis
200.82	Other named variants of lymphosarcoma and reticulosarcoma of intrathoracic lymph nodes	ICD-9-CM	Diagnosis
200.83	Other named variants of lymphosarcoma and reticulosarcoma of intra- abdominal lymph nodes	ICD-9-CM	Diagnosis

cder\_mpl2r\_wp011 Page 170 of 259



Appendix F. List of International Classification of Diseases, Ninth Revision, Clinical Modification (ICD-9-CM), Current Procedural Terminology, Fourth Edition (CPT-4, Category I-III), and Healthcare Common Procedure Coding System (HCPCS) Diagnosis and Procedure Codes Used to Define Covariates and Subgroup Criteria in this Report

Code	Description	Code Type	<b>Code Category</b>
200.84	Other named variants of lymphosarcoma and reticulosarcoma of lymph nodes of axilla and upper limb	ICD-9-CM	Diagnosis
200.85	Other named variants of lymphosarcoma and reticulosarcoma of lymph nodes of inguinal region and lower limb	ICD-9-CM	Diagnosis
200.86	Other named variants of lymphosarcoma and reticulosarcoma of intrapelvic lymph nodes	ICD-9-CM	Diagnosis
200.87	Other named variants of lymphosarcoma and reticulosarcoma of spleen	ICD-9-CM	Diagnosis
200.88	Other named variants of lymphosarcoma and reticulosarcoma of lymph nodes of multiple sites	ICD-9-CM	Diagnosis
201	Hodgkin's disease	ICD-9-CM	Diagnosis
201.0	Hodgkin's paragranuloma	ICD-9-CM	Diagnosis
201.00	Hodgkin's paragranuloma, unspecified site, extranodal and solid organ sites	ICD-9-CM	Diagnosis
201.01	Hodgkin's paragranuloma of lymph nodes of head, face, and neck	ICD-9-CM	Diagnosis
201.02	Hodgkin's paragranuloma of intrathoracic lymph nodes	ICD-9-CM	Diagnosis
201.03	Hodgkin's paragranuloma of intra-abdominal lymph nodes	ICD-9-CM	Diagnosis
201.04	Hodgkin's paragranuloma of lymph nodes of axilla and upper limb	ICD-9-CM	Diagnosis
201.05	Hodgkin's paragranuloma of lymph nodes of inguinal region and lower limb	ICD-9-CM	Diagnosis
201.06	Hodgkin's paragranuloma of intrapelvic lymph nodes	ICD-9-CM	Diagnosis
201.07	Hodgkin's paragranuloma of spleen	ICD-9-CM	Diagnosis
201.08	Hodgkin's paragranuloma of lymph nodes of multiple sites	ICD-9-CM	Diagnosis
201.1	Hodgkin's granuloma	ICD-9-CM	Diagnosis
201.10	Hodgkin's granuloma, unspecified site, extranodal and solid organ sites	ICD-9-CM	Diagnosis
201.11	Hodgkin's granuloma of lymph nodes of head, face, and neck	ICD-9-CM	Diagnosis
201.12	Hodgkin's granuloma of intrathoracic lymph nodes	ICD-9-CM	Diagnosis
201.13	Hodgkin's granuloma of intra-abdominal lymph nodes	ICD-9-CM	Diagnosis
201.14	Hodgkin's granuloma of lymph nodes of axilla and upper limb	ICD-9-CM	Diagnosis
201.15	Hodgkin's granuloma of lymph nodes of inguinal region and lower limb	ICD-9-CM	Diagnosis
201.16	Hodgkin's granuloma of intrapelvic lymph nodes	ICD-9-CM	Diagnosis
201.17	Hodgkin's granuloma of spleen	ICD-9-CM	Diagnosis
201.18	Hodgkin's granuloma of lymph nodes of multiple sites	ICD-9-CM	Diagnosis
201.2	Hodgkin's sarcoma	ICD-9-CM	Diagnosis
201.20	Hodgkin's sarcoma, unspecified site, extranodal and solid organ sites	ICD-9-CM	Diagnosis
201.21	Hodgkin's sarcoma of lymph nodes of head, face, and neck	ICD-9-CM	Diagnosis
201.22	Hodgkin's sarcoma of intrathoracic lymph nodes	ICD-9-CM	Diagnosis
201.23	Hodgkin's sarcoma of intra-abdominal lymph nodes	ICD-9-CM	Diagnosis
201.24	Hodgkin's sarcoma of lymph nodes of axilla and upper limb	ICD-9-CM	Diagnosis

cder\_mpl2r\_wp011 Page 171 of 259



Appendix F. List of International Classification of Diseases, Ninth Revision, Clinical Modification (ICD-9-CM), Current Procedural Terminology, Fourth Edition (CPT-4, Category I-III), and Healthcare Common Procedure Coding System (HCPCS) Diagnosis and Procedure Codes Used to Define Covariates and Subgroup Criteria in this Report

Code	Description	Code Type	Code Category
201.25	Hodgkin's sarcoma of lymph nodes of inguinal region and lower limb	ICD-9-CM	Diagnosis
201.26	Hodgkin's sarcoma of intrapelvic lymph nodes	ICD-9-CM	Diagnosis
201.27	Hodgkin's sarcoma of spleen	ICD-9-CM	Diagnosis
201.28	Hodgkin's sarcoma of lymph nodes of multiple sites	ICD-9-CM	Diagnosis
201.4	Hodgkin's disease, lymphocytic-histiocytic predominance	ICD-9-CM	Diagnosis
201.40	Hodgkin's disease, lymphocytic-histiocytic predominance, unspecified site, extranodal and solid organ sites	ICD-9-CM	Diagnosis
201.41	Hodgkin's disease, lymphocytic-histiocytic predominance of lymph nodes of head, face, and neck	ICD-9-CM	Diagnosis
201.42	Hodgkin's disease, lymphocytic-histiocytic predominance of intrathoracic lymph nodes	ICD-9-CM	Diagnosis
201.43	Hodgkin's disease, lymphocytic-histiocytic predominance of intra- abdominal lymph nodes	ICD-9-CM	Diagnosis
201.44	Hodgkin's disease, lymphocytic-histiocytic predominance of lymph nodes of axilla and upper limb	ICD-9-CM	Diagnosis
201.45	Hodgkin's disease, lymphocytic-histiocytic predominance of lymph nodes of inguinal region and lower limb	ICD-9-CM	Diagnosis
201.46	Hodgkin's disease, lymphocytic-histiocytic predominance of intrapelvic lymph nodes	ICD-9-CM	Diagnosis
201.47	Hodgkin's disease, lymphocytic-histiocytic predominance of spleen	ICD-9-CM	Diagnosis
201.48	Hodgkin's disease, lymphocytic-histiocytic predominance of lymph nodes of multiple sites	ICD-9-CM	Diagnosis
201.5	Hodgkin's disease, nodular sclerosis	ICD-9-CM	Diagnosis
201.50	Hodgkin's disease, nodular sclerosis, unspecified site, extranodal and solid organ sites	ICD-9-CM	Diagnosis
201.51	Hodgkin's disease, nodular sclerosis, of lymph nodes of head, face, and neck	ICD-9-CM	Diagnosis
201.52	Hodgkin's disease, nodular sclerosis, of intrathoracic lymph nodes	ICD-9-CM	Diagnosis
201.53	Hodgkin's disease, nodular sclerosis, of intra-abdominal lymph nodes	ICD-9-CM	Diagnosis
201.54	Hodgkin's disease, nodular sclerosis, of lymph nodes of axilla and upper limb	ICD-9-CM	Diagnosis
201.55	Hodgkin's disease, nodular sclerosis, of lymph nodes of inguinal region and lower limb	ICD-9-CM	Diagnosis
201.56	Hodgkin's disease, nodular sclerosis, of intrapelvic lymph nodes	ICD-9-CM	Diagnosis
201.57	Hodgkin's disease, nodular sclerosis, of spleen	ICD-9-CM	Diagnosis
201.58	Hodgkin's disease, nodular sclerosis, of lymph nodes of multiple sites	ICD-9-CM	Diagnosis
201.6	Hodgkin's disease, mixed cellularity	ICD-9-CM	Diagnosis
201.60	Hodgkin's disease, mixed cellularity, unspecified site, extranodal and solid organ sites	ICD-9-CM	Diagnosis

cder\_mpl2r\_wp011 Page 172 of 259



Code	Description	Code Type	<b>Code Category</b>
201.61	Hodgkin's disease, mixed cellularity, involving lymph nodes of head, face, and neck	ICD-9-CM	Diagnosis
201.62	Hodgkin's disease, mixed cellularity, of intrathoracic lymph nodes	ICD-9-CM	Diagnosis
201.63	Hodgkin's disease, mixed cellularity, of intra-abdominal lymph nodes	ICD-9-CM	Diagnosis
201.64	Hodgkin's disease, mixed cellularity, of lymph nodes of axilla and upper limb	ICD-9-CM	Diagnosis
201.65	Hodgkin's disease, mixed cellularity, of lymph nodes of inguinal region and lower limb	ICD-9-CM	Diagnosis
201.66	Hodgkin's disease, mixed cellularity, of intrapelvic lymph nodes	ICD-9-CM	Diagnosis
201.67	Hodgkin's disease, mixed cellularity, of spleen	ICD-9-CM	Diagnosis
201.68	Hodgkin's disease, mixed cellularity, of lymph nodes of multiple sites	ICD-9-CM	Diagnosis
201.7	Hodgkin's disease, lymphocytic depletion	ICD-9-CM	Diagnosis
201.70	Hodgkin's disease, lymphocytic depletion, unspecified site, extranodal and solid organ sites	ICD-9-CM	Diagnosis
201.71	Hodgkin's disease, lymphocytic depletion, of lymph nodes of head, face, and neck	ICD-9-CM	Diagnosis
201.72	Hodgkin's disease, lymphocytic depletion, of intrathoracic lymph nodes	ICD-9-CM	Diagnosis
201.73	Hodgkin's disease, lymphocytic depletion, of intra-abdominal lymph nodes	ICD-9-CM	Diagnosis
201.74	Hodgkin's disease, lymphocytic depletion, of lymph nodes of axilla and upper limb	ICD-9-CM	Diagnosis
201.75	Hodgkin's disease, lymphocytic depletion, of lymph nodes of inguinal region and lower limb	ICD-9-CM	Diagnosis
201.76	Hodgkin's disease, lymphocytic depletion, of intrapelvic lymph nodes	ICD-9-CM	Diagnosis
201.77	Hodgkin's disease, lymphocytic depletion, of spleen	ICD-9-CM	Diagnosis
201.78	Hodgkin's disease, lymphocytic depletion, of lymph nodes of multiple sites	ICD-9-CM	Diagnosis
201.9	Hodgkin's disease, unspecified type	ICD-9-CM	Diagnosis
201.90	Hodgkin's disease, unspecified type, unspecified site, extranodal and solid organ sites	ICD-9-CM	Diagnosis
201.91	Hodgkin's disease, unspecified type, of lymph nodes of head, face, and neck	ICD-9-CM	Diagnosis
201.92	Hodgkin's disease, unspecified type, of intrathoracic lymph nodes	ICD-9-CM	Diagnosis
201.93	Hodgkin's disease, unspecified type, of intra-abdominal lymph nodes	ICD-9-CM	Diagnosis
201.94	Hodgkin's disease, unspecified type, of lymph nodes of axilla and upper limb	ICD-9-CM	Diagnosis
201.95	Hodgkin's disease, unspecified type, of lymph nodes of inguinal region and lower limb	ICD-9-CM	Diagnosis

cder\_mpl2r\_wp011 Page 173 of 259



Code	Description	Code Type	Code Category
201.96	Hodgkin's disease, unspecified type, of intrapelvic lymph nodes	ICD-9-CM	Diagnosis
201.97	Hodgkin's disease, unspecified type, of spleen	ICD-9-CM	Diagnosis
201.98	Hodgkin's disease, unspecified type, of lymph nodes of multiple sites	ICD-9-CM	Diagnosis
202	Other malignant neoplasms of lymphoid and histiocytic tissue	ICD-9-CM	Diagnosis
202.0	Nodular lymphoma	ICD-9-CM	Diagnosis
202.00	Nodular lymphoma, unspecified site, extranodal and solid organ sites	ICD-9-CM	Diagnosis
202.01	Nodular lymphoma of lymph nodes of head, face, and neck	ICD-9-CM	Diagnosis
202.02	Nodular lymphoma of intrathoracic lymph nodes	ICD-9-CM	Diagnosis
202.03	Nodular lymphoma of intra-abdominal lymph nodes	ICD-9-CM	Diagnosis
202.04	Nodular lymphoma of lymph nodes of axilla and upper limb	ICD-9-CM	Diagnosis
202.05	Nodular lymphoma of lymph nodes of inguinal region and lower limb	ICD-9-CM	Diagnosis
202.06	Nodular lymphoma of intrapelvic lymph nodes	ICD-9-CM	Diagnosis
202.07	Nodular lymphoma of spleen	ICD-9-CM	Diagnosis
202.08	Nodular lymphoma of lymph nodes of multiple sites	ICD-9-CM	Diagnosis
202.1	Mycosis fungoides	ICD-9-CM	Diagnosis
202.10	Mycosis fungoides, unspecified site, extranodal and solid organ sites	ICD-9-CM	Diagnosis
202.11	Mycosis fungoides of lymph nodes of head, face, and neck	ICD-9-CM	Diagnosis
202.12	Mycosis fungoides of intrathoracic lymph nodes	ICD-9-CM	Diagnosis
202.13	Mycosis fungoides of intra-abdominal lymph nodes	ICD-9-CM	Diagnosis
202.14	Mycosis fungoides of lymph nodes of axilla and upper limb	ICD-9-CM	Diagnosis
202.15	Mycosis fungoides of lymph nodes of inguinal region and lower limb	ICD-9-CM	Diagnosis
202.16	Mycosis fungoides of intrapelvic lymph nodes	ICD-9-CM	Diagnosis
202.17	Mycosis fungoides of spleen	ICD-9-CM	Diagnosis
202.18	Mycosis fungoides of lymph nodes of multiple sites	ICD-9-CM	Diagnosis
202.2	Sezary's disease	ICD-9-CM	Diagnosis
202.20	Sezary's disease, unspecified site, extranodal and solid organ sites	ICD-9-CM	Diagnosis
202.21	Sezary's disease of lymph nodes of head, face, and neck	ICD-9-CM	Diagnosis
202.22	Sezary's disease of intrathoracic lymph nodes	ICD-9-CM	Diagnosis
202.23	Sezary's disease of intra-abdominal lymph nodes	ICD-9-CM	Diagnosis
202.24	Sezary's disease of lymph nodes of axilla and upper limb	ICD-9-CM	Diagnosis
202.25	Sezary's disease of lymph nodes of inguinal region and lower limb	ICD-9-CM	Diagnosis
202.26	Sezary's disease of intrapelvic lymph nodes	ICD-9-CM	Diagnosis
202.27	Sezary's disease of spleen	ICD-9-CM	Diagnosis
202.28	Sezary's disease of lymph nodes of multiple sites	ICD-9-CM	Diagnosis
202.3	Malignant histiocytosis	ICD-9-CM	Diagnosis
202.30	Malignant histiocytosis, unspecified site, extranodal and solid organ sites	ICD-9-CM	Diagnosis
202.31	Malignant histiocytosis of lymph nodes of head, face, and neck	ICD-9-CM	Diagnosis

cder\_mpl2r\_wp011 Page 174 of 259



Appendix F. List of International Classification of Diseases, Ninth Revision, Clinical Modification (ICD-9-CM), Current Procedural Terminology, Fourth Edition (CPT-4, Category I-III), and Healthcare Common Procedure Coding System (HCPCS) Diagnosis and Procedure Codes Used to Define Covariates and Subgroup Criteria in this Report

Code	Description	Code Type	Code Category
202.32	Malignant histiocytosis of intrathoracic lymph nodes	ICD-9-CM	Diagnosis
202.33	Malignant histiocytosis of intra-abdominal lymph nodes	ICD-9-CM	Diagnosis
202.34	Malignant histiocytosis of lymph nodes of axilla and upper limb	ICD-9-CM	Diagnosis
202.35	Malignant histiocytosis of lymph nodes of inguinal region and lower limb	ICD-9-CM	Diagnosis
202.36	Malignant histiocytosis of intrapelvic lymph nodes	ICD-9-CM	Diagnosis
202.37	Malignant histiocytosis of spleen	ICD-9-CM	Diagnosis
202.38	Malignant histiocytosis of lymph nodes of multiple sites	ICD-9-CM	Diagnosis
202.4	Leukemic reticuloendotheliosis	ICD-9-CM	Diagnosis
202.40	Leukemic reticuloendotheliosis, unspecified site, extranodal and solid organ sites	ICD-9-CM	Diagnosis
202.41	Leukemic reticuloendotheliosis of lymph nodes of head, face, and neck	ICD-9-CM	Diagnosis
202.42	Leukemic reticuloendotheliosis of intrathoracic lymph nodes	ICD-9-CM	Diagnosis
202.43	Leukemic reticuloendotheliosis of intra-abdominal lymph nodes	ICD-9-CM	Diagnosis
202.44	Leukemic reticuloendotheliosis of lymph nodes of axilla and upper limb	ICD-9-CM	Diagnosis
202.45	Leukemic reticuloendotheliosis of lymph nodes of inguinal region and lower limb	ICD-9-CM	Diagnosis
202.46	Leukemic reticuloendotheliosis of intrapelvic lymph nodes	ICD-9-CM	Diagnosis
202.47	Leukemic reticuloendotheliosis of spleen	ICD-9-CM	Diagnosis
202.48	Leukemic reticuloendotheliosis of lymph nodes of multiple sites	ICD-9-CM	Diagnosis
202.5	Letterer-Siwe disease	ICD-9-CM	Diagnosis
202.50	Letterer-Siwe disease, unspecified site, extranodal and solid organ sites	ICD-9-CM	Diagnosis
202.51	Letterer-Siwe disease of lymph nodes of head, face, and neck	ICD-9-CM	Diagnosis
202.52	Letterer-Siwe disease of intrathoracic lymph nodes	ICD-9-CM	Diagnosis
202.53	Letterer-Siwe disease of intra-abdominal lymph nodes	ICD-9-CM	Diagnosis
202.54	Letterer-Siwe disease of lymph nodes of axilla and upper limb	ICD-9-CM	Diagnosis
202.55	Letterer-Siwe disease of lymph nodes of inguinal region and lower limb	ICD-9-CM	Diagnosis
202.56	Letterer-Siwe disease of intrapelvic lymph nodes	ICD-9-CM	Diagnosis
202.57	Letterer-Siwe disease of spleen	ICD-9-CM	Diagnosis
202.58	Letterer-Siwe disease of lymph nodes of multiple sites	ICD-9-CM	Diagnosis
202.6	Malignant mast cell tumors	ICD-9-CM	Diagnosis
202.60	Malignant mast cell tumors, unspecified site, extranodal and solid organ sites	ICD-9-CM	Diagnosis
202.61	Malignant mast cell tumors of lymph nodes of head, face, and neck	ICD-9-CM	Diagnosis
202.62	Malignant mast cell tumors of intrathoracic lymph nodes	ICD-9-CM	Diagnosis
202.63	Malignant mast cell tumors of intra-abdominal lymph nodes	ICD-9-CM	Diagnosis
202.64	Malignant mast cell tumors of lymph nodes of axilla and upper limb	ICD-9-CM	Diagnosis

cder\_mpl2r\_wp011 Page 175 of 259



Appendix F. List of International Classification of Diseases, Ninth Revision, Clinical Modification (ICD-9-CM), Current Procedural Terminology, Fourth Edition (CPT-4, Category I-III), and Healthcare Common Procedure Coding System (HCPCS) Diagnosis and Procedure Codes Used to Define Covariates and Subgroup Criteria in this Report

Code	Description	Code Type	Code Category
202.65	Malignant mast cell tumors of lymph nodes of inguinal region and lower limb	ICD-9-CM	Diagnosis
202.66	Malignant mast cell tumors of intrapelvic lymph nodes	ICD-9-CM	Diagnosis
202.67	Malignant mast cell tumors of spleen	ICD-9-CM	Diagnosis
202.68	Malignant mast cell tumors of lymph nodes of multiple sites	ICD-9-CM	Diagnosis
202.7	Peripheral T-cell lymphoma	ICD-9-CM	Diagnosis
202.70	Peripheral T-cell lymphoma, unspecified site, extranodal and solid organ sites	ICD-9-CM	Diagnosis
202.71	Peripheral T-cell lymphoma, lymph nodes of head, face, and neck	ICD-9-CM	Diagnosis
202.72	Peripheral T-cell lymphoma, intrathoracic lymph nodes	ICD-9-CM	Diagnosis
202.73	Peripheral T-cell lymphoma, intra-abdominal lymph nodes	ICD-9-CM	Diagnosis
202.74	Peripheral T-cell lymphoma, lymph nodes of axilla and upper limb	ICD-9-CM	Diagnosis
202.75	Peripheral T-cell lymphoma, lymph nodes of inguinal region and lower limb	ICD-9-CM	Diagnosis
202.76	Peripheral T-cell lymphoma, intrapelvic lymph nodes	ICD-9-CM	Diagnosis
202.77	Peripheral T-cell lymphoma, spleen	ICD-9-CM	Diagnosis
202.78	Peripheral T-cell lymphoma, lymph nodes of multiple sites	ICD-9-CM	Diagnosis
202.8	Other malignant lymphomas	ICD-9-CM	Diagnosis
202.80	Other malignant lymphomas, unspecified site, extranodal and solid organ sites	ICD-9-CM	Diagnosis
202.81	Other malignant lymphomas of lymph nodes of head, face, and neck	ICD-9-CM	Diagnosis
202.82	Other malignant lymphomas of intrathoracic lymph nodes	ICD-9-CM	Diagnosis
202.83	Other malignant lymphomas of intra-abdominal lymph nodes	ICD-9-CM	Diagnosis
202.84	Other malignant lymphomas of lymph nodes of axilla and upper limb	ICD-9-CM	Diagnosis
202.85	Other malignant lymphomas of lymph nodes of inguinal region and lower limb	ICD-9-CM	Diagnosis
202.86	Other malignant lymphomas of intrapelvic lymph nodes	ICD-9-CM	Diagnosis
202.87	Other malignant lymphomas of spleen	ICD-9-CM	Diagnosis
202.88	Other malignant lymphomas of lymph nodes of multiple sites	ICD-9-CM	Diagnosis
202.9	Other and unspecified malignant neoplasms of lymphoid and histiocytic tissue	ICD-9-CM	Diagnosis
202.90	Other and unspecified malignant neoplasms of lymphoid and histiocytic tissue, unspecified site, extranodal and solid organ sites	ICD-9-CM	Diagnosis
202.91	Other and unspecified malignant neoplasms of lymphoid and histiocytic tissue of lymph nodes of head, face, and neck	ICD-9-CM	Diagnosis
202.92	Other and unspecified malignant neoplasms of lymphoid and histiocytic tissue of intrathoracic lymph nodes	ICD-9-CM	Diagnosis
202.93	Other and unspecified malignant neoplasms of lymphoid and histiocytic tissue of intra-abdominal lymph nodes	ICD-9-CM	Diagnosis
202.94	Other and unspecified malignant neoplasms of lymphoid and histiocytic tissue of lymph nodes of axilla and upper limb	ICD-9-CM	Diagnosis

cder\_mpl2r\_wp011 Page 176 of 259



Appendix F. List of International Classification of Diseases, Ninth Revision, Clinical Modification (ICD-9-CM), Current Procedural Terminology, Fourth Edition (CPT-4, Category I-III), and Healthcare Common Procedure Coding System (HCPCS) Diagnosis and Procedure Codes Used to Define Covariates and Subgroup Criteria in this Report

Code	Description	Code Type	Code Category
202.95	Other and unspecified malignant neoplasms of lymphoid and histiocytic tissue of lymph nodes of inguinal region and lower limb	ICD-9-CM	Diagnosis
202.96	Other and unspecified malignant neoplasms of lymphoid and histiocytic tissue of intrapelvic lymph nodes	ICD-9-CM	Diagnosis
202.97	Other and unspecified malignant neoplasms of lymphoid and histiocytic tissue of spleen	ICD-9-CM	Diagnosis
202.98	Other and unspecified malignant neoplasms of lymphoid and histiocytic tissue of lymph nodes of multiple sites	ICD-9-CM	Diagnosis
203	Multiple myeloma and immunoproliferative neoplasms	ICD-9-CM	Diagnosis
203.0	Multiple myeloma	ICD-9-CM	Diagnosis
203.00	Multiple myeloma, without mention of having achieved remission	ICD-9-CM	Diagnosis
203.01	Multiple myeloma in remission	ICD-9-CM	Diagnosis
203.02	Multiple myeloma, in relapse	ICD-9-CM	Diagnosis
203.1	Plasma cell leukemia	ICD-9-CM	Diagnosis
203.10	Plasma cell leukemia, without mention of having achieved remission	ICD-9-CM	Diagnosis
203.11	Plasma cell leukemia in remission	ICD-9-CM	Diagnosis
203.12	Plasma cell leukemia, in relapse	ICD-9-CM	Diagnosis
203.8	Other immunoproliferative neoplasms	ICD-9-CM	Diagnosis
203.80	Other immunoproliferative neoplasms, without mention of having achieved remission	ICD-9-CM	Diagnosis
203.81	Other immunoproliferative neoplasms in remission	ICD-9-CM	Diagnosis
203.82	Other immunoproliferative neoplasms, in relapse	ICD-9-CM	Diagnosis
204	Lymphoid leukemia	ICD-9-CM	Diagnosis
204.0	Acute lymphoid leukemia	ICD-9-CM	Diagnosis
204.00	Acute lymphoid leukemia, without mention of having achieved remission	ICD-9-CM	Diagnosis
204.01	Acute lymphoid leukemia in remission	ICD-9-CM	Diagnosis
204.02	Acute lymphoid leukemia, in relapse	ICD-9-CM	Diagnosis
204.1	Chronic lymphoid leukemia	ICD-9-CM	Diagnosis
204.10	Chronic lymphoid leukemia, without mention of having achieved remission	ICD-9-CM	Diagnosis
204.11	Chronic lymphoid leukemia in remission	ICD-9-CM	Diagnosis
204.12	Chronic lymphoid leukemia, in relapse	ICD-9-CM	Diagnosis
204.2	Subacute lymphoid leukemia	ICD-9-CM	Diagnosis
204.20	Subacute lymphoid leukemia, without mention of having achieved remission	ICD-9-CM	Diagnosis
204.21	Subacute lymphoid leukemia in remission	ICD-9-CM	Diagnosis
204.22	Subacute lymphoid leukemia, in relapse	ICD-9-CM	Diagnosis
204.8	Other lymphoid leukemia	ICD-9-CM	Diagnosis
204.80	Other lymphoid leukemia, without mention of having achieved remission	ICD-9-CM	Diagnosis
204.81	Other lymphoid leukemia in remission	ICD-9-CM	Diagnosis

cder\_mpl2r\_wp011 Page 177 of 259



Appendix F. List of International Classification of Diseases, Ninth Revision, Clinical Modification (ICD-9-CM), Current Procedural Terminology, Fourth Edition (CPT-4, Category I-III), and Healthcare Common Procedure Coding System (HCPCS) Diagnosis and Procedure Codes Used to Define Covariates and Subgroup Criteria in this Report

Code	Description	Code Type	Code Category
204.82	Other lymphoid leukemia, in relapse	ICD-9-CM	Diagnosis
204.9	Unspecified lymphoid leukemia	ICD-9-CM	Diagnosis
204.90	Unspecified lymphoid leukemia, without mention of having achieved remission	ICD-9-CM	Diagnosis
204.91	Unspecified lymphoid leukemia in remission	ICD-9-CM	Diagnosis
204.92	Unspecified lymphoid leukemia, in relapse	ICD-9-CM	Diagnosis
205	Myeloid leukemia	ICD-9-CM	Diagnosis
205.0	Acute myeloid leukemia	ICD-9-CM	Diagnosis
205.00	Acute myeloid leukemia, without mention of having achieved remission	ICD-9-CM	Diagnosis
205.01	Acute myeloid leukemia in remission	ICD-9-CM	Diagnosis
205.02	Acute myeloid leukemia, in relapse	ICD-9-CM	Diagnosis
205.1	Chronic myeloid leukemia	ICD-9-CM	Diagnosis
205.10	Chronic myeloid leukemia, without mention of having achieved remission	ICD-9-CM	Diagnosis
205.11	Chronic myeloid leukemia in remission	ICD-9-CM	Diagnosis
205.12	Chronic myeloid leukemia, in relapse	ICD-9-CM	Diagnosis
205.2	Subacute myeloid leukemia	ICD-9-CM	Diagnosis
205.20	Subacute myeloid leukemia, without mention of having achieved remission	ICD-9-CM	Diagnosis
205.21	Subacute myeloid leukemia in remission	ICD-9-CM	Diagnosis
205.22	Subacute myeloid leukemia, in relapse	ICD-9-CM	Diagnosis
205.3	Myeloid sarcoma	ICD-9-CM	Diagnosis
205.30	Myeloid sarcoma, without mention of having achieved remission	ICD-9-CM	Diagnosis
205.31	Myeloid sarcoma in remission	ICD-9-CM	Diagnosis
205.32	Myeloid sarcoma, in relapse	ICD-9-CM	Diagnosis
205.8	Other myeloid leukemia	ICD-9-CM	Diagnosis
205.80	Other myeloid leukemia, without mention of having achieved remission	ICD-9-CM	Diagnosis
205.81	Other myeloid leukemia in remission	ICD-9-CM	Diagnosis
205.82	Other myeloid leukemia, in relapse	ICD-9-CM	Diagnosis
205.9	Unspecified myeloid leukemia	ICD-9-CM	Diagnosis
205.90	Unspecified myeloid leukemia, without mention of having achieved remission	ICD-9-CM	Diagnosis
205.91	Unspecified myeloid leukemia in remission	ICD-9-CM	Diagnosis
205.92	Unspecified myeloid leukemia, in relapse	ICD-9-CM	Diagnosis
206	Monocytic leukemia	ICD-9-CM	Diagnosis
206.0	Acute monocytic leukemia	ICD-9-CM	Diagnosis
206.00	Acute monocytic leukemia, without mention of having achieved remission	ICD-9-CM	Diagnosis
206.01	Acute monocytic leukemia in remission	ICD-9-CM	Diagnosis
206.02	Acute monocytic leukemia, in relapse	ICD-9-CM	Diagnosis
206.1	Chronic monocytic leukemia	ICD-9-CM	Diagnosis

cder\_mpl2r\_wp011 Page 178 of 259



Appendix F. List of International Classification of Diseases, Ninth Revision, Clinical Modification (ICD-9-CM), Current Procedural Terminology, Fourth Edition (CPT-4, Category I-III), and Healthcare Common Procedure Coding System (HCPCS) Diagnosis and Procedure Codes Used to Define Covariates and Subgroup Criteria in this Report

Code	Description	Code Type	Code Category
206.10	Chronic monocytic leukemia, without mention of having achieved remission	ICD-9-CM	Diagnosis
206.11	Chronic monocytic leukemia in remission	ICD-9-CM	Diagnosis
206.12	Chronic monocytic leukemia, in relapse	ICD-9-CM	Diagnosis
206.2	Subacute monocytic leukemia	ICD-9-CM	Diagnosis
206.20	Subacute monocytic leukemia, without mention of having achieved remission	ICD-9-CM	Diagnosis
206.21	Subacute monocytic leukemia in remission	ICD-9-CM	Diagnosis
206.22	Subacute monocytic leukemia, in relapse	ICD-9-CM	Diagnosis
206.8	Other monocytic leukemia	ICD-9-CM	Diagnosis
206.80	Other monocytic leukemia, without mention of having achieved remission	ICD-9-CM	Diagnosis
206.81	Other monocytic leukemia in remission	ICD-9-CM	Diagnosis
206.82	Other monocytic leukemia, in relapse	ICD-9-CM	Diagnosis
206.9	Unspecified monocytic leukemia	ICD-9-CM	Diagnosis
206.90	Unspecified monocytic leukemia, without mention of having achieved remission	ICD-9-CM	Diagnosis
206.91	Unspecified monocytic leukemia in remission	ICD-9-CM	Diagnosis
206.92	Unspecified monocytic leukemia, in relapse	ICD-9-CM	Diagnosis
207	Other specified leukemia	ICD-9-CM	Diagnosis
207.0	Acute erythremia and erythroleukemia	ICD-9-CM	Diagnosis
207.00	Acute erythremia and erythroleukemia, without mention of having achieved remission	ICD-9-CM	Diagnosis
207.01	Acute erythremia and erythroleukemia in remission	ICD-9-CM	Diagnosis
207.02	Acute erythremia and erythroleukemia, in relapse	ICD-9-CM	Diagnosis
207.1	Chronic erythremia	ICD-9-CM	Diagnosis
207.10	Chronic erythremia, without mention of having achieved remission	ICD-9-CM	Diagnosis
207.11	Chronic erythremia in remission	ICD-9-CM	Diagnosis
207.12	Chronic erythremia, in relapse	ICD-9-CM	Diagnosis
207.2	Megakaryocytic leukemia	ICD-9-CM	Diagnosis
207.20	Megakaryocytic leukemia, without mention of having achieved remission	ICD-9-CM	Diagnosis
207.21	Megakaryocytic leukemia in remission	ICD-9-CM	Diagnosis
207.22	Megakaryocytic leukemia, in relapse	ICD-9-CM	Diagnosis
207.8	Other specified leukemia	ICD-9-CM	Diagnosis
207.80	Other specified leukemia, without mention of having achieved remission	ICD-9-CM	Diagnosis
207.81	Other specified leukemia in remission	ICD-9-CM	Diagnosis
207.82	Other specified leukemia, in relapse	ICD-9-CM	Diagnosis
208	Leukemia of unspecified cell type	ICD-9-CM	Diagnosis
208.0	Acute leukemia of unspecified cell type	ICD-9-CM	Diagnosis
208.00	Acute leukemia of unspecified cell type, without mention of having achieved remission	ICD-9-CM	Diagnosis

cder\_mpl2r\_wp011 Page 179 of 259



Appendix F. List of International Classification of Diseases, Ninth Revision, Clinical Modification (ICD-9-CM), Current Procedural Terminology, Fourth Edition (CPT-4, Category I-III), and Healthcare Common Procedure Coding System (HCPCS) Diagnosis and Procedure Codes Used to Define Covariates and Subgroup Criteria in this Report

Code	Description	Code Type	Code Category
208.01	Acute leukemia of unspecified cell type in remission	ICD-9-CM	Diagnosis
208.02	Acute leukemia of unspecified cell type, in relapse	ICD-9-CM	Diagnosis
208.1	Chronic leukemia of unspecified cell type	ICD-9-CM	Diagnosis
208.10	Chronic leukemia of unspecified cell type, without mention of having achieved remission	ICD-9-CM	Diagnosis
208.11	Chronic leukemia of unspecified cell type in remission	ICD-9-CM	Diagnosis
208.12	Chronic leukemia of unspecified cell type, in relapse	ICD-9-CM	Diagnosis
208.2	Subacute leukemia of unspecified cell type	ICD-9-CM	Diagnosis
208.20	Subacute leukemia of unspecified cell type, without mention of having achieved remission	ICD-9-CM	Diagnosis
208.21	Subactue leukemia of unspecified cell type in remission	ICD-9-CM	Diagnosis
208.22	Subacute leukemia of unspecified cell type, in relapse	ICD-9-CM	Diagnosis
208.8	Other leukemia of unspecified cell type	ICD-9-CM	Diagnosis
208.80	Other leukemia of unspecified cell type, without mention of having achieved remission	ICD-9-CM	Diagnosis
208.81	Other leukemia of unspecified cell type in remission	ICD-9-CM	Diagnosis
208.82	Other leukemia of unspecified cell type, in relapse	ICD-9-CM	Diagnosis
208.9	Unspecified leukemia	ICD-9-CM	Diagnosis
208.90	Unspecified leukemia, without mention of having achieved remission	ICD-9-CM	Diagnosis
208.91	Unspecified leukemia in remission	ICD-9-CM	Diagnosis
208.92	Unspecified leukemia, in relapse	ICD-9-CM	Diagnosis
209	Neuroendocrine tumors	ICD-9-CM	Diagnosis
209.0	Malignant carcinoid tumors of the small intestine	ICD-9-CM	Diagnosis
209.00	Malignant carcinoid tumor of the small intestine, unspecified portion	ICD-9-CM	Diagnosis
209.01	Malignant carcinoid tumor of the duodenum	ICD-9-CM	Diagnosis
209.02	Malignant carcinoid tumor of the jejunum	ICD-9-CM	Diagnosis
209.03	Malignant carcinoid tumor of the ileum	ICD-9-CM	Diagnosis
209.1	Malignant carcinoid tumors of the appendix, large intestine, and rectum	ICD-9-CM	Diagnosis
209.10	Malignant carcinoid tumor of the large intestine, unspecified portion	ICD-9-CM	Diagnosis
209.11	Malignant carcinoid tumor of the appendix	ICD-9-CM	Diagnosis
209.12	Malignant carcinoid tumor of the cecum	ICD-9-CM	Diagnosis
209.13	Malignant carcinoid tumor of the ascending colon	ICD-9-CM	Diagnosis
209.14	Malignant carcinoid tumor of the transverse colon	ICD-9-CM	Diagnosis
209.15	Malignant carcinoid tumor of the descending colon	ICD-9-CM	Diagnosis
209.16	Malignant carcinoid tumor of the sigmoid colon	ICD-9-CM	Diagnosis
209.17	Malignant carcinoid tumor of the rectum	ICD-9-CM	Diagnosis
209.2	Malignant carcinoid tumors of other and unspecified sites	ICD-9-CM	Diagnosis
209.20	Malignant carcinoid tumor of unknown primary site	ICD-9-CM	Diagnosis
209.21	Malignant carcinoid tumor of the bronchus and lung	ICD-9-CM	Diagnosis

cder\_mpl2r\_wp011 Page 180 of 259



Appendix F. List of International Classification of Diseases, Ninth Revision, Clinical Modification (ICD-9-CM), Current Procedural Terminology, Fourth Edition (CPT-4, Category I-III), and Healthcare Common Procedure Coding System (HCPCS) Diagnosis and Procedure Codes Used to Define Covariates and Subgroup Criteria in this Report

Code	Description	Code Type	Code Category
209.22	Malignant carcinoid tumor of the thymus	ICD-9-CM	Diagnosis
209.23	Malignant carcinoid tumor of the stomach	ICD-9-CM	Diagnosis
209.24	Malignant carcinoid tumor of the kidney	ICD-9-CM	Diagnosis
209.25	Malignant carcinoid tumor of foregut, not otherwise specified	ICD-9-CM	Diagnosis
209.26	Malignant carcinoid tumor of midgut, not otherwise specified	ICD-9-CM	Diagnosis
209.27	Malignant carcinoid tumor of hindgut, not otherwise specified	ICD-9-CM	Diagnosis
209.29	Malignant carcinoid tumor of other sites	ICD-9-CM	Diagnosis
209.3	Malignant poorly differentiated neuroendocrine tumors	ICD-9-CM	Diagnosis
209.30	Malignant poorly differentiated neuroendocrine carcinoma, any site	ICD-9-CM	Diagnosis
209.31	Merkel cell carcinoma of the face	ICD-9-CM	Diagnosis
209.32	Merkel cell carcinoma of the scalp and neck	ICD-9-CM	Diagnosis
209.33	Merkel cell carcinoma of the upper limb	ICD-9-CM	Diagnosis
209.34	Merkel cell carcinoma of the lower limb	ICD-9-CM	Diagnosis
209.35	Merkel cell carcinoma of the trunk	ICD-9-CM	Diagnosis
209.36	Merkel cell carcinoma of other sites	ICD-9-CM	Diagnosis
209.7	Secondary neuroendocrine tumors	ICD-9-CM	Diagnosis
209.70	Secondary neuroendocrine tumor, unspecified site	ICD-9-CM	Diagnosis
209.71	Secondary neuroendocrine tumor of distant lymph nodes	ICD-9-CM	Diagnosis
209.72	Secondary neuroendocrine tumor of liver	ICD-9-CM	Diagnosis
209.73	Secondary neuroendocrine tumor of bone	ICD-9-CM	Diagnosis
209.74	Secondary neuroendocrine tumor of peritoneum	ICD-9-CM	Diagnosis
209.75	Secondary Merkel cell carcinoma	ICD-9-CM	Diagnosis
209.79	Secondary neuroendocrine tumor of other sites	ICD-9-CM	Diagnosis
	Chronic Kidney Disease (Excluding End Stage Renal Di	sease)	
585.1	Chronic kidney disease, Stage I	ICD-9-CM	Diagnosis
585.2	Chronic kidney disease, Stage II (mild)	ICD-9-CM	Diagnosis
585.3	Chronic kidney disease, Stage III (moderate)	ICD-9-CM	Diagnosis
585.4	Chronic kidney disease, Stage IV (severe)	ICD-9-CM	Diagnosis
G0420	Face-to-face educational services related to the care of chronic kidney	HCPCS	Procedure
	disease; individual, per session, per one hour		
G0421	Face-to-face educational services related to the care of chronic kidney disease; group, per session, per one hour	HCPCS	Procedure
G8487	I intend to report the chronic kidney disease (CKD) measures group	HCPCS	Procedure
G8771	Documentation of diagnosis of chronic kidney disease	HCPCS	Procedure
	Chronic Obstructive Pulmonary Disease		
491	Chronic bronchitis	ICD-9-CM	Diagnosis
491.0	Simple chronic bronchitis	ICD-9-CM	Diagnosis
491.1	Mucopurulent chronic bronchitis	ICD-9-CM	Diagnosis
491.2	Obstructive chronic bronchitis	ICD-9-CM	Diagnosis
491.20	Obstructive chronic bronchitis, without exacerbation	ICD-9-CM	Diagnosis
491.21	Obstructive chronic bronchitis, with (acute) exacerbation	ICD-9-CM	Diagnosis
491.22	Obstructive chronic bronchitis with acute bronchitis	ICD-9-CM	Diagnosis

cder\_mpl2r\_wp011 Page 181 of 259



Appendix F. List of International Classification of Diseases, Ninth Revision, Clinical Modification (ICD-9-CM), Current Procedural Terminology, Fourth Edition (CPT-4, Category I-III), and Healthcare Common Procedure Coding System (HCPCS) Diagnosis and Procedure Codes Used to Define Covariates and Subgroup Criteria in this Report

Code	Description	Code Type	Code Category
491.8	Other chronic bronchitis	ICD-9-CM	Diagnosis
491.9	Unspecified chronic bronchitis	ICD-9-CM	Diagnosis
492	Emphysema	ICD-9-CM	Diagnosis
492.0	Emphysematous bleb	ICD-9-CM	Diagnosis
492.8	Other emphysema	ICD-9-CM	Diagnosis
496	Chronic airway obstruction, not elsewhere classified	ICD-9-CM	Diagnosis
	Dementia		
290.0	Senile dementia, uncomplicated	ICD-9-CM	Diagnosis
290.1	Presenile dementia	ICD-9-CM	Diagnosis
290.10	Presenile dementia, uncomplicated	ICD-9-CM	Diagnosis
290.11	Presenile dementia with delirium	ICD-9-CM	Diagnosis
290.12	Presenile dementia with delusional features	ICD-9-CM	Diagnosis
290.13	Presenile dementia with depressive features	ICD-9-CM	Diagnosis
290.2	Senile dementia with delusional or depressive features	ICD-9-CM	Diagnosis
290.20	Senile dementia with delusional features	ICD-9-CM	Diagnosis
290.21	Senile dementia with depressive features	ICD-9-CM	Diagnosis
290.3	Senile dementia with delirium	ICD-9-CM	Diagnosis
290.4	Vascular dementia	ICD-9-CM	Diagnosis
290.40	Vascular dementia, uncomplicated	ICD-9-CM	Diagnosis
290.41	Vascular dementia, with delirium	ICD-9-CM	Diagnosis
290.42	Vascular dementia, with delusions	ICD-9-CM	Diagnosis
290.43	Vascular dementia, with depressed mood	ICD-9-CM	Diagnosis
291.2	Alcohol-induced persisting dementia	ICD-9-CM	Diagnosis
292.82	Drug-induced persisting dementia	ICD-9-CM	Diagnosis
294.0	Amnestic disorder in conditions classified elsewhere	ICD-9-CM	Diagnosis
294.1	Dementia in conditions classified elsewhere	ICD-9-CM	Diagnosis
294.10	Dementia in conditions classified elsewhere without behavioral disturbance	ICD-9-CM	Diagnosis
294.11	Dementia in conditions classified elsewhere with behavioral disturbance	ICD-9-CM	Diagnosis
294.8	Other persistent mental disorders due to conditions classified elsewhere	ICD-9-CM	Diagnosis
331.0	Alzheimer's disease	ICD-9-CM	Diagnosis
331.1	Frontotemporal dementia	ICD-9-CM	Diagnosis
331.11	Pick's disease	ICD-9-CM	Diagnosis
331.19	Other frontotemporal dementia	ICD-9-CM	Diagnosis
331.2	Senile degeneration of brain	ICD-9-CM	Diagnosis
331.7	Cerebral degeneration in diseases classified elsewhere	ICD-9-CM	Diagnosis
331.8	Other cerebral degeneration	ICD-9-CM	Diagnosis
331.81	Reye's syndrome	ICD-9-CM	Diagnosis
331.82	Dementia with Lewy bodies	ICD-9-CM	Diagnosis
331.83	Mild cognitive impairment, so stated	ICD-9-CM	Diagnosis
331.89	Other cerebral degeneration	ICD-9-CM	Diagnosis

cder\_mpl2r\_wp011 Page 182 of 259



Code	Description	Code Type	<b>Code Category</b>			
331.9	Unspecified cerebral degeneration	ICD-9-CM	Diagnosis			
797	Senility without mention of psychosis	ICD-9-CM	Diagnosis			
	Depression					
296.2	Major depressive disorder, single episode	ICD-9-CM	Diagnosis			
296.20	Major depressive disorder, single episode, unspecified	ICD-9-CM	Diagnosis			
296.21	Major depressive disorder, single episode, mild	ICD-9-CM	Diagnosis			
296.22	Major depressive disorder, single episode, moderate	ICD-9-CM	Diagnosis			
296.23	Major depressive disorder, single episode, severe, without mention of psychotic behavior	ICD-9-CM	Diagnosis			
296.24	Major depressive disorder, single episode, severe, specified as with psychotic behavior	ICD-9-CM	Diagnosis			
296.25	Major depressive disorder, single episode, in partial or unspecified remission	ICD-9-CM	Diagnosis			
296.26	Major depressive disorder, single episode in full remission	ICD-9-CM	Diagnosis			
296.3	Major depressive disorder, recurrent episode	ICD-9-CM	Diagnosis			
296.30	Major depressive disorder, recurrent episode, unspecified	ICD-9-CM	Diagnosis			
296.31	Major depressive disorder, recurrent episode, mild	ICD-9-CM	Diagnosis			
296.32	Major depressive disorder, recurrent episode, moderate	ICD-9-CM	Diagnosis			
296.33	Major depressive disorder, recurrent episode, severe, without mention of psychotic behavior	ICD-9-CM	Diagnosis			
296.34	Major depressive disorder, recurrent episode, severe, specified as with psychotic behavior	ICD-9-CM	Diagnosis			
296.35	Major depressive disorder, recurrent episode, in partial or unspecified remission	ICD-9-CM	Diagnosis			
296.36	Major depressive disorder, recurrent episode, in full remission	ICD-9-CM	Diagnosis			
300.4	Dysthymic disorder	ICD-9-CM	Diagnosis			
311	Depressive disorder, not elsewhere classified	ICD-9-CM	Diagnosis			
	End Stage Renal Disease		<u> </u>			
36145	Introduction of needle or intracatheter; arteriovenous shunt created for dialysis (cannula, fistula, or graft)	CPT-4	Procedure			
36800	Insertion of cannula for hemodialysis, other purpose (separate procedure); vein to vein	CPT-4	Procedure			
36810	Insertion of cannula for hemodialysis, other purpose (separate procedure); arteriovenous, external (Scribner type)	CPT-4	Procedure			
36815	Insertion of cannula for hemodialysis, other purpose (separate procedure); arteriovenous, external revision, or closure	CPT-4	Procedure			
36825	Creation of arteriovenous fistula by other than direct arteriovenous anastomosis (separate procedure); autogenous graft	CPT-4	Procedure			
36830	Creation of arteriovenous fistula by other than direct arteriovenous anastomosis (separate procedure); nonautogenous graft (eg, biological collagen, thermoplastic graft)	CPT-4	Procedure			

cder\_mpl2r\_wp011 Page 183 of 259



Code	Description	Code Type	Code Category
36831	Thrombectomy, open, arteriovenous fistula without revision, autogenous	CPT-4	Procedure
	or nonautogenous dialysis graft (separate procedure)		
36832	Revision, open, arteriovenous fistula; without thrombectomy,	CPT-4	Procedure
	autogenous or nonautogenous dialysis graft (separate procedure)		
36833	Revision, open, arteriovenous fistula; with thrombectomy, autogenous or	CPT-4	Procedure
	nonautogenous dialysis graft (separate procedure)		
38.95	Venous catheterization for renal dialysis	ICD-9-CM	Procedure
39.27	Arteriovenostomy for renal dialysis	ICD-9-CM	Procedure
39.42	Revision of arteriovenous shunt for renal dialysis	ICD-9-CM	Procedure
39.43	Removal of arteriovenous shunt for renal dialysis	ICD-9-CM	Procedure
39.53	Repair of arteriovenous fistula	ICD-9-CM	Procedure
39.93	Insertion of vessel-to-vessel cannula	ICD-9-CM	Procedure
39.94	Replacement of vessel-to-vessel cannula	ICD-9-CM	Procedure
39.95	Hemodialysis	ICD-9-CM	Procedure
458.21	Hypotension of hemodialysis	ICD-9-CM	Diagnosis
50323	Backbench standard preparation of cadaver donor renal allograft prior to transplantation, including dissection and removal of perinephric fat, diaphragmatic and retroperitoneal attachments, excision of adrenal gland, and preparation of ureter(s), renal vein(s), and renal artery(s), ligating branches, as necessary	CPT-4	Procedure
50325	Backbench standard preparation of living donor renal allograft (open or laparoscopic) prior to transplantation, including dissection and removal of perinephric fat and preparation of ureter(s), renal vein(s), and renal artery(s), ligating branches, as necessary	CPT-4	Procedure
50327	Backbench reconstruction of cadaver or living donor renal allograft prior to transplantation; venous anastomosis, each	CPT-4	Procedure
50328	Backbench reconstruction of cadaver or living donor renal allograft prior to transplantation; arterial anastomosis, each	CPT-4	Procedure
50329	Backbench reconstruction of cadaver or living donor renal allograft prior to transplantation; ureteral anastomosis, each	CPT-4	Procedure
50340	Recipient nephrectomy (separate procedure)	CPT-4	Procedure
50341	Recipient Nephrectomy (separate Procedure)	CPT-4	Procedure
50360	Renal allotransplantation, implantation of graft; without recipient nephrectomy	CPT-4	Procedure
50365	Renal allotransplantation, implantation of graft; with recipient nephrectomy	CPT-4	Procedure
50366	Renal Homotransplantation, Implantation Of Graft	CPT-4	Procedure
54.98	Peritoneal dialysis	ICD-9-CM	Procedure
55.6	Transplant of kidney	ICD-9-CM	Procedure
55.61	Renal autotransplantation	ICD-9-CM	Procedure
55.69	Other kidney transplantation	ICD-9-CM	Procedure

cder\_mpl2r\_wp011 Page 184 of 259



Code	Description	Code Type	Code Category
585.6	End stage renal disease	ICD-9-CM	Diagnosis
90918	End-stage renal disease (ESRD) related services per full month; for patients younger than two years of age to include monitoring for the adequacy of nutrition, assessment of growth and development, and counseling of parents	CPT-4	Procedure
90919	End-stage renal disease (ESRD) related services per full month; for patients between two and eleven years of age to include monitoring for the adequacy of nutrition, assessment of growth and development, and counseling of parents	CPT-4	Procedure
90920	End-stage renal disease (ESRD) related services per full month; for patients between twelve and nineteen years of age to include monitoring for the adequacy of nutrition, assessment of growth and development, and counseling of parents	CPT-4	Procedure
90921	End-stage renal disease (ESRD) related services per full month; for patients twenty years of age and older	CPT-4	Procedure
90922	End-stage renal disease (ESRD) related services (less than full month), per day; for patients younger than two years of age	CPT-4	Procedure
90923	End-stage renal disease (ESRD) related services (less than full month), per day; for patients between two and eleven years of age	CPT-4	Procedure
90924	End-stage renal disease (ESRD) related services (less than full month), per day; for patients between twelve and nineteen years of age	CPT-4	Procedure
90925	End-stage renal disease (ESRD) related services (less than full month), per day; for patients twenty years of age and older	CPT-4	Procedure
90935	Hemodialysis procedure with single evaluation by a physician or other qualified health care professional	CPT-4	Procedure
90937	Hemodialysis procedure requiring repeated evaluation(s) with or without substantial revision of dialysis prescription	CPT-4	Procedure
90939	Hemodialysis access flow study to determine blood flow in grafts and arteriovenous fistulae by an indicator dilution method, hook-up; transcutaneous measurement and disconnection	CPT-4	Procedure
90940	Hemodialysis access flow study to determine blood flow in grafts and arteriovenous fistulae by an indicator method	CPT-4	Procedure
90941	Hemodialysis, For Acute Renal Failure And Or Intoxication,	CPT-4	Procedure
90942	Hemodialysis, For Acute Renal Failure And Or Intoxication,	CPT-4	Procedure
90943	Hemodialysis, For Acute Renal Failure And Or Intoxication,	CPT-4	Procedure
90944	Hemodialysis, For Acute Renal Failure And Or Intoxication,	CPT-4	Procedure
90945	Dialysis procedure other than hemodialysis (eg, peritoneal dialysis, hemofiltration, or other continuous renal replacement therapies), with single evaluation by a physician or other qualified health care professional	CPT-4	Procedure

cder\_mpl2r\_wp011 Page 185 of 259



Code	Description	Code Type	<b>Code Category</b>
90947	Dialysis procedure other than hemodialysis (eg, peritoneal dialysis, hemofiltration, or other continuous renal replacement therapies) requiring repeated evaluations by a physician or other qualified health care professional, with or without substantial revision of dialysis prescription	CPT-4	Procedure
90951	End-stage renal disease (ESRD) related services monthly, for patients younger than 2 years of age to include monitoring for the adequacy of nutrition, assessment of growth and development, and counseling of parents; with 4 or more face-to-face visits by a physician or other qualified health care professional per month	CPT-4	Procedure
90952	End-stage renal disease (ESRD) related services monthly, for patients younger than 2 years of age to include monitoring for the adequacy of nutrition, assessment of growth and development, and counseling of parents; with 2-3 face-to-face visits by a physician or other qualified health care professional per month	CPT-4	Procedure
90953	End-stage renal disease (ESRD) related services monthly, for patients younger than 2 years of age to include monitoring for the adequacy of nutrition, assessment of growth and development, and counseling of parents; with 1 face-to-face visit by a physician or other qualified health care professional per month	CPT-4	Procedure
90954	End-stage renal disease (ESRD) related services monthly, for patients 2-11 years of age to include monitoring for the adequacy of nutrition, assessment of growth and development, and counseling of parents; with 4 or more face-to-face visits by a physician or other qualified health care professional per month	CPT-4	Procedure
90955	End-stage renal disease (ESRD) related services monthly, for patients 2-11 years of age to include monitoring for the adequacy of nutrition, assessment of growth and development, and counseling of parents; with 2-3 face-to-face visits by a physician or other qualified health care professional per month	CPT-4	Procedure
90956	End-stage renal disease (ESRD) related services monthly, for patients 2-11 years of age to include monitoring for the adequacy of nutrition, assessment of growth and development, and counseling of parents; with 1 face-to-face visit by a physician or other qualified health care professional per month	CPT-4	Procedure
90957	End-stage renal disease (ESRD) related services monthly, for patients 12-19 years of age to include monitoring for the adequacy of nutrition, assessment of growth and development, and counseling of parents; with 4 or more face-to-face visits by a physician or other qualified health care professional per month	CPT-4	Procedure

cder\_mpl2r\_wp011 Page 186 of 259



Code	Description	Code Type	<b>Code Category</b>
90958	End-stage renal disease (ESRD) related services monthly, for patients 12-19 years of age to include monitoring for the adequacy of nutrition, assessment of growth and development, and counseling of parents; with 2-3 face-to-face visits by a physician or other qualified health care professional per month	CPT-4	Procedure
90959	End-stage renal disease (ESRD) related services monthly, for patients 12-19 years of age to include monitoring for the adequacy of nutrition, assessment of growth and development, and counseling of parents; with 1 face-to-face visit by a physician or other qualified health care professional per month	CPT-4	Procedure
90960	End-stage renal disease (ESRD) related services monthly, for patients 20 years of age and older; with 4 or more face-to-face visits by a physician or other qualified health care professional per month	CPT-4	Procedure
90961	End-stage renal disease (ESRD) related services monthly, for patients 20 years of age and older; with 2-3 face-to-face visits by a physician or other qualified health care professional per month	CPT-4	Procedure
90962	End-stage renal disease (ESRD) related services monthly, for patients 20 years of age and older; with 1 face-to-face visit by a physician or other qualified health care professional per month	CPT-4	Procedure
90963	End-stage renal disease (ESRD) related services for home dialysis per full month, for patients younger than 2 years of age to include monitoring for the adequacy of nutrition, assessment of growth and development, and counseling of parents	CPT-4	Procedure
90964	End-stage renal disease (ESRD) related services for home dialysis per full month, for patients 2-11 years of age to include monitoring for the adequacy of nutrition, assessment of growth and development, and counseling of parents	CPT-4	Procedure
90965	End-stage renal disease (ESRD) related services for home dialysis per full month, for patients 12-19 years of age to include monitoring for the adequacy of nutrition, assessment of growth and development, and counseling of parents	CPT-4	Procedure
90966	End-stage renal disease (ESRD) related services for home dialysis per full month, for patients 20 years of age and older	CPT-4	Procedure
90967	End-stage renal disease (ESRD) related services for dialysis less than a full month of service, per day; for patients younger than 2 years of age	CPT-4	Procedure
90968	End-stage renal disease (ESRD) related services for dialysis less than a full month of service, per day; for patients 2-11 years of age	CPT-4	Procedure
90969	End-stage renal disease (ESRD) related services for dialysis less than a full month of service, per day; for patients 12-19 years of age	CPT-4	Procedure

cder\_mpl2r\_wp011 Page 187 of 259



Appendix F. List of International Classification of Diseases, Ninth Revision, Clinical Modification (ICD-9-CM), Current Procedural Terminology, Fourth Edition (CPT-4, Category I-III), and Healthcare Common Procedure Coding System (HCPCS) Diagnosis and Procedure Codes Used to Define Covariates and Subgroup Criteria in this Report

90970	End-stage renal disease (ESRD) related services for dialysis less than a full month of service, per day; for patients 20 years of age and older  Peritoneal Dialysis For End-stage Renal Disease (esrd),		Code Category Procedure
00076	Peritoneal Dialysis For End-stage Renal Disease (esrd),		
00076			
90976		CPT-4	Procedure
90977	Peritoneal Dialysis For End-stage Renal Disease (esrd),	CPT-4	Procedure
90978	Peritoneal Dialysis For End-stage Renal Disease (esrd),	CPT-4	Procedure
90979	Peritoneal Dialysis For End-stage Renal Disease (esrd),	CPT-4	Procedure
90982	Peritoneal Dialysis For End-stage Renal Disease (esrd),	CPT-4	Procedure
90983	Peritoneal Dialysis For End-stage Renal Disease (esrd),	CPT-4	Procedure
90984	Peritoneal Dialysis For End-stage Renal Disease (esrd),	CPT-4	Procedure
90985	Peritoneal Dialysis For End-stage Renal Disease (esrd),	CPT-4	Procedure
90989	Dialysis training, patient, including helper where applicable, any mode, completed course	CPT-4	Procedure
90993	Dialysis training, patient, including helper where applicable, any mode, course not completed, per training session	CPT-4	Procedure
90995	End Stage Renal Disease (esrd) Related Services, Per Full Month	CPT-4	Procedure
90996	Continuous Arteriovenous Hemofiltration (cavh) (per Day)	CPT-4	Procedure
90997	Hemoperfusion (eg, with activated charcoal or resin)	CPT-4	Procedure
90998	End Stage Renal Disease (esrd) Related Services (less Than Full Month), Per Day	CPT-4	Procedure
90999	Unlisted dialysis procedure, inpatient or outpatient	CPT-4	Procedure
93990	Duplex scan of hemodialysis access (including arterial inflow, body of access and venous outflow)	CPT-4	Procedure
99512	Home visit for hemodialysis	CPT-4	Procedure
996.56	Mechanical complications due to peritoneal dialysis catheter	ICD-9-CM	Diagnosis
996.68	Infection and inflammatory reaction due to peritoneal dialysis catheter	ICD-9-CM	Diagnosis
996.73	Other complications due to renal dialysis device, implant, and graft	ICD-9-CM	Diagnosis
A4653	Peritoneal dialysis catheter anchoring device, belt, each	HCPCS	Procedure
A4656	Needle, any size, each	HCPCS	Procedure
A4657	Syringe, with or without needle, each	HCPCS	Procedure
A4670	Automatic blood pressure monitor	HCPCS	Procedure
A4671	Disposable cycler set used with cycler dialysis machine, each	HCPCS	Procedure
A4672	Drainage extension line, sterile, for dialysis, each	HCPCS	Procedure
A4673	Extension line with easy lock connectors, used with dialysis	HCPCS	Procedure
A4674	Chemicals/antiseptics solution used to clean/sterilize dialysis equipment, per 8 oz	HCPCS	Procedure
A4680	Activated carbon filter for hemodialysis, each	HCPCS	Procedure
A4706	Bicarbonate concentrate, solution, for hemodialysis, per gallon	HCPCS	Procedure
A4707	Bicarbonate concentrate, powder, for hemodialysis, per packet	HCPCS	Procedure
A4708	Acetate concentrate solution, for hemodialysis, per gallon	HCPCS	Procedure
A4709	Acid concentrate, solution, for hemodialysis, per gallon	HCPCS	Procedure
A4712	Water, sterile, for injection, per 10 ml	HCPCS	Procedure

cder\_mpl2r\_wp011 Page 188 of 259



Code	Description	Code Type	<b>Code Category</b>
A4714	Treated water (deionized, distilled, or reverse osmosis) for peritoneal dialysis, per gallon	HCPCS	Procedure
A4719	"Y set" tubing for peritoneal dialysis	HCPCS	Procedure
A4720	Dialysate solution, any concentration of dextrose, fluid volume greater than 249 cc, but less than or equal to 999 cc, for peritoneal dialysis	HCPCS	Procedure
A4721	Dialysate solution, any concentration of dextrose, fluid volume greater than 999 cc but less than or equal to 1999 cc, for peritoneal dialysis	HCPCS	Procedure
A4722	Dialysate solution, any concentration of dextrose, fluid volume greater than 1999 cc but less than or equal to 2999 cc, for peritoneal dialysis	HCPCS	Procedure
A4723	Dialysate solution, any concentration of dextrose, fluid volume greater than 2999 cc but less than or equal to 3999 cc, for peritoneal dialysis	HCPCS	Procedure
A4724	Dialysate solution, any concentration of dextrose, fluid volume greater than 3999 cc but less than or equal to 4999 cc, for peritoneal dialysis	HCPCS	Procedure
A4725	Dialysate solution, any concentration of dextrose, fluid volume greater than 4999 cc but less than or equal to 5999 cc, for peritoneal dialysis	HCPCS	Procedure
A4726	Dialysate solution, any concentration of dextrose, fluid volume greater than 5999 cc, for peritoneal dialysis	HCPCS	Procedure
A4728	Dialysate solution, nondextrose containing, 500 ml	HCPCS	Procedure
A4730	Fistula cannulation set for hemodialysis, each	HCPCS	Procedure
A4736	Topical anesthetic, for dialysis, per g	HCPCS	Procedure
A4737	Injectable anesthetic, for dialysis, per 10 ml	HCPCS	Procedure
A4740	Shunt accessory, for hemodialysis, any type, each	HCPCS	Procedure
A4750	Blood tubing, arterial or venous, for hemodialysis, each	HCPCS	Procedure
A4755	Blood tubing, arterial and venous combined, for hemodialysis, each	HCPCS	Procedure
A4760	Dialysate solution test kit, for peritoneal dialysis, any type, each	HCPCS	Procedure
A4765	Dialysate concentrate, powder, additive for peritoneal dialysis, per packet	HCPCS	Procedure
A4766	Dialysate concentrate, solution, additive for peritoneal dialysis, per 10 ml	HCPCS	Procedure
A4770	Blood collection tube, vacuum, for dialysis, per 50	HCPCS	Procedure
A4771	Serum clotting time tube, for dialysis, per 50	HCPCS	Procedure
A4773	Occult blood test strips, for dialysis, per 50	HCPCS	Procedure
A4774	Ammonia test strips, for dialysis, per 50	HCPCS	Procedure
A4802	Protamine sulfate, for hemodialysis, per 50 mg	HCPCS	Procedure
A4860	Disposable catheter tips for peritoneal dialysis, per 10	HCPCS	Procedure

cder\_mpl2r\_wp011 Page 189 of 259



Code	Description	Code Type	Code Category
A4870	Plumbing and/or electrical work for home hemodialysis equipment	HCPCS	Procedure
A4890	Contracts, repair and maintenance, for hemodialysis equipment	HCPCS	Procedure
A4911	Drain bag/bottle, for dialysis, each	HCPCS	Procedure
A4913	Miscellaneous dialysis supplies, not otherwise specified	HCPCS	Procedure
A4918	Venous pressure clamp, for hemodialysis, each	HCPCS	Procedure
A4928	Surgical mask, per 20	HCPCS	Procedure
A4929	Tourniquet for dialysis, each	HCPCS	Procedure
C1881	Dialysis access system (implantable)	HCPCS	Procedure
E1500	Centrifuge, for dialysis	HCPCS	Procedure
E1520	Heparin infusion pump for hemodialysis	HCPCS	Procedure
E1530	Air bubble detector for hemodialysis, each, replacement	HCPCS	Procedure
E1540	Pressure alarm for hemodialysis, each, replacement	HCPCS	Procedure
E1550	Bath conductivity meter for hemodialysis, each	HCPCS	Procedure
E1560	Blood leak detector for hemodialysis, each, replacement	HCPCS	Procedure
E1570	Adjustable chair, for ESRD patients	HCPCS	Procedure
E1575	Transducer protectors/fluid barriers, for hemodialysis, any size, per 10	HCPCS	Procedure
E1580	Unipuncture control system for hemodialysis	HCPCS	Procedure
E1600	Delivery and/or installation charges for hemodialysis equipment	HCPCS	Procedure
E1610	Reverse osmosis water purification system, for hemodialysis	HCPCS	Procedure
E1615	Deionizer water purification system, for hemodialysis	HCPCS	Procedure
E1620	Blood pump for hemodialysis, replacement	HCPCS	Procedure
E1625	Water softening system, for hemodialysis	HCPCS	Procedure
E1634	Peritoneal dialysis clamps, each	HCPCS	Procedure
E1635	Compact (portable) travel hemodialyzer system	HCPCS	Procedure
E1636	Sorbent cartridges, for hemodialysis, per 10	HCPCS	Procedure
E1637	Hemostats, each	HCPCS	Procedure
E1638	Heating pad, for peritoneal dialysis, any size, each	HCPCS	Procedure
E1639	Scale, each	HCPCS	Procedure
E1699	Dialysis equipment, not otherwise specified	HCPCS	Procedure
G0257	Unscheduled or emergency dialysis treatment for an ESRD patient in a hospital outpatient department that is not certified as an ESRD facility	HCPCS	Procedure
G0308	ESRD related services during the course of treatment, for patients under 2 years of age to include monitoring for the adequacy of nutrition, assessment of growth and development, and counseling of parents; with 4 or more face-to-face physician visits per month.	HCPCS	Procedure
G0309	ESRD related services during the course of treatment, for patients under 2 years of age to include monitoring for the adequacy of nutrition, assessment of growth and development, and counseling of parents; with 2 or 3 face-to-face physician visits per month.	HCPCS	Procedure

cder\_mpl2r\_wp011 Page 190 of 259



Code	Description	Code Type	Code Category
G0310	ESRD related services during the course of treatment, for patients under 2 years of age to include monitoring for the adequacy of nutrition, assessment of growth and development, and counseling of parents; with 1 face-to-face physician visit per month	HCPCS	Procedure
G0311	ESRD related services during the course of treatment, for patients between 2 and 11 years of age to include monitoring for the adequacy of nutrition, assessment of growth and development, and counseling of parents; with 4 or more face-to-face physician visits per month	HCPCS	Procedure
G0312	ESRD related services during the course of treatment, for patients between 2 and 11 years of age to include monitoring for the adequacy of nutrition, assessment of growth and development, and counseling of parents; with 2 or 3 face-to-face physician visits per month	HCPCS	Procedure
G0313	ESRD related services during the course of treatment, for patients between 2 and 11 years of age to include monitoring for the adequacy of nutrition, assessment of growth and development, and counseling of parents; with 1 face-to-face physician visit per month	HCPCS	Procedure
G0314	ESRD related services during the course of treatment, for patients between 12 and 19 years of age to include monitoring for the adequacy of nutrition, assessment of growth and development, and counseling of parents; with 4 or more face-to-face physician visits per month	HCPCS	Procedure
G0315	End Stage Renal disease (ESRD) related services during the course of treatment, for patients between 12 and 19 years of age to include monitoring for the adequacy of nutrition, assessment of growth and development, and counseling of parents; with two or three face-to-face physician visits per month	HCPCS	Procedure
G0316	End Stage Renal disease (ESRD) related services during the course of treatment, for patients between 12 and 19 years of age to include monitoring for the adequacy of nutrition, assessment of growth and development, and counseling of parents; with one face-to-face physician visit per month	HCPCS	Procedure
G0317	End Stage Renal disease (ESRD) related services during the course of treatment, for patients 20 years of age and over; with four or more face-to-face physician visits per month	HCPCS	Procedure
G0318	ESRD related services during the course of treatment, for patients 20 years of age and over; with 2 or 3 face-to-face physician visits per month	HCPCS	Procedure
G0319	End Stage Renal disease (ESRD) related services during the course of treatment, for patients 20 years of age and over; with one face-to-face physician visit per month	HCPCS	Procedure

cder\_mpl2r\_wp011 Page 191 of 259



Code	Description	Code Type	Code Category
G0320	ESRD related services for home dialysis patients per full month; for patients under 2 years of age to include monitoring for adequacy of nutrition, assessment of growth and development, and counseling of parents	HCPCS	Procedure
G0321	ESRD related services for home dialysis patients per full month; for patients 2 to 11 years of age to include monitoring for adequacy of nutrition, assessment of growth and development, and counseling of parents	HCPCS	Procedure
G0322	End Stage Renal disease (ESRD) related services for home dialysis patients per full month; for patients 12 to 19 years of age to include monitoring for adequacy of nutrition, assessment of growth and development, and counseling of parents	HCPCS	Procedure
G0323	End Stage Renal disease (ESRD) related services for home dialysis patients per full month; for patients 20 years of age and older	HCPCS	Procedure
G0324	ESRD related services for home dialysis (less than full month), per day; for patients under 2 years of age	HCPCS	Procedure
G0325	ESRD related services for home dialysis (less than full month), per day; for patients between 2 and 11 years of age	HCPCS	Procedure
G0326	ESRD related services for home dialysis (less than full month), per day; for patients between twelve and nineteen years of age	HCPCS	Procedure
G0327	ESRD related services for home dialysis (less than full month), per day; for patients twenty years of age and over	HCPCS	Procedure
G8727	Patient receiving hemodialysis, peritoneal dialysis or kidney transplantation	HCPCS	Procedure
G9013	ESRD demo basic bundle Level I	HCPCS	Procedure
G9014	ESRD demo expanded bundle including venous access and related services	HCPCS	Procedure
J0635	Injection, calcitriol, 1 mcg amp.	HCPCS	Procedure
J0636	Injection, calcitriol, 0.1 mcg	HCPCS	Procedure
S2065	Simultaneous pancreas kidney transplantation	HCPCS	Procedure
S9335	Home therapy, hemodialysis; administrative services, professional pharmacy services, care coordination, and all necessary supplies and equipment (drugs and nursing services coded separately), per diem	HCPCS	Procedure
S9339	Home therapy; peritoneal dialysis, administrative services, professional pharmacy services, care coordination and all necessary supplies and equipment (drugs and nursing visits coded separately), per diem	HCPCS	Procedure
V42.0	Kidney replaced by transplant	ICD-9-CM	Diagnosis
V45.1	Renal dialysis status	ICD-9-CM	Diagnosis
V45.11	Renal dialysis status	ICD-9-CM	Diagnosis
V45.12	Noncompliance with renal dialysis	ICD-9-CM	Diagnosis
V56	Encounter for dialysis and dialysis catheter care	ICD-9-CM	Diagnosis

cder\_mpl2r\_wp011 Page 192 of 259



Appendix F. List of International Classification of Diseases, Ninth Revision, Clinical Modification (ICD-9-CM), Current Procedural Terminology, Fourth Edition (CPT-4, Category I-III), and Healthcare Common Procedure Coding System (HCPCS) Diagnosis and Procedure Codes Used to Define Covariates and Subgroup Criteria in this Report

Code	Description	Code Type	Code Category
V56.0	Encounter for extracorporeal dialysis	ICD-9-CM	Diagnosis
V56.1	Fitting and adjustment of extracorporeal dialysis catheter	ICD-9-CM	Diagnosis
V56.2	Fitting and adjustment of peritoneal dialysis catheter	ICD-9-CM	Diagnosis
V56.3	Encounter for adequacy testing for dialysis	ICD-9-CM	Diagnosis
V56.31	Encounter for adequacy testing for hemodialysis	ICD-9-CM	Diagnosis
V56.32	Encounter for adequacy testing for peritoneal dialysis	ICD-9-CM	Diagnosis
V56.8	Encounter other dialysis	ICD-9-CM	Diagnosis
	Fracture		
733.1	Pathologic fracture	ICD-9-CM	Diagnosis
733.10	Pathologic fracture, unspecified site	ICD-9-CM	Diagnosis
733.11	Pathologic fracture of humerus	ICD-9-CM	Diagnosis
733.12	Pathologic fracture of distal radius and ulna	ICD-9-CM	Diagnosis
733.13	Pathologic fracture of vertebrae	ICD-9-CM	Diagnosis
733.14	Pathologic fracture of neck of femur	ICD-9-CM	Diagnosis
733.15	Pathologic fracture of other specified part of femur	ICD-9-CM	Diagnosis
733.16	Pathologic fracture of tibia and fibula	ICD-9-CM	Diagnosis
733.19	Pathologic fracture of other specified site	ICD-9-CM	Diagnosis
733.93	Stress fracture of tibia or fibula	ICD-9-CM	Diagnosis
733.94	Stress fracture of the metatarsals	ICD-9-CM	Diagnosis
733.95	Stress fracture of other bone	ICD-9-CM	Diagnosis
733.96	Stress fracture of femoral neck	ICD-9-CM	Diagnosis
733.97	Stress fracture of shaft of femur	ICD-9-CM	Diagnosis
733.98	Stress fracture of pelvis	ICD-9-CM	Diagnosis
79.01	Closed reduction of fracture of humerus without internal fixation	ICD-9-CM	Procedure
79.02	Closed reduction of fracture of radius and ulna without internal fixation	ICD-9-CM	Procedure
79.03	Closed reduction of fracture of carpals and metacarpals without internal fixation	ICD-9-CM	Procedure
79.05	Closed reduction of fracture of femur without internal fixation	ICD-9-CM	Procedure
79.06	Closed reduction of fracture of tibia and fibula without internal fixation	ICD-9-CM	Procedure
79.07	Closed reduction of fracture of tarsals and metatarsals without internal fixation	ICD-9-CM	Procedure
79.11	Closed reduction of fracture of humerus with internal fixation	ICD-9-CM	Procedure
79.12	Closed reduction of fracture of radius and ulna with internal fixation	ICD-9-CM	Procedure
79.13	Closed reduction of fracture of carpals and metacarpals with internal fixation	ICD-9-CM	Procedure
79.15	Closed reduction of fracture of femur with internal fixation	ICD-9-CM	Procedure
79.16	Closed reduction of fracture of tibia and fibula with internal fixation	ICD-9-CM	Procedure
79.17	Closed reduction of fracture of tarsals and metatarsals with internal fixation	ICD-9-CM	Procedure

cder\_mpl2r\_wp011 Page 193 of 259



Code	Description	Code Type	Code Category
79.21	Open reduction of fracture of humerus without internal fixation	ICD-9-CM	Procedure
79.22	Open reduction of fracture of radius and ulna without internal fixation	ICD-9-CM	Procedure
79.23	Open reduction of fracture of carpals and metacarpals without internal fixation	ICD-9-CM	Procedure
79.25	Open reduction of fracture of femur without internal fixation	ICD-9-CM	Procedure
79.26	Open reduction of fracture of tibia and fibula without internal fixation	ICD-9-CM	Procedure
79.27	Open reduction of fracture of tarsals and metatarsals without internal fixation	ICD-9-CM	Procedure
79.31	Open reduction of fracture of humerus with internal fixation	ICD-9-CM	Procedure
79.32	Open reduction of fracture of radius and ulna with internal fixation	ICD-9-CM	Procedure
79.33	Open reduction of fracture of carpals and metacarpals with internal fixation	ICD-9-CM	Procedure
79.35	Open reduction of fracture of femur with internal fixation	ICD-9-CM	Procedure
79.36	Open reduction of fracture of tibia and fibula with internal fixation	ICD-9-CM	Procedure
79.37	Open reduction of fracture of tarsals and metatarsals with internal fixation	ICD-9-CM	Procedure
79.61	Debridement of open fracture of humerus	ICD-9-CM	Procedure
79.62	Debridement of open fracture of radius and ulna	ICD-9-CM	Procedure
79.63	Debridement of open fracture of carpals and metacarpals	ICD-9-CM	Procedure
79.65	Debridement of open fracture of femur	ICD-9-CM	Procedure
79.66	Debridement of open fracture of tibia and fibula	ICD-9-CM	Procedure
79.67	Debridement of open fracture of tarsals and metatarsals	ICD-9-CM	Procedure
805	Fracture of vertebral column without mention of spinal cord injury	ICD-9-CM	Diagnosis
805.0	Closed fracture of cervical vertebra without mention of spinal cord injury	ICD-9-CM	Diagnosis
805.00	Closed fracture of cervical vertebra, unspecified level without mention of spinal cord injury	ICD-9-CM	Diagnosis
805.01	Closed fracture of first cervical vertebra without mention of spinal cord injury	ICD-9-CM	Diagnosis
805.02	Closed fracture of second cervical vertebra without mention of spinal cord injury	ICD-9-CM	Diagnosis
805.03	Closed fracture of third cervical vertebra without mention of spinal cord injury	ICD-9-CM	Diagnosis
805.04	Closed fracture of fourth cervical vertebra without mention of spinal cord injury	ICD-9-CM	Diagnosis
805.05	Closed fracture of fifth cervical vertebra without mention of spinal cord injury	ICD-9-CM	Diagnosis
805.06	Closed fracture of sixth cervical vertebra without mention of spinal cord injury	ICD-9-CM	Diagnosis
805.07	Closed fracture of seventh cervical vertebra without mention of spinal cord injury	ICD-9-CM	Diagnosis

cder\_mpl2r\_wp011 Page 194 of 259



		Code Category
d fracture of multiple cervical vertebrae without mention of spinal injury	ICD-9-CM	Diagnosis
fracture of cervical vertebra without mention of spinal cord injury	ICD-9-CM	Diagnosis
·	ICD-9-CM	Diagnosis
·	ICD-9-CM	Diagnosis
•	ICD-9-CM	Diagnosis
·	ICD-9-CM	Diagnosis
•	ICD-9-CM	Diagnosis
	ICD-9-CM	Diagnosis
·	ICD-9-CM	Diagnosis
	ICD-9-CM	Diagnosis
d fracture of lumbar vertebra without mention of spinal cord injury	ICD-9-CM	Diagnosis
fracture of lumbar vertebra without mention of spinal cord injury	ICD-9-CM	Diagnosis
	ICD-9-CM	Diagnosis
n fracture of sacrum and coccyx without mention of spinal cord injury	ICD-9-CM	Diagnosis
·	ICD-9-CM	Diagnosis
	ICD-9-CM	Diagnosis
ure of vertebral column with spinal cord injury	ICD-9-CM	Diagnosis
	ICD-9-CM	Diagnosis
	ICD-9-CM	Diagnosis
	ICD-9-CM	Diagnosis
ed fracture of C1-C4 level with anterior cord syndrome	ICD-9-CM	Diagnosis
	in fracture of cervical vertebra without mention of spinal cord injury in fracture of cervical vertebra, unspecified level without mention of all cord injury in fracture of first cervical vertebra without mention of spinal cord by in fracture of second cervical vertebra without mention of spinal cord by in fracture of third cervical vertebra without mention of spinal cord by in fracture of third cervical vertebra without mention of spinal cord by in fracture of fourth cervical vertebra without mention of spinal cord by in fracture of fifth cervical vertebra without mention of spinal cord by in fracture of sixth cervical vertebra without mention of spinal cord by in fracture of seventh cervical vertebra without mention of spinal cord by in fracture of dorsal (thoracic) vertebra without mention of spinal cord by in fracture of dorsal (thoracic) vertebra without mention of spinal injury in fracture of dorsal (thoracic) vertebra without mention of spinal injury in fracture of lumbar vertebra without mention of spinal cord injury in fracture of lumbar vertebra without mention of spinal cord injury in fracture of unspecified part of vertebral column without mention of all cord injury in fracture of unspecified part of vertebral column without mention of all cord injury in fracture of unspecified part of vertebral column without mention of all cord injury interest of vertebral column with spinal cord injury interest of vertebral column with spinal cord injury interest of vertebral column with spinal cord injury interest of cervical vertebra	In fracture of cervical vertebra without mention of spinal cord injury ICD-9-CM of cord

cder\_mpl2r\_wp011 Page 195 of 259



Code	Description	Code Type	Code Category
806.03	Closed fracture of C1-C4 level with central cord syndrome	ICD-9-CM	Diagnosis
806.04	Closed fracture of C1-C4 level with other specified spinal cord injury	ICD-9-CM	Diagnosis
806.05	Closed fracture of C5-C7 level with unspecified spinal cord injury	ICD-9-CM	Diagnosis
806.06	Closed fracture of C5-C7 level with complete lesion of cord	ICD-9-CM	Diagnosis
806.07	Closed fracture of C5-C7 level with anterior cord syndrome	ICD-9-CM	Diagnosis
806.08	Closed fracture of C5-C7 level with central cord syndrome	ICD-9-CM	Diagnosis
806.09	Closed fracture of C5-C7 level with other specified spinal cord injury	ICD-9-CM	Diagnosis
806.1	Open fracture of cervical vertebra with spinal cord injury	ICD-9-CM	Diagnosis
806.10	Open fracture of C1-C4 level with unspecified spinal cord injury	ICD-9-CM	Diagnosis
806.11	Open fracture of C1-C4 level with complete lesion of cord	ICD-9-CM	Diagnosis
806.12	Open fracture of C1-C4 level with anterior cord syndrome	ICD-9-CM	Diagnosis
806.13	Open fracture of C1-C4 level with central cord syndrome	ICD-9-CM	Diagnosis
806.14	Open fracture of C1-C4 level with other specified spinal cord injury	ICD-9-CM	Diagnosis
806.15	Open fracture of C5-C7 level with unspecified spinal cord injury	ICD-9-CM	Diagnosis
806.16	Open fracture of C5-C7 level with complete lesion of cord	ICD-9-CM	Diagnosis
806.17	Open fracture of C5-C7 level with anterior cord syndrome	ICD-9-CM	Diagnosis
806.18	Open fracture of C5-C7 level with central cord syndrome	ICD-9-CM	Diagnosis
806.19	Open fracture of C5-C7 level with other specified spinal cord injury	ICD-9-CM	Diagnosis
806.2	Closed fracture of dorsal (thoracic) vertebra with spinal cord injury	ICD-9-CM	Diagnosis
806.20	Closed fracture of T1-T6 level with unspecified spinal cord injury	ICD-9-CM	Diagnosis
806.21	Closed fracture of T1-T6 level with complete lesion of cord	ICD-9-CM	Diagnosis
806.22	Closed fracture of T1-T6 level with anterior cord syndrome	ICD-9-CM	Diagnosis
806.23	Closed fracture of T1-T6 level with central cord syndrome	ICD-9-CM	Diagnosis
806.24	Closed fracture of T1-T6 level with other specified spinal cord injury	ICD-9-CM	Diagnosis
806.25	Closed fracture of T7-T12 level with unspecified spinal cord injury	ICD-9-CM	Diagnosis
806.26	Closed fracture of T7-T12 level with complete lesion of cord	ICD-9-CM	Diagnosis
806.27	Closed fracture of T7-T12 level with anterior cord syndrome	ICD-9-CM	Diagnosis
806.28	Closed fracture of T7-T12 level with central cord syndrome	ICD-9-CM	Diagnosis
806.29	Closed fracture of T7-T12 level with other specified spinal cord injury	ICD-9-CM	Diagnosis
806.3	Open fracture of dorsal vertebra with spinal cord injury	ICD-9-CM	Diagnosis
806.30	Open fracture of T1-T6 level with unspecified spinal cord injury	ICD-9-CM	Diagnosis
806.31	Open fracture of T1-T6 level with complete lesion of cord	ICD-9-CM	Diagnosis
806.32	Open fracture of T1-T6 level with anterior cord syndrome	ICD-9-CM	Diagnosis
806.33	Open fracture of T1-T6 level with central cord syndrome	ICD-9-CM	Diagnosis
806.34	Open fracture of T1-T6 level with other specified spinal cord injury	ICD-9-CM	Diagnosis
806.35	Open fracture of T7-T12 level with unspecified spinal cord injury	ICD-9-CM	Diagnosis
806.36	Open fracture of T7-T12 level with complete lesion of cord	ICD-9-CM	Diagnosis
806.37	Open fracture of T7-T12 level with anterior cord syndrome	ICD-9-CM	Diagnosis
806.38	Open fracture of T7-T12 level with central cord syndrome	ICD-9-CM	Diagnosis

cder\_mpl2r\_wp011 Page 196 of 259



Appendix F. List of International Classification of Diseases, Ninth Revision, Clinical Modification (ICD-9-CM), Current Procedural Terminology, Fourth Edition (CPT-4, Category I-III), and Healthcare Common Procedure Coding System (HCPCS) Diagnosis and Procedure Codes Used to Define Covariates and Subgroup Criteria in this Report

806.39	Open fracture of T7-T12 level with other specified spinal cord injury	ICD-9-CM	
		ICD-3-CIVI	Diagnosis
806.4	Closed fracture of lumbar spine with spinal cord injury	ICD-9-CM	Diagnosis
806.5	Open fracture of lumbar spine with spinal cord injury	ICD-9-CM	Diagnosis
806.6	Closed fracture of sacrum and coccyx with spinal cord injury	ICD-9-CM	Diagnosis
806.60	Closed fracture of sacrum and coccyx with unspecified spinal cord injury	ICD-9-CM	Diagnosis
806.61	Closed fracture of sacrum and coccyx with complete cauda equina lesion	ICD-9-CM	Diagnosis
806.62	Closed fracture of sacrum and coccyx with other cauda equina injury	ICD-9-CM	Diagnosis
806.69	Closed fracture of sacrum and coccyx with other spinal cord injury	ICD-9-CM	Diagnosis
806.7	Open fracture of sacrum and coccyx with spinal cord injury	ICD-9-CM	Diagnosis
806.70	Open fracture of sacrum and coccyx with unspecified spinal cord injury	ICD-9-CM	Diagnosis
806.71	Open fracture of sacrum and coccyx with complete cauda equina lesion	ICD-9-CM	Diagnosis
806.72	Open fracture of sacrum and coccyx with other cauda equina injury	ICD-9-CM	Diagnosis
806.79	Open fracture of sacrum and coccyx with other spinal cord injury	ICD-9-CM	Diagnosis
806.8	Closed fracture of unspecified vertebra with spinal cord injury	ICD-9-CM	Diagnosis
806.9	Open fracture of unspecified vertebra with spinal cord injury	ICD-9-CM	Diagnosis
807	Fracture of rib(s), sternum, larynx, and trachea	ICD-9-CM	Diagnosis
807.0	Closed fracture of rib(s)	ICD-9-CM	Diagnosis
807.00	Closed fracture of rib(s), unspecified	ICD-9-CM	Diagnosis
807.01	Closed fracture of one rib	ICD-9-CM	Diagnosis
807.02	Closed fracture of two ribs	ICD-9-CM	Diagnosis
807.03	Closed fracture of three ribs	ICD-9-CM	Diagnosis
807.04	Closed fracture of four ribs	ICD-9-CM	Diagnosis
807.05	Closed fracture of five ribs	ICD-9-CM	Diagnosis
807.06	Closed fracture of six ribs	ICD-9-CM	Diagnosis
807.07	Closed fracture of seven ribs	ICD-9-CM	Diagnosis
807.08	Closed fracture of eight or more ribs	ICD-9-CM	Diagnosis
807.09	Closed fracture of multiple ribs, unspecified	ICD-9-CM	Diagnosis
807.1	Open fracture of rib(s)	ICD-9-CM	Diagnosis
807.10	Open fracture of rib(s), unspecified	ICD-9-CM	Diagnosis
807.11	Open fracture of one rib	ICD-9-CM	Diagnosis
807.12	Open fracture of two ribs	ICD-9-CM	Diagnosis
807.13	Open fracture of three ribs	ICD-9-CM	Diagnosis
807.14	Open fracture of four ribs	ICD-9-CM	Diagnosis
807.15	Open fracture of five ribs	ICD-9-CM	Diagnosis
807.16	Open fracture of six ribs	ICD-9-CM	Diagnosis
807.17	Open fracture of seven ribs	ICD-9-CM	Diagnosis
807.18	Open fracture of eight or more ribs	ICD-9-CM	Diagnosis

cder\_mpl2r\_wp011 Page 197 of 259



Appendix F. List of International Classification of Diseases, Ninth Revision, Clinical Modification (ICD-9-CM), Current Procedural Terminology, Fourth Edition (CPT-4, Category I-III), and Healthcare Common Procedure Coding System (HCPCS) Diagnosis and Procedure Codes Used to Define Covariates and Subgroup Criteria in this Report

Code	Description	Code Type	Code Category
807.19	Open fracture of multiple ribs, unspecified	ICD-9-CM	Diagnosis
807.2	Closed fracture of sternum	ICD-9-CM	Diagnosis
807.3	Open fracture of sternum	ICD-9-CM	Diagnosis
807.4	Flail chest	ICD-9-CM	Diagnosis
808	Fracture of pelvis	ICD-9-CM	Diagnosis
808.0	Closed fracture of acetabulum	ICD-9-CM	Diagnosis
808.1	Open fracture of acetabulum	ICD-9-CM	Diagnosis
808.2	Closed fracture of pubis	ICD-9-CM	Diagnosis
808.3	Open fracture of pubis	ICD-9-CM	Diagnosis
808.4	Closed fracture of other specified part of pelvis	ICD-9-CM	Diagnosis
808.41	Closed fracture of ilium	ICD-9-CM	Diagnosis
808.42	Closed fracture of ischium	ICD-9-CM	Diagnosis
808.43	Multiple closed pelvic fractures with disruption of pelvic circle	ICD-9-CM	Diagnosis
808.44	Multiple closed pelvic fractures without disruption of pelvic circle	ICD-9-CM	Diagnosis
808.49	Closed fracture of other specified part of pelvis	ICD-9-CM	Diagnosis
808.5	Open fracture of other specified part of pelvis	ICD-9-CM	Diagnosis
808.51	Open fracture of ilium	ICD-9-CM	Diagnosis
808.52	Open fracture of ischium	ICD-9-CM	Diagnosis
808.53	Multiple open pelvic fractures with disruption of pelvic circle	ICD-9-CM	Diagnosis
808.54	Multiple open pelvic fractures without disruption of pelvic circle	ICD-9-CM	Diagnosis
808.59	Open fracture of other specified part of pelvis	ICD-9-CM	Diagnosis
8.808	Unspecified closed fracture of pelvis	ICD-9-CM	Diagnosis
808.9	Unspecified open fracture of pelvis	ICD-9-CM	Diagnosis
809	III-defined fractures of bones of trunk	ICD-9-CM	Diagnosis
809.0	Fracture of bones of trunk, closed	ICD-9-CM	Diagnosis
809.1	Fracture of bones of trunk, open	ICD-9-CM	Diagnosis
81.65	Percutaneous vertebroplasty	ICD-9-CM	Diagnosis
81.66	Percutaneous vertebral augmentation	ICD-9-CM	Diagnosis
810	Fracture of clavicle	ICD-9-CM	Diagnosis
810.0	Closed fracture of clavicle	ICD-9-CM	Diagnosis
810.00	Unspecified part of closed fracture of clavicle	ICD-9-CM	Diagnosis
810.01	Closed fracture of sternal end of clavicle	ICD-9-CM	Diagnosis
810.02	Closed fracture of shaft of clavicle	ICD-9-CM	Diagnosis
810.03	Closed fracture of acromial end of clavicle	ICD-9-CM	Diagnosis
810.1	Open fracture of clavicle	ICD-9-CM	Diagnosis
810.10	Unspecified part of open fracture of clavicle	ICD-9-CM	Diagnosis
810.11	Open fracture of sternal end of clavicle	ICD-9-CM	Diagnosis
810.12	Open fracture of shaft of clavicle	ICD-9-CM	Diagnosis
810.13	Open fracture of acromial end of clavicle	ICD-9-CM	Diagnosis
811	Fracture of scapula	ICD-9-CM	Diagnosis
811.0	Closed fracture of scapula	ICD-9-CM	Diagnosis
811.00	Closed fracture of unspecified part of scapula	ICD-9-CM	Diagnosis
811.01	Closed fracture of acromial process of scapula	ICD-9-CM	Diagnosis

cder\_mpl2r\_wp011 Page 198 of 259



Appendix F. List of International Classification of Diseases, Ninth Revision, Clinical Modification (ICD-9-CM), Current Procedural Terminology, Fourth Edition (CPT-4, Category I-III), and Healthcare Common Procedure Coding System (HCPCS) Diagnosis and Procedure Codes Used to Define Covariates and Subgroup Criteria in this Report

811.02         Closed fracture of coracoid process of scapula         ICD-9-CM         Diagnosis           811.03         Closed fracture of glenoid cavity and neck of scapula         ICD-9-CM         Diagnosis           811.09         Closed fracture of other part of scapula         ICD-9-CM         Diagnosis           811.10         Open fracture of unspecified part of scapula         ICD-9-CM         Diagnosis           811.10         Open fracture of unspecified part of scapula         ICD-9-CM         Diagnosis           811.11         Open fracture of acronial process of scapula         ICD-9-CM         Diagnosis           811.12         Open fracture of coracoid process         ICD-9-CM         Diagnosis           811.13         Open fracture of glenoid cavity and neck of scapula         ICD-9-CM         Diagnosis           811.13         Open fracture of per of other part of scapula         ICD-9-CM         Diagnosis           812.10         Closed fracture of unspecified part of humerus         ICD-9-CM         Dia	Code	Description	Code Type	Code Category
811.09       Closed fracture of other part of scapula       ICD-9-CM       Diagnosis         811.1       Open fracture of unspecified part of scapula       ICD-9-CM       Diagnosis         811.11       Open fracture of unspecified part of scapula       ICD-9-CM       Diagnosis         811.12       Open fracture of coracoid process       ICD-9-CM       Diagnosis         811.13       Open fracture of other part of scapula       ICD-9-CM       Diagnosis         811.19       Open fracture of other part of scapula       ICD-9-CM       Diagnosis         812.0       Closed fracture of unspecified part of upper end of humerus       ICD-9-CM       Diagnosis         812.0       Closed fracture of unspecified part of upper end of humerus       ICD-9-CM       Diagnosis         812.01       Closed fracture of surgical neck of humerus       ICD-9-CM       Diagnosis         812.02       Closed fracture of surgical neck of humerus       ICD-9-CM       Diagnosis         812.03       Closed fracture of greater tuberosity of humerus       ICD-9-CM       Diagnosis         812.01       Closed fracture of upper end of humerus       ICD-9-CM       Diagnosis         812.02       Closed fracture of upper end of humerus       ICD-9-CM       Diagnosis         812.03       Open fracture of surgical neck of humerus	811.02	Closed fracture of coracoid process of scapula	ICD-9-CM	Diagnosis
811.1       Open fracture of scapula       ICD-9-CM       Diagnosis         811.10       Open fracture of unspecified part of scapula       ICD-9-CM       Diagnosis         811.11       Open fracture of acromial process of scapula       ICD-9-CM       Diagnosis         811.12       Open fracture of coracoid process       ICD-9-CM       Diagnosis         811.13       Open fracture of glenoid cavity and neck of scapula       ICD-9-CM       Diagnosis         811.19       Open fracture of ther part of scapula       ICD-9-CM       Diagnosis         812.0       Closed fracture of upper end of humerus       ICD-9-CM       Diagnosis         812.0       Closed fracture of upper end of und of upper end of humerus       ICD-9-CM       Diagnosis         812.01       Closed fracture of surgical neck of humerus       ICD-9-CM       Diagnosis         812.02       Closed fracture of surgical neck of humerus       ICD-9-CM       Diagnosis         812.03       Closed fracture of greater tuberosity of humerus       ICD-9-CM       Diagnosis         812.03       Closed fracture of upper end of humerus       ICD-9-CM       Diagnosis         812.10       Open fracture of upper end of humerus       ICD-9-CM       Diagnosis         812.11       Open fracture of surgical neck of humerus       ICD-9-CM	811.03	Closed fracture of glenoid cavity and neck of scapula	ICD-9-CM	Diagnosis
811.10       Open fracture of unspecified part of scapula       ICD-9-CM       Diagnosis         811.11       Open fracture of acromial process of scapula       ICD-9-CM       Diagnosis         811.12       Open fracture of coracoid process       ICD-9-CM       Diagnosis         811.13       Open fracture of glenoid cavity and neck of scapula       ICD-9-CM       Diagnosis         811.19       Open fracture of other part of scapula       ICD-9-CM       Diagnosis         812.0       Closed fracture of unspecified part of upper end of humerus       ICD-9-CM       Diagnosis         812.00       Closed fracture of unspecified part of upper end of humerus       ICD-9-CM       Diagnosis         812.01       Closed fracture of surgical neck of humerus       ICD-9-CM       Diagnosis         812.02       Closed fracture of anatomical neck of humerus       ICD-9-CM       Diagnosis         812.03       Closed fracture of upper end of humerus       ICD-9-CM       Diagnosis         812.01       Open fracture of upper end of humerus       ICD-9-CM       Diagnosis         812.10       Open fracture of upper end of humerus       ICD-9-CM       Diagnosis         812.11       Open fracture of surgical neck of humerus       ICD-9-CM       Diagnosis         812.12       Open fracture of surgical neck of humerus	811.09	Closed fracture of other part of scapula	ICD-9-CM	Diagnosis
811.11       Open fracture of acromial process of scapula       ICD-9-CM       Diagnosis         811.12       Open fracture of coracoid process       ICD-9-CM       Diagnosis         811.13       Open fracture of glenoid cavity and neck of scapula       ICD-9-CM       Diagnosis         811.19       Open fracture of other part of scapula       ICD-9-CM       Diagnosis         812.0       Closed fracture of upper end of humerus       ICD-9-CM       Diagnosis         812.00       Closed fracture of upper end of puper end of humerus       ICD-9-CM       Diagnosis         812.01       Closed fracture of surgical neck of humerus       ICD-9-CM       Diagnosis         812.02       Closed fracture of anatomical neck of humerus       ICD-9-CM       Diagnosis         812.03       Closed fracture of greater tuberosity of humerus       ICD-9-CM       Diagnosis         812.09       Other closed fractures of upper end of humerus       ICD-9-CM       Diagnosis         812.10       Open fracture of upper end of humerus       ICD-9-CM       Diagnosis         812.11       Open fracture of surgical neck of humerus       ICD-9-CM       Diagnosis         812.12       Open fracture of upper end of humerus       ICD-9-CM       Diagnosis         812.13       Open fracture of surgical neck of humerus       ICD-9	811.1	Open fracture of scapula	ICD-9-CM	Diagnosis
811.12       Open fracture of coracoid process       ICD-9-CM       Diagnosis         811.13       Open fracture of glenoid cavity and neck of scapula       ICD-9-CM       Diagnosis         811.19       Open fracture of other part of scapula       ICD-9-CM       Diagnosis         812.0       Closed fracture of upper end of humerus       ICD-9-CM       Diagnosis         812.0       Closed fracture of unspecified part of upper end of humerus       ICD-9-CM       Diagnosis         812.01       Closed fracture of surgical neck of humerus       ICD-9-CM       Diagnosis         812.02       Closed fracture of anatomical neck of humerus       ICD-9-CM       Diagnosis         812.03       Closed fracture of greater tuberosity of humerus       ICD-9-CM       Diagnosis         812.09       Other closed fractures of upper end of humerus       ICD-9-CM       Diagnosis         812.10       Open fracture of upper end of humerus       ICD-9-CM       Diagnosis         812.11       Open fracture of surgical neck of humerus       ICD-9-CM       Diagnosis         812.12       Open fracture of surgical neck of humerus       ICD-9-CM       Diagnosis         812.11       Open fracture of surgical neck of humerus       ICD-9-CM       Diagnosis         812.12       Open fracture of surgical neck of humerus <t< td=""><td>811.10</td><td>Open fracture of unspecified part of scapula</td><td>ICD-9-CM</td><td>Diagnosis</td></t<>	811.10	Open fracture of unspecified part of scapula	ICD-9-CM	Diagnosis
811.13       Open fracture of glenoid cavity and neck of scapula       ICD-9-CM       Diagnosis         811.19       Open fracture of other part of scapula       ICD-9-CM       Diagnosis         812       Fracture of humerus       ICD-9-CM       Diagnosis         812.00       Closed fracture of upper end of humerus       ICD-9-CM       Diagnosis         812.01       Closed fracture of surgical neck of humerus       ICD-9-CM       Diagnosis         812.02       Closed fracture of anatomical neck of humerus       ICD-9-CM       Diagnosis         812.03       Closed fracture of greater tuberosity of humerus       ICD-9-CM       Diagnosis         812.09       Other closed fractures of upper end of humerus       ICD-9-CM       Diagnosis         812.10       Open fracture of unspecified part of upper end of humerus       ICD-9-CM       Diagnosis         812.11       Open fracture of unspecified part of upper end of humerus       ICD-9-CM       Diagnosis         812.11       Open fracture of unspecified part of humerus       ICD-9-CM       Diagnosis         812.12       Open fracture of unspecified part of humerus       ICD-9-CM       Diagnosis         812.13       Open fracture of unspecified part of humerus       ICD-9-CM       Diagnosis         812.20       Closed fracture of shaft or unspecified par	811.11	Open fracture of acromial process of scapula	ICD-9-CM	Diagnosis
811.19Open fracture of other part of scapulaICD-9-CMDiagnosis812Fracture of humerusICD-9-CMDiagnosis812.0Closed fracture of upper end of humerusICD-9-CMDiagnosis812.00Closed fracture of upper end of puper end of humerusICD-9-CMDiagnosis812.01Closed fracture of surgical neck of humerusICD-9-CMDiagnosis812.02Closed fracture of greater tuberosity of humerusICD-9-CMDiagnosis812.03Closed fractures of upper end of humerusICD-9-CMDiagnosis812.09Other closed fractures of upper end of humerusICD-9-CMDiagnosis812.10Open fracture of uspecified part of upper end of humerusICD-9-CMDiagnosis812.11Open fracture of surgical neck of humerusICD-9-CMDiagnosis812.12Open fracture of surgical neck of humerusICD-9-CMDiagnosis812.13Open fracture of anatomical neck of humerusICD-9-CMDiagnosis812.14Open fracture of upper end of humerusICD-9-CMDiagnosis812.15Open fracture of upper end of humerusICD-9-CMDiagnosis812.16Other open fracture of upper end of humerusICD-9-CMDiagnosis812.19Other open fracture of upper end of humerusICD-9-CMDiagnosis812.20Closed fracture of uspecified part of humerusICD-9-CMDiagnosis812.21Closed fracture of shaft or unspecified part of humerusICD-9-CMDiagnosis812.30Open fracture of shaft or uns	811.12	Open fracture of coracoid process	ICD-9-CM	Diagnosis
812Fracture of humerusICD-9-CMDiagnosis812.0Closed fracture of upper end of humerusICD-9-CMDiagnosis812.00Closed fracture of unspecified part of upper end of humerusICD-9-CMDiagnosis812.01Closed fracture of surgical neck of humerusICD-9-CMDiagnosis812.02Closed fracture of anatomical neck of humerusICD-9-CMDiagnosis812.03Closed fracture of greater tuberosity of humerusICD-9-CMDiagnosis812.09Other closed fractures of upper end of humerusICD-9-CMDiagnosis812.1Open fracture of unspecified part of upper end of humerusICD-9-CMDiagnosis812.10Open fracture of surgical neck of humerusICD-9-CMDiagnosis812.11Open fracture of surgical neck of humerusICD-9-CMDiagnosis812.12Open fracture of anatomical neck of humerusICD-9-CMDiagnosis812.13Open fracture of anatomical neck of humerusICD-9-CMDiagnosis812.14Open fracture of unspecified part of humerusICD-9-CMDiagnosis812.15Open fracture of shaft or unspecified part of humerusICD-9-CMDiagnosis812.20Closed fracture of unspecified part of humerusICD-9-CMDiagnosis812.21Closed fracture of shaft or unspecified part of humerusICD-9-CMDiagnosis812.33Open fracture of shaft or unspecified part of humerusICD-9-CMDiagnosis812.31Open fracture of shaft of humerusICD-9-CMDiagnosis812	811.13	Open fracture of glenoid cavity and neck of scapula	ICD-9-CM	Diagnosis
812.0Closed fracture of upper end of humerusICD-9-CMDiagnosis812.00Closed fracture of unspecified part of upper end of humerusICD-9-CMDiagnosis812.01Closed fracture of surgical neck of humerusICD-9-CMDiagnosis812.02Closed fracture of anatomical neck of humerusICD-9-CMDiagnosis812.03Closed fracture of greater tuberosity of humerusICD-9-CMDiagnosis812.09Other closed fractures of upper end of humerusICD-9-CMDiagnosis812.1Open fracture of unspecified part of upper end of humerusICD-9-CMDiagnosis812.10Open fracture of unspecified part of upper end of humerusICD-9-CMDiagnosis812.11Open fracture of surgical neck of humerusICD-9-CMDiagnosis812.12Open fracture of anatomical neck of humerusICD-9-CMDiagnosis812.13Open fracture of greater tuberosity of humerusICD-9-CMDiagnosis812.19Other open fracture of unspecified part of humerusICD-9-CMDiagnosis812.20Closed fracture of shaft or unspecified part of humerusICD-9-CMDiagnosis812.21Closed fracture of shaft or unspecified part of humerusICD-9-CMDiagnosis812.23Open fracture of shaft or humerusICD-9-CMDiagnosis812.31Open fracture of shaft of humerusICD-9-CMDiagnosis812.32Open fracture of lower end of humerusICD-9-CMDiagnosis812.44Closed fracture of supracondylar humerusICD-9-CMDiagnosi	811.19	Open fracture of other part of scapula	ICD-9-CM	Diagnosis
812.00Closed fracture of unspecified part of upper end of humerusICD-9-CMDiagnosis812.01Closed fracture of surgical neck of humerusICD-9-CMDiagnosis812.02Closed fracture of anatomical neck of humerusICD-9-CMDiagnosis812.03Closed fracture of greater tuberosity of humerusICD-9-CMDiagnosis812.09Other closed fractures of upper end of humerusICD-9-CMDiagnosis812.1Open fracture of upper end of humerusICD-9-CMDiagnosis812.10Open fracture of unspecified part of upper end of humerusICD-9-CMDiagnosis812.11Open fracture of surgical neck of humerusICD-9-CMDiagnosis812.12Open fracture of surgical neck of humerusICD-9-CMDiagnosis812.13Open fracture of anatomical neck of humerusICD-9-CMDiagnosis812.14Open fracture of surgical neck of humerusICD-9-CMDiagnosis812.19Other open fracture of unspecified part of humerusICD-9-CMDiagnosis812.21Closed fracture of shaft or unspecified part of humerusICD-9-CMDiagnosis812.22Closed fracture of shaft of humerusICD-9-CMDiagnosis812.23Open fracture of shaft or unspecified part of humerusICD-9-CMDiagnosis812.31Open fracture of shaft of humerusICD-9-CMDiagnosis812.32Open fracture of lower end of humerusICD-9-CMDiagnosis812.44Closed fracture of supracondylar humerusICD-9-CMDiagnosis812	812	Fracture of humerus	ICD-9-CM	Diagnosis
812.01Closed fracture of surgical neck of humerusICD-9-CMDiagnosis812.02Closed fracture of anatomical neck of humerusICD-9-CMDiagnosis812.03Closed fracture of greater tuberosity of humerusICD-9-CMDiagnosis812.09Other closed fractures of upper end of humerusICD-9-CMDiagnosis812.1Open fracture of upper end of humerusICD-9-CMDiagnosis812.10Open fracture of uspecified part of upper end of humerusICD-9-CMDiagnosis812.11Open fracture of surgical neck of humerusICD-9-CMDiagnosis812.12Open fracture of anatomical neck of humerusICD-9-CMDiagnosis812.13Open fracture of greater tuberosity of humerusICD-9-CMDiagnosis812.19Other open fracture of upper end of humerusICD-9-CMDiagnosis812.20Closed fracture of shaft or unspecified part of humerusICD-9-CMDiagnosis812.21Closed fracture of unspecified part of humerusICD-9-CMDiagnosis812.21Closed fracture of shaft of humerusICD-9-CMDiagnosis812.31Open fracture of unspecified part of humerusICD-9-CMDiagnosis812.32Open fracture of unspecified part of humerusICD-9-CMDiagnosis812.33Open fracture of unspecified part of humerusICD-9-CMDiagnosis812.40Closed fracture of lower end of humerusICD-9-CMDiagnosis812.41Closed fracture of unspecified part of lower end of humerusICD-9-CMDiagnosis<	812.0	Closed fracture of upper end of humerus	ICD-9-CM	Diagnosis
812.02Closed fracture of anatomical neck of humerusICD-9-CMDiagnosis812.03Closed fracture of greater tuberosity of humerusICD-9-CMDiagnosis812.09Other closed fractures of upper end of humerusICD-9-CMDiagnosis812.1Open fracture of upper end of humerusICD-9-CMDiagnosis812.10Open fracture of unspecified part of upper end of humerusICD-9-CMDiagnosis812.11Open fracture of surgical neck of humerusICD-9-CMDiagnosis812.12Open fracture of anatomical neck of humerusICD-9-CMDiagnosis812.13Open fracture of greater tuberosity of humerusICD-9-CMDiagnosis812.19Other open fracture of upper end of humerusICD-9-CMDiagnosis812.20Closed fracture of shaft or unspecified part of humerusICD-9-CMDiagnosis812.21Closed fracture of shaft of humerusICD-9-CMDiagnosis812.22Closed fracture of shaft of humerusICD-9-CMDiagnosis812.31Open fracture of unspecified part of humerusICD-9-CMDiagnosis812.32Open fracture of unspecified part of humerusICD-9-CMDiagnosis812.33Open fracture of shaft of humerusICD-9-CMDiagnosis812.34Closed fracture of unspecified part of lower end of humerusICD-9-CMDiagnosis812.41Closed fracture of unspecified part of lower end of humerusICD-9-CMDiagnosis812.42Closed fracture of supracondylar humerusICD-9-CMDiagnosis<	812.00	Closed fracture of unspecified part of upper end of humerus	ICD-9-CM	Diagnosis
812.03Closed fracture of greater tuberosity of humerusICD-9-CMDiagnosis812.09Other closed fractures of upper end of humerusICD-9-CMDiagnosis812.1Open fracture of upper end of humerusICD-9-CMDiagnosis812.10Open fracture of unspecified part of upper end of humerusICD-9-CMDiagnosis812.11Open fracture of surgical neck of humerusICD-9-CMDiagnosis812.12Open fracture of anatomical neck of humerusICD-9-CMDiagnosis812.13Open fracture of greater tuberosity of humerusICD-9-CMDiagnosis812.19Other open fracture of upper end of humerusICD-9-CMDiagnosis812.20Closed fracture of shaft or unspecified part of humerusICD-9-CMDiagnosis812.21Closed fracture of unspecified part of humerusICD-9-CMDiagnosis812.22Closed fracture of shaft of humerusICD-9-CMDiagnosis812.23Open fracture of shaft or unspecified part of humerusICD-9-CMDiagnosis812.30Open fracture of unspecified part of humerusICD-9-CMDiagnosis812.31Open fracture of shaft of humerusICD-9-CMDiagnosis812.42Closed fracture of lower end of humerusICD-9-CMDiagnosis812.43Closed fracture of unspecified part of lower end of humerusICD-9-CMDiagnosis812.44Closed fracture of medial condyle of humerusICD-9-CMDiagnosis812.49Other closed fracture of lower end of humerusICD-9-CMDiagnosis<	812.01	Closed fracture of surgical neck of humerus	ICD-9-CM	Diagnosis
812.09Other closed fractures of upper end of humerusICD-9-CMDiagnosis812.1Open fracture of upper end of humerusICD-9-CMDiagnosis812.10Open fracture of unspecified part of upper end of humerusICD-9-CMDiagnosis812.11Open fracture of surgical neck of humerusICD-9-CMDiagnosis812.12Open fracture of anatomical neck of humerusICD-9-CMDiagnosis812.13Open fracture of greater tuberosity of humerusICD-9-CMDiagnosis812.19Other open fracture of upper end of humerusICD-9-CMDiagnosis812.20Closed fracture of shaft or unspecified part of humerusICD-9-CMDiagnosis812.21Closed fracture of shaft of humerusICD-9-CMDiagnosis812.23Open fracture of shaft or unspecified part of humerusICD-9-CMDiagnosis812.30Open fracture of unspecified part of humerusICD-9-CMDiagnosis812.31Open fracture of shaft of humerusICD-9-CMDiagnosis812.44Closed fracture of lower end of humerusICD-9-CMDiagnosis812.40Closed fracture of unspecified part of lower end of humerusICD-9-CMDiagnosis812.41Closed fracture of supracondylar humerusICD-9-CMDiagnosis812.42Closed fracture of lateral condyle of humerusICD-9-CMDiagnosis812.43Closed fracture of of unspecified ondyle of humerusICD-9-CMDiagnosis812.44Closed fracture of lower end of humerusICD-9-CMDiagnosis8	812.02	Closed fracture of anatomical neck of humerus	ICD-9-CM	Diagnosis
812.1Open fracture of upper end of humerusICD-9-CMDiagnosis812.10Open fracture of unspecified part of upper end of humerusICD-9-CMDiagnosis812.11Open fracture of surgical neck of humerusICD-9-CMDiagnosis812.12Open fracture of anatomical neck of humerusICD-9-CMDiagnosis812.13Open fracture of greater tuberosity of humerusICD-9-CMDiagnosis812.19Other open fracture of upper end of humerusICD-9-CMDiagnosis812.2Closed fracture of shaft or unspecified part of humerusICD-9-CMDiagnosis812.20Closed fracture of shaft of humerusICD-9-CMDiagnosis812.21Closed fracture of shaft or humerusICD-9-CMDiagnosis812.31Open fracture of shaft or unspecified part of humerusICD-9-CMDiagnosis812.31Open fracture of unspecified part of humerusICD-9-CMDiagnosis812.44Closed fracture of lower end of humerusICD-9-CMDiagnosis812.40Closed fracture of unspecified part of lower end of humerusICD-9-CMDiagnosis812.41Closed fracture of supracondylar humerusICD-9-CMDiagnosis812.42Closed fracture of medial condyle of humerusICD-9-CMDiagnosis812.43Closed fracture of medial condyle of humerusICD-9-CMDiagnosis812.44Closed fracture of medial condyle of humerusICD-9-CMDiagnosis812.50Open fracture of lower end of humerusICD-9-CMDiagnosis812.51<	812.03	Closed fracture of greater tuberosity of humerus	ICD-9-CM	Diagnosis
812.10Open fracture of unspecified part of upper end of humerusICD-9-CMDiagnosis812.11Open fracture of surgical neck of humerusICD-9-CMDiagnosis812.12Open fracture of anatomical neck of humerusICD-9-CMDiagnosis812.13Open fracture of greater tuberosity of humerusICD-9-CMDiagnosis812.19Other open fracture of upper end of humerusICD-9-CMDiagnosis812.2Closed fracture of shaft or unspecified part of humerusICD-9-CMDiagnosis812.20Closed fracture of unspecified part of humerusICD-9-CMDiagnosis812.21Closed fracture of shaft or unspecified part of humerusICD-9-CMDiagnosis812.3Open fracture of shaft or unspecified part of humerusICD-9-CMDiagnosis812.31Open fracture of unspecified part of humerusICD-9-CMDiagnosis812.42Closed fracture of shaft of humerusICD-9-CMDiagnosis812.44Closed fracture of lower end of humerusICD-9-CMDiagnosis812.40Closed fracture of unspecified part of lower end of humerusICD-9-CMDiagnosis812.41Closed fracture of lateral condyle of humerusICD-9-CMDiagnosis812.42Closed fracture of lateral condyle of humerusICD-9-CMDiagnosis812.43Closed fracture of unspecified condyle(s) of humerusICD-9-CMDiagnosis812.49Other closed fracture of lower end of humerusICD-9-CMDiagnosis812.50Open fracture of lower end of humerusICD-9-CM <td>812.09</td> <td>Other closed fractures of upper end of humerus</td> <td>ICD-9-CM</td> <td>Diagnosis</td>	812.09	Other closed fractures of upper end of humerus	ICD-9-CM	Diagnosis
812.11Open fracture of surgical neck of humerusICD-9-CMDiagnosis812.12Open fracture of anatomical neck of humerusICD-9-CMDiagnosis812.13Open fracture of greater tuberosity of humerusICD-9-CMDiagnosis812.19Other open fracture of upper end of humerusICD-9-CMDiagnosis812.2Closed fracture of shaft or unspecified part of humerusICD-9-CMDiagnosis812.20Closed fracture of unspecified part of humerusICD-9-CMDiagnosis812.21Closed fracture of shaft or unspecified part of humerusICD-9-CMDiagnosis812.3Open fracture of shaft or unspecified part of humerusICD-9-CMDiagnosis812.30Open fracture of unspecified part of humerusICD-9-CMDiagnosis812.31Open fracture of shaft of humerusICD-9-CMDiagnosis812.42Closed fracture of lower end of humerusICD-9-CMDiagnosis812.43Closed fracture of unspecified part of lower end of humerusICD-9-CMDiagnosis812.44Closed fracture of lateral condyle of humerusICD-9-CMDiagnosis812.43Closed fracture of medial condyle of humerusICD-9-CMDiagnosis812.44Closed fracture of medial condyle of humerusICD-9-CMDiagnosis812.49Other closed fracture of lower end of humerusICD-9-CMDiagnosis812.50Open fracture of lower end of humerusICD-9-CMDiagnosis812.51Open fracture of lateral condyle of humerusICD-9-CMDiagnosis<	812.1	Open fracture of upper end of humerus	ICD-9-CM	Diagnosis
812.12Open fracture of anatomical neck of humerusICD-9-CMDiagnosis812.13Open fracture of greater tuberosity of humerusICD-9-CMDiagnosis812.19Other open fracture of upper end of humerusICD-9-CMDiagnosis812.2Closed fracture of shaft or unspecified part of humerusICD-9-CMDiagnosis812.20Closed fracture of unspecified part of humerusICD-9-CMDiagnosis812.21Closed fracture of shaft of humerusICD-9-CMDiagnosis812.3Open fracture of shaft or unspecified part of humerusICD-9-CMDiagnosis812.30Open fracture of unspecified part of humerusICD-9-CMDiagnosis812.31Open fracture of shaft of humerusICD-9-CMDiagnosis812.4Closed fracture of lower end of humerusICD-9-CMDiagnosis812.40Closed fracture of unspecified part of lower end of humerusICD-9-CMDiagnosis812.41Closed fracture of supracondylar humerusICD-9-CMDiagnosis812.42Closed fracture of lateral condyle of humerusICD-9-CMDiagnosis812.43Closed fracture of medial condyle of humerusICD-9-CMDiagnosis812.49Other closed fracture of lower end of humerusICD-9-CMDiagnosis812.50Open fracture of one end of humerusICD-9-CMDiagnosis812.50Open fracture of supracondylar humerusICD-9-CMDiagnosis812.51Open fracture of lateral condyle of humerusICD-9-CMDiagnosis812.52Open fra	812.10	Open fracture of unspecified part of upper end of humerus	ICD-9-CM	Diagnosis
812.13Open fracture of greater tuberosity of humerusICD-9-CMDiagnosis812.19Other open fracture of upper end of humerusICD-9-CMDiagnosis812.2Closed fracture of shaft or unspecified part of humerusICD-9-CMDiagnosis812.20Closed fracture of unspecified part of humerusICD-9-CMDiagnosis812.21Closed fracture of shaft of humerusICD-9-CMDiagnosis812.3Open fracture of shaft or unspecified part of humerusICD-9-CMDiagnosis812.30Open fracture of unspecified part of humerusICD-9-CMDiagnosis812.41Closed fracture of lower end of humerusICD-9-CMDiagnosis812.42Closed fracture of unspecified part of lower end of humerusICD-9-CMDiagnosis812.41Closed fracture of supracondylar humerusICD-9-CMDiagnosis812.42Closed fracture of lateral condyle of humerusICD-9-CMDiagnosis812.43Closed fracture of medial condyle of humerusICD-9-CMDiagnosis812.44Closed fracture of unspecified condyle(s) of humerusICD-9-CMDiagnosis812.49Other closed fracture of lower end of humerusICD-9-CMDiagnosis812.5Open fracture of unspecified part of lower end of humerusICD-9-CMDiagnosis812.50Open fracture of supracondylar humerusICD-9-CMDiagnosis812.51Open fracture of lateral condyle of humerusICD-9-CMDiagnosis	812.11	Open fracture of surgical neck of humerus	ICD-9-CM	Diagnosis
812.19Other open fracture of upper end of humerusICD-9-CMDiagnosis812.2Closed fracture of shaft or unspecified part of humerusICD-9-CMDiagnosis812.20Closed fracture of unspecified part of humerusICD-9-CMDiagnosis812.21Closed fracture of shaft of humerusICD-9-CMDiagnosis812.33Open fracture of shaft or unspecified part of humerusICD-9-CMDiagnosis812.30Open fracture of unspecified part of humerusICD-9-CMDiagnosis812.31Open fracture of shaft of humerusICD-9-CMDiagnosis812.4Closed fracture of lower end of humerusICD-9-CMDiagnosis812.40Closed fracture of unspecified part of lower end of humerusICD-9-CMDiagnosis812.41Closed fracture of supracondylar humerusICD-9-CMDiagnosis812.42Closed fracture of lateral condyle of humerusICD-9-CMDiagnosis812.43Closed fracture of unspecified condyle(s) of humerusICD-9-CMDiagnosis812.44Closed fracture of unspecified condyle(s) of humerusICD-9-CMDiagnosis812.49Other closed fracture of lower end of humerusICD-9-CMDiagnosis812.50Open fracture of unspecified part of lower end of humerusICD-9-CMDiagnosis812.51Open fracture of supracondylar humerusICD-9-CMDiagnosis812.52Open fracture of lateral condyle of humerusICD-9-CMDiagnosis	812.12	Open fracture of anatomical neck of humerus	ICD-9-CM	Diagnosis
812.2Closed fracture of shaft or unspecified part of humerusICD-9-CMDiagnosis812.20Closed fracture of unspecified part of humerusICD-9-CMDiagnosis812.21Closed fracture of shaft of humerusICD-9-CMDiagnosis812.3Open fracture of shaft or unspecified part of humerusICD-9-CMDiagnosis812.30Open fracture of unspecified part of humerusICD-9-CMDiagnosis812.31Open fracture of shaft of humerusICD-9-CMDiagnosis812.4Closed fracture of lower end of humerusICD-9-CMDiagnosis812.40Closed fracture of unspecified part of lower end of humerusICD-9-CMDiagnosis812.41Closed fracture of supracondylar humerusICD-9-CMDiagnosis812.42Closed fracture of lateral condyle of humerusICD-9-CMDiagnosis812.43Closed fracture of medial condyle of humerusICD-9-CMDiagnosis812.44Closed fracture of unspecified condyle(s) of humerusICD-9-CMDiagnosis812.49Other closed fracture of lower end of humerusICD-9-CMDiagnosis812.5Open fracture of lower end of humerusICD-9-CMDiagnosis812.50Open fracture of unspecified part of lower end of humerusICD-9-CMDiagnosis812.51Open fracture of lateral condyle of humerusICD-9-CMDiagnosis812.52Open fracture of lateral condyle of humerusICD-9-CMDiagnosis	812.13	Open fracture of greater tuberosity of humerus	ICD-9-CM	Diagnosis
812.20Closed fracture of unspecified part of humerusICD-9-CMDiagnosis812.21Closed fracture of shaft of humerusICD-9-CMDiagnosis812.3Open fracture of shaft or unspecified part of humerusICD-9-CMDiagnosis812.30Open fracture of unspecified part of humerusICD-9-CMDiagnosis812.31Open fracture of shaft of humerusICD-9-CMDiagnosis812.4Closed fracture of lower end of humerusICD-9-CMDiagnosis812.40Closed fracture of unspecified part of lower end of humerusICD-9-CMDiagnosis812.41Closed fracture of supracondylar humerusICD-9-CMDiagnosis812.42Closed fracture of lateral condyle of humerusICD-9-CMDiagnosis812.43Closed fracture of medial condyle of humerusICD-9-CMDiagnosis812.44Closed fracture of unspecified condyle(s) of humerusICD-9-CMDiagnosis812.49Other closed fracture of lower end of humerusICD-9-CMDiagnosis812.50Open fracture of lower end of humerusICD-9-CMDiagnosis812.50Open fracture of supracondylar humerusICD-9-CMDiagnosis812.51Open fracture of lateral condyle of humerusICD-9-CMDiagnosis812.52Open fracture of lateral condyle of humerusICD-9-CMDiagnosis	812.19	Other open fracture of upper end of humerus	ICD-9-CM	Diagnosis
812.21Closed fracture of shaft of humerusICD-9-CMDiagnosis812.3Open fracture of shaft or unspecified part of humerusICD-9-CMDiagnosis812.30Open fracture of unspecified part of humerusICD-9-CMDiagnosis812.31Open fracture of shaft of humerusICD-9-CMDiagnosis812.4Closed fracture of lower end of humerusICD-9-CMDiagnosis812.40Closed fracture of unspecified part of lower end of humerusICD-9-CMDiagnosis812.41Closed fracture of supracondylar humerusICD-9-CMDiagnosis812.42Closed fracture of lateral condyle of humerusICD-9-CMDiagnosis812.43Closed fracture of medial condyle of humerusICD-9-CMDiagnosis812.44Closed fracture of unspecified condyle(s) of humerusICD-9-CMDiagnosis812.49Other closed fracture of lower end of humerusICD-9-CMDiagnosis812.5Open fracture of lower end of humerusICD-9-CMDiagnosis812.50Open fracture of unspecified part of lower end of humerusICD-9-CMDiagnosis812.51Open fracture of supracondylar humerusICD-9-CMDiagnosis812.52Open fracture of lateral condyle of humerusICD-9-CMDiagnosis	812.2	Closed fracture of shaft or unspecified part of humerus	ICD-9-CM	Diagnosis
812.3Open fracture of shaft or unspecified part of humerusICD-9-CMDiagnosis812.30Open fracture of unspecified part of humerusICD-9-CMDiagnosis812.31Open fracture of shaft of humerusICD-9-CMDiagnosis812.4Closed fracture of lower end of humerusICD-9-CMDiagnosis812.40Closed fracture of unspecified part of lower end of humerusICD-9-CMDiagnosis812.41Closed fracture of supracondylar humerusICD-9-CMDiagnosis812.42Closed fracture of lateral condyle of humerusICD-9-CMDiagnosis812.43Closed fracture of medial condyle of humerusICD-9-CMDiagnosis812.44Closed fracture of unspecified condyle(s) of humerusICD-9-CMDiagnosis812.49Other closed fracture of lower end of humerusICD-9-CMDiagnosis812.5Open fracture of lower end of humerusICD-9-CMDiagnosis812.50Open fracture of unspecified part of lower end of humerusICD-9-CMDiagnosis812.51Open fracture of supracondylar humerusICD-9-CMDiagnosis812.52Open fracture of lateral condyle of humerusICD-9-CMDiagnosis	812.20	Closed fracture of unspecified part of humerus	ICD-9-CM	Diagnosis
812.30Open fracture of unspecified part of humerusICD-9-CMDiagnosis812.31Open fracture of shaft of humerusICD-9-CMDiagnosis812.4Closed fracture of lower end of humerusICD-9-CMDiagnosis812.40Closed fracture of unspecified part of lower end of humerusICD-9-CMDiagnosis812.41Closed fracture of supracondylar humerusICD-9-CMDiagnosis812.42Closed fracture of lateral condyle of humerusICD-9-CMDiagnosis812.43Closed fracture of medial condyle of humerusICD-9-CMDiagnosis812.44Closed fracture of unspecified condyle(s) of humerusICD-9-CMDiagnosis812.49Other closed fracture of lower end of humerusICD-9-CMDiagnosis812.5Open fracture of lower end of humerusICD-9-CMDiagnosis812.50Open fracture of unspecified part of lower end of humerusICD-9-CMDiagnosis812.51Open fracture of supracondylar humerusICD-9-CMDiagnosis812.52Open fracture of lateral condyle of humerusICD-9-CMDiagnosis	812.21	Closed fracture of shaft of humerus	ICD-9-CM	Diagnosis
812.31Open fracture of shaft of humerusICD-9-CMDiagnosis812.4Closed fracture of lower end of humerusICD-9-CMDiagnosis812.40Closed fracture of unspecified part of lower end of humerusICD-9-CMDiagnosis812.41Closed fracture of supracondylar humerusICD-9-CMDiagnosis812.42Closed fracture of lateral condyle of humerusICD-9-CMDiagnosis812.43Closed fracture of medial condyle of humerusICD-9-CMDiagnosis812.44Closed fracture of unspecified condyle(s) of humerusICD-9-CMDiagnosis812.49Other closed fracture of lower end of humerusICD-9-CMDiagnosis812.5Open fracture of lower end of humerusICD-9-CMDiagnosis812.50Open fracture of unspecified part of lower end of humerusICD-9-CMDiagnosis812.51Open fracture of supracondylar humerusICD-9-CMDiagnosis812.52Open fracture of lateral condyle of humerusICD-9-CMDiagnosis	812.3	Open fracture of shaft or unspecified part of humerus	ICD-9-CM	Diagnosis
812.4Closed fracture of lower end of humerusICD-9-CMDiagnosis812.40Closed fracture of unspecified part of lower end of humerusICD-9-CMDiagnosis812.41Closed fracture of supracondylar humerusICD-9-CMDiagnosis812.42Closed fracture of lateral condyle of humerusICD-9-CMDiagnosis812.43Closed fracture of medial condyle of humerusICD-9-CMDiagnosis812.44Closed fracture of unspecified condyle(s) of humerusICD-9-CMDiagnosis812.49Other closed fracture of lower end of humerusICD-9-CMDiagnosis812.5Open fracture of lower end of humerusICD-9-CMDiagnosis812.50Open fracture of unspecified part of lower end of humerusICD-9-CMDiagnosis812.51Open fracture of supracondylar humerusICD-9-CMDiagnosis812.52Open fracture of lateral condyle of humerusICD-9-CMDiagnosis	812.30	Open fracture of unspecified part of humerus	ICD-9-CM	Diagnosis
Closed fracture of unspecified part of lower end of humerus  R12.41 Closed fracture of supracondylar humerus  R12.42 Closed fracture of lateral condyle of humerus  R12.43 Closed fracture of medial condyle of humerus  R12.44 Closed fracture of unspecified condyle(s) of humerus  R12.49 Other closed fracture of lower end of humerus  R12.5 Open fracture of unspecified part of lower end of humerus  R12.50 Open fracture of supracondylar humerus  R12.51 Open fracture of supracondylar humerus  R12.52 Open fracture of lateral condyle of humerus  R12.53 Open fracture of supracondylar humerus  R12.54 Open fracture of lateral condyle of humerus  R12.55 Open fracture of supracondylar humerus  R12.56 Open fracture of supracondylar humerus  R12.57 Open fracture of lateral condyle of humerus  R12.58 Open fracture of lateral condyle of humerus  R12.59 Open fracture of lateral condyle of humerus  R12.50 Open fracture of lateral condyle of humerus	812.31	Open fracture of shaft of humerus	ICD-9-CM	Diagnosis
812.41Closed fracture of supracondylar humerusICD-9-CMDiagnosis812.42Closed fracture of lateral condyle of humerusICD-9-CMDiagnosis812.43Closed fracture of medial condyle of humerusICD-9-CMDiagnosis812.44Closed fracture of unspecified condyle(s) of humerusICD-9-CMDiagnosis812.49Other closed fracture of lower end of humerusICD-9-CMDiagnosis812.5Open fracture of lower end of humerusICD-9-CMDiagnosis812.50Open fracture of unspecified part of lower end of humerusICD-9-CMDiagnosis812.51Open fracture of supracondylar humerusICD-9-CMDiagnosis812.52Open fracture of lateral condyle of humerusICD-9-CMDiagnosis	812.4	Closed fracture of lower end of humerus	ICD-9-CM	Diagnosis
812.42Closed fracture of lateral condyle of humerusICD-9-CMDiagnosis812.43Closed fracture of medial condyle of humerusICD-9-CMDiagnosis812.44Closed fracture of unspecified condyle(s) of humerusICD-9-CMDiagnosis812.49Other closed fracture of lower end of humerusICD-9-CMDiagnosis812.5Open fracture of lower end of humerusICD-9-CMDiagnosis812.50Open fracture of unspecified part of lower end of humerusICD-9-CMDiagnosis812.51Open fracture of supracondylar humerusICD-9-CMDiagnosis812.52Open fracture of lateral condyle of humerusICD-9-CMDiagnosis	812.40	Closed fracture of unspecified part of lower end of humerus	ICD-9-CM	Diagnosis
812.43Closed fracture of medial condyle of humerusICD-9-CMDiagnosis812.44Closed fracture of unspecified condyle(s) of humerusICD-9-CMDiagnosis812.49Other closed fracture of lower end of humerusICD-9-CMDiagnosis812.5Open fracture of lower end of humerusICD-9-CMDiagnosis812.50Open fracture of unspecified part of lower end of humerusICD-9-CMDiagnosis812.51Open fracture of supracondylar humerusICD-9-CMDiagnosis812.52Open fracture of lateral condyle of humerusICD-9-CMDiagnosis	812.41	Closed fracture of supracondylar humerus	ICD-9-CM	Diagnosis
812.44Closed fracture of unspecified condyle(s) of humerusICD-9-CMDiagnosis812.49Other closed fracture of lower end of humerusICD-9-CMDiagnosis812.5Open fracture of lower end of humerusICD-9-CMDiagnosis812.50Open fracture of unspecified part of lower end of humerusICD-9-CMDiagnosis812.51Open fracture of supracondylar humerusICD-9-CMDiagnosis812.52Open fracture of lateral condyle of humerusICD-9-CMDiagnosis	812.42	Closed fracture of lateral condyle of humerus	ICD-9-CM	Diagnosis
812.49Other closed fracture of lower end of humerusICD-9-CMDiagnosis812.5Open fracture of lower end of humerusICD-9-CMDiagnosis812.50Open fracture of unspecified part of lower end of humerusICD-9-CMDiagnosis812.51Open fracture of supracondylar humerusICD-9-CMDiagnosis812.52Open fracture of lateral condyle of humerusICD-9-CMDiagnosis	812.43	Closed fracture of medial condyle of humerus	ICD-9-CM	Diagnosis
812.5Open fracture of lower end of humerusICD-9-CMDiagnosis812.50Open fracture of unspecified part of lower end of humerusICD-9-CMDiagnosis812.51Open fracture of supracondylar humerusICD-9-CMDiagnosis812.52Open fracture of lateral condyle of humerusICD-9-CMDiagnosis	812.44	Closed fracture of unspecified condyle(s) of humerus	ICD-9-CM	Diagnosis
812.50Open fracture of unspecified part of lower end of humerusICD-9-CMDiagnosis812.51Open fracture of supracondylar humerusICD-9-CMDiagnosis812.52Open fracture of lateral condyle of humerusICD-9-CMDiagnosis	812.49	Other closed fracture of lower end of humerus	ICD-9-CM	Diagnosis
812.51Open fracture of supracondylar humerusICD-9-CMDiagnosis812.52Open fracture of lateral condyle of humerusICD-9-CMDiagnosis	812.5	Open fracture of lower end of humerus	ICD-9-CM	Diagnosis
812.52 Open fracture of lateral condyle of humerus ICD-9-CM Diagnosis	812.50	Open fracture of unspecified part of lower end of humerus	ICD-9-CM	Diagnosis
	812.51	Open fracture of supracondylar humerus	ICD-9-CM	Diagnosis
812.53 Open fracture of medial condyle of humerus ICD-9-CM Diagnosis	812.52	Open fracture of lateral condyle of humerus	ICD-9-CM	Diagnosis
522.55	812.53	Open fracture of medial condyle of humerus	ICD-9-CM	Diagnosis
Open fracture of unspecified condyle(s) of humerus ICD-9-CM Diagnosis	812.54	Open fracture of unspecified condyle(s) of humerus	ICD-9-CM	Diagnosis
812.59 Other open fracture of lower end of humerus ICD-9-CM Diagnosis	812.59	Other open fracture of lower end of humerus	ICD-9-CM	Diagnosis
813 Fracture of radius and ulna ICD-9-CM Diagnosis	813	Fracture of radius and ulna	ICD-9-CM	Diagnosis

cder\_mpl2r\_wp011 Page 199 of 259



Appendix F. List of International Classification of Diseases, Ninth Revision, Clinical Modification (ICD-9-CM), Current Procedural Terminology, Fourth Edition (CPT-4, Category I-III), and Healthcare Common Procedure Coding System (HCPCS) Diagnosis and Procedure Codes Used to Define Covariates and Subgroup Criteria in this Report

Code	Description	Code Type	Code Category
813.0	Closed fracture of upper end of radius and ulna	ICD-9-CM	Diagnosis
813.00	Unspecified fracture of radius and ulna, upper end of forearm, closed	ICD-9-CM	Diagnosis
813.01	Closed fracture of olecranon process of ulna	ICD-9-CM	Diagnosis
813.02	Closed fracture of coronoid process of ulna	ICD-9-CM	Diagnosis
813.03	Closed Monteggia's fracture	ICD-9-CM	Diagnosis
813.04	Other and unspecified closed fractures of proximal end of ulna (alone)	ICD-9-CM	Diagnosis
813.05	Closed fracture of head of radius	ICD-9-CM	Diagnosis
813.06	Closed fracture of neck of radius	ICD-9-CM	Diagnosis
813.07	Other and unspecified closed fractures of proximal end of radius (alone)	ICD-9-CM	Diagnosis
813.08	Closed fracture of radius with ulna, upper end (any part)	ICD-9-CM	Diagnosis
813.1	Open fracture of upper end of radius and ulna	ICD-9-CM	Diagnosis
813.10	Unspecified open fracture of upper end of forearm	ICD-9-CM	Diagnosis
813.11	Open fracture of olecranon process of ulna	ICD-9-CM	Diagnosis
813.12	Open fracture of coronoid process of ulna	ICD-9-CM	Diagnosis
813.13	Open Monteggia's fracture	ICD-9-CM	Diagnosis
813.14	Other and unspecified open fractures of proximal end of ulna (alone)	ICD-9-CM	Diagnosis
813.15	Open fracture of head of radius	ICD-9-CM	Diagnosis
813.16	Open fracture of neck of radius	ICD-9-CM	Diagnosis
813.17	Other and unspecified open fractures of proximal end of radius (alone)	ICD-9-CM	Diagnosis
813.18	Open fracture of radius with ulna, upper end (any part)	ICD-9-CM	Diagnosis
813.2	Closed fracture of shaft of radius and ulna	ICD-9-CM	Diagnosis
813.20	Unspecified closed fracture of shaft of radius or ulna	ICD-9-CM	Diagnosis
813.21	Closed fracture of shaft of radius (alone)	ICD-9-CM	Diagnosis
813.22	Closed fracture of shaft of ulna (alone)	ICD-9-CM	Diagnosis
813.23	Closed fracture of shaft of radius with ulna	ICD-9-CM	Diagnosis
813.3	Open fracture of shaft of radius and ulna	ICD-9-CM	Diagnosis
813.30	Unspecified open fracture of shaft of radius or ulna	ICD-9-CM	Diagnosis
813.31	Open fracture of shaft of radius (alone)	ICD-9-CM	Diagnosis
813.32	Open fracture of shaft of ulna (alone)	ICD-9-CM	Diagnosis
813.33	Open fracture of shaft of radius with ulna	ICD-9-CM	Diagnosis
813.4	Closed fracture of lower end of radius and ulna	ICD-9-CM	Diagnosis
813.40	Unspecified closed fracture of lower end of forearm	ICD-9-CM	Diagnosis
813.41	Closed Colles' fracture	ICD-9-CM	Diagnosis
813.42	Other closed fractures of distal end of radius (alone)	ICD-9-CM	Diagnosis
813.43	Closed fracture of distal end of ulna (alone)	ICD-9-CM	Diagnosis
813.44	Closed fracture of lower end of radius with ulna	ICD-9-CM	Diagnosis
813.45	Torus fracture of radius (alone)	ICD-9-CM	Diagnosis
813.46	Torus fracture of ulna (alone)	ICD-9-CM	Diagnosis

cder\_mpl2r\_wp011 Page 200 of 259



Appendix F. List of International Classification of Diseases, Ninth Revision, Clinical Modification (ICD-9-CM), Current Procedural Terminology, Fourth Edition (CPT-4, Category I-III), and Healthcare Common Procedure Coding System (HCPCS) Diagnosis and Procedure Codes Used to Define Covariates and Subgroup Criteria in this Report

813.47         Torus fracture of radius and ulna         ICD-9-CM         Diagnosis           813.5         Open fracture of lower end of radius and ulna         ICD-9-CM         Diagnosis           813.50         Unspecified open fracture of lower end of forearm         ICD-9-CM         Diagnosis           813.51         Open Colles' fracture         ICD-9-CM         Diagnosis           813.52         Other open fractures of distal end of radius (alone)         ICD-9-CM         Diagnosis           813.53         Open fracture of lower end of radius with ulna         ICD-9-CM         Diagnosis           813.84         Closed fracture of unspecified part of radius with ulna         ICD-9-CM         Diagnosis           813.80         Closed fracture of unspecified part of forearm         ICD-9-CM         Diagnosis           813.81         Closed fracture of unspecified part of forearm         ICD-9-CM         Diagnosis           813.83         Closed fracture of unspecified part of radius with ulna         ICD-9-CM         Diagnosis           813.89         Open fracture of unspecified part of radius with ulna         ICD-9-CM         Diagnosis           813.90         Open fracture of unspecified part of forearm         ICD-9-CM         Diagnosis           813.91         Open fracture of unspecified part of facilius with ulna         ICD-9-CM	Code	Description	Code Type	Code Category
813.50         Unspecified open fracture of lower end of forearm         ICD-9-CM         Diagnosis           813.51         Open Colles' fracture         ICD-9-CM         Diagnosis           813.52         Open fracture of distal end of ulna (alone)         ICD-9-CM         Diagnosis           813.53         Open fracture of lower end of radius with ulna         ICD-9-CM         Diagnosis           813.84         Closed fracture of unspecified part of fadius with ulna         ICD-9-CM         Diagnosis           813.80         Closed fracture of unspecified part of fadius with ulna         ICD-9-CM         Diagnosis           813.81         Closed fracture of unspecified part of adius with ulna         ICD-9-CM         Diagnosis           813.82         Closed fracture of unspecified part of radius with ulna         ICD-9-CM         Diagnosis           813.83         Closed fracture of unspecified part of radius with ulna         ICD-9-CM         Diagnosis           813.99         Open fracture of unspecified part of radius (alone)         ICD-9-CM         Diagnosis           813.91         Open fracture of unspecified part of radius (alone)         ICD-9-CM         Diagnosis           813.92         Open fracture of unspecified part of radius with ulna         ICD-9-CM         Diagnosis           814.01         Fracture of carpal bone(s) <td< td=""><td>813.47</td><td>Torus fracture of radius and ulna</td><td>ICD-9-CM</td><td>Diagnosis</td></td<>	813.47	Torus fracture of radius and ulna	ICD-9-CM	Diagnosis
813.51         Open Colles' fracture         ICD-9-CM         Diagnosis           813.52         Other open fractures of distal end of radius (alone)         ICD-9-CM         Diagnosis           813.53         Open fracture of distal end of ulna (alone)         ICD-9-CM         Diagnosis           813.54         Open fracture of unspecified part of fradius with ulna         ICD-9-CM         Diagnosis           813.80         Closed fracture of unspecified part of fradius (alone)         ICD-9-CM         Diagnosis           813.81         Closed fracture of unspecified part of fradius (alone)         ICD-9-CM         Diagnosis           813.82         Closed fracture of unspecified part of fradius with ulna         ICD-9-CM         Diagnosis           813.93         Open fracture of unspecified part of fradius with ulna         ICD-9-CM         Diagnosis           813.90         Open fracture of unspecified part of fradius (alone)         ICD-9-CM         Diagnosis           813.91         Open fracture of unspecified part of fradius (alone)         ICD-9-CM         Diagnosis           813.93         Open fracture of unspecified part of fradius (alone)         ICD-9-CM         Diagnosis           814.0         Closed fracture of unspecified part of ulna (alone)         ICD-9-CM         Diagnosis           814.0         Unspecified part of radius with ulna </td <td>813.5</td> <td>Open fracture of lower end of radius and ulna</td> <td>ICD-9-CM</td> <td>Diagnosis</td>	813.5	Open fracture of lower end of radius and ulna	ICD-9-CM	Diagnosis
813.52         Other open fractures of distal end of radius (alone)         ICD-9-CM         Diagnosis           813.53         Open fracture of lower end of radius with ulna         ICD-9-CM         Diagnosis           813.54         Open fracture of lower end of radius with ulna         ICD-9-CM         Diagnosis           813.80         Closed fracture of unspecified part of forearm         ICD-9-CM         Diagnosis           813.81         Closed fracture of unspecified part of radius (alone)         ICD-9-CM         Diagnosis           813.82         Closed fracture of unspecified part of radius with ulna         ICD-9-CM         Diagnosis           813.83         Closed fracture of unspecified part of radius with ulna         ICD-9-CM         Diagnosis           813.93         Open fracture of unspecified part of radius with ulna         ICD-9-CM         Diagnosis           813.90         Open fracture of unspecified part of radius (alone)         ICD-9-CM         Diagnosis           813.91         Open fracture of unspecified part of radius (alone)         ICD-9-CM         Diagnosis           813.92         Open fracture of unspecified part of radius with ulna         ICD-9-CM         Diagnosis           813.93         Open fracture of unspecified part of radius with ulna         ICD-9-CM         Diagnosis           814.00         Closed fracture o	813.50	Unspecified open fracture of lower end of forearm	ICD-9-CM	Diagnosis
813.53         Open fracture of loistal end of ulna (alone)         ICD-9-CM         Diagnosis           813.54         Open fracture of lower end of radius with ulna         ICD-9-CM         Diagnosis           813.80         Closed fracture of unspecified part of radius with ulna         ICD-9-CM         Diagnosis           813.81         Closed fracture of unspecified part of radius (alone)         ICD-9-CM         Diagnosis           813.82         Closed fracture of unspecified part of radius with ulna         ICD-9-CM         Diagnosis           813.83         Closed fracture of unspecified part of radius with ulna         ICD-9-CM         Diagnosis           813.90         Open fracture of unspecified part of radius with ulna         ICD-9-CM         Diagnosis           813.90         Open fracture of unspecified part of forearm         ICD-9-CM         Diagnosis           813.91         Open fracture of unspecified part of forearm         ICD-9-CM         Diagnosis           813.92         Open fracture of unspecified part of radius (alone)         ICD-9-CM         Diagnosis           813.93         Open fracture of unspecified part of radius with ulna         ICD-9-CM         Diagnosis           813.93         Open fracture of unspecified part of radius with ulna         ICD-9-CM         Diagnosis           814.01         Closed fracture of tractu	813.51	Open Colles' fracture	ICD-9-CM	Diagnosis
813.54         Open fracture of lower end of radius with ulna         ICD-9-CM         Diagnosis           813.80         Closed fracture of unspecified part of radius with ulna         ICD-9-CM         Diagnosis           813.81         Closed fracture of unspecified part of forearm         ICD-9-CM         Diagnosis           813.82         Closed fracture of unspecified part of radius (alone)         ICD-9-CM         Diagnosis           813.83         Closed fracture of unspecified part of radius with ulna         ICD-9-CM         Diagnosis           813.90         Open fracture of unspecified part of radius (alone)         ICD-9-CM         Diagnosis           813.91         Open fracture of unspecified part of radius (alone)         ICD-9-CM         Diagnosis           813.92         Open fracture of unspecified part of radius (alone)         ICD-9-CM         Diagnosis           813.93         Open fracture of unspecified part of unia (alone)         ICD-9-CM         Diagnosis           813.93         Open fracture of unspecified part of radius with ulna         ICD-9-CM         Diagnosis           814.0         Closed fracture of unspecified part of radius with ulna         ICD-9-CM         Diagnosis           814.0         Closed fracture of unspecified part of radius with ulna         ICD-9-CM         Diagnosis           814.0         Closed fractur	813.52	Other open fractures of distal end of radius (alone)	ICD-9-CM	Diagnosis
813.8         Closed fracture of unspecified part of forearm         ICD-9-CM         Diagnosis           813.80         Closed fracture of unspecified part of forearm         ICD-9-CM         Diagnosis           813.81         Closed fracture of unspecified part of radius (alone)         ICD-9-CM         Diagnosis           813.82         Closed fracture of unspecified part of radius with ulna         ICD-9-CM         Diagnosis           813.83         Closed fracture of unspecified part of radius with ulna         ICD-9-CM         Diagnosis           813.90         Open fracture of unspecified part of forearm         ICD-9-CM         Diagnosis           813.91         Open fracture of unspecified part of forearm         ICD-9-CM         Diagnosis           813.92         Open fracture of unspecified part of radius (alone)         ICD-9-CM         Diagnosis           813.93         Open fracture of unspecified part of radius with ulna         ICD-9-CM         Diagnosis           814.0         Closed fracture of carpal bones         ICD-9-CM         Diagnosis           814.0         Closed fractures of carpal bones         ICD-9-CM         Diagnosis           814.00         Unspecified closed fracture of carpal bone of wrist         ICD-9-CM         Diagnosis           814.01         Closed fracture of mavicular (scaphoid) bone of wrist         IC	813.53	Open fracture of distal end of ulna (alone)	ICD-9-CM	Diagnosis
813.80         Closed fracture of unspecified part of forearm         ICD-9-CM         Diagnosis           813.81         Closed fracture of unspecified part of radius (alone)         ICD-9-CM         Diagnosis           813.82         Closed fracture of unspecified part of radius with ulna         ICD-9-CM         Diagnosis           813.93         Closed fracture of unspecified part of radius with ulna         ICD-9-CM         Diagnosis           813.90         Open fracture of unspecified part of forearm         ICD-9-CM         Diagnosis           813.91         Open fracture of unspecified part of radius (alone)         ICD-9-CM         Diagnosis           813.92         Open fracture of unspecified part of radius with ulna         ICD-9-CM         Diagnosis           813.93         Open fracture of unspecified part of radius with ulna         ICD-9-CM         Diagnosis           814.01         Closed fracture of carpal bone(s)         ICD-9-CM         Diagnosis           814.00         Unspecified closed fracture of carpal bone         ICD-9-CM         Diagnosis           814.01         Closed fracture of anxicular (scaphoid) bone of wrist         ICD-9-CM         Diagnosis           814.02         Closed fracture of triquetral (cuneiform) bone of wrist         ICD-9-CM         Diagnosis           814.03         Closed fracture of pisiform bone of wr	813.54	Open fracture of lower end of radius with ulna	ICD-9-CM	Diagnosis
813.81       Closed fracture of unspecified part of radius (alone)       ICD-9-CM       Diagnosis         813.82       Closed fracture of unspecified part of radius with ulna       ICD-9-CM       Diagnosis         813.83       Closed fracture of unspecified part of radius with ulna       ICD-9-CM       Diagnosis         813.90       Open fracture of unspecified part of radius with ulna       ICD-9-CM       Diagnosis         813.91       Open fracture of unspecified part of radius (alone)       ICD-9-CM       Diagnosis         813.92       Open fracture of unspecified part of radius with ulna       ICD-9-CM       Diagnosis         813.93       Open fracture of unspecified part of radius with ulna       ICD-9-CM       Diagnosis         814.01       Fracture of carpal bone(s)       ICD-9-CM       Diagnosis         814.02       Closed fractures of carpal bones       ICD-9-CM       Diagnosis         814.01       Closed fracture of racture of carpal bone       ICD-9-CM       Diagnosis         814.02       Closed fracture of tunate (semilunar) bone of wrist       ICD-9-CM       Diagnosis         814.03       Closed fracture of triquetral (cuneiform) bone of wrist       ICD-9-CM       Diagnosis         814.04       Closed fracture of paisform bone of wrist       ICD-9-CM       Diagnosis         814.05	813.8	Closed fracture of unspecified part of radius with ulna	ICD-9-CM	Diagnosis
813.82Closed fracture of unspecified part of radius with ulnaICD-9-CMDiagnosis813.83Closed fracture of unspecified part of radius with ulnaICD-9-CMDiagnosis813.90Open fracture of unspecified part of radius with ulnaICD-9-CMDiagnosis813.91Open fracture of unspecified part of forearmICD-9-CMDiagnosis813.92Open fracture of unspecified part of radius (alone)ICD-9-CMDiagnosis813.93Open fracture of unspecified part of radius with ulnaICD-9-CMDiagnosis814Fracture of carpal bone(s)ICD-9-CMDiagnosis814.0Closed fractures of carpal bonesICD-9-CMDiagnosis814.00Unspecified closed fracture of carpal boneICD-9-CMDiagnosis814.01Closed fracture of navicular (scaphoid) bone of wristICD-9-CMDiagnosis814.02Closed fracture of invalue (semilunar) bone of wristICD-9-CMDiagnosis814.03Closed fracture of triquetral (cuneiform) bone of wristICD-9-CMDiagnosis814.04Closed fracture of triapezium bone (larger multangular) of wristICD-9-CMDiagnosis814.05Closed fracture of trapezoid bone (smaller multangular) of wristICD-9-CMDiagnosis814.06Closed fracture of trapezoid bone (smaller multangular) of wristICD-9-CMDiagnosis814.00Closed fracture of other bone of wristICD-9-CMDiagnosis814.10Open fracture of other bone of wristICD-9-CMDiagnosis814.11Open fracture of navicular	813.80	Closed fracture of unspecified part of forearm	ICD-9-CM	Diagnosis
813.83Closed fracture of unspecified part of radius with ulnaICD-9-CMDiagnosis813.9Open fracture of unspecified part of radius with ulnaICD-9-CMDiagnosis813.90Open fracture of unspecified part of forearmICD-9-CMDiagnosis813.91Open fracture of unspecified part of radius (alone)ICD-9-CMDiagnosis813.92Open fracture of unspecified part of ulna (alone)ICD-9-CMDiagnosis813.93Open fracture of carpal bone(s)ICD-9-CMDiagnosis814.0Closed fracture of carpal bonesICD-9-CMDiagnosis814.00Unspecified closed fracture of carpal boneICD-9-CMDiagnosis814.01Closed fracture of avicular (scaphoid) bone of wristICD-9-CMDiagnosis814.02Closed fracture of tunate (semilunar) bone of wristICD-9-CMDiagnosis814.03Closed fracture of triquetral (cuneiform) bone of wristICD-9-CMDiagnosis814.05Closed fracture of trapezium bone (larger multangular) of wristICD-9-CMDiagnosis814.06Closed fracture of trapezium bone (os magnum) of wristICD-9-CMDiagnosis814.07Closed fracture of opitate bone (os magnum) of wristICD-9-CMDiagnosis814.09Closed fracture of other bone of wristICD-9-CMDiagnosis814.10Open fracture of other bone of wristICD-9-CMDiagnosis814.11Open fracture of pitartorn of carpal boneICD-9-CMDiagnosis814.12Open fracture of pirature of carpal boneICD-9-CM<	813.81	Closed fracture of unspecified part of radius (alone)	ICD-9-CM	Diagnosis
813.9Open fracture of unspecified part of radius with ulnaICD-9-CMDiagnosis813.90Open fracture of unspecified part of forearmICD-9-CMDiagnosis813.91Open fracture of unspecified part of radius (alone)ICD-9-CMDiagnosis813.92Open fracture of unspecified part of ulna (alone)ICD-9-CMDiagnosis813.93Open fracture of unspecified part of radius with ulnaICD-9-CMDiagnosis814Fracture of carpal bone(s)ICD-9-CMDiagnosis814.00Closed fractures of carpal boneICD-9-CMDiagnosis814.01Closed fracture of carpal boneICD-9-CMDiagnosis814.02Closed fracture of invicular (scaphoid) bone of wristICD-9-CMDiagnosis814.03Closed fracture of triquetral (cuneiform) bone of wristICD-9-CMDiagnosis814.03Closed fracture of triquetral (cuneiform) bone of wristICD-9-CMDiagnosis814.04Closed fracture of trapezium bone (larger multangular) of wristICD-9-CMDiagnosis814.05Closed fracture of trapezium bone (smaller multangular) of wristICD-9-CMDiagnosis814.07Closed fracture of trapezion bone (smaller multangular) of wristICD-9-CMDiagnosis814.08Closed fracture of other bone of wristICD-9-CMDiagnosis814.10Unspecified open fracture of other bone of wristICD-9-CMDiagnosis814.11Open fracture of triquetral (cuneiform) bone of wristICD-9-CMDiagnosis814.12Open fracture of paicure of other	813.82	Closed fracture of unspecified part of ulna (alone)	ICD-9-CM	Diagnosis
813.90Open fracture of unspecified part of forearmICD-9-CMDiagnosis813.91Open fracture of unspecified part of I radius (alone)ICD-9-CMDiagnosis813.92Open fracture of unspecified part of I ulna (alone)ICD-9-CMDiagnosis813.93Open fracture of unspecified part of radius with ulnaICD-9-CMDiagnosis814Fracture of carpal bone(s)ICD-9-CMDiagnosis814.00Closed fractures of carpal bonesICD-9-CMDiagnosis814.01Closed fracture of navicular (scaphoid) bone of wristICD-9-CMDiagnosis814.02Closed fracture of lunate (semilunar) bone of wristICD-9-CMDiagnosis814.02Closed fracture of triquetral (cuneiform) bone of wristICD-9-CMDiagnosis814.03Closed fracture of triquetral (cuneiform) bone of wristICD-9-CMDiagnosis814.05Closed fracture of trapezium bone (larger multangular) of wristICD-9-CMDiagnosis814.06Closed fracture of trapezoid bone (smaller multangular) of wristICD-9-CMDiagnosis814.07Closed fracture of capitate bone (os magnum) of wristICD-9-CMDiagnosis814.09Closed fracture of hamate (unciform) bone of wristICD-9-CMDiagnosis814.10Unspecified open fracture of carpal boneICD-9-CMDiagnosis814.11Open fracture of navicular (scaphoid) bone of wristICD-9-CMDiagnosis814.12Open fracture of invicular (scaphoid) bone of wristICD-9-CMDiagnosis814.13Open fracture of	813.83	Closed fracture of unspecified part of radius with ulna	ICD-9-CM	Diagnosis
813.91Open fracture of unspecified part of radius (alone)ICD-9-CMDiagnosis813.92Open fracture of unspecified part of ulna (alone)ICD-9-CMDiagnosis813.93Open fracture of unspecified part of radius with ulnaICD-9-CMDiagnosis814Fracture of carpal bone(s)ICD-9-CMDiagnosis814.0Closed fractures of carpal bonesICD-9-CMDiagnosis814.00Unspecified closed fracture of carpal boneICD-9-CMDiagnosis814.01Closed fracture of navicular (scaphoid) bone of wristICD-9-CMDiagnosis814.02Closed fracture of lunate (semilunar) bone of wristICD-9-CMDiagnosis814.03Closed fracture of triquetral (cuneiform) bone of wristICD-9-CMDiagnosis814.04Closed fracture of triapezium bone (larger multangular) of wristICD-9-CMDiagnosis814.05Closed fracture of trapezium bone (smaller multangular) of wristICD-9-CMDiagnosis814.06Closed fracture of trapezium bone (smagnum) of wristICD-9-CMDiagnosis814.07Closed fracture of capitate bone (os magnum) of wristICD-9-CMDiagnosis814.09Closed fracture of other bone of wristICD-9-CMDiagnosis814.10Unspecified open fracture of carpal boneICD-9-CMDiagnosis814.11Open fracture of other bone of wristICD-9-CMDiagnosis814.12Open fracture of lunate (semilunar) bone of wristICD-9-CMDiagnosis814.13Open fracture of lunate (semilunar) bone of wrist<	813.9	Open fracture of unspecified part of radius with ulna	ICD-9-CM	Diagnosis
813.92Open fracture of unspecified part of ulna (alone)ICD-9-CMDiagnosis813.93Open fracture of unspecified part of radius with ulnaICD-9-CMDiagnosis814Fracture of carpal bone(s)ICD-9-CMDiagnosis814.0Closed fractures of carpal bonesICD-9-CMDiagnosis814.00Unspecified closed fracture of carpal boneICD-9-CMDiagnosis814.01Closed fracture of navicular (scaphoid) bone of wristICD-9-CMDiagnosis814.02Closed fracture of lunate (semilunar) bone of wristICD-9-CMDiagnosis814.03Closed fracture of triquetral (cuneiform) bone of wristICD-9-CMDiagnosis814.04Closed fracture of pisiform bone of wristICD-9-CMDiagnosis814.05Closed fracture of trapezium bone (larger multangular) of wristICD-9-CMDiagnosis814.06Closed fracture of trapezium bone (os magnum) of wristICD-9-CMDiagnosis814.08Closed fracture of hamate (unciform) bone of wristICD-9-CMDiagnosis814.09Closed fracture of other bone of wristICD-9-CMDiagnosis814.10Unspecified open fracture of carpal boneICD-9-CMDiagnosis814.11Open fracture of navicular (scaphoid) bone of wristICD-9-CMDiagnosis814.12Open fracture of inavicular (scaphoid) bone of wristICD-9-CMDiagnosis814.13Open fracture of trapezium bone (larger multangular) of wristICD-9-CMDiagnosis814.14Open fracture of trapezium bone (smaller multangular	813.90	Open fracture of unspecified part of forearm	ICD-9-CM	Diagnosis
813.93Open fracture of unspecified part of radius with ulnaICD-9-CMDiagnosis814Fracture of carpal bone(s)ICD-9-CMDiagnosis814.0Closed fractures of carpal bonesICD-9-CMDiagnosis814.00Unspecified closed fracture of carpal boneICD-9-CMDiagnosis814.01Closed fracture of navicular (scaphoid) bone of wristICD-9-CMDiagnosis814.02Closed fracture of lunate (semilunar) bone of wristICD-9-CMDiagnosis814.03Closed fracture of triquetral (cuneiform) bone of wristICD-9-CMDiagnosis814.04Closed fracture of pisiform bone of wristICD-9-CMDiagnosis814.05Closed fracture of trapezium bone (larger multangular) of wristICD-9-CMDiagnosis814.06Closed fracture of trapezoid bone (smaller multangular) of wristICD-9-CMDiagnosis814.07Closed fracture of trapezoid bone (smaller multangular) of wristICD-9-CMDiagnosis814.09Closed fracture of themate (unciform) bone of wristICD-9-CMDiagnosis814.1Open fracture of other bone of wristICD-9-CMDiagnosis814.1Open fracture of other bone of wristICD-9-CMDiagnosis814.11Open fracture of navicular (scaphoid) bone of wristICD-9-CMDiagnosis814.12Open fracture of lunate (semilunar) bone of wristICD-9-CMDiagnosis814.13Open fracture of triquetral (cuneiform) bone of wristICD-9-CMDiagnosis814.14Open fracture of trapezium bone (larger multa	813.91	Open fracture of unspecified part of radius (alone)	ICD-9-CM	Diagnosis
814.0 Closed fracture of carpal bone(s) 814.0 Unspecified closed fracture of carpal bone 814.01 Closed fracture of navicular (scaphoid) bone of wrist 814.02 Closed fracture of navicular (scaphoid) bone of wrist 814.03 Closed fracture of lunate (semilunar) bone of wrist 814.04 Closed fracture of riquetral (cuneiform) bone of wrist 814.05 Closed fracture of pisiform bone of wrist 814.06 Closed fracture of trapezium bone (larger multangular) of wrist 814.07 Closed fracture of trapezium bone (smaller multangular) of wrist 814.08 Closed fracture of pamate (unciform) bone of wrist 814.09 Closed fracture of themate (unciform) bone of wrist 814.10 Open fracture of other bone of wrist 814.11 Open fracture of carpal bone 814.12 Open fracture of navicular (scaphoid) bone of wrist 814.13 Open fracture of unate (semilunar) bone of wrist 814.14 Open fracture of lunate (semilunar) bone of wrist 814.15 Open fracture of invaluar (scaphoid) bone of wrist 814.16 Open fracture of invaluar (scaphoid) bone of wrist 814.17 Open fracture of invaluar (scaphoid) bone of wrist 814.18 Open fracture of trapezium bone (larger multangular) of wrist 814.19 Open fracture of trapezium bone (larger multangular) of wrist 814.16 Open fracture of trapezium bone (larger multangular) of wrist 814.17 Open fracture of trapezium bone (larger multangular) of wrist 814.18 Open fracture of trapezium bone (larger multangular) of wrist 814.19 Open fracture of trapezium bone (os magnum) of wrist 814.19 Open fracture of themate (unciform) bone of wrist 815.0 Closed fracture of metacarpal bones 815.0 Closed fracture of metacarpal bones 816.0 Closed fracture of metacarpal bones 817.0 Closed fracture of metacarpal bones 818.0 Closed fracture of metacarpal bones 819.0 Closed fracture of metacarpal bones	813.92	Open fracture of unspecified part of ulna (alone)	ICD-9-CM	Diagnosis
814.0Closed fractures of carpal bonesICD-9-CMDiagnosis814.00Unspecified closed fracture of carpal boneICD-9-CMDiagnosis814.01Closed fracture of navicular (scaphoid) bone of wristICD-9-CMDiagnosis814.02Closed fracture of lunate (semilunar) bone of wristICD-9-CMDiagnosis814.03Closed fracture of triquetral (cuneiform) bone of wristICD-9-CMDiagnosis814.04Closed fracture of pisiform bone of wristICD-9-CMDiagnosis814.05Closed fracture of trapezium bone (larger multangular) of wristICD-9-CMDiagnosis814.06Closed fracture of trapezoid bone (smaller multangular) of wristICD-9-CMDiagnosis814.07Closed fracture of capitate bone (os magnum) of wristICD-9-CMDiagnosis814.08Closed fracture of hamate (unciform) bone of wristICD-9-CMDiagnosis814.10Open fractures of carpal boneICD-9-CMDiagnosis814.11Open fractures of carpal boneICD-9-CMDiagnosis814.11Open fracture of navicular (scaphoid) bone of wristICD-9-CMDiagnosis814.12Open fracture of invaluar (scaphoid) bone of wristICD-9-CMDiagnosis814.13Open fracture of triquetral (cuneiform) bone of wristICD-9-CMDiagnosis814.14Open fracture of pisiform bone of wristICD-9-CMDiagnosis814.15Open fracture of trapezoid bone (smaller multangular) of wristICD-9-CMDiagnosis814.16Open fracture of trapezoid bone (smagnum) o	813.93	Open fracture of unspecified part of radius with ulna	ICD-9-CM	Diagnosis
814.00Unspecified closed fracture of carpal boneICD-9-CMDiagnosis814.01Closed fracture of navicular (scaphoid) bone of wristICD-9-CMDiagnosis814.02Closed fracture of lunate (semilunar) bone of wristICD-9-CMDiagnosis814.03Closed fracture of triquetral (cuneiform) bone of wristICD-9-CMDiagnosis814.04Closed fracture of pisiform bone of wristICD-9-CMDiagnosis814.05Closed fracture of trapezium bone (larger multangular) of wristICD-9-CMDiagnosis814.06Closed fracture of trapezoid bone (smaller multangular) of wristICD-9-CMDiagnosis814.07Closed fracture of capitate bone (os magnum) of wristICD-9-CMDiagnosis814.08Closed fracture of hamate (unciform) bone of wristICD-9-CMDiagnosis814.10Open fractures of carpal bonesICD-9-CMDiagnosis814.11Open fracture of navicular (scaphoid) bone of wristICD-9-CMDiagnosis814.12Open fracture of lunate (semilunar) bone of wristICD-9-CMDiagnosis814.13Open fracture of triquetral (cuneiform) bone of wristICD-9-CMDiagnosis814.14Open fracture of pisiform bone of wristICD-9-CMDiagnosis814.15Open fracture of pisiform bone of wristICD-9-CMDiagnosis814.16Open fracture of trapezoid bone (smaller multangular) of wristICD-9-CMDiagnosis814.17Open fracture of thamate (unciform) bone of wristICD-9-CMDiagnosis814.18Open fracture o	814	Fracture of carpal bone(s)	ICD-9-CM	Diagnosis
814.01 Closed fracture of navicular (scaphoid) bone of wrist ICD-9-CM Diagnosis 814.02 Closed fracture of lunate (semilunar) bone of wrist ICD-9-CM Diagnosis 814.03 Closed fracture of triquetral (cuneiform) bone of wrist ICD-9-CM Diagnosis 814.04 Closed fracture of pisiform bone of wrist ICD-9-CM Diagnosis 814.05 Closed fracture of trapezium bone (larger multangular) of wrist ICD-9-CM Diagnosis 814.06 Closed fracture of trapezoid bone (smaller multangular) of wrist ICD-9-CM Diagnosis 814.07 Closed fracture of capitate bone (os magnum) of wrist ICD-9-CM Diagnosis 814.08 Closed fracture of hamate (unciform) bone of wrist ICD-9-CM Diagnosis 814.09 Closed fracture of other bone of wrist ICD-9-CM Diagnosis 814.10 Unspecified open fracture of carpal bone ICD-9-CM Diagnosis 814.11 Open fracture of navicular (scaphoid) bone of wrist ICD-9-CM Diagnosis 814.12 Open fracture of lunate (semilunar) bone of wrist ICD-9-CM Diagnosis 814.13 Open fracture of lunate (semilunar) bone of wrist ICD-9-CM Diagnosis 814.14 Open fracture of triquetral (cuneiform) bone of wrist ICD-9-CM Diagnosis 814.15 Open fracture of triquetral (cuneiform) bone of wrist ICD-9-CM Diagnosis 814.16 Open fracture of trapezium bone (larger multangular) of wrist ICD-9-CM Diagnosis 814.17 Open fracture of trapezium bone (smaller multangular) of wrist ICD-9-CM Diagnosis 814.18 Open fracture of other bone of wrist ICD-9-CM Diagnosis 814.19 Open fracture of other bone of wrist ICD-9-CM Diagnosis 814.19 Open fracture of other bone of wrist ICD-9-CM Diagnosis 815. Fracture of metacarpal bones	814.0	Closed fractures of carpal bones	ICD-9-CM	Diagnosis
814.02 Closed fracture of lunate (semilunar) bone of wrist ICD-9-CM Diagnosis 814.03 Closed fracture of triquetral (cuneiform) bone of wrist ICD-9-CM Diagnosis 814.04 Closed fracture of pisiform bone of wrist ICD-9-CM Diagnosis 814.05 Closed fracture of trapezium bone (larger multangular) of wrist ICD-9-CM Diagnosis 814.06 Closed fracture of trapezoid bone (smaller multangular) of wrist ICD-9-CM Diagnosis 814.07 Closed fracture of capitate bone (os magnum) of wrist ICD-9-CM Diagnosis 814.08 Closed fracture of hamate (unciform) bone of wrist ICD-9-CM Diagnosis 814.09 Closed fracture of other bone of wrist ICD-9-CM Diagnosis 814.10 Open fractures of carpal bones ICD-9-CM Diagnosis 814.11 Open fracture of carpal bone ICD-9-CM Diagnosis 814.12 Open fracture of navicular (scaphoid) bone of wrist ICD-9-CM Diagnosis 814.13 Open fracture of lunate (semilunar) bone of wrist ICD-9-CM Diagnosis 814.14 Open fracture of triquetral (cuneiform) bone of wrist ICD-9-CM Diagnosis 814.15 Open fracture of triquetral (cuneiform) bone of wrist ICD-9-CM Diagnosis 814.16 Open fracture of trapezium bone (larger multangular) of wrist ICD-9-CM Diagnosis 814.17 Open fracture of trapezioid bone (smaller multangular) of wrist ICD-9-CM Diagnosis 814.18 Open fracture of hamate (unciform) bone of wrist ICD-9-CM Diagnosis 814.19 Open fracture of other bone of wrist ICD-9-CM Diagnosis 815 Fracture of metacarpal bone(s) ICD-9-CM Diagnosis	814.00	Unspecified closed fracture of carpal bone	ICD-9-CM	Diagnosis
814.03Closed fracture of triquetral (cuneiform) bone of wristICD-9-CMDiagnosis814.04Closed fracture of pisiform bone of wristICD-9-CMDiagnosis814.05Closed fracture of trapezium bone (larger multangular) of wristICD-9-CMDiagnosis814.06Closed fracture of trapezoid bone (smaller multangular) of wristICD-9-CMDiagnosis814.07Closed fracture of capitate bone (os magnum) of wristICD-9-CMDiagnosis814.08Closed fracture of hamate (unciform) bone of wristICD-9-CMDiagnosis814.09Closed fracture of other bone of wristICD-9-CMDiagnosis814.1Open fractures of carpal bonesICD-9-CMDiagnosis814.10Unspecified open fracture of carpal boneICD-9-CMDiagnosis814.11Open fracture of navicular (scaphoid) bone of wristICD-9-CMDiagnosis814.12Open fracture of lunate (semilunar) bone of wristICD-9-CMDiagnosis814.13Open fracture of triquetral (cuneiform) bone of wristICD-9-CMDiagnosis814.14Open fracture of pisiform bone of wristICD-9-CMDiagnosis814.15Open fracture of trapezium bone (larger multangular) of wristICD-9-CMDiagnosis814.16Open fracture of trapezoid bone (smaller multangular) of wristICD-9-CMDiagnosis814.18Open fracture of hamate (unciform) bone of wristICD-9-CMDiagnosis814.19Open fracture of other bone of wristICD-9-CMDiagnosis815.Fracture of metacarpal bone(s	814.01	Closed fracture of navicular (scaphoid) bone of wrist	ICD-9-CM	Diagnosis
814.04Closed fracture of pisiform bone of wristICD-9-CMDiagnosis814.05Closed fracture of trapezium bone (larger multangular) of wristICD-9-CMDiagnosis814.06Closed fracture of trapezoid bone (smaller multangular) of wristICD-9-CMDiagnosis814.07Closed fracture of capitate bone (os magnum) of wristICD-9-CMDiagnosis814.08Closed fracture of hamate (unciform) bone of wristICD-9-CMDiagnosis814.09Closed fracture of other bone of wristICD-9-CMDiagnosis814.1Open fractures of carpal bonesICD-9-CMDiagnosis814.10Unspecified open fracture of carpal boneICD-9-CMDiagnosis814.11Open fracture of navicular (scaphoid) bone of wristICD-9-CMDiagnosis814.12Open fracture of lunate (semilunar) bone of wristICD-9-CMDiagnosis814.13Open fracture of triquetral (cuneiform) bone of wristICD-9-CMDiagnosis814.14Open fracture of pisiform bone of wristICD-9-CMDiagnosis814.15Open fracture of trapezium bone (larger multangular) of wristICD-9-CMDiagnosis814.16Open fracture of trapezoid bone (smaller multangular) of wristICD-9-CMDiagnosis814.18Open fracture of hamate (unciform) bone of wristICD-9-CMDiagnosis814.19Open fracture of other bone of wristICD-9-CMDiagnosis815.0Closed fracture of metacarpal bone(s)ICD-9-CMDiagnosis	814.02	Closed fracture of lunate (semilunar) bone of wrist	ICD-9-CM	Diagnosis
814.05Closed fracture of trapezium bone (larger multangular) of wristICD-9-CMDiagnosis814.06Closed fracture of trapezoid bone (smaller multangular) of wristICD-9-CMDiagnosis814.07Closed fracture of capitate bone (os magnum) of wristICD-9-CMDiagnosis814.08Closed fracture of hamate (unciform) bone of wristICD-9-CMDiagnosis814.09Closed fracture of other bone of wristICD-9-CMDiagnosis814.1Open fractures of carpal bonesICD-9-CMDiagnosis814.10Unspecified open fracture of carpal boneICD-9-CMDiagnosis814.11Open fracture of navicular (scaphoid) bone of wristICD-9-CMDiagnosis814.12Open fracture of lunate (semilunar) bone of wristICD-9-CMDiagnosis814.13Open fracture of triquetral (cuneiform) bone of wristICD-9-CMDiagnosis814.14Open fracture of pisiform bone of wristICD-9-CMDiagnosis814.15Open fracture of trapezium bone (larger multangular) of wristICD-9-CMDiagnosis814.16Open fracture of trapezoid bone (smaller multangular) of wristICD-9-CMDiagnosis814.17Open fracture of capitate bone (os magnum) of wristICD-9-CMDiagnosis814.18Open fracture of hamate (unciform) bone of wristICD-9-CMDiagnosis814.19Open fracture of other bone of wristICD-9-CMDiagnosis815Fracture of metacarpal bone(s)ICD-9-CMDiagnosis815.0Closed fracture of metacarpal bonesIC	814.03	Closed fracture of triquetral (cuneiform) bone of wrist	ICD-9-CM	Diagnosis
814.06 Closed fracture of trapezoid bone (smaller multangular) of wrist ICD-9-CM Diagnosis 814.07 Closed fracture of capitate bone (os magnum) of wrist ICD-9-CM Diagnosis 814.08 Closed fracture of hamate (unciform) bone of wrist ICD-9-CM Diagnosis 814.09 Closed fracture of other bone of wrist ICD-9-CM Diagnosis 814.1 Open fractures of carpal bones ICD-9-CM Diagnosis 814.1 Open fracture of navicular (scaphoid) bone of wrist ICD-9-CM Diagnosis 814.11 Open fracture of navicular (scaphoid) bone of wrist ICD-9-CM Diagnosis 814.12 Open fracture of lunate (semilunar) bone of wrist ICD-9-CM Diagnosis 814.13 Open fracture of triquetral (cuneiform) bone of wrist ICD-9-CM Diagnosis 814.14 Open fracture of pisiform bone of wrist ICD-9-CM Diagnosis 814.15 Open fracture of trapezium bone (larger multangular) of wrist ICD-9-CM Diagnosis 814.16 Open fracture of trapezium bone (smaller multangular) of wrist ICD-9-CM Diagnosis 814.17 Open fracture of capitate bone (os magnum) of wrist ICD-9-CM Diagnosis 814.18 Open fracture of hamate (unciform) bone of wrist ICD-9-CM Diagnosis 814.19 Open fracture of other bone of wrist ICD-9-CM Diagnosis 815 Fracture of metacarpal bone(s) ICD-9-CM Diagnosis 815 Fracture of metacarpal bones	814.04	Closed fracture of pisiform bone of wrist	ICD-9-CM	Diagnosis
814.07Closed fracture of capitate bone (os magnum) of wristICD-9-CMDiagnosis814.08Closed fracture of hamate (unciform) bone of wristICD-9-CMDiagnosis814.09Closed fracture of other bone of wristICD-9-CMDiagnosis814.1Open fractures of carpal bonesICD-9-CMDiagnosis814.10Unspecified open fracture of carpal boneICD-9-CMDiagnosis814.11Open fracture of navicular (scaphoid) bone of wristICD-9-CMDiagnosis814.12Open fracture of lunate (semilunar) bone of wristICD-9-CMDiagnosis814.13Open fracture of triquetral (cuneiform) bone of wristICD-9-CMDiagnosis814.14Open fracture of pisiform bone of wristICD-9-CMDiagnosis814.15Open fracture of trapezium bone (larger multangular) of wristICD-9-CMDiagnosis814.16Open fracture of trapezoid bone (smaller multangular) of wristICD-9-CMDiagnosis814.17Open fracture of capitate bone (os magnum) of wristICD-9-CMDiagnosis814.18Open fracture of hamate (unciform) bone of wristICD-9-CMDiagnosis814.19Open fracture of other bone of wristICD-9-CMDiagnosis815Fracture of metacarpal bone(s)ICD-9-CMDiagnosis815.0Closed fracture of metacarpal bonesICD-9-CMDiagnosis	814.05	Closed fracture of trapezium bone (larger multangular) of wrist	ICD-9-CM	Diagnosis
814.08Closed fracture of hamate (unciform) bone of wristICD-9-CMDiagnosis814.09Closed fracture of other bone of wristICD-9-CMDiagnosis814.1Open fractures of carpal bonesICD-9-CMDiagnosis814.10Unspecified open fracture of carpal boneICD-9-CMDiagnosis814.11Open fracture of navicular (scaphoid) bone of wristICD-9-CMDiagnosis814.12Open fracture of lunate (semilunar) bone of wristICD-9-CMDiagnosis814.13Open fracture of triquetral (cuneiform) bone of wristICD-9-CMDiagnosis814.14Open fracture of pisiform bone of wristICD-9-CMDiagnosis814.15Open fracture of trapezium bone (larger multangular) of wristICD-9-CMDiagnosis814.16Open fracture of trapezoid bone (smaller multangular) of wristICD-9-CMDiagnosis814.17Open fracture of capitate bone (os magnum) of wristICD-9-CMDiagnosis814.18Open fracture of hamate (unciform) bone of wristICD-9-CMDiagnosis814.19Open fracture of other bone of wristICD-9-CMDiagnosis815Fracture of metacarpal bone(s)ICD-9-CMDiagnosis815.0Closed fracture of metacarpal bonesICD-9-CMDiagnosis	814.06	Closed fracture of trapezoid bone (smaller multangular) of wrist	ICD-9-CM	Diagnosis
814.09Closed fracture of other bone of wristICD-9-CMDiagnosis814.1Open fractures of carpal bonesICD-9-CMDiagnosis814.10Unspecified open fracture of carpal boneICD-9-CMDiagnosis814.11Open fracture of navicular (scaphoid) bone of wristICD-9-CMDiagnosis814.12Open fracture of lunate (semilunar) bone of wristICD-9-CMDiagnosis814.13Open fracture of triquetral (cuneiform) bone of wristICD-9-CMDiagnosis814.14Open fracture of pisiform bone of wristICD-9-CMDiagnosis814.15Open fracture of trapezium bone (larger multangular) of wristICD-9-CMDiagnosis814.16Open fracture of trapezoid bone (smaller multangular) of wristICD-9-CMDiagnosis814.17Open fracture of capitate bone (os magnum) of wristICD-9-CMDiagnosis814.18Open fracture of hamate (unciform) bone of wristICD-9-CMDiagnosis814.19Open fracture of other bone of wristICD-9-CMDiagnosis815Fracture of metacarpal bone(s)ICD-9-CMDiagnosis815.0Closed fracture of metacarpal bonesICD-9-CMDiagnosis	814.07	Closed fracture of capitate bone (os magnum) of wrist	ICD-9-CM	Diagnosis
814.1 Open fractures of carpal bones  814.10 Unspecified open fracture of carpal bone  814.11 Open fracture of navicular (scaphoid) bone of wrist  814.12 Open fracture of lunate (semilunar) bone of wrist  814.13 Open fracture of triquetral (cuneiform) bone of wrist  814.14 Open fracture of pisiform bone of wrist  814.15 Open fracture of trapezium bone (larger multangular) of wrist  814.16 Open fracture of trapezium bone (smaller multangular) of wrist  814.17 Open fracture of capitate bone (os magnum) of wrist  814.18 Open fracture of hamate (unciform) bone of wrist  814.19 Open fracture of other bone of wrist  815 Fracture of metacarpal bones  815.0 Closed fracture of metacarpal bones  ICD-9-CM  Diagnosis  ICD-9-CM  Diagnosis  ICD-9-CM  Diagnosis  ICD-9-CM  Diagnosis	814.08	Closed fracture of hamate (unciform) bone of wrist	ICD-9-CM	Diagnosis
814.10Unspecified open fracture of carpal boneICD-9-CMDiagnosis814.11Open fracture of navicular (scaphoid) bone of wristICD-9-CMDiagnosis814.12Open fracture of lunate (semilunar) bone of wristICD-9-CMDiagnosis814.13Open fracture of triquetral (cuneiform) bone of wristICD-9-CMDiagnosis814.14Open fracture of pisiform bone of wristICD-9-CMDiagnosis814.15Open fracture of trapezium bone (larger multangular) of wristICD-9-CMDiagnosis814.16Open fracture of trapezoid bone (smaller multangular) of wristICD-9-CMDiagnosis814.17Open fracture of capitate bone (os magnum) of wristICD-9-CMDiagnosis814.18Open fracture of hamate (unciform) bone of wristICD-9-CMDiagnosis814.19Open fracture of other bone of wristICD-9-CMDiagnosis815Fracture of metacarpal bone(s)ICD-9-CMDiagnosis815.0Closed fracture of metacarpal bonesICD-9-CMDiagnosis	814.09	Closed fracture of other bone of wrist	ICD-9-CM	Diagnosis
814.11 Open fracture of navicular (scaphoid) bone of wrist ICD-9-CM Diagnosis 814.12 Open fracture of lunate (semilunar) bone of wrist ICD-9-CM Diagnosis 814.13 Open fracture of triquetral (cuneiform) bone of wrist ICD-9-CM Diagnosis 814.14 Open fracture of pisiform bone of wrist ICD-9-CM Diagnosis 814.15 Open fracture of trapezium bone (larger multangular) of wrist ICD-9-CM Diagnosis 814.16 Open fracture of trapezoid bone (smaller multangular) of wrist ICD-9-CM Diagnosis 814.17 Open fracture of capitate bone (os magnum) of wrist ICD-9-CM Diagnosis 814.18 Open fracture of hamate (unciform) bone of wrist ICD-9-CM Diagnosis 814.19 Open fracture of other bone of wrist ICD-9-CM Diagnosis 815 Fracture of metacarpal bone(s) ICD-9-CM Diagnosis 815.0 Closed fracture of metacarpal bones	814.1	Open fractures of carpal bones	ICD-9-CM	Diagnosis
814.12Open fracture of lunate (semilunar) bone of wristICD-9-CMDiagnosis814.13Open fracture of triquetral (cuneiform) bone of wristICD-9-CMDiagnosis814.14Open fracture of pisiform bone of wristICD-9-CMDiagnosis814.15Open fracture of trapezium bone (larger multangular) of wristICD-9-CMDiagnosis814.16Open fracture of trapezoid bone (smaller multangular) of wristICD-9-CMDiagnosis814.17Open fracture of capitate bone (os magnum) of wristICD-9-CMDiagnosis814.18Open fracture of hamate (unciform) bone of wristICD-9-CMDiagnosis814.19Open fracture of other bone of wristICD-9-CMDiagnosis815Fracture of metacarpal bone(s)ICD-9-CMDiagnosis815.0Closed fracture of metacarpal bonesICD-9-CMDiagnosis	814.10	Unspecified open fracture of carpal bone	ICD-9-CM	Diagnosis
814.13Open fracture of triquetral (cuneiform) bone of wristICD-9-CMDiagnosis814.14Open fracture of pisiform bone of wristICD-9-CMDiagnosis814.15Open fracture of trapezium bone (larger multangular) of wristICD-9-CMDiagnosis814.16Open fracture of trapezoid bone (smaller multangular) of wristICD-9-CMDiagnosis814.17Open fracture of capitate bone (os magnum) of wristICD-9-CMDiagnosis814.18Open fracture of hamate (unciform) bone of wristICD-9-CMDiagnosis814.19Open fracture of other bone of wristICD-9-CMDiagnosis815Fracture of metacarpal bone(s)ICD-9-CMDiagnosis815.0Closed fracture of metacarpal bonesICD-9-CMDiagnosis	814.11	Open fracture of navicular (scaphoid) bone of wrist	ICD-9-CM	Diagnosis
814.14Open fracture of pisiform bone of wristICD-9-CMDiagnosis814.15Open fracture of trapezium bone (larger multangular) of wristICD-9-CMDiagnosis814.16Open fracture of trapezoid bone (smaller multangular) of wristICD-9-CMDiagnosis814.17Open fracture of capitate bone (os magnum) of wristICD-9-CMDiagnosis814.18Open fracture of hamate (unciform) bone of wristICD-9-CMDiagnosis814.19Open fracture of other bone of wristICD-9-CMDiagnosis815Fracture of metacarpal bone(s)ICD-9-CMDiagnosis815.0Closed fracture of metacarpal bonesICD-9-CMDiagnosis	814.12	Open fracture of lunate (semilunar) bone of wrist	ICD-9-CM	Diagnosis
814.15Open fracture of trapezium bone (larger multangular) of wristICD-9-CMDiagnosis814.16Open fracture of trapezoid bone (smaller multangular) of wristICD-9-CMDiagnosis814.17Open fracture of capitate bone (os magnum) of wristICD-9-CMDiagnosis814.18Open fracture of hamate (unciform) bone of wristICD-9-CMDiagnosis814.19Open fracture of other bone of wristICD-9-CMDiagnosis815Fracture of metacarpal bone(s)ICD-9-CMDiagnosis815.0Closed fracture of metacarpal bonesICD-9-CMDiagnosis	814.13	Open fracture of triquetral (cuneiform) bone of wrist	ICD-9-CM	Diagnosis
814.16Open fracture of trapezoid bone (smaller multangular) of wristICD-9-CMDiagnosis814.17Open fracture of capitate bone (os magnum) of wristICD-9-CMDiagnosis814.18Open fracture of hamate (unciform) bone of wristICD-9-CMDiagnosis814.19Open fracture of other bone of wristICD-9-CMDiagnosis815Fracture of metacarpal bone(s)ICD-9-CMDiagnosis815.0Closed fracture of metacarpal bonesICD-9-CMDiagnosis	814.14	Open fracture of pisiform bone of wrist	ICD-9-CM	Diagnosis
814.17Open fracture of capitate bone (os magnum) of wristICD-9-CMDiagnosis814.18Open fracture of hamate (unciform) bone of wristICD-9-CMDiagnosis814.19Open fracture of other bone of wristICD-9-CMDiagnosis815Fracture of metacarpal bone(s)ICD-9-CMDiagnosis815.0Closed fracture of metacarpal bonesICD-9-CMDiagnosis	814.15	Open fracture of trapezium bone (larger multangular) of wrist	ICD-9-CM	Diagnosis
814.18Open fracture of hamate (unciform) bone of wristICD-9-CMDiagnosis814.19Open fracture of other bone of wristICD-9-CMDiagnosis815Fracture of metacarpal bone(s)ICD-9-CMDiagnosis815.0Closed fracture of metacarpal bonesICD-9-CMDiagnosis	814.16	Open fracture of trapezoid bone (smaller multangular) of wrist	ICD-9-CM	Diagnosis
814.19Open fracture of other bone of wristICD-9-CMDiagnosis815Fracture of metacarpal bone(s)ICD-9-CMDiagnosis815.0Closed fracture of metacarpal bonesICD-9-CMDiagnosis	814.17	Open fracture of capitate bone (os magnum) of wrist	ICD-9-CM	Diagnosis
Fracture of metacarpal bone(s) ICD-9-CM Diagnosis Closed fracture of metacarpal bones ICD-9-CM Diagnosis	814.18	Open fracture of hamate (unciform) bone of wrist	ICD-9-CM	Diagnosis
815.0 Closed fracture of metacarpal bones ICD-9-CM Diagnosis	814.19	Open fracture of other bone of wrist	ICD-9-CM	Diagnosis
815.0 Closed fracture of metacarpal bones ICD-9-CM Diagnosis	815	Fracture of metacarpal bone(s)	ICD-9-CM	Diagnosis
815.00 Closed fracture of metacarpal bone(s), site unspecified ICD-9-CM Diagnosis	815.0	Closed fracture of metacarpal bones	ICD-9-CM	Diagnosis
	815.00	Closed fracture of metacarpal bone(s), site unspecified	ICD-9-CM	Diagnosis

cder\_mpl2r\_wp011 Page 201 of 259



Appendix F. List of International Classification of Diseases, Ninth Revision, Clinical Modification (ICD-9-CM), Current Procedural Terminology, Fourth Edition (CPT-4, Category I-III), and Healthcare Common Procedure Coding System (HCPCS) Diagnosis and Procedure Codes Used to Define Covariates and Subgroup Criteria in this Report

Code	Description	Code Type	Code Category
815.01	Closed fracture of base of thumb (first) metacarpal bone(s)	ICD-9-CM	Diagnosis
815.02	Closed fracture of base of other metacarpal bone(s)	ICD-9-CM	Diagnosis
815.03	Closed fracture of shaft of metacarpal bone(s)	ICD-9-CM	Diagnosis
815.04	Closed fracture of neck of metacarpal bone(s)	ICD-9-CM	Diagnosis
815.09	Closed fracture of multiple sites of metacarpus	ICD-9-CM	Diagnosis
815.1	Open fracture of metacarpal bones	ICD-9-CM	Diagnosis
815.10	Open fracture of metacarpal bone(s), site unspecified	ICD-9-CM	Diagnosis
815.11	Open fracture of base of thumb (first) metacarpal bone(s)	ICD-9-CM	Diagnosis
815.12	Open fracture of base of other metacarpal bone(s)	ICD-9-CM	Diagnosis
815.13	Open fracture of shaft of metacarpal bone(s)	ICD-9-CM	Diagnosis
815.14	Open fracture of neck of metacarpal bone(s)	ICD-9-CM	Diagnosis
815.19	Open fracture of multiple sites of metacarpus	ICD-9-CM	Diagnosis
818	III-defined fractures of upper limb	ICD-9-CM	Diagnosis
818.0	III-defined closed fractures of upper limb	ICD-9-CM	Diagnosis
818.1	III-defined open fractures of upper limb	ICD-9-CM	Diagnosis
819	Multiple fractures involving both upper limbs, and upper limb with rib(s) and sternum	ICD-9-CM	Diagnosis
819.0	Multiple closed fractures involving both upper limbs, and upper limb with rib(s) and sternum	ICD-9-CM	Diagnosis
819.1	Multiple open fractures involving both upper limbs, and upper limb with rib(s) and sternum	ICD-9-CM	Diagnosis
820	Fracture of neck of femur	ICD-9-CM	Diagnosis
820.0	Closed transcervical fracture	ICD-9-CM	Diagnosis
820.00	Closed fracture of unspecified intracapsular section of neck of femur	ICD-9-CM	Diagnosis
820.01	Closed fracture of epiphysis (separation) (upper) of neck of femur	ICD-9-CM	Diagnosis
820.02	Closed fracture of midcervical section of femur	ICD-9-CM	Diagnosis
820.03	Closed fracture of base of neck of femur	ICD-9-CM	Diagnosis
820.09	Other closed transcervical fracture of femur	ICD-9-CM	Diagnosis
820.1	Open transcervical fracture	ICD-9-CM	Diagnosis
820.10	Open fracture of unspecified intracapsular section of neck of femur	ICD-9-CM	Diagnosis
820.11	Open fracture of epiphysis (separation) (upper) of neck of femur	ICD-9-CM	Diagnosis
820.12	Open fracture of midcervical section of femur	ICD-9-CM	Diagnosis
820.13	Open fracture of base of neck of femur	ICD-9-CM	Diagnosis
820.19	Other open transcervical fracture of femur	ICD-9-CM	Diagnosis
820.2	Closed pertrochanteric fracture of femur	ICD-9-CM	Diagnosis
820.20	Closed fracture of unspecified trochanteric section of femur	ICD-9-CM	Diagnosis
820.21	Closed fracture of intertrochanteric section of femur	ICD-9-CM	Diagnosis
820.22	Closed fracture of subtrochanteric section of femur	ICD-9-CM	Diagnosis
820.3	Open pertrochanteric fracture of femur	ICD-9-CM	Diagnosis
820.30	Open fracture of unspecified trochanteric section of femur	ICD-9-CM	Diagnosis
820.31	Open fracture of intertrochanteric section of femur	ICD-9-CM	Diagnosis
820.32	Open fracture of subtrochanteric section of femur	ICD-9-CM	Diagnosis

cder\_mpl2r\_wp011 Page 202 of 259



Appendix F. List of International Classification of Diseases, Ninth Revision, Clinical Modification (ICD-9-CM), Current Procedural Terminology, Fourth Edition (CPT-4, Category I-III), and Healthcare Common Procedure Coding System (HCPCS) Diagnosis and Procedure Codes Used to Define Covariates and Subgroup Criteria in this Report

820.8         Closed fracture of unspecified part of neck of femur         ICD-9-CM         Diagnosis           820.9         Open fracture of unspecified part of neck of femur         ICD-9-CM         Diagnosis           821.         Fracture of other and unspecified part of femur         ICD-9-CM         Diagnosis           821.0         Closed fracture of shaft or unspecified part of femur         ICD-9-CM         Diagnosis           821.01         Closed fracture of shaft or unspecified part of femur         ICD-9-CM         Diagnosis           821.1         Open fracture of shaft or unspecified part of femur         ICD-9-CM         Diagnosis           821.1.1         Open fracture of shaft of femur         ICD-9-CM         Diagnosis           821.1.2         Open fracture of shaft of femur         ICD-9-CM         Diagnosis           821.1.2         Closed fracture of lower end of femur         ICD-9-CM         Diagnosis           821.2.2         Closed fracture of lower end of femur         ICD-9-CM         Diagnosis           821.2.2         Closed fracture of lower end of femur         ICD-9-CM         Diagnosis           821.2.3         Closed supracondylar fracture of femur         ICD-9-CM         Diagnosis           821.2.3         Open fracture of lower end of femur         ICD-9-CM         Diagnosis	Code	Description	Code Type	Code Category
821     Fracture of other and unspecified parts of femur     ICD-9-CM     Diagnosis       821.00     Closed fracture of shaft or unspecified part of femur     ICD-9-CM     Diagnosis       821.01     Closed fracture of unspecified part of femur     ICD-9-CM     Diagnosis       821.01     Closed fracture of shaft of femur     ICD-9-CM     Diagnosis       821.11     Open fracture of shaft of remur     ICD-9-CM     Diagnosis       821.11     Open fracture of shaft of femur     ICD-9-CM     Diagnosis       821.2.1     Closed fracture of lower end of femur     ICD-9-CM     Diagnosis       821.2.2     Closed fracture of unspecified part of lower end of femur     ICD-9-CM     Diagnosis       821.2.2     Closed fracture of unspecified part of lower end of femur     ICD-9-CM     Diagnosis       821.2.2     Closed fracture of lower epiphysis of femur     ICD-9-CM     Diagnosis       821.2.3     Closed supracondylar fracture of femur     ICD-9-CM     Diagnosis       821.2.3     Open fracture of lower end of femur     ICD-9-CM     Diagnosis       821.3.3     Open fracture of lower end of femur     ICD-9-CM     Diagnosis       821.3.3     Open fracture of lower end of femur     ICD-9-CM     Diagnosis       821.3.1     Open fracture of lower end of femur     ICD-9-CM     Diagnosis       8	820.8	Closed fracture of unspecified part of neck of femur	ICD-9-CM	Diagnosis
821.0         Closed fracture of shaft or unspecified part of femur         ICD-9-CM         Diagnosis           821.00         Closed fracture of shaft of femur         ICD-9-CM         Diagnosis           821.1         Open fracture of shaft of remur         ICD-9-CM         Diagnosis           821.1         Open fracture of shaft of remur         ICD-9-CM         Diagnosis           821.10         Open fracture of unspecified part of femur         ICD-9-CM         Diagnosis           821.10         Open fracture of shaft of femur         ICD-9-CM         Diagnosis           821.12         Closed fracture of shaft of femur         ICD-9-CM         Diagnosis           821.20         Closed fracture of unspecified part of lower end of femur         ICD-9-CM         Diagnosis           821.21         Closed fracture of lower end condyle         ICD-9-CM         Diagnosis           821.22         Closed fracture of lower end of femur         ICD-9-CM         Diagnosis           821.23         Closed fracture of lower end of femur         ICD-9-CM         Diagnosis           821.29         Other closed fracture of lower end of femur         ICD-9-CM         Diagnosis           821.30         Open fracture of lower end of femur         ICD-9-CM         Diagnosis           821.31         Open fracture of uper	820.9	Open fracture of unspecified part of neck of femur	ICD-9-CM	Diagnosis
821.00         Closed fracture of unspecified part of femur         ICD-9-CM         Diagnosis           821.01         Closed fracture of shaft of femur         ICD-9-CM         Diagnosis           821.10         Open fracture of shaft or unspecified part of femur         ICD-9-CM         Diagnosis           821.11         Open fracture of unspecified part of femur         ICD-9-CM         Diagnosis           821.21         Closed fracture of lower end of femur         ICD-9-CM         Diagnosis           821.22         Closed fracture of unspecified part of lower end of femur         ICD-9-CM         Diagnosis           821.22         Closed fracture of femoral condyle         ICD-9-CM         Diagnosis           821.22         Closed fracture of lower end of femur         ICD-9-CM         Diagnosis           821.23         Closed supracondylar fracture of femur         ICD-9-CM         Diagnosis           821.29         Other closed fracture of lower end of femur         ICD-9-CM         Diagnosis           821.30         Open fracture of unspecified part of lower end of femur         ICD-9-CM         Diagnosis           821.31         Open fracture of unspecified part of lower end of femur         ICD-9-CM         Diagnosis           821.32         Open fracture of lower epiphysis of femur         ICD-9-CM         Diagnosis     <	821	Fracture of other and unspecified parts of femur	ICD-9-CM	Diagnosis
821.01       Closed fracture of shaft of femur       ICD-9-CM       Diagnosis         821.1       Open fracture of unspecified part of femur       ICD-9-CM       Diagnosis         821.10       Open fracture of unspecified part of femur       ICD-9-CM       Diagnosis         821.21       Closed fracture of lower end of femur       ICD-9-CM       Diagnosis         821.22       Closed fracture of lower end of femur       ICD-9-CM       Diagnosis         821.20       Closed fracture of femoral condyle       ICD-9-CM       Diagnosis         821.21       Closed fracture of lower epiphysis of femur       ICD-9-CM       Diagnosis         821.22       Closed fracture of lower end of femur       ICD-9-CM       Diagnosis         821.23       Closed fracture of lower end of femur       ICD-9-CM       Diagnosis         821.33       Open fracture of lower end of femur       ICD-9-CM       Diagnosis         821.31       Open fracture of unspecified part of lower end of femur       ICD-9-CM       Diagnosis         821.32       Open fracture of ilower end of femur       ICD-9-CM       Diagnosis         821.33       Open fracture of lower end of femur       ICD-9-CM       Diagnosis         821.33       Open supracondylar fracture of femur       ICD-9-CM       Diagnosis	821.0	Closed fracture of shaft or unspecified part of femur	ICD-9-CM	Diagnosis
821.1       Open fracture of shaft or unspecified part of femur       ICD-9-CM       Diagnosis         821.10       Open fracture of unspecified part of femur       ICD-9-CM       Diagnosis         821.11       Open fracture of shaft of femur       ICD-9-CM       Diagnosis         821.2       Closed fracture of lower end of femur       ICD-9-CM       Diagnosis         821.2.1       Closed fracture of femoral condyle       ICD-9-CM       Diagnosis         821.2.2       Closed fracture of lower epiphysis of femur       ICD-9-CM       Diagnosis         821.2.3       Closed supracondylar fracture of femur       ICD-9-CM       Diagnosis         821.2.9       Other closed fracture of lower end of femur       ICD-9-CM       Diagnosis         821.3       Open fracture of lower end of femur       ICD-9-CM       Diagnosis         821.3       Open fracture of lower end of femur       ICD-9-CM       Diagnosis         821.3       Open fracture of lower end of femur       ICD-9-CM       Diagnosis         821.3       Open fracture of femoral condyle       ICD-9-CM       Diagnosis         821.3       Open fracture of lower epiphysis of femur       ICD-9-CM       Diagnosis         821.3       Open fracture of lower epiphysis of femur       ICD-9-CM       Diagnosis         <	821.00	Closed fracture of unspecified part of femur	ICD-9-CM	Diagnosis
821.10     Open fracture of unspecified part of femur     ICD-9-CM     Diagnosis       821.11     Open fracture of shaft of femur     ICD-9-CM     Diagnosis       821.22     Closed fracture of lower end of femur     ICD-9-CM     Diagnosis       821.21     Closed fracture of emoral condyle     ICD-9-CM     Diagnosis       821.22     Closed fracture of lower epiphysis of femur     ICD-9-CM     Diagnosis       821.23     Closed supracondylar fracture of femur     ICD-9-CM     Diagnosis       821.29     Other closed fracture of lower end of femur     ICD-9-CM     Diagnosis       821.31     Open fracture of lower end of femur     ICD-9-CM     Diagnosis       821.32     Open fracture of unspecified part of lower end of femur     ICD-9-CM     Diagnosis       821.33     Open fracture of unspecified part of lower end of femur     ICD-9-CM     Diagnosis       821.31     Open fracture of lower end of femur     ICD-9-CM     Diagnosis       821.32     Open fracture of lower end of femur     ICD-9-CM     Diagnosis       821.33     Open supracondylar fracture of femur     ICD-9-CM     Diagnosis       821.33     Open fracture of patella     ICD-9-CM     Diagnosis       821.34     Open fracture of patella     ICD-9-CM     Diagnosis       822.2     Fracture of patella     I	821.01	Closed fracture of shaft of femur	ICD-9-CM	Diagnosis
821.11     Open fracture of shaft of femur     ICD-9-CM     Diagnosis       821.2     Closed fracture of lower end of femur     ICD-9-CM     Diagnosis       821.2.0     Closed fracture of unspecified part of lower end of femur     ICD-9-CM     Diagnosis       821.2.1     Closed fracture of femoral condyle     ICD-9-CM     Diagnosis       821.2.2     Closed supracondylar fracture of femur     ICD-9-CM     Diagnosis       821.2.3     Olther closed fracture of lower end of femur     ICD-9-CM     Diagnosis       821.3.3     Open fracture of lower end of femur     ICD-9-CM     Diagnosis       821.3.3     Open fracture of unspecified part of lower end of femur     ICD-9-CM     Diagnosis       821.3.1     Open fracture of unspecified part of lower end of femur     ICD-9-CM     Diagnosis       821.3.2     Open fracture of femoral condyle     ICD-9-CM     Diagnosis       821.3.3     Open fracture of femoral condyle     ICD-9-CM     Diagnosis       821.3.2     Open fracture of lower epiphysis of femur     ICD-9-CM     Diagnosis       821.3.3     Open fracture of lower epiphysis of femur     ICD-9-CM     Diagnosis       821.3.1     Open fracture of patella     ICD-9-CM     Diagnosis       822.2     Fracture of patella     ICD-9-CM     Diagnosis       823.1     Closed fracture	821.1	Open fracture of shaft or unspecified part of femur	ICD-9-CM	Diagnosis
821.2       Closed fracture of lower end of femur       ICD-9-CM       Diagnosis         821.20       Closed fracture of unspecified part of lower end of femur       ICD-9-CM       Diagnosis         821.21       Closed fracture of lower epiphysis of femur       ICD-9-CM       Diagnosis         821.22       Closed supracondylar fracture of femur       ICD-9-CM       Diagnosis         821.29       Other closed fracture of lower end of femur       ICD-9-CM       Diagnosis         821.30       Open fracture of lower end of femur       ICD-9-CM       Diagnosis         821.31       Open fracture of unspecified part of lower end of femur       ICD-9-CM       Diagnosis         821.32       Open fracture of femoral condyle       ICD-9-CM       Diagnosis         821.32       Open fracture of lower epiphysis of femur       ICD-9-CM       Diagnosis         821.32       Open fracture of lower end of femur       ICD-9-CM       Diagnosis         821.33       Open fracture of lower end of femur       ICD-9-CM       Diagnosis         821.39       Other open fracture of lower end of femur       ICD-9-CM       Diagnosis         822.4       Fracture of patella       ICD-9-CM       Diagnosis         822.5       Fracture of patella       ICD-9-CM       Diagnosis         823.	821.10	Open fracture of unspecified part of femur	ICD-9-CM	Diagnosis
821.20       Closed fracture of unspecified part of lower end of femur       ICD-9-CM       Diagnosis         821.21       Closed fracture of femoral condyle       ICD-9-CM       Diagnosis         821.22       Closed fracture of lower epiphysis of femur       ICD-9-CM       Diagnosis         821.23       Closed supracondylar fracture of femur       ICD-9-CM       Diagnosis         821.30       Open fracture of lower end of femur       ICD-9-CM       Diagnosis         821.31       Open fracture of unspecified part of lower end of femur       ICD-9-CM       Diagnosis         821.32       Open fracture of unspecified part of lower end of femur       ICD-9-CM       Diagnosis         821.33       Open fracture of lower epiphysis of femur       ICD-9-CM       Diagnosis         821.32       Open fracture of lower epiphysis of femur       ICD-9-CM       Diagnosis         821.33       Open supracondylar fracture of femur       ICD-9-CM       Diagnosis         821.39       Other open fracture of lower end of femur       ICD-9-CM       Diagnosis         821.39       Other open fracture of patella       ICD-9-CM       Diagnosis         822.0       Closed fracture of patella       ICD-9-CM       Diagnosis         823.1       Open fracture of upper end of tibia and fibula       ICD-9-CM <td< td=""><td>821.11</td><td>Open fracture of shaft of femur</td><td>ICD-9-CM</td><td>Diagnosis</td></td<>	821.11	Open fracture of shaft of femur	ICD-9-CM	Diagnosis
821.21       Closed fracture of lower epiphysis of femur       ICD-9-CM       Diagnosis         821.22       Closed supracondylar fracture of femur       ICD-9-CM       Diagnosis         821.23       Other closed fracture of lower end of femur       ICD-9-CM       Diagnosis         821.29       Other closed fracture of lower end of femur       ICD-9-CM       Diagnosis         821.30       Open fracture of unspecified part of lower end of femur       ICD-9-CM       Diagnosis         821.31       Open fracture of femoral condyle       ICD-9-CM       Diagnosis         821.32       Open fracture of lower epiphysis of femur       ICD-9-CM       Diagnosis         821.33       Open supracondylar fracture of femur       ICD-9-CM       Diagnosis         821.39       Other open fracture of lower end of femur       ICD-9-CM       Diagnosis         822.0       Closed fracture of patella       ICD-9-CM       Diagnosis         822.1       Open fracture of patella       ICD-9-CM       Diagnosis         823.0       Closed fracture of upper end of tibia and fibula       ICD-9-CM       Diagnosis         823.1       Open fracture of upper end of fibula       ICD-9-CM       Diagnosis         823.01       Closed fracture of upper end of fibula       ICD-9-CM       Diagnosis	821.2	Closed fracture of lower end of femur	ICD-9-CM	Diagnosis
821.22Closed fracture of lower epiphysis of femurICD-9-CMDiagnosis821.23Closed supracondylar fracture of femurICD-9-CMDiagnosis821.29Other closed fracture of lower end of femurICD-9-CMDiagnosis821.30Open fracture of lower end of femurICD-9-CMDiagnosis821.31Open fracture of lower end of femurICD-9-CMDiagnosis821.32Open fracture of femoral condyleICD-9-CMDiagnosis821.32Open fracture of lower epiphysis of femurICD-9-CMDiagnosis821.33Open supracondylar fracture of femurICD-9-CMDiagnosis821.39Other open fracture of lower end of femurICD-9-CMDiagnosis822Fracture of patellaICD-9-CMDiagnosis822.0Closed fracture of patellaICD-9-CMDiagnosis823.1Open fracture of patellaICD-9-CMDiagnosis823.0Closed fracture of upper end of tibia and fibulaICD-9-CMDiagnosis823.00Closed fracture of upper end of tibia and fibulaICD-9-CMDiagnosis823.01Closed fracture of upper end of fibulaICD-9-CMDiagnosis823.10Open fracture of upper end of fibia and fibulaICD-9-CMDiagnosis823.11Open fracture of upper end of fibia and fibulaICD-9-CMDiagnosis823.12Open fracture of upper end of fibia and fibulaICD-9-CMDiagnosis823.21Closed fracture of shaft of tibiaICD-9-CMDiagnosis823.22Closed frac	821.20	Closed fracture of unspecified part of lower end of femur	ICD-9-CM	Diagnosis
821.23Closed supracondylar fracture of femurICD-9-CMDiagnosis821.29Other closed fracture of lower end of femurICD-9-CMDiagnosis821.31Open fracture of lower end of femurICD-9-CMDiagnosis821.31Open fracture of uspecified part of lower end of femurICD-9-CMDiagnosis821.31Open fracture of femoral condyleICD-9-CMDiagnosis821.32Open fracture of lower epiphysis of femurICD-9-CMDiagnosis821.33Open supracondylar fracture of femurICD-9-CMDiagnosis821.39Other open fracture of lower end of femurICD-9-CMDiagnosis822.0Fracture of patellaICD-9-CMDiagnosis822.1Open fracture of patellaICD-9-CMDiagnosis822.1Open fracture of aptellaICD-9-CMDiagnosis823.0Closed fracture of upper end of tibia and fibulaICD-9-CMDiagnosis823.0Closed fracture of upper end of fibulaICD-9-CMDiagnosis823.01Closed fracture of upper end of fibulaICD-9-CMDiagnosis823.10Open fracture of upper end of fibula with tibiaICD-9-CMDiagnosis823.1Open fracture of upper end of fibula with tibiaICD-9-CMDiagnosis823.11Open fracture of upper end of fibula with tibiaICD-9-CMDiagnosis823.22Closed fracture of shaft of tibia and fibulaICD-9-CMDiagnosis823.23Closed fracture of shaft of fibula with tibiaICD-9-CMDiagnosis823	821.21	Closed fracture of femoral condyle	ICD-9-CM	Diagnosis
821.29Other closed fracture of lower end of femurICD-9-CMDiagnosis821.3Open fracture of lower end of femurICD-9-CMDiagnosis821.30Open fracture of unspecified part of lower end of femurICD-9-CMDiagnosis821.31Open fracture of femoral condyleICD-9-CMDiagnosis821.32Open fracture of lower epiphysis of femurICD-9-CMDiagnosis821.33Open supracondylar fracture of femurICD-9-CMDiagnosis821.39Other open fracture of lower end of femurICD-9-CMDiagnosis822.0Closed fracture of patellaICD-9-CMDiagnosis822.1Open fracture of patellaICD-9-CMDiagnosis823.2Fracture of tibia and fibulaICD-9-CMDiagnosis823.3Fracture of tibia and fibulaICD-9-CMDiagnosis823.0Closed fracture of upper end of tibia and fibulaICD-9-CMDiagnosis823.01Closed fracture of upper end of fibula with tibiaICD-9-CMDiagnosis823.02Closed fracture of upper end of fibula with tibiaICD-9-CMDiagnosis823.11Open fracture of upper end of fibula with tibiaICD-9-CMDiagnosis823.12Open fracture of upper end of fibulaICD-9-CMDiagnosis823.12Open fracture of shaft of tibia and fibulaICD-9-CMDiagnosis823.22Closed fracture of shaft of tibiaICD-9-CMDiagnosis823.23Closed fracture of shaft of tibiaICD-9-CMDiagnosis823.24Clo	821.22	Closed fracture of lower epiphysis of femur	ICD-9-CM	Diagnosis
821.3Open fracture of lower end of femurICD-9-CMDiagnosis821.30Open fracture of unspecified part of lower end of femurICD-9-CMDiagnosis821.31Open fracture of femoral condyleICD-9-CMDiagnosis821.32Open fracture of lower epiphysis of femurICD-9-CMDiagnosis821.33Open supracondylar fracture of femurICD-9-CMDiagnosis821.39Other open fracture of lower end of femurICD-9-CMDiagnosis822Fracture of patellaICD-9-CMDiagnosis822.0Closed fracture of patellaICD-9-CMDiagnosis822.1Open fracture of tibia and fibulaICD-9-CMDiagnosis823.0Closed fracture of upper end of tibia and fibulaICD-9-CMDiagnosis823.0Closed fracture of upper end of tibiaICD-9-CMDiagnosis823.01Closed fracture of upper end of fibulaICD-9-CMDiagnosis823.02Closed fracture of upper end of fibula with tibiaICD-9-CMDiagnosis823.10Open fracture of upper end of fibula with tibiaICD-9-CMDiagnosis823.11Open fracture of upper end of fibulaICD-9-CMDiagnosis823.12Open fracture of upper end of fibula with tibiaICD-9-CMDiagnosis823.12Open fracture of shaft of tibia and fibulaICD-9-CMDiagnosis823.22Closed fracture of shaft of tibiaICD-9-CMDiagnosis823.21Closed fracture of shaft of fibula with tibiaICD-9-CMDiagnosis823.22	821.23	Closed supracondylar fracture of femur	ICD-9-CM	Diagnosis
821.30Open fracture of unspecified part of lower end of femurICD-9-CMDiagnosis821.31Open fracture of femoral condyleICD-9-CMDiagnosis821.32Open fracture of lower epiphysis of femurICD-9-CMDiagnosis821.33Open supracondylar fracture of femurICD-9-CMDiagnosis821.39Other open fracture of lower end of femurICD-9-CMDiagnosis822Fracture of patellaICD-9-CMDiagnosis822.0Closed fracture of patellaICD-9-CMDiagnosis823.1Open fracture of patellaICD-9-CMDiagnosis823.2Fracture of tibia and fibulaICD-9-CMDiagnosis823.0Closed fracture of upper end of tibia and fibulaICD-9-CMDiagnosis823.00Closed fracture of upper end of tibiaICD-9-CMDiagnosis823.01Closed fracture of upper end of fibula with tibiaICD-9-CMDiagnosis823.10Open fracture of upper end of fibia and fibulaICD-9-CMDiagnosis823.11Open fracture of upper end of fibiaICD-9-CMDiagnosis823.12Open fracture of upper end of fibula with tibiaICD-9-CMDiagnosis823.11Open fracture of upper end of fibula with tibiaICD-9-CMDiagnosis823.22Closed fracture of shaft of tibia and fibulaICD-9-CMDiagnosis823.21Closed fracture of shaft of tibia and fibulaICD-9-CMDiagnosis823.22Closed fracture of shaft of tibia and fibulaICD-9-CMDiagnosis82	821.29	Other closed fracture of lower end of femur	ICD-9-CM	Diagnosis
821.30Open fracture of unspecified part of lower end of femurICD-9-CMDiagnosis821.31Open fracture of femoral condyleICD-9-CMDiagnosis821.32Open fracture of lower epiphysis of femurICD-9-CMDiagnosis821.33Open supracondylar fracture of femurICD-9-CMDiagnosis821.39Other open fracture of lower end of femurICD-9-CMDiagnosis822Fracture of patellaICD-9-CMDiagnosis822.0Closed fracture of patellaICD-9-CMDiagnosis822.1Open fracture of patellaICD-9-CMDiagnosis823.2Fracture of tibia and fibulaICD-9-CMDiagnosis823.0Closed fracture of upper end of tibia and fibulaICD-9-CMDiagnosis823.00Closed fracture of upper end of tibiaICD-9-CMDiagnosis823.01Closed fracture of upper end of fibula with tibiaICD-9-CMDiagnosis823.10Open fracture of upper end of fibia and fibulaICD-9-CMDiagnosis823.11Open fracture of upper end of fibiaICD-9-CMDiagnosis823.12Open fracture of upper end of fibula with tibiaICD-9-CMDiagnosis823.11Open fracture of upper end of fibula with tibiaICD-9-CMDiagnosis823.12Open fracture of shaft of tibia and fibulaICD-9-CMDiagnosis823.20Closed fracture of shaft of tibia and fibulaICD-9-CMDiagnosis823.21Closed fracture of shaft of tibia and fibulaICD-9-CMDiagnosis823.	821.3	Open fracture of lower end of femur	ICD-9-CM	
821.31Open fracture of femoral condyleICD-9-CMDiagnosis821.32Open fracture of lower epiphysis of femurICD-9-CMDiagnosis821.33Open supracondylar fracture of femurICD-9-CMDiagnosis821.39Other open fracture of lower end of femurICD-9-CMDiagnosis822Fracture of patellaICD-9-CMDiagnosis822.0Closed fracture of patellaICD-9-CMDiagnosis822.1Open fracture of patellaICD-9-CMDiagnosis823Fracture of tibia and fibulaICD-9-CMDiagnosis823.0Closed fracture of upper end of tibia and fibulaICD-9-CMDiagnosis823.00Closed fracture of upper end of fibulaICD-9-CMDiagnosis823.01Closed fracture of upper end of fibula with tibiaICD-9-CMDiagnosis823.10Open fracture of upper end of fibula with tibiaICD-9-CMDiagnosis823.11Open fracture of upper end of fibulaICD-9-CMDiagnosis823.12Open fracture of upper end of fibula with tibiaICD-9-CMDiagnosis823.12Open fracture of upper end of fibula with tibiaICD-9-CMDiagnosis823.20Closed fracture of shaft of fibia and fibulaICD-9-CMDiagnosis823.21Closed fracture of shaft of fibia with tibiaICD-9-CMDiagnosis823.22Closed fracture of shaft of fibula with tibiaICD-9-CMDiagnosis823.31Open fracture of shaft of fibula with tibiaICD-9-CMDiagnosis823.32<	821.30	Open fracture of unspecified part of lower end of femur	ICD-9-CM	
821.32Open fracture of lower epiphysis of femurICD-9-CMDiagnosis821.33Open supracondylar fracture of femurICD-9-CMDiagnosis821.39Other open fracture of lower end of femurICD-9-CMDiagnosis822Fracture of patellaICD-9-CMDiagnosis822.0Closed fracture of patellaICD-9-CMDiagnosis822.1Open fracture of patellaICD-9-CMDiagnosis823Fracture of tibia and fibulaICD-9-CMDiagnosis823.0Closed fracture of upper end of tibia and fibulaICD-9-CMDiagnosis823.00Closed fracture of upper end of fibulaICD-9-CMDiagnosis823.01Closed fracture of upper end of fibulaICD-9-CMDiagnosis823.10Open fracture of upper end of fibula with tibiaICD-9-CMDiagnosis823.11Open fracture of upper end of fibulaICD-9-CMDiagnosis823.12Open fracture of upper end of fibula with tibiaICD-9-CMDiagnosis823.12Open fracture of upper end of fibula with tibiaICD-9-CMDiagnosis823.22Closed fracture of shaft of tibia and fibulaICD-9-CMDiagnosis823.23Closed fracture of shaft of fibula with tibiaICD-9-CMDiagnosis823.21Closed fracture of shaft of fibula with tibiaICD-9-CMDiagnosis823.22Closed fracture of shaft of fibula with tibiaICD-9-CMDiagnosis823.31Open fracture of shaft of fibula with tibiaICD-9-CMDiagnosis823.32 <td>821.31</td> <td></td> <td>ICD-9-CM</td> <td></td>	821.31		ICD-9-CM	
821.39Other open fracture of lower end of femurICD-9-CMDiagnosis822Fracture of patellaICD-9-CMDiagnosis822.0Closed fracture of patellaICD-9-CMDiagnosis822.1Open fracture of patellaICD-9-CMDiagnosis823Fracture of tibia and fibulaICD-9-CMDiagnosis823.0Closed fracture of upper end of tibia and fibulaICD-9-CMDiagnosis823.00Closed fracture of upper end of fibulaICD-9-CMDiagnosis823.01Closed fracture of upper end of fibula with tibiaICD-9-CMDiagnosis823.02Closed fracture of upper end of fibula with tibiaICD-9-CMDiagnosis823.1Open fracture of upper end of fibiaICD-9-CMDiagnosis823.10Open fracture of upper end of fibiaICD-9-CMDiagnosis823.11Open fracture of upper end of fibiala with tibiaICD-9-CMDiagnosis823.12Open fracture of upper end of fibiala with tibiaICD-9-CMDiagnosis823.20Closed fracture of shaft of tibia and fibulaICD-9-CMDiagnosis823.21Closed fracture of shaft of fibulaICD-9-CMDiagnosis823.22Closed fracture of shaft of fibula with tibiaICD-9-CMDiagnosis823.31Open fracture of shaft of fibula with tibiaICD-9-CMDiagnosis823.32Open fracture of shaft of fibula with tibiaICD-9-CMDiagnosis823.31Open fracture of shaft of fibula with tibiaICD-9-CMDiagnosis823.32 </td <td>821.32</td> <td></td> <td>ICD-9-CM</td> <td></td>	821.32		ICD-9-CM	
821.39Other open fracture of lower end of femurICD-9-CMDiagnosis822Fracture of patellaICD-9-CMDiagnosis822.0Closed fracture of patellaICD-9-CMDiagnosis822.1Open fracture of patellaICD-9-CMDiagnosis823Fracture of tibia and fibulaICD-9-CMDiagnosis823.0Closed fracture of upper end of tibia and fibulaICD-9-CMDiagnosis823.00Closed fracture of upper end of fibulaICD-9-CMDiagnosis823.01Closed fracture of upper end of fibula with tibiaICD-9-CMDiagnosis823.10Open fracture of upper end of fibula with tibiaICD-9-CMDiagnosis823.11Open fracture of upper end of fibiaICD-9-CMDiagnosis823.11Open fracture of upper end of fibulaICD-9-CMDiagnosis823.12Open fracture of upper end of fibula with tibiaICD-9-CMDiagnosis823.12Open fracture of shaft of tibia and fibulaICD-9-CMDiagnosis823.20Closed fracture of shaft of tibiaICD-9-CMDiagnosis823.21Closed fracture of shaft of fibulaICD-9-CMDiagnosis823.22Closed fracture of shaft of fibula with tibiaICD-9-CMDiagnosis823.31Open fracture of shaft of fibula with tibiaICD-9-CMDiagnosis823.31Open fracture of shaft of fibula with tibiaICD-9-CMDiagnosis823.32Open fracture of shaft of fibula with tibiaICD-9-CMDiagnosis823.34Torus fract	821.33	Open supracondylar fracture of femur	ICD-9-CM	Diagnosis
822Fracture of patellaICD-9-CMDiagnosis822.0Closed fracture of patellaICD-9-CMDiagnosis822.1Open fracture of patellaICD-9-CMDiagnosis823Fracture of tibia and fibulaICD-9-CMDiagnosis823.0Closed fracture of upper end of tibia and fibulaICD-9-CMDiagnosis823.00Closed fracture of upper end of fibulaICD-9-CMDiagnosis823.01Closed fracture of upper end of fibula with tibiaICD-9-CMDiagnosis823.02Closed fracture of upper end of fibula with tibiaICD-9-CMDiagnosis823.1Open fracture of upper end of fibia and fibulaICD-9-CMDiagnosis823.10Open fracture of upper end of fibiaICD-9-CMDiagnosis823.11Open fracture of upper end of fibiala with tibiaICD-9-CMDiagnosis823.12Open fracture of upper end of fibula with tibiaICD-9-CMDiagnosis823.22Closed fracture of shaft of tibia and fibulaICD-9-CMDiagnosis823.21Closed fracture of shaft of fibulaICD-9-CMDiagnosis823.22Closed fracture of shaft of fibula with tibiaICD-9-CMDiagnosis823.33Open fracture of shaft of fibulaICD-9-CMDiagnosis823.31Open fracture of shaft of fibula with tibiaICD-9-CMDiagnosis823.32Open fracture of shaft of fibula with tibiaICD-9-CMDiagnosis823.34Open fracture of shaft of fibula with tibiaICD-9-CMDiagnosis <td>821.39</td> <td>Other open fracture of lower end of femur</td> <td>ICD-9-CM</td> <td></td>	821.39	Other open fracture of lower end of femur	ICD-9-CM	
822.0Closed fracture of patellaICD-9-CMDiagnosis822.1Open fracture of patellaICD-9-CMDiagnosis823Fracture of tibia and fibulaICD-9-CMDiagnosis823.0Closed fracture of upper end of tibia and fibulaICD-9-CMDiagnosis823.00Closed fracture of upper end of fibulaICD-9-CMDiagnosis823.01Closed fracture of upper end of fibulaICD-9-CMDiagnosis823.02Closed fracture of upper end of fibula with tibiaICD-9-CMDiagnosis823.1Open fracture of upper end of tibia and fibulaICD-9-CMDiagnosis823.10Open fracture of upper end of fibulaICD-9-CMDiagnosis823.11Open fracture of upper end of fibula with tibiaICD-9-CMDiagnosis823.12Open fracture of upper end of fibula with tibiaICD-9-CMDiagnosis823.2Closed fracture of shaft of tibia and fibulaICD-9-CMDiagnosis823.20Closed fracture of shaft of tibiaICD-9-CMDiagnosis823.21Closed fracture of shaft of fibulaICD-9-CMDiagnosis823.22Closed fracture of shaft of fibula with tibiaICD-9-CMDiagnosis823.3Open fracture of shaft of tibia and fibulaICD-9-CMDiagnosis823.30Open fracture of shaft of fibulaICD-9-CMDiagnosis823.31Open fracture of shaft of fibula with tibiaICD-9-CMDiagnosis823.32Open fracture of shaft of fibula with tibiaICD-9-CMDiagnosis823.	822		ICD-9-CM	
Fracture of tibia and fibula  CD-9-CM  Diagnosis  R23.0  Closed fracture of upper end of tibia and fibula  RCD-9-CM  Diagnosis  R23.00  Closed fracture of upper end of tibia  RCD-9-CM  Diagnosis  R23.01  Closed fracture of upper end of fibula  RCD-9-CM  Diagnosis  R23.02  Closed fracture of upper end of fibula with tibia  RCD-9-CM  Diagnosis  R23.11  Open fracture of upper end of tibia and fibula  RCD-9-CM  Diagnosis  R23.12  Open fracture of upper end of fibula  RCD-9-CM  Diagnosis  R23.12  Open fracture of upper end of fibula with tibia  RCD-9-CM  Diagnosis  R23.12  Closed fracture of shaft of tibia and fibula  RCD-9-CM  Diagnosis  R23.20  Closed fracture of shaft of fibula  RCD-9-CM  Diagnosis  R23.21  Closed fracture of shaft of fibula  RCD-9-CM  Diagnosis  R23.22  Closed fracture of shaft of fibula with tibia  RCD-9-CM  Diagnosis  R23.23  Open fracture of shaft of fibula with tibia  RCD-9-CM  Diagnosis  R23.30  Open fracture of shaft of fibula with tibia  RCD-9-CM  Diagnosis  R23.31  Open fracture of shaft of fibula  RCD-9-CM  Diagnosis  R23.31  Open fracture of shaft of fibula  RCD-9-CM  Diagnosis  R23.32  Open fracture of shaft of fibula  RCD-9-CM  Diagnosis  R23.33  Open fracture of shaft of fibula with tibia  RCD-9-CM  Diagnosis  R23.31  Open fracture of shaft of fibula with tibia  RCD-9-CM  Diagnosis  R23.32  Open fracture of shaft of fibula with tibia  RCD-9-CM  Diagnosis  R23.33  Open fracture of shaft of fibula with tibia  RCD-9-CM  Diagnosis  R23.34  Torus fracture of tibia and fibula	822.0	Closed fracture of patella	ICD-9-CM	
823Fracture of tibia and fibulaICD-9-CMDiagnosis823.0Closed fracture of upper end of tibia and fibulaICD-9-CMDiagnosis823.00Closed fracture of upper end of fibulaICD-9-CMDiagnosis823.01Closed fracture of upper end of fibula with tibiaICD-9-CMDiagnosis823.10Open fracture of upper end of tibia and fibulaICD-9-CMDiagnosis823.11Open fracture of upper end of fibulaICD-9-CMDiagnosis823.12Open fracture of upper end of fibula with tibiaICD-9-CMDiagnosis823.12Open fracture of shaft of tibia and fibulaICD-9-CMDiagnosis823.20Closed fracture of shaft of tibia and fibulaICD-9-CMDiagnosis823.21Closed fracture of shaft of fibulaICD-9-CMDiagnosis823.22Closed fracture of shaft of fibula with tibiaICD-9-CMDiagnosis823.23Open fracture of shaft of fibula with tibiaICD-9-CMDiagnosis823.33Open fracture of shaft of fibulaICD-9-CMDiagnosis823.31Open fracture of shaft of fibula with tibiaICD-9-CMDiagnosis823.31Open fracture of shaft of fibula with tibiaICD-9-CMDiagnosis823.32Open fracture of shaft of fibula with tibiaICD-9-CMDiagnosis823.32Open fracture of shaft of fibula with tibiaICD-9-CMDiagnosis823.32Open fracture of shaft of fibula with tibiaICD-9-CMDiagnosis	822.1	Open fracture of patella	ICD-9-CM	Diagnosis
823.00Closed fracture of upper end of tibiaICD-9-CMDiagnosis823.01Closed fracture of upper end of fibulaICD-9-CMDiagnosis823.02Closed fracture of upper end of fibula with tibiaICD-9-CMDiagnosis823.1Open fracture of upper end of tibia and fibulaICD-9-CMDiagnosis823.10Open fracture of upper end of fibulaICD-9-CMDiagnosis823.11Open fracture of upper end of fibula with tibiaICD-9-CMDiagnosis823.12Open fracture of upper end of fibula with tibiaICD-9-CMDiagnosis823.2Closed fracture of shaft of tibia and fibulaICD-9-CMDiagnosis823.20Closed fracture of shaft of fibulaICD-9-CMDiagnosis823.21Closed fracture of shaft of fibula with tibiaICD-9-CMDiagnosis823.22Closed fracture of shaft of fibula with tibiaICD-9-CMDiagnosis823.31Open fracture of shaft of tibia and fibulaICD-9-CMDiagnosis823.31Open fracture of shaft of fibula with tibiaICD-9-CMDiagnosis823.32Open fracture of shaft of fibula with tibiaICD-9-CMDiagnosis823.32Open fracture of shaft of fibula with tibiaICD-9-CMDiagnosis823.4Torus fracture of tibia and fibulaICD-9-CMDiagnosis	823	Fracture of tibia and fibula	ICD-9-CM	Diagnosis
823.00Closed fracture of upper end of tibiaICD-9-CMDiagnosis823.01Closed fracture of upper end of fibulaICD-9-CMDiagnosis823.02Closed fracture of upper end of fibula with tibiaICD-9-CMDiagnosis823.1Open fracture of upper end of tibia and fibulaICD-9-CMDiagnosis823.10Open fracture of upper end of fibulaICD-9-CMDiagnosis823.11Open fracture of upper end of fibula with tibiaICD-9-CMDiagnosis823.12Open fracture of upper end of fibula with tibiaICD-9-CMDiagnosis823.2Closed fracture of shaft of tibia and fibulaICD-9-CMDiagnosis823.20Closed fracture of shaft of fibulaICD-9-CMDiagnosis823.21Closed fracture of shaft of fibula with tibiaICD-9-CMDiagnosis823.22Closed fracture of shaft of fibula with tibiaICD-9-CMDiagnosis823.3Open fracture of shaft of tibia and fibulaICD-9-CMDiagnosis823.31Open fracture of shaft of fibula with tibiaICD-9-CMDiagnosis823.32Open fracture of shaft of fibula with tibiaICD-9-CMDiagnosis823.32Open fracture of shaft of fibula with tibiaICD-9-CMDiagnosis823.4Torus fracture of tibia and fibulaICD-9-CMDiagnosis	823.0	Closed fracture of upper end of tibia and fibula	ICD-9-CM	Diagnosis
823.01Closed fracture of upper end of fibulaICD-9-CMDiagnosis823.02Closed fracture of upper end of fibula with tibiaICD-9-CMDiagnosis823.1Open fracture of upper end of tibia and fibulaICD-9-CMDiagnosis823.10Open fracture of upper end of tibiaICD-9-CMDiagnosis823.11Open fracture of upper end of fibulaICD-9-CMDiagnosis823.12Open fracture of upper end of fibula with tibiaICD-9-CMDiagnosis823.2Closed fracture of shaft of tibia and fibulaICD-9-CMDiagnosis823.20Closed fracture of shaft of fibulaICD-9-CMDiagnosis823.21Closed fracture of shaft of fibulaICD-9-CMDiagnosis823.22Closed fracture of shaft of fibula with tibiaICD-9-CMDiagnosis823.3Open fracture of shaft of tibia and fibulaICD-9-CMDiagnosis823.31Open fracture of shaft of fibulaICD-9-CMDiagnosis823.32Open fracture of shaft of fibula with tibiaICD-9-CMDiagnosis823.32Open fracture of shaft of fibula with tibiaICD-9-CMDiagnosis823.34Torus fracture of tibia and fibulaICD-9-CMDiagnosis	823.00	Closed fracture of upper end of tibia	ICD-9-CM	Diagnosis
823.02Closed fracture of upper end of fibula with tibiaICD-9-CMDiagnosis823.1Open fracture of upper end of tibia and fibulaICD-9-CMDiagnosis823.10Open fracture of upper end of tibiaICD-9-CMDiagnosis823.11Open fracture of upper end of fibulaICD-9-CMDiagnosis823.12Open fracture of upper end of fibula with tibiaICD-9-CMDiagnosis823.2Closed fracture of shaft of tibia and fibulaICD-9-CMDiagnosis823.20Closed fracture of shaft of tibiaICD-9-CMDiagnosis823.21Closed fracture of shaft of fibulaICD-9-CMDiagnosis823.22Closed fracture of shaft of fibula with tibiaICD-9-CMDiagnosis823.3Open fracture of shaft of tibia and fibulaICD-9-CMDiagnosis823.30Open fracture of shaft of tibiaICD-9-CMDiagnosis823.31Open fracture of shaft of fibula with tibiaICD-9-CMDiagnosis823.32Open fracture of shaft of fibula with tibiaICD-9-CMDiagnosis823.34Torus fracture of tibia and fibulaICD-9-CMDiagnosis	823.01	Closed fracture of upper end of fibula	ICD-9-CM	
823.1Open fracture of upper end of tibia and fibulaICD-9-CMDiagnosis823.10Open fracture of upper end of tibiaICD-9-CMDiagnosis823.11Open fracture of upper end of fibulaICD-9-CMDiagnosis823.12Open fracture of upper end of fibula with tibiaICD-9-CMDiagnosis823.2Closed fracture of shaft of tibia and fibulaICD-9-CMDiagnosis823.20Closed fracture of shaft of fibulaICD-9-CMDiagnosis823.21Closed fracture of shaft of fibula with tibiaICD-9-CMDiagnosis823.22Closed fracture of shaft of fibula with tibiaICD-9-CMDiagnosis823.3Open fracture of shaft of tibia and fibulaICD-9-CMDiagnosis823.30Open fracture of shaft of tibiaICD-9-CMDiagnosis823.31Open fracture of shaft of fibula with tibiaICD-9-CMDiagnosis823.32Open fracture of shaft of fibula with tibiaICD-9-CMDiagnosis823.4Torus fracture of tibia and fibulaICD-9-CMDiagnosis	823.02	Closed fracture of upper end of fibula with tibia	ICD-9-CM	
823.11Open fracture of upper end of fibulaICD-9-CMDiagnosis823.12Open fracture of upper end of fibula with tibiaICD-9-CMDiagnosis823.2Closed fracture of shaft of tibia and fibulaICD-9-CMDiagnosis823.20Closed fracture of shaft of tibiaICD-9-CMDiagnosis823.21Closed fracture of shaft of fibulaICD-9-CMDiagnosis823.22Closed fracture of shaft of fibula with tibiaICD-9-CMDiagnosis823.3Open fracture of shaft of tibia and fibulaICD-9-CMDiagnosis823.30Open fracture of shaft of fibulaICD-9-CMDiagnosis823.31Open fracture of shaft of fibulaICD-9-CMDiagnosis823.32Open fracture of shaft of fibula with tibiaICD-9-CMDiagnosis823.4Torus fracture of tibia and fibulaICD-9-CMDiagnosis	823.1	Open fracture of upper end of tibia and fibula	ICD-9-CM	
823.11Open fracture of upper end of fibulaICD-9-CMDiagnosis823.12Open fracture of upper end of fibula with tibiaICD-9-CMDiagnosis823.2Closed fracture of shaft of tibia and fibulaICD-9-CMDiagnosis823.20Closed fracture of shaft of fibulaICD-9-CMDiagnosis823.21Closed fracture of shaft of fibula with tibiaICD-9-CMDiagnosis823.22Closed fracture of shaft of fibula with tibiaICD-9-CMDiagnosis823.3Open fracture of shaft of tibia and fibulaICD-9-CMDiagnosis823.30Open fracture of shaft of fibulaICD-9-CMDiagnosis823.31Open fracture of shaft of fibulaICD-9-CMDiagnosis823.32Open fracture of shaft of fibula with tibiaICD-9-CMDiagnosis823.4Torus fracture of tibia and fibulaICD-9-CMDiagnosis	823.10	Open fracture of upper end of tibia	ICD-9-CM	Diagnosis
823.12Open fracture of upper end of fibula with tibiaICD-9-CMDiagnosis823.2Closed fracture of shaft of tibia and fibulaICD-9-CMDiagnosis823.20Closed fracture of shaft of tibiaICD-9-CMDiagnosis823.21Closed fracture of shaft of fibulaICD-9-CMDiagnosis823.22Closed fracture of shaft of fibula with tibiaICD-9-CMDiagnosis823.3Open fracture of shaft of tibia and fibulaICD-9-CMDiagnosis823.30Open fracture of shaft of tibiaICD-9-CMDiagnosis823.31Open fracture of shaft of fibulaICD-9-CMDiagnosis823.32Open fracture of shaft of fibula with tibiaICD-9-CMDiagnosis823.4Torus fracture of tibia and fibulaICD-9-CMDiagnosis	823.11	Open fracture of upper end of fibula	ICD-9-CM	
823.20 Closed fracture of shaft of tibia ICD-9-CM Diagnosis 823.21 Closed fracture of shaft of fibula ICD-9-CM Diagnosis 823.22 Closed fracture of shaft of fibula with tibia ICD-9-CM Diagnosis 823.3 Open fracture of shaft of tibia and fibula ICD-9-CM Diagnosis 823.30 Open fracture of shaft of tibia ICD-9-CM Diagnosis 823.31 Open fracture of shaft of fibula ICD-9-CM Diagnosis 823.32 Open fracture of shaft of fibula with tibia ICD-9-CM Diagnosis 823.34 Torus fracture of tibia and fibula ICD-9-CM Diagnosis	823.12	Open fracture of upper end of fibula with tibia	ICD-9-CM	Diagnosis
823.20Closed fracture of shaft of tibiaICD-9-CMDiagnosis823.21Closed fracture of shaft of fibulaICD-9-CMDiagnosis823.22Closed fracture of shaft of fibula with tibiaICD-9-CMDiagnosis823.3Open fracture of shaft of tibia and fibulaICD-9-CMDiagnosis823.30Open fracture of shaft of tibiaICD-9-CMDiagnosis823.31Open fracture of shaft of fibulaICD-9-CMDiagnosis823.32Open fracture of shaft of fibula with tibiaICD-9-CMDiagnosis823.4Torus fracture of tibia and fibulaICD-9-CMDiagnosis	823.2	Closed fracture of shaft of tibia and fibula	ICD-9-CM	Diagnosis
823.21Closed fracture of shaft of fibulaICD-9-CMDiagnosis823.22Closed fracture of shaft of fibula with tibiaICD-9-CMDiagnosis823.3Open fracture of shaft of tibia and fibulaICD-9-CMDiagnosis823.30Open fracture of shaft of tibiaICD-9-CMDiagnosis823.31Open fracture of shaft of fibulaICD-9-CMDiagnosis823.32Open fracture of shaft of fibula with tibiaICD-9-CMDiagnosis823.4Torus fracture of tibia and fibulaICD-9-CMDiagnosis	823.20	Closed fracture of shaft of tibia	ICD-9-CM	
823.22Closed fracture of shaft of fibula with tibiaICD-9-CMDiagnosis823.3Open fracture of shaft of tibia and fibulaICD-9-CMDiagnosis823.30Open fracture of shaft of tibiaICD-9-CMDiagnosis823.31Open fracture of shaft of fibulaICD-9-CMDiagnosis823.32Open fracture of shaft of fibula with tibiaICD-9-CMDiagnosis823.4Torus fracture of tibia and fibulaICD-9-CMDiagnosis	823.21	Closed fracture of shaft of fibula	ICD-9-CM	
823.3Open fracture of shaft of tibia and fibulaICD-9-CMDiagnosis823.30Open fracture of shaft of tibiaICD-9-CMDiagnosis823.31Open fracture of shaft of fibulaICD-9-CMDiagnosis823.32Open fracture of shaft of fibula with tibiaICD-9-CMDiagnosis823.4Torus fracture of tibia and fibulaICD-9-CMDiagnosis	823.22	Closed fracture of shaft of fibula with tibia	ICD-9-CM	
823.30Open fracture of shaft of tibiaICD-9-CMDiagnosis823.31Open fracture of shaft of fibulaICD-9-CMDiagnosis823.32Open fracture of shaft of fibula with tibiaICD-9-CMDiagnosis823.4Torus fracture of tibia and fibulaICD-9-CMDiagnosis	823.3	Open fracture of shaft of tibia and fibula	ICD-9-CM	
823.31Open fracture of shaft of fibulaICD-9-CMDiagnosis823.32Open fracture of shaft of fibula with tibiaICD-9-CMDiagnosis823.4Torus fracture of tibia and fibulaICD-9-CMDiagnosis	823.30	Open fracture of shaft of tibia	ICD-9-CM	Diagnosis
823.32Open fracture of shaft of fibula with tibiaICD-9-CMDiagnosis823.4Torus fracture of tibia and fibulaICD-9-CMDiagnosis		·		
823.4 Torus fracture of tibia and fibula ICD-9-CM Diagnosis				
<u> </u>				
Table 1 and	823.40	Torus fracture of tibia alone	ICD-9-CM	Diagnosis

cder\_mpl2r\_wp011 Page 203 of 259



Appendix F. List of International Classification of Diseases, Ninth Revision, Clinical Modification (ICD-9-CM), Current Procedural Terminology, Fourth Edition (CPT-4, Category I-III), and Healthcare Common Procedure Coding System (HCPCS) Diagnosis and Procedure Codes Used to Define Covariates and Subgroup Criteria in this Report

Code	Description	Code Type	Code Category
823.41	Torus fracture of fibula alone	ICD-9-CM	Diagnosis
823.42	Torus fracture of fibula with tibia	ICD-9-CM	Diagnosis
823.8	Closed fracture of unspecified part of tibia and fibula	ICD-9-CM	Diagnosis
823.80	Closed fracture of unspecified part of tibia	ICD-9-CM	Diagnosis
823.81	Closed fracture of unspecified part of fibula	ICD-9-CM	Diagnosis
823.82	Closed fracture of unspecified part of fibula with tibia	ICD-9-CM	Diagnosis
823.9	Open fracture of unspecified part of tibia and fibula	ICD-9-CM	Diagnosis
823.90	Open fracture of unspecified part of tibia	ICD-9-CM	Diagnosis
823.91	Open fracture of unspecified part of fibula	ICD-9-CM	Diagnosis
823.92	Open fracture of unspecified part of fibula with tibia	ICD-9-CM	Diagnosis
824	Fracture of ankle	ICD-9-CM	Diagnosis
824.0	Closed fracture of medial malleolus	ICD-9-CM	Diagnosis
824.1	Open fracture of medial malleolus	ICD-9-CM	Diagnosis
824.2	Closed fracture of lateral malleolus	ICD-9-CM	Diagnosis
824.3	Open fracture of lateral malleolus	ICD-9-CM	Diagnosis
824.4	Closed bimalleolar fracture	ICD-9-CM	Diagnosis
824.5	Open bimalleolar fracture	ICD-9-CM	Diagnosis
824.6	Closed trimalleolar fracture	ICD-9-CM	Diagnosis
824.7	Open trimalleolar fracture	ICD-9-CM	Diagnosis
824.8	Unspecified closed fracture of ankle	ICD-9-CM	Diagnosis
824.9	Unspecified open fracture of ankle	ICD-9-CM	Diagnosis
825	Fracture of one or more tarsal and metatarsal bones	ICD-9-CM	Diagnosis
825.0	Closed fracture of calcaneus	ICD-9-CM	Diagnosis
825.1	Open fracture of calcaneus	ICD-9-CM	Diagnosis
825.2	Closed fracture of other tarsal and metatarsal bones	ICD-9-CM	Diagnosis
825.20	Closed fracture of unspecified bone(s) of foot (except toes)	ICD-9-CM	Diagnosis
825.21	Closed fracture of astragalus	ICD-9-CM	Diagnosis
825.22	Closed fracture of navicular (scaphoid) bone of foot	ICD-9-CM	Diagnosis
825.23	Closed fracture of cuboid bone	ICD-9-CM	Diagnosis
825.24	Closed fracture of cuneiform bone of foot	ICD-9-CM	Diagnosis
825.25	Closed fracture of metatarsal bone(s)	ICD-9-CM	Diagnosis
825.29	Other closed fracture of tarsal and metatarsal bones	ICD-9-CM	Diagnosis
825.3	Open fracture of other tarsal and metatarsal bones	ICD-9-CM	Diagnosis
825.30	Open fracture of unspecified bone(s) of foot (except toes)	ICD-9-CM	Diagnosis
825.31	Open fracture of astragalus	ICD-9-CM	Diagnosis
825.32	Open fracture of navicular (scaphoid) bone of foot	ICD-9-CM	Diagnosis
825.33	Open fracture of cuboid bone	ICD-9-CM	Diagnosis
825.34	Open fracture of cuneiform bone of foot,	ICD-9-CM	Diagnosis
825.35	Open fracture of metatarsal bone(s)	ICD-9-CM	Diagnosis
825.39	Other open fractures of tarsal and metatarsal bones	ICD-9-CM	Diagnosis
827	Other, multiple, and ill-defined fractures of lower limb	ICD-9-CM	Diagnosis
827.0	Other, multiple and ill-defined closed fractures of lower limb	ICD-9-CM	Diagnosis
827.1	Other, multiple and ill-defined open fractures of lower limb	ICD-9-CM	Diagnosis

cder\_mpl2r\_wp011 Page 204 of 259



Code	Description	Code Type	Code Category
828	Multiple fractures involving both lower limbs, lower with upper limb, and lower limb(s) with rib(s) and sternum	ICD-9-CM	Diagnosis
828.0	Multiple closed fractures involving both lower limbs, lower with upper limb, and lower limb(s) with rib(s) and sternum	ICD-9-CM	Diagnosis
828.1	Multiple fractures involving both lower limbs, lower with upper limb, and lower limb(s) with rib(s) and sternum, open	ICD-9-CM	Diagnosis
V54.13	Aftercare for healing traumatic fracture of hip	ICD-9-CM	Diagnosis
V54.23	Aftercare for healing pathologic fracture of hip	ICD-9-CM	Diagnosis
	Human Immunodeficiency Virus or Acquired Immunodeficienc	y Syndrome	
042	Human immunodeficiency virus [HIV]	ICD-9-CM	Diagnosis
043	HIV infection causing other specified conditions	ICD-9-CM	Diagnosis
043.1	HIV infection causing lymphadenopathy	ICD-9-CM	Diagnosis
043.2	HIV infection causing other disorders involving the immune mechanism	ICD-9-CM	Diagnosis
043.3	HIV infection causing other specified conditions	ICD-9-CM	Diagnosis
043.9	AIDS related complex, unspecified	ICD-9-CM	Diagnosis
044	Other HIV infection	ICD-9-CM	Diagnosis
044.0	Other HIV infection	ICD-9-CM	Diagnosis
044.9	HIV infection, unspecified	ICD-9-CM	Diagnosis
795.71	Nonspecific serologic evidence of human immunodeficiency virus (HIV)	ICD-9-CM	Diagnosis
V08	Asymptomatic human immunodeficiency virus (HIV) infection status	ICD-9-CM	Diagnosis
	Hyperlipidemia or Lipid Disorder		
272.0	Pure hypercholesterolemia	ICD-9-CM	Diagnosis
272.1	Pure hyperglyceridemia	ICD-9-CM	Diagnosis
272.2	Mixed hyperlipidemia	ICD-9-CM	Diagnosis
272.4	Other and unspecified hyperlipidemia	ICD-9-CM	Diagnosis
	Hypertension		
401	Essential hypertension	ICD-9-CM	Diagnosis
401.0	Essential hypertension, malignant	ICD-9-CM	Diagnosis
401.1	Essential hypertension, benign	ICD-9-CM	Diagnosis
401.9	Unspecified essential hypertension	ICD-9-CM	Diagnosis
402	Hypertensive heart disease	ICD-9-CM	Diagnosis
402.0	Malignant hypertensive heart disease	ICD-9-CM	Diagnosis
402.00	Malignant hypertensive heart disease without heart failure	ICD-9-CM	Diagnosis
402.1	Benign hypertensive heart disease	ICD-9-CM	Diagnosis
402.10	Benign hypertensive heart disease without heart failure	ICD-9-CM	Diagnosis
402.9	Unspecified hypertensive heart disease	ICD-9-CM	Diagnosis
402.90	Unspecified hypertensive heart disease without heart failure	ICD-9-CM	Diagnosis
403	Hypertensive chronic kidney disease	ICD-9-CM	Diagnosis
403.0	Hypertensive chronic kidney disease, malignant	ICD-9-CM	Diagnosis

cder\_mpl2r\_wp011 Page 205 of 259



Code	Description	Code Type	<b>Code Category</b>
403.00	Hypertensive chronic kidney disease, malignant, with chronic kidney disease stage I through stage IV, or unspecified	ICD-9-CM	Diagnosis
403.01	Hypertensive chronic kidney disease, malignant, with chronic kidney disease stage V or end-stage renal disease	ICD-9-CM	Diagnosis
403.1	Hypertensive chronic kidney disease, benign	ICD-9-CM	Diagnosis
403.10	Hypertensive chronic kidney disease, benign, with chronic kidney disease stage I through stage IV, or unspecified	ICD-9-CM	Diagnosis
403.11	Hypertensive chronic kidney disease, benign, with chronic kidney disease stage V or end-stage renal disease	ICD-9-CM	Diagnosis
403.9	Hypertensive chronic kidney disease, unspecified	ICD-9-CM	Diagnosis
403.90	Hypertensive chronic kidney disease, unspecified, with chronic kidney disease stage I through stage IV, or unspecified	ICD-9-CM	Diagnosis
403.91	Hypertensive chronic kidney disease, unspecified, with chronic kidney disease stage V or end-stage renal disease	ICD-9-CM	Diagnosis
404	Hypertensive heart and chronic kidney disease	ICD-9-CM	Diagnosis
404.0	Hypertensive heart and chronic kidney disease, malignant	ICD-9-CM	Diagnosis
404.00	Hypertensive heart and chronic kidney disease, malignant, without heart failure and with chronic kidney disease stage I through stage IV, or unspecified	ICD-9-CM	Diagnosis
404.01	Hypertensive heart and chronic kidney disease, malignant, with heart failure and with chronic kidney disease stage I through stage IV, or unspecified	ICD-9-CM	Diagnosis
404.02	Hypertensive heart and chronic kidney disease, malignant, without heart failure and with chronic kidney disease stage V or end-stage renal disease		Diagnosis
404.03	Hypertensive heart and chronic kidney disease, malignant, with heart failure and with chronic kidney disease stage V or end-stage renal disease	ICD-9-CM	Diagnosis
404.1	Hypertensive heart and chronic kidney disease, benign	ICD-9-CM	Diagnosis
404.10	Hypertensive heart and chronic kidney disease, benign, without heart failure and with chronic kidney disease stage I through stage IV, or unspecified	ICD-9-CM	Diagnosis
404.11	Hypertensive heart and chronic kidney disease, benign, with heart failure and with chronic kidney disease stage I through stage IV, or unspecified	ICD-9-CM	Diagnosis
404.12	Hypertensive heart and chronic kidney disease, benign, without heart failure and with chronic kidney disease stage V or end-stage renal disease	ICD-9-CM	Diagnosis
404.13	Hypertensive heart and chronic kidney disease, benign, with heart failure and chronic kidney disease stage V or end-stage renal disease	ICD-9-CM	Diagnosis
404.9	Hypertensive heart and chronic kidney disease, unspecified	ICD-9-CM	Diagnosis

cder\_mpl2r\_wp011 Page 206 of 259



Code	Description	Code Type	Code Category
404.90	Hypertensive heart and chronic kidney disease, unspecified, without heart failure and with chronic kidney disease stage I through stage IV, or unspecified	ICD-9-CM	Diagnosis
404.91	Hypertensive heart and chronic kidney disease, unspecified, with heart failure and with chronic kidney disease stage I through stage IV, or unspecified	ICD-9-CM	Diagnosis
404.92	Hypertensive heart and chronic kidney disease, unspecified, without heart failure and with chronic kidney disease stage V or end-stage renal disease	ICD-9-CM	Diagnosis
404.93	Hypertensive heart and chronic kidney disease, unspecified, with heart failure and chronic kidney disease stage V or end-stage renal disease	ICD-9-CM	Diagnosis
405	Secondary hypertension	ICD-9-CM	Diagnosis
405.0	Secondary hypertension, malignant	ICD-9-CM	Diagnosis
405.01	Secondary renovascular hypertension, malignant	ICD-9-CM	Diagnosis
405.09	Other secondary hypertension, malignant	ICD-9-CM	Diagnosis
405.1	Secondary hypertension, benign	ICD-9-CM	Diagnosis
405.11	Secondary renovascular hypertension, benign	ICD-9-CM	Diagnosis
405.19	Other secondary hypertension, benign	ICD-9-CM	Diagnosis
405.9	Unspecified secondary hypertension, unspecified	ICD-9-CM	Diagnosis
405.91	Secondary renovascular hypertension, unspecified	ICD-9-CM	Diagnosis
405.99	Other secondary hypertension, unspecified	ICD-9-CM	Diagnosis
	Hypoglycemia		
250.8	Diabetes with other specified manifestations	ICD-9-CM	Diagnosis
250.80	Diabetes with other specified manifestations, type II or unspecified type, not stated as uncontrolled	ICD-9-CM	Diagnosis
250.81	Diabetes with other specified manifestations, type I [juvenile type], not stated as uncontrolled	ICD-9-CM	Diagnosis
250.82	Diabetes with other specified manifestations, type II or unspecified type, uncontrolled	ICD-9-CM	Diagnosis
250.83	Diabetes with other specified manifestations, type I [juvenile type], uncontrolled	ICD-9-CM	Diagnosis
251.0	Hypoglycemic coma	ICD-9-CM	Diagnosis
251.1	Other specified hypoglycemia	ICD-9-CM	Diagnosis
251.2	Hypoglycemia, unspecified	ICD-9-CM	Diagnosis
	Obesity (or Weight Gain)		
278.0	Overweight and obesity	ICD-9-CM	Diagnosis
278.00	Obesity, unspecified	ICD-9-CM	Diagnosis
278.01	Morbid obesity	ICD-9-CM	Diagnosis
278.02	Overweight	ICD-9-CM	Diagnosis
278.03	Obesity hypoventilation syndrome	ICD-9-CM	Diagnosis
783.1	Abnormal weight gain	ICD-9-CM	Diagnosis
793.91	Image test inconclusive due to excess body fat	ICD-9-CM	Diagnosis

cder\_mpl2r\_wp011 Page 207 of 259



Appendix F. List of International Classification of Diseases, Ninth Revision, Clinical Modification (ICD-9-CM), Current Procedural Terminology, Fourth Edition (CPT-4, Category I-III), and Healthcare Common Procedure Coding System (HCPCS) Diagnosis and Procedure Codes Used to Define Covariates and Subgroup Criteria in this Report

Code	Description	Code Type	Code Category
V85.3	Body Mass Index between 30-39, adult	ICD-9-CM	Diagnosis
V85.30	Body Mass Index 30.0-30.9, adult	ICD-9-CM	Diagnosis
V85.31	Body Mass Index 31.0-31.9, adult	ICD-9-CM	Diagnosis
V85.32	Body Mass Index 32.0-32.9, adult	ICD-9-CM	Diagnosis
V85.33	Body Mass Index 33.0-33.9, adult	ICD-9-CM	Diagnosis
V85.34	Body Mass Index 34.0-34.9, adult	ICD-9-CM	Diagnosis
V85.35	Body Mass Index 35.0-35.9, adult	ICD-9-CM	Diagnosis
V85.36	Body Mass Index 36.0-36.9, adult	ICD-9-CM	Diagnosis
V85.37	Body Mass Index 37.0-37.9, adult	ICD-9-CM	Diagnosis
V85.38	Body Mass Index 38.0-38.9, adult	ICD-9-CM	Diagnosis
V85.39	Body Mass Index 39.0-39.9, adult	ICD-9-CM	Diagnosis
V85.4	Body Mass Index 40 and over, adult	ICD-9-CM	Diagnosis
V85.41	Body Mass Index 40.0-44.9, adult	ICD-9-CM	Diagnosis
V85.42	Body Mass Index 45.0-49.9, adult	ICD-9-CM	Diagnosis
V85.43	Body Mass Index 50.0-59.9, adult	ICD-9-CM	Diagnosis
V85.44	Body Mass Index 60.0-69.9, adult	ICD-9-CM	Diagnosis
V85.45	Body Mass Index 70 and over, adult	ICD-9-CM	Diagnosis
	Osteoporosis		
733.0	Osteoporosis	ICD-9-CM	Diagnosis
733.00	Unspecified osteoporosis	ICD-9-CM	Diagnosis
733.01	Senile osteoporosis	ICD-9-CM	Diagnosis
733.02	Idiopathic osteoporosis	ICD-9-CM	Diagnosis
733.03	Disuse osteoporosis	ICD-9-CM	Diagnosis
733.09	Other osteoporosis	ICD-9-CM	Diagnosis
V17.81	Family history of, Osteoporosis	ICD-9-CM	Diagnosis
V82.81	Special screening for osteoporosis	ICD-9-CM	Diagnosis
	Peripheral Neuropathy		
250.6	Diabetes with neurological manifestations	ICD-9-CM	Diagnosis
250.60	Diabetes with neurological manifestations, type II or unspecified type, not stated as uncontrolled	: ICD-9-CM	Diagnosis
250.61	Diabetes with neurological manifestations, type I [juvenile type], not stated as uncontrolled	ICD-9-CM	Diagnosis
250.62	Diabetes with neurological manifestations, type II or unspecified type, uncontrolled	ICD-9-CM	Diagnosis
250.63	Diabetes with neurological manifestations, type I [juvenile type], uncontrolled	ICD-9-CM	Diagnosis
337.1	Peripheral autonomic neuropathy in disorders classified elsewhere	ICD-9-CM	Diagnosis
354	Mononeuritis of upper limb and mononeuritis multiplex	ICD-9-CM	Diagnosis
354.0	Carpal tunnel syndrome	ICD-9-CM	Diagnosis
354.1	Other lesion of median nerve	ICD-9-CM	Diagnosis
354.2	Lesion of ulnar nerve	ICD-9-CM	Diagnosis
354.2	Lesion of radial nerve	ICD-9-CM	Diagnosis
354.4	Causalgia of upper limb	ICD-9-CM	Diagnosis
JJ4.4	Causaigia oi uppei iiiiib	1CD-3-CIVI	Diagnosis

cder\_mpl2r\_wp011 Page 208 of 259



Code	Description	Code Type	<b>Code Category</b>
354.5	Mononeuritis multiplex	ICD-9-CM	Diagnosis
354.8	Other mononeuritis of upper limb	ICD-9-CM	Diagnosis
354.9	Unspecified mononeuritis of upper limb	ICD-9-CM	Diagnosis
355	Mononeuritis of lower limb and unspecified site	ICD-9-CM	Diagnosis
355.0	Lesion of sciatic nerve	ICD-9-CM	Diagnosis
355.1	Meralgia paresthetica	ICD-9-CM	Diagnosis
355.2	Other lesion of femoral nerve	ICD-9-CM	Diagnosis
355.3	Lesion of lateral popliteal nerve	ICD-9-CM	Diagnosis
355.4	Lesion of medial popliteal nerve	ICD-9-CM	Diagnosis
355.5	Tarsal tunnel syndrome	ICD-9-CM	Diagnosis
355.6	Lesion of plantar nerve	ICD-9-CM	Diagnosis
355.7	Other mononeuritis of lower limb	ICD-9-CM	Diagnosis
355.71	Causalgia of lower limb	ICD-9-CM	Diagnosis
355.79	Other mononeuritis of lower limb	ICD-9-CM	Diagnosis
355.8	Unspecified mononeuritis of lower limb	ICD-9-CM	Diagnosis
355.9	Mononeuritis of unspecified site	ICD-9-CM	Diagnosis
357.2	Polyneuropathy in diabetes	ICD-9-CM	Diagnosis
	Tobacco Use		
305.1	Nondependent tobacco use disorder	ICD-9-CM	Diagnosis
V15.82	Personal history of tobacco use, presenting hazards to health	ICD-9-CM	Diagnosis

cder\_mpl2r\_wp011 Page 209 of 259



Generic Name	Brand Name
Anti-Diab	petic Medication
Sa	exagliptin
dapagliflozin propanediol/saxagliptin hcl	Qtern
saxagliptin hcl	Onglyza
saxagliptin hcl/metformin hcl	Kombiglyze XR
	itagliptin
ertugliflozin pidolate/sitagliptin phosphate	Steglujan
sitagliptin phosphate	Januvia
sitagliptin phosphate/metformin hcl	Janumet
sitagliptin phosphate/metformin hcl	Janumet XR
sitagliptin phosphate/simvastatin	Juvisync
	Acting Insulins
insulin aspart protamine human/insulin aspart	Novolog Mix 70-30flexpen U-100
insulin aspart protamine human/insulin aspart	Novolog Mix 70-30 U-100 Insuln
insulin degludec	Tresiba Flextouch U-200
insulin degludec	Tresiba Flextouch U-100
insulin degludec/liraglutide	Xultophy 100/3.6
nsulin detemir	Levemir Flextouch U-100 Insuln
nsulin detemir	Levemir Flexpen
nsulin detemir	Levemir U-100 Insulin
nsulin glargine,human recombinant analog	Lantus U-100 Insulin
nsulin glargine,human recombinant analog	Basaglar Kwikpen U-100 Insulin
insulin glargine,human recombinant analog	Toujeo Solostar U-300 Insulin
insulin glargine,human recombinant analog	Lantus Solostar U-100 Insulin
nsulin glargine, human recombinant analog/lixisenatide	Soliqua 100/33
nsulin lispro protamine and insulin lispro	Humalog Mix 50-50 Insuln U-100
nsulin lispro protamine and insulin lispro	Humalog Mix 75-25(U-100)Insuln
nsulin lispro protamine and insulin lispro	Humalog Mix 75-25 Kwikpen
nsulin lispro protamine and insulin lispro	Humalog Mix 50-50 Kwikpen
nsulin nph human isophane	Novolin N Penfill
insulin nph human isophane	Humulin N Pen
insulin nph human isophane	Humulin N NPH Insulin Kwikpen
nsulin nph human isophane	Novolin N Innolet
nsulin nph human isophane	Humulin N Nph U-100 Insulin
insulin nph human isophane	Novolin N Nph U-100 Insulin
insulin nph human isophane/insulin regular, human	Novolin 70/30 Penfill
insulin nph human isophane/insulin regular, human	Humulin 70/30 Insulin Pen
insulin nph human isophane/insulin regular, human	Humulin 70/30 U-100 Kwikpen
insulin nph human isophane/insulin regular, human	Novolin 70/30 Innolet Insulin
insulin nph human isophane/insulin regular, human	Humulin 70/30 U-100 Insulin
insulin nph human isophane/insulin regular, human	Humulin 50/50
- · · · · · · · · · · · · · · · · · · ·	N

cder\_mpl2r\_wp011 Page 210 of 259

Novolin 70/30 U-100 Insulin

insulin nph human isophane/insulin regular, human



Generic Name	Brand Name
	Pioglitazone
alogliptin benzoate/pioglitazone hcl	Alogliptin-Pioglitazone
alogliptin benzoate/pioglitazone hcl	Oseni
pioglitazone hcl	Pioglitazone
pioglitazone hcl	Actos
pioglitazone hcl/glimepiride	Pioglitazone-Glimepiride
pioglitazone hcl/glimepiride	Duetact
pioglitazone hcl/metformin hcl	Pioglitazone-Metformin
pioglitazone hcl/metformin hcl	Actoplus MET
pioglitazone hcl/metformin hcl	Actoplus Met Xr
Seco	ond-Generation Sulfonylurea
glimepiride	Amaryl
glimepiride	Glimepiride
glipizide	Glucotrol
glipizide	Glipizide
glipizide	Glucotrol XL
glipizide/metformin hcl	Metaglip
glipizide/metformin hcl	Glipizide-Metformin
glyburide	Micronase
glyburide	Diabeta
glyburide	Glyburide
glyburide,micronized	Glynase
glyburide,micronized	Glyburide Micronized
glyburide/metformin hcl	Glucovance
glyburide/metformin hcl	Glyburide-Metformin
pioglitazone hcl/glimepiride	Pioglitazone-Glimepiride
pioglitazone hcl/glimepiride	Duetact
rosiglitazone maleate/glimepiride	Avandaryl
A	lpha-Glucosidase Inhibitor
miglitol	Glyset
acarbose	Precose
acarbose	Acarbose
miglitol	Miglitol
	Amylin Analog-Type
pramlintide acetate	Symlinpen 60
pramlintide acetate	Symlinpen 120
pramlintide acetate	Symlin
	Biguanide
saxagliptin hcl/metformin hcl	Kombiglyze XR
sitagliptin phosphate/metformin hcl	Janumet XR
sitagliptin phosphate/metformin hcl	Janumet
rosiglitazone maleate/metformin hcl	Avandamet
metformin hcl	Glucophage
metformin hcl	Glucophage XR
glyburide/metformin hcl	Glucovance

cder\_mpl2r\_wp011 Page 211 of 259



Generic Name	Brand Name
glipizide/metformin hcl	Metaglip
metformin hcl	Metformin
pioglitazone hcl/metformin hcl	Pioglitazone-Metformin
glyburide/metformin hcl	Glyburide-Metformin
glipizide/metformin hcl	Glipizide-Metformin
repaglinide/metformin hcl	Prandimet
dapagliflozin propanediol/metformin hcl	Xigduo XR
linagliptin/metformin hcl	Jentadueto
empagliflozin/metformin hcl	Synjardy
linagliptin/metformin hcl	Jentadueto XR
empagliflozin/metformin hcl	Synjardy XR
metformin hcl	Riomet
metformin hcl	Glumetza
pioglitazone hcl/metformin hcl	Actoplus MET
alogliptin benzoate/metformin hcl	Alogliptin-Metformin
canagliflozin/metformin hcl	Invokamet
canagliflozin/metformin hcl	Invokamet XR
metformin hcl	Fortamet
pioglitazone hcl/metformin hcl	Actoplus Met Xr
alogliptin benzoate/metformin hcl	Kazano
repaglinide/metformin hcl	Repaglinide-Metformin
metformin/caffeine/amino acids 7/herbal comb 125/choline	b Appformin
metformin/amino acids no.7/herbal cmb.125/choline bitartr	at Appformin-D
metformin hcl/blood sugar diagnostic	Dm2

netioriiii lici/blood sugar diagnostic	DITIZ
	Other Dipeptidyl Peptidase-4 (Dpp-4) Inhibitor

linagliptinTradjentalinagliptin/metformin hclJentaduetoempagliflozin/linagliptinGlyxambilinagliptin/metformin hclJentadueto XRalogliptin benzoateAlogliptin

alogliptin benzoate/metformin hcl Alogliptin-Metformin

alogliptin benzoate Nesina alogliptin benzoate/metformin hcl Kazano

alogliptin benzoate/pioglitazone hcl Alogliptin-Pioglitazone

alogliptin benzoate/pioglitazone hcl Oseni

#### Glucagon-Like Peptide-1 (GLP-1) Analogue

dulaglutide Trulicity
lixisenatide Adlyxin
inculin glargine human recombinant analog /livisenatide Soligua (

insulin glargine,human recombinant analog/lixisenatide Soliqua 100/33 insulin degludec/liraglutide Xultophy 100/3.6 liraglutide Victoza 2-Pak liraglutide Victoza 3-Pak semaglutide Ozempic albiglutide Tanzeum exenatide Byetta

cder\_mpl2r\_wp011 Page 212 of 259



Generic Name	Brand Name
exenatide microspheres	Bydureon
exenatide microspheres	Bydureon Bcise
	Meglitinide
nateglinide	Starlix
repaglinide	Prandin
repaglinide/metformin hcl	Prandimet
repaglinide	Repaglinide
nateglinide	Nateglinide
repaglinide/metformin hcl	Repaglinide-Metformin
First-	Generation Sulfonylurea
chlorpropamide	Chlorpropamide
tolbutamide	Tolbutamide
tolazamide	Tolazamide
S	hort-Acting Insulins
insulin aspart	Novolog Penfill U-100 Insulin
insulin aspart	Novolog Flexpen U-100 Insulin
insulin aspart	Novolog U-100 Insulin Aspart
insulin aspart (niacinamide)	Fiasp Flextouch U-100 Insulin
nsulin aspart (niacinamide)	Fiasp U-100 Insulin
nsulin glulisine	Apidra U-100 Insulin
nsulin glulisine	Apidra Solostar U-100 Insulin
nsulin lispro	Humalog U-100 Insulin
insulin lispro	Humalog Kwikpen Insulin
insulin lispro	Humalog Pen
insulin lispro	Admelog Solostar U-100 Insulin
insulin lispro	Humalog Junior Kwikpen U-100
insulin lispro	Admelog U-100 Insulin Lispro
insulin regular, human	Novolin R Penfill
insulin regular, human	Novolin R Regular U-100 Insuln
insulin regular, human	Afrezza
insulin regular, human	Humulin R U-500 (Conc) Kwikpen
nsulin regular, human	Novolin R Innolet
insulin regular, human	Humulin R Regular U-100 Insuln
nsulin regular, human	Humulin R U-500 (Conc) Insulin
	her Thiazolidinedione
rosiglitazone maleate/glimepiride	Avandaryl
rosiglitazone maleate/metformin hcl	Avandamet
rosiglitazone maleate	Avandia
	e Cotransporter-2 (Sglt-2) Inhibitor
dapagliflozin propanediol	Farxiga
ertugliflozin pidolate	Steglatro
ertugliflozin pidolate/sitagliptin phosphate	Steglujan
dapagliflozin propanediol/metformin hcl	Xigduo XR
dapagliflozin propanediol/saxagliptin hcl	Qtern
empagliflozin	Jardiance

cder\_mpl2r\_wp011 Page 213 of 259



Generic Name	Brand Name	
empagliflozin/metformin hcl	Synjardy	
empagliflozin/linagliptin	Glyxambi	
empagliflozin/metformin hcl	Synjardy XR	
canagliflozin	Invokana	
canagliflozin/metformin hcl	Invokamet	
canagliflozin/metformin hcl	Invokamet XR	

### Anti-Hypertensive Agent

#### Angiotensin-Converting Enzyme (Ace) Inhibitor

lisinoprilPrinivillisinopril/hydrochlorothiazidePrinzideperindopril erbumineAceonramiprilRamipril

perindopril erbumine Perindopril Erbumine

quinapril hcl/hydrochlorothiazide Accuretic quinapril hcl Accupril trandolapril Mavik trandolapril/verapamil hcl Tarka amlodipine besylate/benazepril hcl Lotrel benazepril hcl Lotensin benazepril hcl/hydrochlorothiazide Lotensin HCT fosinopril sodium Monopril fosinopril sodium/hydrochlorothiazide Monopril HCT moexipril hcl Univasc Uniretic

moexipril hcl Univasc
moexipril hcl/hydrochlorothiazide Uniretic
moexipril hcl Moexipril

enalapril maleate Enalapril Maleate

captopril/hydrochlorothiazide Captopril-Hydrochlorothiazide lisinopril/hydrochlorothiazide Lisinopril-Hydrochlorothiazide enalapril maleate/hydrochlorothiazide Enalapril-Hydrochlorothiazide

quinapril hcl Quinapril benazepril hcl Benazepril

moexipril hcl/hydrochlorothiazide Moexipril-Hydrochlorothiazide

fosinopril sodium Fosinopril trandolapril Trandolapril

amlodipine besylate/benazepril hcl Amlodipine-Benazepril

captopril Captopril lisinopril Lisinopril enalaprilat dihydrate Enalaprilat

benazepril hcl/hydrochlorothiazide Benazepril-Hydrochlorothiazide fosinopril sodium/hydrochlorothiazide Fosinopril-Hydrochlorothiazide

enalapril maleate Vasotec
enalapril maleate/hydrochlorothiazide Vaseretic
lisinopril Zestril
ramipril Altace
lisinopril/hydrochlorothiazide Zestoretic

cder\_mpl2r\_wp011 Page 214 of 259



Generic Name	Brand Name
captopril	Capoten
quinapril hcl/hydrochlorothiazide	Quinapril-Hydrochlorothiazide
captopril/hydrochlorothiazide	Capozide
trandolapril/verapamil hcl	Trandolapril-Verapamil
quinapril hcl/hydrochlorothiazide	Quinaretic
enalapril maleate	Epaned
lisinopril	Qbrelis
perindopril arginine/amlodipine besylate	Prestalia
lisinopril/dietary supplement,comb.10	Lytensopril
lisinopril/dietary supplement,comb.10	Lytensopril-90
	na Blocker
doxazosin mesylate	Cardura XL
doxazosin mesylate	Cardura
phenoxybenzamine hcl	Phenoxybenzamine
prazosin hcl	Minipress
terazosin hcl	Hytrin
doxazosin mesylate	Doxazosin
prazosin hcl	Prazosin
terazosin hcl	Terazosin
phentolamine mesylate	Phentolamine
phenoxybenzamine hcl	Dibenzyline
Angiotensin Receptor Blocker (Arb)	
losartan potassium/hydrochlorothiazide	Hyzaar
losartan potassium	Cozaar
nebivolol hcl/valsartan	Byvalson
irbesartan	Avapro
irbesartan/hydrochlorothiazide	Avalide
losartan potassium	Losartan
losartan potassium/hydrochlorothiazide	Losartan-Hydrochlorothiazide
irbesartan	Irbesartan
irbesartan/hydrochlorothiazide	Irbesartan-Hydrochlorothiazide
telmisartan	Telmisartan
telmisartan/hydrochlorothiazide	Telmisartan-Hydrochlorothiazid
eprosartan mesylate/hydrochlorothiazide	Teveten HCT
eprosartan mesylate	Teveten
valsartan/hydrochlorothiazide	Diovan HCT
valsartan	Diovan
amlodipine besylate/valsartan	Exforge
amlodipine besylate/valsartan/hydrochlorothiazide	Exforge HCT
sacubitril/valsartan	Entresto
olmesartan medoxomil/amlodipine besylate/hydrochloroth	iaz Olmesartan-Amlodipin-Hcthiazid
amlodipine besylate/olmesartan medoxomil	Amlodipine-Olmesartan
amlodipine besylate/valsartan/hydrochlorothiazide	Amlodipine-Valsartan-Hcthiazid
valsartan	Valsartan
olmesartan medoxomil	Olmesartan

cder\_mpl2r\_wp011 Page 215 of 259



Generic Name	Brand Name	
olmesartan medoxomil/hydrochlorothiazide	Olmesartan-Hydrochlorothiazide	
amlodipine besylate/valsartan	Amlodipine-Valsartan	
candesartan cilexetil	Atacand	
candesartan cilexetil/hydrochlorothiazide	Atacand HCT	
telmisartan/amlodipine besylate	Telmisartan-Amlodipine	
candesartan cilexetil/hydrochlorothiazide	Candesartan-Hydrochlorothiazid	
valsartan/hydrochlorothiazide	Valsartan-Hydrochlorothiazide	
eprosartan mesylate	Eprosartan	
telmisartan	Micardis	
telmisartan/hydrochlorothiazide	Micardis HCT	
telmisartan/amlodipine besylate	Twynsta	
candesartan cilexetil	Candesartan	
olmesartan medoxomil	Benicar	
olmesartan medoxomil/hydrochlorothiazide	Benicar HCT	
amlodipine besylate/olmesartan medoxomil	Azor	
azilsartan medoxomil	Edarbi	
azilsartan medoxomil/chlorthalidone	Edarbyclor	
olmesartan medoxomil/amlodipine besylate/hydrochlorothiaz Tribenzor		

	Beta Blocker
carvedilol phosphate	Coreg CR
carvedilol	Coreg
betaxolol hcl	Kerlone
propranolol hcl	Inderal LA
propranolol hcl	Propranolol
metoprolol tartrate	Lopressor
metoprolol tartrate/hydrochlorothiazide	Lopressor HCT
canakinumab/pf	Ilaris (PF)
penbutolol sulfate	Levatol
carvedilol	Carvedilol
motonrolal tartrata	Motoprolal Tarte

metoprolol tartrate Metoprolol Tartrate

atenolol Atenolol sotalol hcl Sotalol nadolol Nadolol

bisoprolol fumarate Bisoprolol Fumarate

nadolol/bendroflumethiazide Nadolol-Bendroflumethiazide

labetalol hcl Labetalol propranolol hcl Innopran XL

metoprolol succinate Metoprolol Succinate

bisoprolol fumarate/hydrochlorothiazide Bisoprolol-Hydrochlorothiazide

metoprolol succinate Toprol XL sotalol hcl Sorine

propranolol hcl/hydrochlorothiazide Propranolol-Hydrochlorothiazid

propranolol hcl Inderal atenolol Tenormin atenolol/chlorthalidone Tenoretic 50

cder\_mpl2r\_wp011 Page 216 of 259



Generic Name	Brand Name
atenolol/chlorthalidone	Tenoretic 100
metoprolol succinate/hydrochlorothiazide	Dutoprol
pindolol	Pindolol
timolol maleate	Timolol Maleate
metoprolol tartrate/hydrochlorothiazide	Metoprolol Ta-Hydrochlorothiaz
acebutolol hcl	Acebutolol
atenolol/chlorthalidone	Atenolol-Chlorthalidone
sotalol hcl	Sotalol AF
nebivolol hcl	Bystolic
esmolol hcl	Esmolol
esmolol hcl	Brevibloc
esmolol hcl in sodium chloride, iso-osmotic	Brevibloc In Nacl (Iso-Osm)
betaxolol hcl	Betaxolol
sotalol hcl	Sotylize
nadolol	Corgard
sotalol hcl	Betapace
sotalol hcl	Betapace AF
bisoprolol fumarate/hydrochlorothiazide	Ziac
bisoprolol fumarate	Zebeta
labetalol hcl	Normodyne
labetalol hcl	Trandate
nadolol/bendroflumethiazide	Corzide
carvedilol phosphate	Carvedilol Phosphate
labetalol in dextrose 5 % in water	Labetalol In Dextrose 5 %
propranolol hcl	Hemangeol
acebutolol hcl	Sectral
metoprolol tartrate/dietary supplement,comb.10	Hypertensolol
metoprolol succinate/hydrochlorothiazide	Metoprolol Su-Hydrochlorothiaz
propranolol hcl	Inderal XL

## Calcium (Ca) Channel Blocker

nicardipine hcl	Cardene SR
verapamil hcl	Calan
verapamil hcl	Calan SR
verapamil hcl	Covera-HS
nimodipine	Nimotop
amlodipine besylate	Amlodipine
amlodipine besylate	Norvasc
nifedipine	Procardia
nifedipine	Procardia XL
verapamil hcl	Verapamil
diltiazem hcl	Diltiazem Hcl
diltiazem hcl	Cardizem LA
nifedipine	Adalat CC
verapamil hcl	Verelan
verapamil hcl	Verelan PM

cder\_mpl2r\_wp011 Page 217 of 259



Generic Name	Brand Name
nicardipine hcl	Nicardipine
nifedipine	Nifedical XL
nifedipine	Nifediac CC
nifedipine	Nifedipine
isradipine	Dynacirc CR
felodipine	Plendil
diltiazem hcl	Cardizem
diltiazem hcl	Cardizem CD
diltiazem hcl	Tiazac
nisoldipine	Nisoldipine
felodipine	Felodipine
diltiazem hcl	Cartia XT
diltiazem hcl	Diltia XT
nimodipine	Nimodipine
nifedipine	Afeditab CR
nicardipine in sodium chloride, iso-osmotic	Cardene IV In Sodium Chloride
nicardipine in dextrose, iso-osmotic	Cardene IV In Dextrose
clevidipine butyrate	Cleviprex
verapamil hcl	Isoptin SR
diltiazem hcl/dextrose 5 % in water	Diltiazem In Dextrose 5 %
isradipine	Isradipine
nimodipine	Nymalize
nicardipine hcl	Cardene IV
nicardipine hcl in 0.9 % sodium chloride	Nicardipine In 0.9 % Nacl
diltiazem hcl	Dilacor XR
diltiazem hcl	Matzim LA
isradipine	Dynacirc
nisoldipine	Sular
diltiazem hcl	Dilt-Cd
diltiazem hcl	Dilt-Xr
diltiazem hcl	Diltzac ER
diltiazem hcl	Taztia XT
diltiazem hcl in 0.9 % sodium chloride	Diltiazem Hcl In 0.9% Nacl
nicardipine in 5 % dextrose in water	Nicardipine In 5 % Dextrose
Direct Vasodilator	

hydralazine hcl Hydralazine
nitroprusside sodium Nitropress
minoxidil Minoxidil

nitroprusside sodium Sodium Nitroprusside

nitroprusside sodium in 0.9 % sodium chloride Nipride RTU

cder\_mpl2r\_wp011 Page 218 of 259



Generic Name	Brand Name
	Loop Diuretic
bumetanide	Bumex
torsemide	Demadex
ethacrynic acid	Edecrin
furosemide	Lasix
torsemide	Torsemide
ethacrynic acid	Ethacrynic Acid
furosemide	Furosemide
bumetanide	Bumetanide
furosemide in 0.9 % sodium chloride	Furosemide In 0.9 % Nacl
ethacrynate sodium	Sodium Edecrin
ethacrynate sodium	Ethacrynate Sodium
furosemide/dextrose 5 % in water	Furosemide In Dextrose 5 %
Aldoster	one Receptor Agonist (Ara)
spironolactone	Aldactone
eplerenone	Inspra
eplerenone	Eplerenone
spironolactone	Spironolactone
spironolactone/hydrochlorothiazide	Aldactazide
spironolactone	Carospir
spironolactone/hydrochlorothiazide	Spironolacton-Hydrochlorothiaz
Non-Ara Po	otassium (K) Sparing Diuretic
triamterene/hydrochlorothiazide	Dyazide
triamterene/hydrochlorothiazide	Triamterene-Hydrochlorothiazid
triamterene/hydrochlorothiazide	Maxzide
triamterene/hydrochlorothiazide	Maxzide-25mg
amiloride hcl/hydrochlorothiazide	Amiloride-Hydrochlorothiazide
amiloride hcl	Midamor
amiloride hcl	Amiloride
triamterene	Dyrenium
	Thiazide Diuretic
lisinopril/hydrochlorothiazide	Prinzide
losartan potassium/hydrochlorothiazide	Hyzaar
chlorothiazide	Diuril
triamterene/hydrochlorothiazide	Dyazide
irbesartan/hydrochlorothiazide	Avalide
spironolactone/hydrochlorothiazide	Aldactazide
losartan potassium/hydrochlorothiazide	Losartan-Hydrochlorothiazide
irbesartan/hydrochlorothiazide	Irbesartan-Hydrochlorothiazide
telmisartan/hydrochlorothiazide	Telmisartan-Hydrochlorothiazid
quinapril hcl/hydrochlorothiazide	Accuretic
eprosartan mesylate/hydrochlorothiazide	Teveten HCT
valsartan/hydrochlorothiazide	Diovan HCT
benazepril hcl/hydrochlorothiazide	Lotensin HCT
metoprolol tartrate/hydrochlorothiazide	Lopressor HCT

cder\_mpl2r\_wp011 Page 219 of 259



Generic Name	Brand Name
aliskiren hemifumarate/hydrochlorothiazide	Tekturna HCT
amlodipine besylate/valsartan/hydrochlorothiazide	Exforge HCT
aliskiren hemifumarate/amlodipine/hydrochlorothiazide	Amturnide
fosinopril sodium/hydrochlorothiazide	Monopril HCT
moexipril hcl/hydrochlorothiazide	Uniretic
captopril/hydrochlorothiazide	Captopril-Hydrochlorothiazide
lisinopril/hydrochlorothiazide	Lisinopril-Hydrochlorothiazide
enalapril maleate/hydrochlorothiazide	Enalapril-Hydrochlorothiazide
hydrochlorothiazide	Hydrochlorothiazide
olmesartan medoxomil/amlodipine besylate/hydrochlorothia	z Olmesartan-Amlodipin-Hcthiazid
moexipril hcl/hydrochlorothiazide	Moexipril-Hydrochlorothiazide
amlodipine besylate/valsartan/hydrochlorothiazide	Amlodipine-Valsartan-Hcthiazid
olmesartan medoxomil/hydrochlorothiazide	Olmesartan-Hydrochlorothiazide
nadolol/bendroflumethiazide	Nadolol-Bendroflumethiazide
chlorothiazide	Chlorothiazide
triamterene/hydrochlorothiazide	Triamterene-Hydrochlorothiazid
benazepril hcl/hydrochlorothiazide	Benazepril-Hydrochlorothiazide
metolazone	Metolazone
fosinopril sodium/hydrochlorothiazide	Fosinopril-Hydrochlorothiazide
bisoprolol fumarate/hydrochlorothiazide	Bisoprolol-Hydrochlorothiazide
candesartan cilexetil/hydrochlorothiazide	Atacand HCT
enalapril maleate/hydrochlorothiazide	Vaseretic
indapamide	Indapamide
propranolol hcl/hydrochlorothiazide	Propranolol-Hydrochlorothiazid
lisinopril/hydrochlorothiazide	Zestoretic
atenolol/chlorthalidone	Tenoretic 50
atenolol/chlorthalidone	Tenoretic 100
metoprolol succinate/hydrochlorothiazide	Dutoprol
clonidine hcl/chlorthalidone	Clorpres
spironolactone/hydrochlorothiazide	Spironolacton-Hydrochlorothiaz
methyclothiazide	Methyclothiazide
chlorthalidone	Chlorthalidone
metoprolol tartrate/hydrochlorothiazide	Metoprolol Ta-Hydrochlorothiaz
triamterene/hydrochlorothiazide	Maxzide
triamterene/hydrochlorothiazide	Maxzide-25mg
methyldopa/hydrochlorothiazide	Methyldopa-Hydrochlorothiazide
quinapril hcl/hydrochlorothiazide	Quinapril-Hydrochlorothiazide
amiloride hcl/hydrochlorothiazide	Amiloride-Hydrochlorothiazide
atenolol/chlorthalidone	Atenolol-Chlorthalidone
candesartan cilexetil/hydrochlorothiazide	Candesartan-Hydrochlorothiazid
valsartan/hydrochlorothiazide	Valsartan-Hydrochlorothiazide
chlorothiazide sodium	Chlorothiazide Sodium
telmisartan/hydrochlorothiazide	Micardis HCT
olmesartan medoxomil/hydrochlorothiazide	Benicar HCT
hydralazine hcl/hydrochlorothiazide	Hydra-Zide

cder\_mpl2r\_wp011 Page 220 of 259



Generic Name	Brand Name
captopril/hydrochlorothiazide	Capozide
pisoprolol fumarate/hydrochlorothiazide	Ziac
quinapril hcl/hydrochlorothiazide	Quinaretic
nydrochlorothiazide	Microzide
metolazone	Zaroxolyn
methyclothiazide	Enduron
nadolol/bendroflumethiazide	Corzide
chlorthalidone	Thalitone
olmesartan medoxomil/amlodipine besylate/hydrochloroth	iaz Tribenzor
chlorothiazide sodium	Diuril IV
metoprolol succinate/hydrochlorothiazide	Metoprolol Su-Hydrochlorothiaz
	n Inhibitor
aliskiren hemifumarate	Tekturna
aliskiren hemifumarate/hydrochlorothiazide	Tekturna HCT
aliskiren/valsartan	Valturna
aliskiren hemifumarate/amlodipine besylate	Tekamlo
aliskiren hemifumarate/amlodipine/hydrochlorothiazide	Amturnide
Central Alpha-	-2 Receptor Agonist
clonidine hcl	Clonidine Hcl
clonidine hcl/chlorthalidone	Clorpres
methyldopa/hydrochlorothiazide	Methyldopa-Hydrochlorothiazide
clonidine	Clonidine
clonidine hcl	Catapres
clonidine	Catapres-TTS-1
clonidine	Catapres-TTS-2
clonidine	Catapres-TTS-3
clonidine hcl	Nexiclon XR
Lipid-Lo	wering Agent
pitavastatin calcium	Livalo
pravastatin sodium	Pravachol
simvastatin	Zocor
ovastatin	Mevacor
colestipol hcl	Colestid
colestipol hcl	Colestid Flavored
alirocumab	Praluent Pen
alirocumab	Praluent Syringe
amlodipine besylate/atorvastatin calcium	Caduet
atorvastatin calcium	Lipitor
gemfibrozil	Lopid
niacin/lovastatin	Advicor
niacin	Niaspan Extended-Release
fenofibric acid (choline)	Trilipix
fenofibrate nanocrystallized	Tricor
niacin/simvastatin	Simcor

cder\_mpl2r\_wp011 Page 221 of 259

Lescol

fluvastatin sodium



Generic Name	Brand Name
fluvastatin sodium	Lescol XL
lovastatin	Lovastatin
gemfibrozil	Gemfibrozil
pravastatin sodium	Pravastatin
fenofibrate nanocrystallized	Fenofibrate Nanocrystallized
atorvastatin calcium	Atorvastatin
simvastatin	Simvastatin
niacin	Niacin
fluvastatin sodium	Fluvastatin
rosuvastatin calcium	Rosuvastatin
fenofibrate,micronized	Fenofibrate Micronized
ezetimibe/simvastatin	Ezetimibe-Simvastatin
fenofibric acid (choline)	Fenofibric Acid (Choline)
fenofibrate	Fenofibrate
colestipol hcl	Colestipol
cholestyramine/aspartame	Cholestyramine Light
cholestyramine (with sugar)	Cholestyramine (With Sugar)
cholestyramine/aspartame	Prevalite
niacin	Niacor
rosuvastatin calcium	Crestor
amlodipine besylate/atorvastatin calcium	Amlodipine-Atorvastatin
ezetimibe	Ezetimibe
ezetimibe/simvastatin	Vytorin 10-40
ezetimibe/simvastatin	Vytorin 10-20
ezetimibe/simvastatin	Vytorin 10-10
fenofibric acid	Fibricor
ezetimibe	Zetia
colesevelam hcl	Welchol
ezetimibe/simvastatin	Vytorin 10-80
fenofibrate, micronized	Antara
simvastatin	Flolipid
cholestyramine (with sugar)	Questran
cholestyramine/aspartame	Questran Light
fenofibrate	Fenoglide
icosapent ethyl	Vascepa
fenofibric acid	Fenofibric Acid
lovastatin	Altoprev
fenofibrate,micronized	Lofibra
fenofibrate nanocrystallized	Triglide
evolocumab	Repatha Syringe
evolocumab	Repatha Sureclick
evolocumab	Repatha Pushtronex
fenofibrate	Lofibra
mipomersen sodium	Kynamro
ezetimibe/atorvastatin calcium	Liptruzet

cder\_mpl2r\_wp011 Page 222 of 259



Generic Name	Brand Name
fenofibrate	Lipofen
lomitapide mesylate	Juxtapid

cder\_mpl2r\_wp011 Page 223 of 259



This request utilized the Cohort Identification and Descriptive Analysis (CIDA) module, with Propensity Score Matching (PSM) Analysis, version 7.3.4 to recreate a protocol-based assessment (PBA) of investigation on acute myocardial infarction (AMI) and hospitalized heart failure (hHF) following saxagliptin or sitagliptin use in comparison to long-acting insulin, pioglitazone, and second-generation sulfonylureas using updated data and CIDA features.

Query Period: See specifications for monitoring periods for each comparison

Coverage Requirement: Medical and Drug Coverage

Pre-exposure enrollment (days): 12 months (365 days)

Enrollment Gap: 45 days

Sex: Female or Male only

**Age Groups:** 18-29, 30-44, 45-54, 55-64, 65-74, 75-84, 85+ years

18-64, 65+ years (PS matching only)

Patient-level Return: No
Envelope Macro Use: No
Freeze Data: Yes

	Comparison 1	
	Exposure of Interest Group	Reference Group
Monitoring Period Start	8/1/2009	
Monitoring Period End	9/3	0/2015
Exposure	Saxagliptin	Sitagliptin
Incidence with Respect to	Saxagliptin, sitagliptin	Saxagliptin, sitagliptin
Washout (days)	365	365
	Death,	Death,
Exposure Episode Truncation	Query end date,	Query end date,
Criteria	End of exposure use,	End of exposure use,
Criteria	Occurrence of first AMI,	Occurrence of first AMI,
	Use of sitagliptin	Use of sitagliptin
	Only the first valid treatment	Only the first valid treatment episode
Cohort Definition	episode during the query period	during the query period (01)
	(01)	during the query period (01)
Exposure Episode Gap	33% previous days' supply	33% previous days' supply
Exposure Extension Period	12 days	12 days
Minimum Episode Duration	1 day	1 day
Minimum Days Supplied	1 day	1 day

Comparison 2	
Exposure of Interest Group Reference Group	
8/1/2009	
9/30	)/2015
Saxagliptin	Pioglitazone
Saxagliptin, pioglitazone	Saxagliptin, pioglitazone
365	365
Death,	Death,
Query end date,	Query end date,
End of exposure use,	End of exposure use,
Occurrence of first AMI,	Occurrence of first AMI,
Use of sitagliptin	Use of sitagliptin
Only the first valid treatment episode	Only the first valid treatment episode
during the query period (01)	during the query period (01)
33% previous days' supply	33% previous days' supply
12 days	12 days
1 day	1 day
1 day	1 day

Drug/Exposure Definition

cder\_mpl2r\_wp011 Page 224 of 259

Appendix H.1. Specifications for Parameters in this Request, Comparison 1; Saxagliptin vs Sitagliptin, Comparison 2; Saxagliptin vs Pioglitazone

Eve	rent/Outcome	AMI	AMI	AMI	AMI
	•				
Cai	are Setting/Diagnosis Position	Inpatient Primary (IPP)	IPP	IPP	IPP
Eve	ent Incidence with Respect to	AMI	AMI	AMI	AMI
Cai	rent Incidence Criteria are Setting / Diagnosis osition	IPP	IPP	IPP	IPP
	rent Washout (days)	60	60	60	60
Bla	ackout Period	0 days	0 days	0 days	0 days
Cool Inc	onditions	Diabetes (diagnosis or medication, not including short-acting insulins)	Diabetes (diagnosis or medication, not including short-acting insulins)	Diabetes (diagnosis or medication, not including short-acting insulins)	Diabetes (diagnosis or medication, no including short-acting insulins)
Inc	clude or Exclude	Inclusion	Inclusion	Inclusion	Inclusion
Caı	are Setting/Diagnosis Position	Any	Any	Any	Any
Loc	okback Period	(-365, -1)	(-365, -1)	(-365, -1)	(-365, -1)
Nu	umber of Code Occurrences	1 instance	1 instance	1 instance	1 instance
Co	onditions	Gestational diabetes	Gestational diabetes	Gestational diabetes	Gestational diabetes
Inc	clude or Exclude	Exclusion	Exclusion	Exclusion	Exclusion
Car	are Setting/Diagnosis Position	Any	Any	Any	Any
Loc	okback Period	(-365, 0)	(-365, 0)	(-365, 0)	(-365, 0)
Nu	umber of Code Occurrences	1 instance	1 instance	1 instance	1 instance
Co	onditions		1	Congestive heart failure	Congestive heart failure
Inc	clude or Exclude			Exclusion	Exclusion
	are Setting/Diagnosis Position			Any	Any
	okback Period			(-365, -1)	(-365, -1)
Nu	umber of Code Occurrences			1 instance	1 instance

Appendix H.1. Specifications for Parameters in this Request, Comparison 1; Saxagliptin vs Sitagliptin, Comparison 2; Saxagliptin vs Pioglitazone

	ŀ
_	
thn	
ori	ŀ
Alg	
Stockpiling Algorithm	
kpil	
tocl	l.
Ś	ľ
	ı

Same Day Dispensing (Days Supplied)	Sum	Sum	
Same Day Dispensing (Amount Supplied)	Sum	Sum	
Range of Allowable Days Supplied	Max 120 Days (inclusive)	Max 120 Days (inclusive)	
Range of Allowable Amount Supplied	N/A	N/A	
Overlap Percentage Processing	Default	Default	

Sum	Sum	
Sum	Sum	
Max 120 Days (inclusive)	Max 120 Days (inclusive)	
N/A	N/A	
Default	Default	

Baseline Covariates/Utilization/Comorbidity Score

Covariates	(See Covariates table)		
Care Setting/Diagnosis Position	inpatient (IP*), outpatient (AV* only) (Stroke (narrow), AMI (narrow), and hHF must have Diagnosis Position of Primary)		
Covariate Evaluation Window (days)	(-365, -1) for Baseline or (0, 0) for Concurrent unless otherwise stated		
Comorbidity Score Evaluation window (days)	(-365, -1)		
Medical Utilization Evaluation Window	(-365, -1)		
Medical Utilization Care setting	IP, Inpatient stay (IS), AV, Other ambulatory visit (OA), Emergency department (ED)		
Drug Utilization Evaluation Window	(-365, -1)		

(See Covariates table)
inpatient (IP*), outpatient (AV* only)
(Stroke (narrow), AMI (narrow), and hHF must have Diagnosis Position of
Primary)
(-365, -1)
for Baseline
or
(0, 0)
for Concurrent
unless otherwise stated
(-365, -1)
(-365, -1)
IP, IS, AV, OA, ED
,,,,,
(-365, -1)



#### Appendix H.1. Specifications for Parameters in this Request, Comparison 1; Saxagliptin vs Sitagliptin, Comparison 2; Saxagliptin vs Pioglitazone

Propensity Score Analysis/Subgroup Analysis

Analysis type	Propensity score analysis		
Perform HDPS Analysis	No		
Matching Ratio	1:1		
Matching Caliper Settings	0.01		
	Prior cardiovascular disease (Yes, No)		
Subgroup Analyses	Age groups (00-64, 65+ years)		
	Sex (Male, Female)		
Population used for rematching within subgroups	Total population		

Propensity score analysis
No
1:1
0.01
Prior cardiovascular disease (Yes, No)
Age groups (00-64, 65+ years)
Sex (Male, Female)
Total population

cder\_mpl2r\_wp011 Page 227 of 259

#### Appendix H.2. Specifications for Parameters in this Request, Comparison 3; Saxagliptin vs Long-acting insulins, Comparison 4; Saxagliptin vs Second-generation sulfonylureas

This request utilized the Cohort Identification and Descriptive Analysis (CIDA) module, with Propensity Score Matching (PSM) Analysis, version 7.3.4 to recreate a protocol-based assessment (PBA) of investigation on acute myocardial infarction (AMI) and hospitalized heart failure (hHF) following saxagliptin or sitagliptin use in comparison to long-acting insulin, pioglitazone, and second-generation sulfonylureas using updated data and CIDA features.

Query Period: See specifications for monitoring periods for each comparison

Coverage Requirement: Medical and Drug Coverage

Pre-exposure enrollment (days): 12 months (365 days)

Enrollment Gap: 45 days

Sex: Female or Male only

**Age Groups:** 18-29, 30-44, 45-54, 55-64, 65-74, 75-84, 85+ years

18-64, 65+ years (PS matching only)

Patient-level Return: No Envelope Macro Use: No Freeze Data: Yes

	Comparison 3				
	Exposure of Interest Group	Reference Group			
Monitoring Period Start	8/1,	8/1/2009			
Monitoring Period End 9/30/2015					
Exposure	Saxagliptin	Long-acting insulins			
Incidence with Respect to	Saxagliptin, long-acting insulins	Saxagliptin, long-acting insulins			
Washout (days)	365 days	365 days			
Exposure Episode Truncation Criteria	Death, Query end date, End of exposure use, Occurrence of first AMI, Use of long-acting insulins	Death, Query end date, End of exposure use, Occurrence of first AMI, Use of saxagliptin			
Cohort Definition	Only the first valid treatment episode during the query period (01)	Only the first valid treatment episode during the query period (01)			
Exposure Episode Gap	33% previous days' supply	33% previous days' supply			
Exposure Extension Period	12 days	12 days			
Minimum Episode Duration	1 day	1 day			
Minimum Days Supplied	1 day	1 day			

Comparison 4				
Exposure of Interest Group	Reference Group			
8/1	/2009			
9/30	0/2015			
Saxagliptin	Second-generation sulfonylureas			
Saxagliptin, second-generation	Saxagliptin, second-generation			
sulfonylureas	sulfonylureas			
365 days	365 days			
Death, Query end date, End of exposure use, Occurrence of first AMI, Use of second-generation sulfonylureas	Death, Query end date, End of exposure use, Occurrence of first AMI, Use of saxagliptin			
Only the first valid treatment episode during the query period (01)	Only the first valid treatment episode during the query period (01)			
33% previous days' supply	33% previous days' supply			
12 days	12 days			
1 day	1 day			
1 day	1 day			

Drug/Exposure Definition

cder\_mpl2r\_wp011 Page 228 of 259



Appendix H.2. Specifications for Parameters in this Request, Comparison 3; Saxagliptin vs Long-acting insulins, Comparison 4; Saxagliptin vs Second-generation sulfonylureas

Г	Event/Outcome	AMI	AMI	AMI	AMI
ou	Care Setting/Diagnosis Position	Inpatient Primary (IPP)	IPP	IPP	IPP
efiniti	Event Incidence with Respect to	AMI	AMI	AMI	AMI
Outcome Definition	Event Incidence Criteria Care Setting / Diagnosis Position	IPP	IPP	IPP	IPP
	Event Washout (days)	60 days	60 days	60 days	60 days
	Blackout Period	0 days	0 days	0 days	0 days
sion	Conditions	Diabetes (diagnosis or medication, not including short-acting insulins)	Diabetes (diagnosis or medication, not including short-acting insulins)	Diabetes (diagnosis or medication, not including short-acting insulins)	Diabetes (diagnosis or medication, not including short-acting insulins)
xclu; ia	Include or Exclude	Inclusion	Inclusion	Inclusion	Inclusion
Inclusion/Exclusion Criteria	Care Setting/Diagnosis Position	Any	Any	Any	Any
ınpı	Lookback Period	(-365, -1)	(-365, -1)	(-365, -1)	(-365, -1)
- L	Number of Code Occurrences	1 instance	1 instance	1 instance	1 instance
uo	Conditions	Gestational diabetes	Gestational diabetes	Gestational diabetes	Gestational diabetes
clusi	Include or Exclude	Exclusion	Exclusion	Exclusion	Exclusion
Inclusion/Exclusion Criteria	Care Setting/Diagnosis Position	Any	Any	Any	Any
clusi	Lookback Period	(-365, 0)	(-365, 0)	(-365, 0)	(-365, 0)
<u>Ľ</u>	Number of Code Occurrences	1 instance	1 instance	1 instance	1 instance
nclusion/Exclusion Criteria	Conditions	Short-acting insulin use only (defined as: Only one diabetes medication class (see Covariates table) AND this class is a short-acting insulin dispensing)	Short-acting insulin use only (defined as: Only one diabetes medication class (see Covariates table) AND this class is a short-acting insulin dispensing)		
on/I	Include or Exclude	Exclusion	Exclusion		
Inclusi	Care Setting/Diagnosis Position	Any	Any		
	Lookback Period	(-365, -1)	(-365, -1)		
	Number of Code Occurrences	1 instance	1 instance		

cder\_mpl2r\_wp011 Page 229 of 259



## Appendix H.2. Specifications for Parameters in this Request, Comparison 3; Saxagliptin vs Long-acting insulins, Comparison 4; Saxagliptin vs Second-generation sulfonylureas

Same Day Dispensing (Days Supplied)	Sum	Sum	Sum	Sum
Same Day Dispensing (Amount Supplied)	Sum	Sum	Sum	Sum
Range of Allowable Days Supplied	Max 120 Days (inclusive)	Max 120 Days (inclusive)	Max 120 Days (inclusive)	Max 120 Days (inclusive)
Range of Allowable Amount Supplied	N/A	N/A	N/A	N/A
Overlap Percentage Processing	Default	Default	Default	Default
Covariates	(See Covariates table) (See Covariates table)		riates table)	
Care Setting/Diagnosis Position	(Stroke (narrow), AMI (narrow), and	inpatient (IP*), outpatient (AV* only)  w), AMI (narrow), and hHF must have Diagnosis Position of Primary)  inpatient (IP*), outpatient (I		d hHF must have Diagnosis Position of
Covariate Evaluation Window (days)	(-365, -1) for Baseline		for B (C for Co	55, -1) aseline or ), 0) ncurrent erwise stated
Comorbidity Score Evaluation window (days)	(-365, -1)		(-36	55, -1)
Medical Utilization Evaluation Window	(-365, -1)		(-36	55, -1)
Medical Utilization Care setting	IP, Inpatient stay (IS), AV, Other ambulatory visit (OA), Emergency department (ED)		IP, IS, A	V, OA, ED
Drug Utilization Evaluation Window	(-365, -1)		(-36	55, -1)

cder\_mpl2r\_wp011 Page 230 of 259



## Appendix H.2. Specifications for Parameters in this Request, Comparison 3; Saxagliptin vs Long-acting insulins, Comparison 4; Saxagliptin vs Second-generation sulfonylureas

Analysis
/Subgroup Analys
nalysis
opensity Score A
7

Analysis type	Propensity score analysis	
Perform HDPS Analysis	No	
Matching Ratio	1:1	
Matching Caliper Settings	0.01	
	Prior cardiovascular disease (Yes, No)	
Subgroup Analyses	Age groups (00-64, 65+ years)	
	Sex (Male, Female)	
Population used for rematching within subgroups	Total population	

Propensity score analysis
No
1:1
0.01
Prior cardiovascular disease (Yes, No)
Age groups (00-64, 65+ years)
Sex (Male, Female)
Total population



This request utilized the Cohort Identification and Descriptive Analysis (CIDA) module, with Propensity Score Matching (PSM) Analysis, version 7.3.4 to recreate a protocol-based assessment (PBA) of investigation on acute myocardial infarction (AMI) and hospitalized heart failure (hHF) following saxagliptin or sitagliptin use in comparison to long-acting insulin, pioglitazone, and second-generation sulfonylureas using updated data and CIDA features.

Query Period: See specifications for monitoring periods for each comparison

Coverage Requirement: Medical and Drug Coverage

Pre-exposure enrollment (days): 12 months (365 days)

Enrollment Gap: 45 days

Sex: Female or Male only

**Age Groups:** 18-29, 30-44, 45-54, 55-64, 65-74, 75-84, 85+ years

18-64, 65+ years (PS matching only)

Patient-level Return: No
Envelope Macro Use: No
Freeze Data: Yes

	Comparison 5			
	Exposure of Interest Group	Reference Group		
Monitoring Period Start	10/1	10/1/2006		
Monitoring Period End	9/30	)/2015		
Exposure	Sitagliptin	Pioglitazone		
Incidence with Respect to	Sitagliptin, pioglitazone	Sitagliptin, pioglitazone		
Washout (days)	365 days	365 days		
	Death,	Death,		
Exposure Episode Truncation	Query end date,	Query end date,		
Criteria	End of exposure use,	End of exposure use,		
Criteria	Occurrence of first AMI,	Occurrence of first AMI,		
	Use of pioglitazone	Use of sitagliptin		
Cohort Definition	Only the first valid treatment episode during the query period (01)	Only the first valid treatment episode during the query period (01)		
Exposure Episode Gap	33% previous days' supply	33% previous days' supply		
Exposure Extension Period	12 days	12 days		
Minimum Episode Duration 1 day 1 day		1 day		
Minimum Days Supplied 1 day 1 day		1 day		

Comparison 6		
Exposure of Interest Group	Reference Group	
10/1	/2006	
9/30	/2015	
Sitagliptin	Long-acting insulins	
Sitagliptin, long-acting insulins	Sitagliptin, long-acting insulins	
365 days	365 days	
Death,	Death,	
Query end date,	Query end date,	
End of exposure use,	End of exposure use,	
Occurrence of first AMI,	Occurrence of first AMI,	
Use of long-acting insulins	Use of sitagliptin	
Only the first valid treatment episode	Only the first valid treatment episode	
during the query period (01)	during the query period (01)	
33% previous days' supply	33% previous days' supply	
12 days	12 days	
1 day	1 day	
1 day	1 day	



	Event/Outcome	AMI	AMI	AMI	AMI
Outcome Definition	Care Setting/Diagnosis Position	Inpatient Primary (IPP)	IPP	IPP	IPP
	Event Incidence with Respect to	AMI	AMI	AMI	AMI
	Event Incidence Criteria Care Setting / Diagnosis Position	IPP	IPP	IPP	IPP
0	Event Washout (days)	60 days	60 days	60 days	60 days
	Blackout Period	0 days	0 days	0 days	0 days
ısion	Conditions	Diabetes (diagnosis or medication, not including short-acting insulins)	Diabetes (diagnosis or medication, not including short-acting insulins)	Diabetes (diagnosis or medication, not including short-acting insulins)	Diabetes (diagnosis or medication, not including short-acting insulins)
xclu ia	Include or Exclude	Inclusion	Inclusion	Inclusion	Inclusion
Inclusion/ Exclusion Criteria	Care Setting/Diagnosis Position	Any	Any	Any	Any
clus	Lookback Period	(-365, -1)	(-365, -1)	(-365, -1)	(-365, -1)
드	Number of Code Occurrences	1 instance	1 instance	1 instance	1 instance
ion	Conditions	Gestational diabetes	Gestational diabetes	Gestational diabetes	Gestational diabetes
clus	Include or Exclude	Exclusion	Exclusion	Exclusion	Exclusion
Inclusion/Exclusion Criteria	Care Setting/Diagnosis Position	Any	Any	Any	Any
lusic (	Lookback Period	(-365, 0)	(-365, 0)	(-365, 0)	(-365, 0)
lnc	Number of Code Occurrences	1 instance	1 instance	1 instance	1 instance
Inclusion/ Exclusion Criteria	Conditions	Congestive heart failure	Congestive heart failure	Short-acting insulin use only (defined as: Only one diabetes medication class (see Covariates table) AND this class is a short-acting insulin dispensing)	Short-acting insulin use only (defined as: Only one diabetes medication class (see Covariates table) AND this class is a short-acting insulin dispensing)
ın/ E	Include or Exclude	Exclusion	Exclusion	Exclusion	Exclusion
ıclusio	Care Setting/Diagnosis Position	Any	Any	Any	Any
드	Lookback Period	(-365, -1)	(-365, -1)	(-365, -1)	(-365, -1)
	Number of Code Occurrences	1 instance	1 instance	1 instance	1 instance



hm
ij
\ <u>g</u>
JB∕
≝
옰
Sto

Baseline Covariates/Utilization/Comorbidity Score

Same Day Dispensing (Days Supplied)	Sum	Sum
Same Day Dispensing (Amount Supplied)	Sum	Sum
Range of Allowable Days Supplied	Max 120 Days (inclusive)	Max 120 Days (inclusive)
Range of Allowable Amount Supplied	N/A	N/A
Overlap Percentage Processing	Default	Default

Sum	Sum
Sum	Sum
Max 120 Days (inclusive)	Max 120 Days (inclusive)
N/A	N/A
Default	Default

Covariates	(See Covariates table)	
Care Setting/Diagnosis Position	inpatient (IP*), outpatient (AV* only) (Stroke (narrow), AMI (narrow), and hHF must have Diagnosis Position of Primary)	
Covariate Evaluation Window (days)	(-365, -1) for Baseline or (0, 0) for Concurrent unless otherwise stated	
Comorbidity Score Evaluation window (days)	(-365, -1)	
Medical Utilization Evaluation Window	(-365, -1)	
Medical Utilization Care setting	IP, Inpatient stay (IS), AV, Other ambulatory visit (OA), Emergency department (ED)	
Drug Utilization Evaluation Window	(-365, -1)	

(See Covariates table)
inpatient (IP*), outpatient (AV* only) (Stroke (narrow), AMI (narrow), and hHF must have Diagnosis Position of
Primary)
(-365, -1)
for Baseline
or
(0, 0)
for Concurrent
unless otherwise stated
(-365, -1)
(-365, -1)
IP, IS, AV, OA, ED
(-365, -1)



#### Appendix H.3. Specifications for Parameters in this Request, Comparison 5; Sitagliptin vs Pioglitazone, Comparison 6; Sitagliptin vs Long-acting insulins

pensity Score Analysis/Subgroup Analysis	
$\overline{\sigma}$	

Analysis type	Propensity score analysis	
Perform HDPS Analysis	No	
Matching Ratio	1:1	
Matching Caliper Settings	0.01	
	Prior cardiovascular disease (Yes, No)	
Subgroup Analyses	Age groups (00-64, 65+ years)	
	Sex (Male, Female)	
Population used for rematching within subgroups	Total population	

Propensity score analysis
No
1:1
0.01
Prior cardiovascular disease (Yes, No)
Age groups (00-64, 65+ years)
Sex (Male, Female)
Total population



This request utilized the Cohort Identification and Descriptive Analysis (CIDA) module, with Propensity Score Matching (PSM) Analysis, version 7.3.4 to recreate a protocol-based assessment (PBA) of investigation on acute myocardial infarction (AMI) and hospitalized heart failure (hHF) following saxagliptin or sitagliptin use in comparison to long-acting insulin, pioglitazone, and second-generation sulfonylureas using updated data and CIDA features.

**Query Period:** See specifications for monitoring periods for each comparison

Best analysis will be distributed to all DPs except MCRF

**Coverage Requirement:** Medical and Drug Coverage

Pre-exposure enrollment (days): 12 months (365 days)

Enrollment Gap: 45 days

Sex: Female or Male only

**Age Groups:** 18-29, 30-44, 45-54, 55-64, 65-74, 75-84, 85+ years

18-64, 65+ years (PS matching only)

Patient-level Return: No Envelope Macro Use: No Freeze Data: Yes

	Comparison 7		
	Exposure of Interest Group Reference Group		
Monitoring Period Start	10/1	/2006	
Monitoring Period End	9/30	/2015	
Exposure	Sitagliptin	Second-generation sulfonylureas	
Incidence with Respect to	Sitagliptin, second-generation sulfonylureas	Sitagliptin, second-generation sulfonylureas	
Washout (days)	365	365	
	Death,	Death,	
	Query end date,	Query end date,	
Exposure Episode Truncation Criteria	End of exposure use,	End of exposure use,	
	Occurrence of first AMI,	Occurrence of first AMI,	
	Use of second-generation sulfonylureas	Use of sitagliptin	
Cohort Definition	ort Definition Only the first valid treatment episode during the query period (01) Only the first valid treatment episode d		
Exposure Episode Gap	33% previous days' supply	33% previous days' supply	
Exposure Extension Period	12 days	12 days	
Minimum Episode Duration			
Minimum Days Supplied			

## Appendix H.4. Specifications for Parameters in this Request, Comparison 7; Sitagliptin vs Second-generation sulfonylureas

Event/Outcome	AMI	AMI
Care Setting/Diagnosis Position	Inpatient Primary (IPP)	IPP
Event Incidence with Respect to	AMI	AMI
Event Incidence Criteria Care Setting / Diagnosis Position	IPP	IPP
Event Washout (days)	60	60
Blackout Period	0 days	0 days
Conditions	Diabetes (diagnosis or medication, not including short-acting insulins)	Diabetes (diagnosis or medication, not including short-acting insul
Include or Exclude	Inclusion	Inclusion
Care Setting/Diagnosis Position	Any	Any
Lookback Period	(-365, -1)	(-365, -1)
Number of Code Occurrences	1 instance	1 instance
Conditions	Gestational diabetes	Gestational diabetes
Include or Exclude	Exclusion	Exclusion
Care Setting/Diagnosis Position	Any	Any
Lookback Period	(-365, 0)	(-365, 0)
Number of Code Occurrences	1 instance	1 instance
Conditions		
Include or Exclude		
Care Setting/Diagnosis Position		
Lookback Period		
Number of Code Occurrences		

Same Day Dispensing	Sum	Sum
(Days Supplied)		
Same Day Dispensing	Sum	Sum
(Amount Supplied)		
Range of Allowable	Max 120 Days (inclusive)	Max 120 Days (inclusive)
Days Supplied		
Range of Allowable	N/A	N/A
Amount Supplied	D-forth	Defects
Overlap Percentage Processing	Default	Default
Covariates	(See Cova	riates table)
	inpatient (IP*), ou	utpatient (AV* only)
Care Setting/Diagnosis Position		must have Diagnosis Position of Primary)
	·	55, -1)
		aseline
Covariate Evaluation Window (days)		or
` , ,	•	0, 0)
		ncurrent
	unless other	erwise stated
Comorbidity Score Evaluation window (days)	(-36	55, -1)
Medical Utilization Evaluation Window	(-36	55, -1)
Medical Utilization Care setting	IP, Inpatient stay (IS), AV, Other ambulat	ory visit (OA), Emergency department (ED)
Drug Utilization Evaluation Window	1.20	55, -1)

## Appendix H.4. Specifications for Parameters in this Request, Comparison 7; Sitagliptin vs Second-generation sulfonylureas

Analysis type	
Perform HDPS Analysis	
Matching Ratio	
Matching Caliper Settings	
Subgroup Analyses	
Population used for rematching within	
	Perform HDPS Analysis  Matching Ratio  Matching Caliper Settings  Subgroup Analyses

Analysis type	Propensity score analysis	
Perform HDPS Analysis	No	
Matching Ratio	1:1	
Matching Caliper Settings	0.01	
	Prior cardiovascular disease (Yes, No)	
Subgroup Analyses	Age groups (00-64, 65+ years)	
	Sex (Male, Female)	
Population used for rematching within subgroups	Total population	



This request utilized the Cohort Identification and Descriptive Analysis (CIDA) module, with Propensity Score Matching (PSM) Analysis, version 7.3.4 to recreate a protocol-based assessment (PBA) of investigation on acute myocardial infarction (AMI) and hospitalized heart failure (hHF) following saxagliptin or sitagliptin use in comparison to long-acting insulin, pioglitazone, and second-generation sulfonylureas using updated data and CIDA features.

**Query Period:** See specifications for monitoring periods for each comparison

Coverage Requirement: Medical and Drug Coverage

Pre-exposure enrollment (days): 12 months (365 days)

Enrollment Gap: 45 days

Sex: Female or Male only

**Age Groups:** 18-29, 30-44, 45-54, 55-64, 65-74, 75-84, 85+ years

18-64, 65+ years (PS matching only)

Patient-level Return: No
Envelope Macro Use: No
Freeze Data: Yes

	Comparison 8		
	Exposure of Interest Group	Reference Group	
Monitoring Period Start	8/	1/2009	
Monitoring Period End	9/3	30/2015	
Exposure	Saxagliptin	Sitagliptin	
Incidence with Respect to	Saxagliptin, sitagliptin	Saxagliptin, sitagliptin	
Washout (days)	365 days	365 days	
	Death,	Death,	
Evnosuro Enicodo Truncation	Query end date,	Query end date,	
Exposure Episode Truncation Criteria	End of exposure use,	End of exposure use,	
Criteria	Occurrence of first hHF,	Occurrence of first hHF,	
	Use of sitagliptin	Use of saxagliptin	
Cohort Definition	Only the first valid treatment episode during the query period (01)	Only the first valid treatment episode during the query period (01)	
Exposure Episode Gap	33% previous days' supply	33% previous days' supply	
Exposure Extension Period	12 days	12 days	
Minimum Episode Duration			
Minimum Days Supplied			

Comr	parison 9
Exposure of Interest Group	Reference Group
8/1	./2009
9/3	0/2015
Saxagliptin	Pioglitazone
Saxagliptin, pioglitazone	Saxagliptin, pioglitazone
365 days	365 days
Death,	Death,
Query end date,	Query end date,
End of exposure use,	End of exposure use,
Occurrence of first hHF,	Occurrence of first hHF,
Use of Pioglitazone	Use of Saxagliptin
Only the first valid treatment episode during the query period (01)	Only the first valid treatment episode during the query period (01)
33% previous days' supply	33% previous days' supply
12 days	12 days
1 day	1 day
1 day	1 day



Γ	Event/Outcome	hHF	hHF	hHF	hHF
	Care Setting/Diagnosis Position	Inpatient Primary (IPP)	IPP	IPP	IPP
	Event Incidence with Respect to	hHF or AMI	hHF or AMI	hHF or AMI	hHF or AMI
Outcome Definition	Event Incidence Criteria Care Setting / Diagnosis Position	IPP	IPP	IPP	IPP
	Event Washout (days)	60 days	60 days	60 days	60 days
L	Blackout Period	0 days	0 days	0 days	0 days
_					
	Conditions	Diabetes (diagnosis or medication, not including short-acting insulins)	Diabetes (diagnosis or medication, not including short-acting insulins)	Diabetes (diagnosis or medication, not including short-acting insulins)	Diabetes (diagnosis or medication including short-acting insulins
	Include or Exclude	Inclusion	Inclusion	Inclusion	Inclusion
	Care Setting/Diagnosis Position	Any	Any	Any	Any
	Lookback Period	(-365, -1)	(-365, -1)	(-365, -1)	(-365, -1)
L	Number of Code Occurrences	1 instance	1 instance	1 instance	1 instance
_					
	Conditions	Gestational diabetes	Gestational diabetes	Gestational diabetes	Gestational diabetes
	Include or Exclude	Exclusion	Exclusion	Exclusion	Exclusion
	Care Setting/Diagnosis Position	Any	Any	Any	Any
	Lookback Period	(-365, 0)	(-365, 0)	(-365, 0)	(-365, 0)
L	Number of Code Occurrences	1 instance	1 instance	1 instance	1 instance
Г	O and this are			Comparison has at fallows	Connection beautiful
Criteria	Conditions			Congestive heart failure	Congestive heart failure
	Include or Exclude			Exclusion	Exclusion
	Care Setting/Diagnosis Position			Any	Any
	Lookback Period			(-365, -1)	(-365, -1)
Ī	Number of Code Occurrences			1 instance	1 instance



hm
orit
۸Ig
ng/
iji
ock
Şţ

Baseline Covariates/Utilization/Comorbidity Score

Overlap Percentage Processing	Default	Default
Range of Allowable Amount Supplied	N/A	N/A
Range of Allowable Days Supplied	Max 120 Days (inclusive)	Max 120 Days (inclusive)
Same Day Dispensing (Amount Supplied)	Sum	Sum
Same Day Dispensing (Days Supplied)	Sum	Sum

Sum	Sum
Sum	Sum
Max 120 Days (inclusive)	Max 120 Days (inclusive)
N/A	N/A
Default	Default

Covariates	(See Covariates table)	
Care Setting/Diagnosis Position	inpatient (IP*), outpatient (AV* only) (Stroke (narrow), AMI (narrow), and hHF must have Diagnosis Position of Primary)	
Covariate Evaluation Window (days)	(-365, -1) for Baseline or (0, 0) for Concurrent unless otherwise stated	
Comorbidity Score Evaluation window (days)	(-365, -1)	
Medical Utilization Evaluation Window	(-365, -1)	
Medical Utilization Care setting	IP, Inpatient stay (IS), AV, Other ambulatory visit (OA), Emergency department (ED)	
Drug Utilization Evaluation Window	(-365, -1)	

(See Covariates table)
inpatient (IP*), outpatient (AV* only) (Stroke (narrow), AMI (narrow), and hHF must have Diagnosis Position of Primary)
(-365, -1) for Baseline or (0, 0) for Concurrent unless otherwise stated
(-365, -1)
(-365, -1)
IP, IS, AV, OA, ED
(-365, -1)





Analysis	326
Subgroup	200.000
alveis/	, , , , , , , , , , , , , , , , , , , ,
ity Score An	2000
Pronensit	

Analysis type	Propensity score analysis	
Perform HDPS Analysis	No	
Matching Ratio	1:1	
Matching Caliper Settings	0.01	
	Prior cardiovascular disease (Yes, No)	
Subgroup Analyses	Age groups (00-64, 65+ years)	
	Sex (Male, Female)	
Population used for rematching within subgroups	Total population	

Propensity score analysis
No
1:1
0.01
Prior cardiovascular disease (Yes, No)
Age groups (00-64, 65+ years)
Sex (Male, Female)
Total population



#### Appendix H.6. Specifications for Parameters in this Request, Comparison 10; Saxagliptin vs Long-acting insulins, Comparison 11; Saxagliptin vs Second-generation sulfonylureas

This request utilized the Cohort Identification and Descriptive Analysis (CIDA) module, with Propensity Score Matching (PSM) Analysis, version 7.3.4 to recreate a protocol-based assessment (PBA) of investigation on acute myocardial infarction (AMI) and hospitalized heart failure (hHF) following saxagliptin or sitagliptin use in comparison to long-acting insulin, pioglitazone, and second-generation sulfonylureas using updated data and CIDA features.

Query Period: See specifications for monitoring periods for each comparison

Coverage Requirement: Medical and Drug Coverage

Pre-exposure enrollment (days): 12 months (365 days)

Enrollment Gap: 45 days

Sex: Female or Male only

Age Groups: 18-29, 30-44, 45-54, 55-64, 65-74, 75-84, 85+ years

18-64, 65+ years (PS matching only)

Patient-level Return: No
Envelope Macro Use: No
Freeze Data: Yes

	Comparison 10		
	Exposure of Interest Group	Reference Group	
Monitoring Period Start	8/1,	/2009	
Monitoring Period End	9/30	/2015	
Exposure	Saxagliptin	Long-acting insulins	
Incidence with Respect to	Saxagliptin, long-acting insulins	Saxagliptin, long-acting insulins	
Washout (days)	365 days	365 days	
Exposure Episode Truncation Criteria	Death, Query end date, End of exposure use, Occurrence of first hHF, Use of long-acting insulins	Death, Query end date, End of exposure use, Occurrence of first hHF, Use of saxagliptin	
Cohort Definition	Only the first valid treatment episode during the query period (01)	Only the first valid treatment episode during the query period (01)	
Exposure Episode Gap	33% previous days' supply	33% previous days' supply	
Exposure Extension Period	12 days	12 days	
Minimum Episode Duration	1 day	1 day	
Minimum Days Supplied	1 day	1 day	

Comparison 11				
Exposure of Interest Group	Reference Group			
8/1/2009				
9/30/	2015			
Saxagliptin	Second-generation sulfonylureas			
Saxagliptin, second-generation	Saxagliptin, second-generation			
sulfonylureas	sulfonylureas			
365 days	365 days			
Death,	Death,			
Query end date,	Query end date,			
End of exposure use,	End of exposure use,			
Occurrence of first hHF,	Occurrence of first hHF,			
Use of second-generation sulfonylureas	Use of saxagliptin			
Only the first valid treatment episode during the query period (01)	Only the first valid treatment episode during the query period (01)			
33% previous days' supply	33% previous days' supply			
12 days	12 days			
1 day	1 day			
1 day	1 day			

Drug/Exposure Definition



## Appendix H.6. Specifications for Parameters in this Request, Comparison 10; Saxagliptin vs Long-acting insulins, Comparison 11; Saxagliptin vs Second-generation sulfonylureas

	Event/Outcome	hHF	hHF	hHF	hHF
ion	Care Setting/Diagnosis Position	Inpatient Primary (IPP)	IPP	IPP	IPP
Definit	Event Incidence with Respect to	hHF or AMI	hHF or AMI	hHF or AMI	hHF or AMI
Outcome Definition	Event Incidence Criteria Care Setting / Diagnosis Position	IPP	IPP	IPP	IPP
0	Event Washout (days)	60 days	60 days	60 days	60 days
L	Blackout Period	0 days	0 days	0 days	0 days
noisi	Conditions	Diabetes (diagnosis or medication, not including short-acting insulins)	Diabetes (diagnosis or medication, not including short-acting insulins)	Diabetes (diagnosis or medication, not including short-acting insulins)	Diabetes (diagnosis or medication, not including short-acting insulins)
ria 'ia	Include or Exclude	Inclusion	Inclusion	Inclusion	Inclusion
inclusion/ exclusion Criteria	Care Setting/Diagnosis Position	Any	Any	Any	Any
SINS	Lookback Period	(-365, -1)	(-365, -1)	(-365, -1)	(-365, -1)
	Number of Code Occurrences	1 instance	1 instance	1 instance	1 instance
uo 🔽	Conditions	Gestational diabetes	Gestational diabetes	Gestational diabetes	Gestational diabetes
clus	Include or Exclude	Exclusion	Exclusion	Exclusion	Exclusion
Inclusion/ Exclusion Criteria	Care Setting/Diagnosis Position	Any	Any	Any	Any
lusic	Lookback Period	(-365, 0)	(-365, 0)	(-365, 0)	(-365, 0)
<u>luc</u>	Number of Code Occurrences	1 instance	1 instance	1 instance	1 instance
Inclusion/ Exclusion Criteria	Conditions	Short-acting insulin use only (defined as: Only one diabetes medication class (see Covariates table) AND this class is a short-acting insulin dispensing)	Short-acting insulin use only (defined as: Only one diabetes medication class (see Covariates table) AND this class is a short-acting insulin dispensing)		
n/E	Include or Exclude	Exclusion	Exclusion		
clusio	Care Setting/Diagnosis Position	Any	Any		
드	Lookback Period	(-365, -1)	(-365, -1)		
	Number of Code Occurrences	1 instance	1 instance		



(-365, -1)

#### Appendix H.6. Specifications for Parameters in this Request, Comparison 10; Saxagliptin vs Long-acting insulins, Comparison 11; Saxagliptin vs Second-generation sulfonylureas

(-365, -1)

Same Day Dispensing (Days Supplied)	Sum	Sum	Sum	Sum	
Same Day Dispensing (Amount Supplied)	Sum	Sum	Sum	Sum	
Range of Allowable Days Supplied	Max 120 Days (inclusive)	Max 120 Days (inclusive)	Max 120 Days (inclusive)	Max 120 Days (inclusive)	
Range of Allowable Amount Supplied	N/A	N/A	N/A	N/A	
Overlap Percentage Processing	Default	Default	Default	Default	
Covariates		riates table)	(See Covariates table)		
Care Setting/Diagnosis Position	Primary)  (-365, -1)  for Baseline  or  (0, 0)  for Concurrent  unless otherwise stated  (-365, -1)  (-365, -1)  IP. Inpatient stay (IS). AV. Other ambulatory visit (OA). Emergency		inpatient (IP*), outpatient (AV* only) (Stroke (narrow), AMI (narrow), and hHF must have Diagnosis Position of Primary)		
Covariate Evaluation Window (days)			for Ba (0 for Cor	(-365, -1) for Baseline or (0, 0) for Concurrent unless otherwise stated	
Comorbidity Score Evaluation window (days)			(-365, -1) (-365, -1) (P, IS, AV, OA, ED		
Medical Utilization Evaluation Window					
Medical Utilization Care setting					
Drug Utilization Evaluation	1.26	51)	(-365, -1)		

Window



## Appendix H.6. Specifications for Parameters in this Request, Comparison 10; Saxagliptin vs Long-acting insulins, Comparison 11; Saxagliptin vs Second-generation sulfonylureas

	Αı
sis	Ρē
naly	Pe M
ıp Aı	Μ
ensity Score Analysis/Subgroup Analysis	Su

Analysis type	Propensity score analysis		
Perform HDPS Analysis	No		
Matching Ratio	1:1		
Matching Caliper Settings	0.01		
	Prior cardiovascular disease (Yes, No)		
Subgroup Analyses	Age groups (00-64, 65+ years)		
	Sex (Male, Female)		
Population used for rematching within subgroups	Total population		

Propensity score analysis
No
1:1
0.01
Prior cardiovascular disease (Yes, No)
Age groups (00-64, 65+ years)
Sex (Male, Female)
Total population



This request utilized the Cohort Identification and Descriptive Analysis (CIDA) module, with Propensity Score Matching (PSM) Analysis, version 7.3.4 to recreate a protocol-based assessment (PBA) of investigation on acute myocardial infarction (AMI) and hospitalized heart failure (hHF) following saxagliptin or sitagliptin use in comparison to long-acting insulin, pioglitazone, and second-generation sulfonylureas using updated data and CIDA features.

**Query Period:** See specifications for monitoring periods for each comparison

Coverage Requirement: Medical and Drug Coverage

Pre-exposure enrollment (days): 12 months (365 days)

Enrollment Gap: 45 days

Sex: Female or Male only

**Age Groups:** 18-29, 30-44, 45-54, 55-64, 65-74, 75-84, 85+ years

18-64, 65+ years (PS matching only)

Patient-level Return: No
Envelope Macro Use: No
Freeze Data: Yes

	Comparison 12		
	Exposure of Interest Group	Reference Group	
Monitoring Period Start	10/1	/2006	
Monitoring Period End	9/30	/2015	
Exposure	Sitagliptin	Pioglitazone	
Incidence with Respect to	Sitagliptin, pioglitazone	Sitagliptin, pioglitazone	
Washout (days)	365 days	365 days	
	Death,	Death,	
Francisco Francisco do Trumpotico	Query end date,	Query end date,	
Exposure Episode Truncation Criteria	End of exposure use,	End of exposure use,	
Criteria	Occurrence of first hHF,	Occurrence of first hHF,	
	Use of pioglitazone	Use of sitagliptin	
	Only the first valid treatment episode	Only the first valid treatment episode	
Cohort Definition	during the query period (01)	during the query period (01)	
Exposure Episode Gap	33% previous days' supply	33% previous days' supply	
Exposure Extension Period	12 days	12 days	
Minimum Episode Duration	1 day	1 day	
Minimum Days Supplied	1 day	1 day	

Comparison 13		
Exposure of Interest Group	Reference Group	
10/1	/2006	
9/30	/2015	
Sitagliptin	Long-acting insulins	
Sitagliptin, long-acting insulins	Sitagliptin, long-acting insulins	
365 days	365 days	
Death,	Death,	
Query end date,	Query end date,	
End of exposure use,	End of exposure use,	
Occurrence of first hHF,	Occurrence of first hHF,	
Use of long-acting insulins	Use of sitagliptin	
Only the first valid treatment episode	Only the first valid treatment episode	
during the query period (01)	during the query period (01)	
33% previous days' supply	33% previous days' supply	
12 days	12 days	
1 day	1 day	
1 day	1 day	



	Event/Outcome	hHF	hHF	hHF	hHF
ion	Care Setting/Diagnosis Position	Inpatient Primary (IPP)	IPP	IPP	IPP
Definition	Event Incidence with Respect to	hHF or AMI	hHF or AMI	hHF or AMI	hHF or AMI
Outcome	Event Incidence Criteria Care Setting / Diagnosis Position	IPP	IPP	IPP	IPP
	Event Washout (days)	60 days	60 days	60 days	60 days
L	Blackout Period	0 days	0 days	0 days	0 days
sion	Conditions	Diabetes (diagnosis or medication, not including short-acting insulins)	Diabetes (diagnosis or medication, not including short-acting insulins)	Diabetes (diagnosis or medication, not including short-acting insulins)	Diabetes (diagnosis or medication, not including short-acting insulins)
xclu ia	Include or Exclude	Inclusion	Inclusion	Inclusion	Inclusion
Inclusion/Exclusion Criteria	Care Setting/Diagnosis Position	Any	Any	Any	Any
clus	Lookback Period	(-365, -1)	(-365, -1)	(-365, -1)	(-365, -1)
<u> </u>	Number of Code Occurrences	1 instance	1 instance	1 instance	1 instance
ے ا	Conditions	Gestational diabetes	Gestational diabetes	Gestational diabetes	Gestational diabetes
lusic	Include or Exclude	Exclusion	Exclusion	Exclusion	Exclusion
Inclusion/ Exclusion Criteria	Care Setting/Diagnosis Position	Any	Any	Any	Any
lusic	Lookback Period	(-365, 0)	(-365, 0)	(-365, 0)	(-365, 0)
luc	Number of Code Occurrences	1 instance	1 instance	1 instance	1 instance
inclusion/ Exclusion Criteria	Conditions	Congestive heart failure	Congestive heart failure	Short-acting insulin use only (defined as: Only one diabetes medication class (see Covariates table) AND this class is a short-acting insulin dispensing)	Short-acting insulin use only (defined as: Only one diabetes medication class (see Covariates table) AND this class is a short-acting insulin dispensing)
n/E	Include or Exclude	Exclusion	Exclusion	Exclusion	Exclusion
ıclusio	Care Setting/Diagnosis Position	Any	Any	Any	Any
=	Lookback Period	(-365, -1)	(-365, -1)	(-365, -1)	(-365, -1)
	Number of Code Occurrences	1 instance	1 instance	1 instance	1 instance



Same Day Dispensing (Days Supplied)	Sum	Sum	Sum	Sum
Same Day Dispensing (Amount Supplied)	Sum	Sum	Sum	Sum
Range of Allowable Days Supplied	Max 120 Days (inclusive)	Max 120 Days (inclusive)	Max 120 Days (inclusive)	Max 120 Days (inclusive)
Range of Allowable Amount Supplied	N/A	N/A	N/A	N/A
Overlap Percentage Processing	Default	Default	Default	Default
Covariates	(See Covariates table)		(See Covar	riates table)
Care Setting/Diagnosis Position	inpatient (IP*), outpatient (AV* only)  (Stroke (narrow), AMI (narrow), and hHF must have Diagnosis Position of Primary)		inpatient (IP*), outpatient (AV* only) (Stroke (narrow), AMI (narrow), and hHF must have Diagnosis Position of Primary)	
Covariate Evaluation Window (days)	(-365, -1) for Baseline or (0, 0) for Concurrent unless otherwise stated		for Ba (0 for Cor	5, -1) aseline or , 0) ncurrent orwise stated
Comorbidity Score Evaluation window (days)	(-365, -1)		(-36	5, -1)
Medical Utilization Evaluation Window	(-365, -1)		(-36	5, -1)
Medical Utilization Care setting	IP, Inpatient stay (IS), AV, Other ambulatory visit (OA), Emergency department (ED)		IP, IS, A	V, OA, ED
Drug Utilization Evaluation Window	(-365, -1)		(-36	5, -1)



# Appendix H.7. Specifications for Parameters in this Request, Comparison 12; Sitagliptin vs Pioglitazone, Comparison 13; Sitagliptin vs Long-acting insulins

p Analysis
s/Subgroup A
Score Analysi
pensity Sco

Analysis type	Propensity score analysis	
Perform HDPS Analysis	No	
Matching Ratio	1:1	
Matching Caliper Settings	0.01	
	Prior cardiovascular disease (Yes, No)	
Subgroup Analyses	Age groups (00-64, 65+ years)	
	Sex (Male, Female)	
Population used for rematching within subgroups	Total population	

Propensity score analysis
No
1:1
0.01
Prior cardiovascular disease
(Yes, No)
Age groups
(00-64, 65+ years)
Sex
(Male, Female)
Total population



This request utilized the Cohort Identification and Descriptive Analysis (CIDA) module, with Propensity Score Matching (PSM) Analysis, version 7.3.4 to recreate a protocol-based assessment (PBA) of investigation on acute myocardial infarction (AMI) and hospitalized heart failure (hHF) following saxagliptin or sitagliptin use in comparison to long-acting insulin, pioglitazone, and second-generation sulfonylureas using updated data and CIDA features.

Query Period: See specifications for monitoring periods for each comparison

Best analysis will be distributed to all DPs except MCRF

Coverage Requirement: Medical and Drug Coverage

Pre-exposure enrollment (days): 12 months (365 days)

Enrollment Gap: 45 days

Sex: Female or Male only

**Age Groups:** 18-29, 30-44, 45-54, 55-64, 65-74, 75-84, 85+ years

18-64, 65+ years (PS matching only)

Patient-level Return: No
Envelope Macro Use: No
Freeze Data: Yes

	Comparison 14		
	Exposure of Interest Group	Reference Group	
Monitoring Period Start	10/1,	/2006	
Monitoring Period End	9/30	/2015	
Exposure	Sitagliptin	Second-generation sulfonylureas	
Incidence with Respect to	Sitagliptin, second-generation sulfonylureas	Sitagliptin, second-generation sulfonylureas	
Washout (days)	365	365	
	Death, Query end date,	Death, Query end date,	
Exposure Episode Truncation Criteria	End of exposure use, Occurrence of first hHF, Use of second-generation sulfonylureas	End of exposure use, Occurrence of first hHF, Use of sitagliptin	
Cohort Definition	Only the first valid treatment episode during the query period (01)	Only the first valid treatment episode during the query period (01)	
Exposure Episode Gap	33% previous days' supply	33% previous days' supply	
Exposure Extension Period	re Extension Period 12 days 12 days		
Minimum Episode Duration	1 day 1 day		
Minimum Days Supplied	1 day 1 day		

## Appendix H.8. Specifications for Parameters in this Request, Comparison 14; Sitagliptin vs Second-generation sulfonylureas

Event/Outcome	hHF	hHF
Care Setting/Diagnosis Position	Inpatient Primary (IPP)	IPP
Event Incidence with Respect to	hHF or AMI	hHF or AMI
Event Incidence Criteria Care Setting / Diagnosis Position	IPP	IPP
Event Washout (days)	60	60
Blackout Period	0 days	0 days
	Diabetes (diagnosis or medication, not including short-acting	Diabetes (diagnosis or medication, not including short-actin
Conditions	insulins)	insulins)
Include or Exclude	Inclusion	Inclusion
Care Setting/Diagnosis Position	Any	Any
Lookback Period	(-365, -1)	(-365, -1)
Number of Code Occurrences	1 instance	1 instance
Conditions	Gestational diabetes	Gestational diabetes
Include or Exclude	Exclusion	Exclusion
Care Setting/Diagnosis Position	Any	Any
Lookback Period	(-365, 0)	(-365, 0)
Number of Code Occurrences	1 instance	1 instance
Conditions		
Include or Exclude		
Care Setting/Diagnosis Position		
Lookback Period		
Number of Code Occurrences		



Stockpiling Algorithm	
Baseline Covariates/Utilization/Comorbidity Score	

Same Day Dispensing	Cum	Cum			
(Days Supplied)	Sum	Sum			
Same Day Dispensing	Sum	Cum			
(Amount Supplied)	Sum	Sum			
Range of Allowable	May 120 Days (inclusiva)	May 120 Days (inclusive)			
Days Supplied	Max 120 Days (inclusive)	Max 120 Days (inclusive)			
Range of Allowable	N/A	N/A			
Amount Supplied	N/A	N/A			
Overlap Percentage Processing	Default	Default			

Covariates	(See Covariates table)		
Care Setting/Diagnosis Position	inpatient (IP*), outpatient (AV* only) (Stroke (narrow), AMI (narrow), and hHF must have Diagnosis Position of Primary)		
(-365, -1)  for Baseline  or  (0, 0)  for Concurrent  unless otherwise stated			
Comorbidity Score Evaluation window (days)	(-365, -1)		
Medical Utilization Evaluation Window	(-365, -1)		
Medical Utilization Care setting	IP, Inpatient stay (IS), AV, Other ambulatory visit (OA), Emergency department (ED)		
Drug Utilization Evaluation Window	(-365, -1)		



## Appendix H.8. Specifications for Parameters in this Request, Comparison 14; Sitagliptin vs Second-generation sulfonylureas

ensity Score Analysis/Subgroup Analysis	

Analysis type	Propensity score analysis	
Perform HDPS Analysis	No	
Matching Ratio	1:1	
Matching Caliper Settings	0.01	
Subgroup Analyses	Prior cardiovascular disease (Yes, No)	
	Age groups (00-64, 65+ years)	
	Sex (Male, Female)	
Population used for rematching within subgroups	Total population	



Appendix I. List and Definition of Covariates Appearing in Table 1, Propensity Score Model (PSM), or Subgroup Definition in All Comparisons, All Analyses and Outcomes

Group	Covariate	Code Type	Care Setting	Form	Time (days)	Analysis
Prior Cardiovascular Disease	Prior acute myocardial infarction (AMI) (broad)	Diagnosis (Dx),	Inpatient (IP*),	Categorical	(-365, -61)	No PS model
		Procedure (Px)	Ambulatory visit (AV*)			
Prior Cardiovascular Disease	Prior acute myocardial infarction (AMI) (narrow)	Dx, Px	Inpatient primary (IPP)	Categorical	(-365, -61)	PS model
Prior Cardiovascular Disease	All prior acute myocardial infarction (AMI) (broad)	Dx, Px	IP*, AV*	Categorical	(-365, -1)	No PS model
Prior Cardiovascular Disease	Prior hospitalized heart failure (hHF)	Dx, Px	IPP	Categorical	(-365, -61)	hHF outcome only
Prior Cardiovascular Disease	Other ischemic heart disease	Dx, Px	IP*, AV*	Categorical	(-365, -1)	PS model
Prior Cardiovascular Disease	Heart failure	Dx, Px	IP*, AV*	Categorical	(-365, -1)	PS model
Prior Cardiovascular Disease	Other heart disease	Dx, Px	IP*, AV*	Categorical	(-365, -1)	PS model
Prior Cardiovascular Disease	Stroke (broad)	Dx, Px	IP*, AV*	Categorical	(-365, -1)	PS model
Prior Cardiovascular Disease	Stroke (narrow)	Dx, Px	IPP	Categorical	(-365, -1)	PS model
Prior Cardiovascular Disease	Peripheral arterial disease	Dx, Px	IP*, AV*	Categorical	(-365, -1)	PS model
Prior Cardiovascular Disease	All coronary revascularization procedures (see below)	Dx, Px	IP*, AV*	Categorical	(-365, -1)	PS model
Prior Cardiovascular Disease	Coronary artery bypass graft	Dx, Px	IP*, AV*	Categorical	(-365, -1)	No PS model
Prior Cardiovascular Disease	Percutaneous coronary intervention	Dx, Px	IP*, AV*	Categorical	(-365, -1)	No PS model
Prior Cardiovascular Disease	All carotid revascularization procedures (see below)	Dx, Px	IP*, AV*	Categorical	(-365, -1)	PS model
Prior Cardiovascular Disease	Carotid endarterectomy, stenting, angioplasty, or atherectomy	Dx, Px	IP*, AV*	Categorical	(-365, -1)	No PS model
Prior Cardiovascular Disease	Carotid bypass	Dx, Px	IP*, AV*	Categorical	(-365, -1)	No PS model
Prior Cardiovascular Disease	All lower extremity revascularization (see below)	Dx, Px	IP*, AV*	Categorical	(-365, -1)	PS model
Prior Cardiovascular Disease	Lower extremity endarterectomy, stenting, angioplasty, or	Dx, Px	IP*, AV*	Categorical	(-365, -1)	No PS model
	atherectomy					
Prior Cardiovascular Disease	Lower extremity bypass	Dx, Px	IP*, AV*	Categorical	(-365, -1)	No PS model
Prior Cardiovascular Disease	Lower extremity amputation	Dx, Px	IP*, AV*	Categorical	(-365, -1)	No PS model
Prior Cardiovascular Disease	All prior cardiovascular disease covariates	Dx, Px	IP*, AV*	Categorical	(-365, -1)	Subgroup definition
Comorbidities	Asthma	Dx, Px	IP*, AV*	Categorical	(-365, -1)	PS model
Comorbidities	Cancer (excluding non-melanoma skin cancer)	Dx, Px	IP*, AV*	Categorical	(-365, -1)	PS model
Comorbidities	Chronic kidney disease (excluding ESRD)	Dx, Px	IP*, AV*	Categorical	(-365, -1)	PS model
Comorbidities	Chronic obstructive pulmonary disease	Dx, Px	IP*, AV*	Categorical	(-365, -1)	PS model
Comorbidities	Dementia	Dx, Px	IP*, AV*	Categorical	(-365, -1)	PS model
Comorbidities	Depression	Dx, Px	IP*, AV*	Categorical	(-365, -1)	PS model
Comorbidities	End stage renal disease (ESRD)	Dx, Px	IP*, AV*	Categorical	(-365, -1)	PS model



Appendix I. List and Definition of Covariates Appearing in Table 1, Propensity Score Model (PSM), or Subgroup Definition in All Comparisons, All Analyses and Outcomes

Group	Covariate	Code Type	Care Setting	Form	Time (days)	Analysis
Comorbidities	Fracture	Dx, Px	IP*, AV*	Categorical	(-365, -1)	PS model
Comorbidities	HIV/AIDS	Dx, Px	IP*, AV*	Categorical	(-365, -1)	PS model
Comorbidities	Hyperlipidemia or lipid disorder	Dx, Px	IP*, AV*	Categorical	(-365, -1)	PS model
Comorbidities	Hypertension	Dx, Px	IP*, AV*	Categorical	(-365, -1)	PS model
Comorbidities	Hypoglycemia	Dx, Px	IP*, AV*	Categorical	(-365, -1)	PS model
Comorbidities	Obesity (or weight gain)	Dx, Px	IP*, AV*	Categorical	(-365, -1)	PS model
Comorbidities	Osteoporosis	Dx, Px	IP*, AV*	Categorical	(-365, -1)	PS model
Comorbidities	Peripheral neuropathy	Dx, Px	IP*, AV*	Categorical	(-365, -1)	PS model
Comorbidities	Tobacco use	Dx, Px	IP*, AV*	Categorical	(-365, -1)	PS model
Comorbidities	All comorbidity covariates	Dx, Px	IP*, AV*	Categorical	(-365, -1)	No PS model
Anti-Diabetics	Alpha-glucosidase inhibitors	Rx	N/A	Categorical	(-365, -1)	PS model
Anti-Diabetics	Biguanides	Rx	N/A	Categorical	(-365, -1)	PS model
Anti-Diabetics	Other dipeptidyl peptidase 4 (DPP-4) inhibitors	Rx	N/A	Categorical	(-365, -1)	PS model
Anti-Diabetics	Glucagon-like peptide-1 (GLP-1) analogues	Rx	N/A	Categorical	(-365, -1)	PS model
Anti-Diabetics	Meglitinides	Rx	N/A	Categorical	(-365, -1)	PS model
Anti-Diabetics	Saxagliptin*	Rx	N/A	Categorical	(-365, -1)	PS model
Anti-Diabetics	Sitagliptin*	Rx	N/A	Categorical	(-365, -1)	PS model
Anti-Diabetics	Pioglitazone*	Rx	N/A	Categorical	(-365, -1)	PS model
Anti-Diabetics	First-generation sulfonylureas	Rx	N/A	Categorical	(-365, -1)	PS model
Anti-Diabetics	Second-generation sulfonylureas*	Rx	N/A	Categorical	(-365, -1)	PS model
Anti-Diabetics	Long-acting insulins*	Rx	N/A	Categorical	(-365, -1)	PS model
Anti-Diabetics	Short-acting insulins	Rx	N/A	Categorical	(-365, -1)	PS model
Anti-Diabetics	Other thiazolidinediones	Rx	N/A	Categorical	(-365, -1)	PS model
Anti-Diabetics	Sodium-glucose cotransporter-2 (SGLT-2) inhibitors	Rx	N/A	Categorical	(-365, -1)	PS model
Anti-Diabetics	Amylin analog-types	Rx	N/A	Categorical	(-365, -1)	PS model
Anti-Diabetics	All anti-diabetics	Rx	N/A	Categorical	(-365, -1)	No PS model
Anti-Hypertensive Agents	Angiotensin-converting enzyme (ACE) inhibitors	Rx	N/A	Categorical	(-365, -1)	PS model
Anti-Hypertensive Agents	Alpha blockers	Rx	N/A	Categorical	(-365, -1)	PS model
Anti-Hypertensive Agents	Angiotensin receptor blockers	Rx	N/A	Categorical	(-365, -1)	PS model
Anti-Hypertensive Agents	Beta blockers	Rx	N/A	Categorical	(-365, -1)	PS model
Anti-Hypertensive Agents	Calcium channel blockers	Rx	N/A	Categorical	(-365, -1)	PS model
Anti-Hypertensive Agents	Direct vasodilators	Rx	N/A	Categorical	(-365, -1)	PS model



Appendix I. List and Definition of Covariates Appearing in Table 1, Propensity Score Model (PSM), or Subgroup Definition in All Comparisons, All Analyses and Outcomes

Group	Covariate	Code Type	Care Setting	Form	Time (days)	Analysis
Anti-Hypertensive Agents	Loop diuretics	Rx	N/A	Categorical	(-365, -1)	PS model
Anti-Hypertensive Agents	Aldosterone receptor agonists (ARAs)	Rx	N/A	Categorical	(-365, -1)	PS model
Anti-Hypertensive Agents	Non-ARA potassium sparing diuretics	Rx	N/A	Categorical	(-365, -1)	PS model
Anti-Hypertensive Agents	Thiazide diuretics	Rx	N/A	Categorical	(-365, -1)	PS model
Anti-Hypertensive Agents	Renin inhibitors	Rx	N/A	Categorical	(-365, -1)	PS model
Anti-Hypertensive Agents	Central alpha-2 receptor agonists (clonidine, all combinations)	Rx	N/A	Categorical	(-365, -1)	PS model
Anti-Hypertensive Agents	All anti-hypertensive agents	Rx	N/A	Categorical	(-365, -1)	No PS model
Lipid-Lowering Agents	Lipid-lowering agents	Rx	N/A	Categorical	(-365, -1)	PS model
Anti-Diabetics Concurrent	Alpha-glucosidase inhibitors	Rx	N/A	Categorical	(0, 0)	PS model
Anti-Diabetics Concurrent	Biguanides	Rx	N/A	Categorical	(0, 0)	PS model
Anti-Diabetics Concurrent	Other DPP-4 inhibitors	Rx	N/A	Categorical	(0, 0)	PS model
Anti-Diabetics Concurrent	GLP-1 analogues	Rx	N/A	Categorical	(0, 0)	PS model
Anti-Diabetics Concurrent	Meglitinides	Rx	N/A	Categorical	(0, 0)	PS model
Anti-Diabetics Concurrent	Saxagliptin*	Rx	N/A	Categorical	(0, 0)	PS model
Anti-Diabetics Concurrent	Sitagliptin*	Rx	N/A	Categorical	(0, 0)	PS model
Anti-Diabetics Concurrent	Pioglitazone*	Rx	N/A	Categorical	(0, 0)	PS model
Anti-Diabetics Concurrent	First-generation sulfonylureas	Rx	N/A	Categorical	(0, 0)	PS model
Anti-Diabetics Concurrent	Second-generation sulfonylureas*	Rx	N/A	Categorical	(0, 0)	PS model
Anti-Diabetics Concurrent	Long-acting insulins*	Rx	N/A	Categorical	(0, 0)	PS model
Anti-Diabetics Concurrent	Short-acting insulins	Rx	N/A	Categorical	(0, 0)	PS model
Anti-Diabetics Concurrent	Other thiazolidinediones	Rx	N/A	Categorical	(0, 0)	PS model
Anti-Diabetics Concurrent	SGLT-2 inhibitors	Rx	N/A	Categorical	(0, 0)	PS model
Anti-Diabetics Concurrent	Amylin analog-types	Rx	N/A	Categorical	(0, 0)	PS model
Anti-Diabetes Concurrent	All anti-diabetics	Rx	N/A	Categorical	(0, 0)	No PS model
Anti-Hypertensive Agents Concurrent	Angiotensin-converting enzyme inhibitors	Rx	N/A	Categorical	(0, 0)	PS model
Anti-Hypertensive Agents Concurrent	Alpha blockers	Rx	N/A	Categorical	(0, 0)	PS model
Anti-Hypertensive Agents Concurrent	Angiotensin receptor blockers	Rx	N/A	Categorical	(0, 0)	PS model
Anti-Hypertensive Agents Concurrent	Beta blockers	Rx	N/A	Categorical	(0, 0)	PS model
Anti-Hypertensive Agents Concurrent	Calcium channel blockers	Rx	N/A	Categorical	(0, 0)	PS model
Anti-Hypertensive Agents Concurrent	Direct vasodilators	Rx	N/A	Categorical	(0, 0)	PS model
Anti-Hypertensive Agents Concurrent	Loop diuretics	Rx	N/A	Categorical	(0, 0)	PS model
Anti-Hypertensive Agents Concurrent	Aldosterone receptor agonists (ARAs)	Rx	N/A	Categorical	(0, 0)	PS model



Appendix I. List and Definition of Covariates Appearing in Table 1, Propensity Score Model (PSM), or Subgroup Definition in All Comparisons, All Analyses and Outcomes

Group	Covariate	Code Type	Care Setting	Form	Time (days)	Analysis
Anti-Hypertensive Agents Concurrent	Non-ARA potassium sparing diuretics	Rx	N/A	Categorical	(0, 0)	PS model
Anti-Hypertensive Agents Concurrent	Thiazide diuretics	Rx	N/A	Categorical	(0, 0)	PS model
Anti-Hypertensive Agents Concurrent	Renin inhibitors	Rx	N/A	Categorical	(0, 0)	PS model
Anti-Hypertensive Agents Concurrent	Central alpha-2 receptor agonists (clonidine, all combinations)	Rx	N/A	Categorical	(0, 0)	PS model
Anti-Hypertensive Agents Concurrent	All anti-hypertensive agents	Rx	N/A	Categorical	(0, 0)	No PS model
Lipid-Lowering Agents Concurrent	Lipid-lowering agents	Rx	N/A	Categorical	(0, 0)	PS model
Demographics	Age	N/A	N/A	Continuous	N/A	PS model
Demographics	Sex	N/A	N/A	Categorical	N/A	PS model
Demographics	Calendar year	N/A	N/A	Categorical	N/A	PS model
Demographics	Race/ethnicity	N/A	N/A	Categorical	N/A	PS model
Utilization	Non-acute institutional stay (IS visit) during prior year	N/A	N/A	Categorical	(-365, -1)	PS model
Utilization	Any hospitalization (IP visit) within prior 30 days	N/A	N/A	Categorical	(-30, -1)	PS model
Utilization	Any hospitalization (IP visit) 31-365 days	N/A	N/A	Categorical	(-365, -31)	PS model
Utilization	Any ED visit within prior 30 days	N/A	N/A	Categorical	(-30, -1)	PS model
Utilization	Any ED visit 31-365 days before	N/A	N/A	Categorical	(-365, -31)	PS model
Utilization	Number of outpatient (AV) visits in prior year	N/A	N/A	Continuous	(-365, -1)	PS model
Utilization	Number of unique medications dispensed in prior year	N/A	N/A	Continuous	(-365, -1)	PS model

All covariates listed will appear in Table 1 output

The notes below applies to both baseline and concurrent covariates.

Red indicates these covariates were grouped into aggregate "other" group for respective group for propensity score (PS) model.

- Other anti-diabetics (Replication): Alpha glucosidase inhibitors, DPP-4, meglitinides, first-generation sulfonylureas, saxagliptin, other anti-diabetics (Canagliflozin, GLP-1 analogues, amylin analog-type).
  Note that saxagliptin is not included in this aggregate covariate for analyses where saxagliptin is the exposure of interest.
- Other anti-hypertensives: Central alpha-2 receptor agonists, alpha blockers, aldosterone receptor antagonists, potassium sparing diuretics, loop diuretics, direct vasodilators, renin inhibitors, reserpine and derivatives

Final anti-diabetic covariates to be used in "Replication" PS model: Biguanides, short-acting insulins, thiazolidinediones, exposure anti-diabetics\*, other anti-diabetics (as defined in the row above)

Final anti-hypertensive covariates to be used in both PS model: ACE-inhibitors, angiotensin receptor blockers, beta blockers, calcium channel blockers, thiazide diuretics, other anti-hypertensives (as defined in the row above)

\*Treatment drugs are only included in PS model if **not** part of treatment-comparator pair. For example, saxagliptin-insulin would have sitagliptin, pioglitazone, and sulfonylureas, but not long-acting insulins, within PS model.