

Disclaimer

The following report(s) provides findings from an FDA-initiated query using Sentinel. While Sentinel queries may be undertaken to assess potential medical product safety risks, they may also be initiated for various other reasons. Some examples include determining a rate or count of an identified health outcome of interest, examining medical product use, exploring the feasibility of future, more detailed analyses within Sentinel, and seeking to better understand Sentinel capabilities.

Data obtained through Sentinel are intended to complement other types of evidence such as preclinical studies, clinical trials, postmarket studies, and adverse event reports, all of which are used by FDA to inform regulatory decisions regarding medical product safety. The information contained in this report is provided as part of FDA's commitment to place knowledge acquired from Sentinel in the public domain as soon as possible. Any public health actions taken by FDA regarding products involved in Sentinel queries will continue to be communicated through existing channels.

FDA wants to emphasize that the fact that FDA has initiated a query involving a medical product and is reporting findings related to that query does not mean that FDA is suggesting health care practitioners should change their prescribing practices for the medical product or that patients taking the medical product should stop using it. Patients who have questions about the use of an identified medical product should contact their health care practitioners.

The following report contains a description of the request, request specifications, and results from the modular program run(s).

If you are using a web page screen reader and are unable to access this document, please contact the Sentinel Operations Center for assistance at info@sentinelsystem.org.



Overview for Request: cder_mpl1r_wp176

Request ID: cder mpl1r wp176 nsdp v01

Request Description: In this request, we conducted post-hoc analyses of a previous request (cder_mpl1r_wp157) to examine diminished visual acuity and nasal perforation in single and repeat mometasone stent implant users in patients with nasal polyposis in the Sentinel Distributed Database (SDD), with an updated mometasone sinus definition and additional sensitivity analyses of the incidence criteria.

Sentinel Routine Querying Module: Cohort Identification and Descriptive Analysis (CIDA) module, version 8.0.3

<u>Data Source:</u> We distributed this request to 16 Data Partners on March 12, 2020. The study period included data from January 1, 2016 to September 30, 2019. Please see Appendix A for a list of dates of available data for each Data Partner.

<u>Study Design:</u> We identified single and repeat users of mometasone stent implants and evaluated the occurrence of diminished visual acuity and nasal septal perforation within 365 days after exposure, among a cohort aged 18 years and over, with pre-existing diagnosis of nasal polyps. This is a Type 2 analysis in the Query Request Package documentation.

<u>Exposures of Interest:</u> We identified exposures of interest, single and repeat mometasone stent implants, using National Drug Codes (NDC) and Healthcare Common Procedure Coding System (HCPCS) codes, Current Procedural Terminology, Third Edition (CPT-3) and Fourth Edition (CPT-4) codes. We defined four separate exposure cohorts as follows:

- 1) <u>Single Propel Exposure:</u> We defined single Propel exposure as evidence of a) HCPCS codes S1090 or C2625, or b) same day Propel dispensing (NDC) and implant procedure codes (HCPCS, CPT-3, or CPT-4). We excluded members with evidence of either Propel or Sinuva stent use in the 183 days prior to the first qualifying exposure (index). Cohort re-entry was not allowed. We censored treatment episodes at first evidence of Sinuva stent use after index date.
- 2) <u>Repeat Propel Exposure</u>: We defined repeat Propel exposure as evidence of 1) HCPCS codes S1090 or C2625, or 2) same day Propel dispensing (NDC) and implant procedure codes (HCPCS, CPT-3, or CPT-4). We required members to have evidence of Propel stent use in the 183 days prior to the first qualifying exposure (index). Cohort re-entry was not allowed. We censored treatment episodes at first evidence of Sinuva stent use after index date.
- 3) <u>Single Sinuva Exposure:</u> We defined new use of single Sinuva use as having no evidence of Sinuva or Propel stent in the 183 days prior to the first qualifying Sinuva HCPCS code J7401, or dispensing (index). Cohort re-entry was not allowed. We censored treatment episodes at first evidence of Propel stent use after the index date. We conducted sensitivity analyses which did not require Propel washout for single Sinuva exposures.
- 4) <u>Repeat Sinuva Exposure:</u> We defined repeat Sinuva use as evidence of Sinuva or Propel use in the 183 days prior to the first qualifying Sinuva stent (index). Cohort re-entry was not allowed. We censored treatment episodes at first evidence of Propel stent use after the index date.

Please see Appendices B and C for a list of HCPCS, CPT-3, and CPT-4 codes used to define the exposures in this request. See Appendix J for design diagrams for each stent exposure, and Appendix K for design diagrams showing stent combinations.

<u>Outcomes of Interest:</u> We defined our outcomes of interest: diminished visual acuity and nasal septal perforation, using CPT-4 codes and International Classification of Diseases, Ninth and Tenth Revisions, Clinical Modification (ICD-9-CM and ICD-10-CM). We defined our nasal septal perforation outcome as evidence of CPT-4 code 30630 within 90 days of a nasal septal perforation diagnosis code. We conducted a sensitivity analysis requiring the CPT-4 code 30630 within 183 days of a nasal septal perforation diagnosis code. Please see Appendix D for a list of diagnosis and procedure codes used to define these outcomes, and Appendix K for design diagrams showing the diagnosis and procedure combination used for the nasal septal perforation definitions.

cder_mpl1r_wp176 Page 1 of 116



Overview for Request: cder_mpl1r_wp176

Cohort Eligibility Criteria: We required members to be enrolled in health plans with medical and drug coverage for at least 183 days prior to their index date in order to be included in the cohort; a gap in coverage of up to 45 days was allowed and treated as continuous enrollment. The following age groups were included in the cohort: 18-24, 25-40, 41-64 and 65+ years. To be included in the cohort, we required members to have a prior diagnosis of nasal polyps in the 183 days prior to their index date. We excluded members with evidence of the following conditions and treatments in the 183 days prior to the index date: glaucoma or glaucoma treatment, cataracts, nasal septal perforation, eye laser surgery, trabeculoplasty, and cataract surgery. These inclusion and exclusion criteria were defined using ICD-9-CM, ICD-10-CM, HCPCS, CPT-4, and NDC codes. Please refer to Appendix E for a list of diagnosis and procedure coeds and Appendix F for a list of generic and brand names of medical products used to define these criteria.

<u>Follow-Up Time:</u> We assigned 365 days episode length for each qualifying exposure of interest and followed members until the first occurrence of any of the following: 1) disenrollment, 2) the end date of the data provided by each Data Partner (see Appendix A), 3) the end of the exposure episode, 4) occurrence of other exposure, e.g. if Propel is exposure of interest, then follow-up ends on first occurrence of Sinuva exposure, and vice-versa; or 5) occurrence of outcome.

<u>Baseline Characteristics</u>: We assessed the following baseline characteristics in the 183 days prior to the exposure index date: age group, race, sex, year, comorbidity score, health service utilization, sinus surgery, use of oral or intranasal steroids, blepharitis, cardiovascular disease, corneal abrasion, corneal graft, diabetes, diabetic retinopathy, Fuchs' endothelial dystrophy, episcleritis, heterochromic cyclitis, keratitis, macular degeneration, retinitis pigmentosa, subconjunctival hemorrhage, uremia, uveitis or iritis, and vasculitis. Please refer to Appendix G for a list of diagnosis and procedure codes and Appendix H for a list of generic and brand names of medical products used to define baseline characteristics.

Please see Appendix I for the specifications of parameters used in the analyses for this request.

<u>Limitations:</u> Algorithms to define exposures, outcomes, inclusion and exclusion criteria, and covariates may be imperfect and may be misclassified. Therefore, data should be interpreted with this limitation in mind.

<u>Notes:</u> Please contact the Sentinel Operations Center (info@sentinelsystem.org) for questions and to provide comments/suggestions for future enhancements to this document. For more information on Sentinel's routine querying modules, please refer to the documentation (https://dev.sentinelsystem.org/projects/SENTINEL/repos/sentinel-routine-querying-tool-documentation/browse).

cder_mpl1r_wp176 Page 2 of 116



Table of Contents

- **Glossary** List of Terms Found in this Report and their Definitions
- Table 1a Baseline Characteristics for Single Propel Stent Users with One Year Follow-Up in the Sentinel Distributed Database (SDD) between January 1, 2016 and September 30, 2019
- **Table 1b** Baseline Characteristics for Single Sinuva Stent Users with One Year Follow-Up in the Sentinel Distributed Database (SDD) between January 1, 2016 and September 30, 2019
- Table 1c Baseline Characteristics for Single Sinuva Stent Users with One Year Follow Up, Incident with Respect to Self in the Sentinel Distributed Database (SDD) between January 1, 2016 and September 30, 2019
- <u>Table 1d</u> Baseline Characteristics for Repeat Propel Stent Users with One Year Follow-Up in the Sentinel Distributed Database (SDD) between January 1, 2016 and September 30, 2019
- <u>Table 1e</u> Baseline Characteristics for Repeat Sinuva Stent Users with One Year Follow-Up in the Sentinel Distributed Database (SDD) between January 1, 2016 and September 30, 2019
- <u>Table 2</u> Summary of Diminished Visual Acuity and Nasal Septal Perforation in Single and Repeat Mometasone Stent Implant Users in the Sentinel Distributed Database (SDD) between January 1, 2016 and September 30, 2019, Overall
- <u>Table 3</u> Summary of Diminished Visual Acuity and Nasal Septal Perforation in Single and Repeat Mometasone Stent Implant Users in the Sentinel Distributed Database (SDD) between January 1, 2016 and September 30, 2019, by Year
- <u>Table 4</u> Summary of Diminished Visual Acuity and Nasal Septal Perforation in Single and Repeat Mometasone Stent Implant Users in the Sentinel Distributed Database (SDD) between January 1, 2016 and September 30, 2019, by Sex
- <u>Table 5</u> Summary of Diminished Visual Acuity and Nasal Septal Perforation in Single and Repeat Mometasone Stent Implant Users in the Sentinel Distributed Database (SDD) between January 1, 2016 and September 30, 2019, by Age Group
- Appendix A

 Dates of Available Data for Each Data Partner (DP) in the Sentinel Distributed Database (SDD) as of Request Distribution Date (March 12, 2020)
- <u>Appendix B</u> List of Healthcare Common Procedure Coding System, Level II (HCPCS), Current Procedural Terminology, Third Edition (CPT-3), and Current Procedural Terminology, Fourth Edition (CPT-4) Codes Used to Define the Exposure of Interest in this Request
- Appendix C List of Generic and Brand Names of Medical Products Used to Define the Exposure of Interest in this Request
- Appendix D List of International Classification of Diseases, Ninth Revision, Clinical Modification (ICD-9-CM),
 International Classification of Diseases, Tenth Revision, Clinical Modification (ICD-10-CM), and Current
 Procedural Terminology, Fourth Edition (CPT-4) Codes Used to Define Outcomes in this Request
- Appendix E List of International Classification of Diseases, Ninth Revision, Clinical Modification (ICD-9-CM),
 International Classification of Diseases, Tenth Revision, Clinical Modification (ICD-10-CM), and Current
 Procedural Terminology, Fourth Edition (CPT-4) Codes Used to Define Inclusion and Exclusion Criteria in
 this Request
- Appendix F List of Generic and Brand Names of Medical Products Used to Define Inclusion and Exclusion Criteria in this Request

cder_mpl1r_wp176 Page 3 of 116



Table of Contents

Appendix G
List of International Classification of Diseases, Ninth Revision, Clinical Modification (ICD-9-CM),
International Classification of Diseases, Tenth Revision, Clinical Modification (ICD-10-CM), and Current
Procedural Terminology, Fourth Edition (CPT-4) Codes Used to Define Baseline Characteristics in this
Request

Appendix H
List of Generic and Brand Names of Medical Products Used to Define Baseline Characteristics in this Request

Appendix I Specifications Defining Parameters for this Request

Appendix J Design Diagrams of Cohort Entry Requirements and Index Exposures

Appendix K Design Diagrams for Outcome (Nasal Septal Perforation) and Exposure (Propel, Sinuva) Combinations

cder_mpl1r_wp176 Page 4 of 116



Glossary of Terms for Analyses Using Cohort Identification and Descriptive Analysis (CIDA) Module*

Amount Supplied - number of units (pills, tablets, vials) dispensed. Net amount per NDC per dispensing.

Blackout Period - number of days at the beginning of a treatment episode that events are to be ignored. If an event occurs during the blackout period, the episode is excluded.

Care Setting - type of medical encounter or facility where the exposure, event, or condition code was recorded. Possible care settings include: Inpatient Hospital Stay (IP), Non-Acute Institutional Stay (IS), Emergency Department (ED), Ambulatory Visit (AV), and Other Ambulatory Visit (OA). For laboratory results, possible care settings include: Emergency Department (E), Home (H), Inpatient (I), Outpatient (O), or Unknown or Missing (U). The Care Setting, along with the Principal Diagnosis Indicator (PDX), forms the Care Setting/PDX parameter.

Ambulatory Visit (AV) - includes visits at outpatient clinics, same-day surgeries, urgent care visits, and other same-day ambulatory hospital encounters, but excludes emergency department encounters.

Emergency Department (ED) - includes ED encounters that become inpatient stays (in which case inpatient stays would be a separate encounter). Excludes urgent care visits.

Inpatient Hospital Stay (IP) - includes all inpatient stays, same-day hospital discharges, hospital transfers, and acute hospital care where the discharge is after the admission date.

Non-Acute Institutional Stay (IS) - includes hospice, skilled nursing facility (SNF), rehab center, nursing home, residential, overnight non-hospital dialysis and other non-hospital stays.

Other Ambulatory Visit (OA) - includes other non overnight AV encounters such as hospice visits, home health visits, skilled nursing facility visits, other non-hospital visits, as well as telemedicine, telephone and email consultations.

Charlson/Elixhauser Combined Comorbidity Score - calculated based on comorbidities observed during a requester-defined window around the exposure episode start date (e.g., in the 183 days prior to index).

Code Days - the minimum number of times the diagnosis must be found during the evaluation period in order to fulfill the algorithm to identify the corresponding patient characteristic.

Cohort Definition (drug/exposure) - indicates how the cohort will be defined: 01: Cohort includes only the first valid treatment episode during the query period; 02: Cohort includes all valid treatment episodes during the query period; 03: Cohort includes all valid treatment episodes during the query period until an event occurs.

Computed Start Marketing Date - represents the first observed dispensing date among all valid users within a GROUP (scenario) within each Data Partner site.

Days Supplied - number of days supplied for all dispensings in qualifying treatment episodes.

Eligible Members - number of members eligible for an incident treatment episode (defined by the drug/exposure and event washout periods) with drug and medical coverage during the query period.

Enrollment Gap - number of days allowed between two consecutive enrollment periods without breaking a "continuously enrolled" sequence.

Episodes - treatment episodes; length of episode is determined by days supplied in one dispensing or consecutive dispensings bridged by the episode gap.

Episode Gap - number of days allowed between two (or more) consecutive exposures (dispensings/procedures) to be considered the same treatment episode.

Event Deduplication - specifies how events are counted by the Modular Program (MP) algorithm: 0: Counts all occurrences of a health outcome of interest (HOI) during an exposure episode; 1: de-duplicates occurrences of the same HOI code and code type on the same day; 2: de-duplicates occurrences of the same HOI group on the same day (e.g., de-duplicates at the group level).

Exposure Episode Length - number of days after exposure initiation that is considered "exposed time."

Exposure Extension Period - number of days post treatment period in which the outcomes/events are counted for a treatment episode. Extensions are added after any episode gaps have been bridged.

Lookback Period - number of days wherein a member is required to have evidence of pre-existing condition (diagnosis/procedure/drug dispensing).

Maximum Episode Duration - truncates exposure episodes after a requester-specified number of exposed days. Applied after any gaps are bridged and extension days added to the length of the exposure episode.

cder_mpl1r_wp176 Page 5 of 116



Glossary of Terms for Analyses Using Cohort Identification and Descriptive Analysis (CIDA) Module*

Member-Years - sum of all days of enrollment with medical and drug coverage in the query period preceded by an exposure washout period all divided by 365.25.

Minimum Days Supplied - specifies a minimum number of days in length of the days supplied for the episode to be considered.

Minimum Episode Duration - specifies a minimum number of days in length of the episode for it to be considered. Applied after any gaps are bridged and extension days added to the length of the exposure episode.

Monitoring Period - used to define time periods of interest for both sequential analysis and simple cohort characterization requests.

Principal Diagnosis (PDX) - diagnosis or condition established to be chiefly responsible for admission of the patient to the hospital. 'P' = principal diagnosis, 'S' = secondary diagnosis, 'X' = unspecified diagnosis, '.' = blank. Along with the Care Setting values, forms the Caresetting/PDX parameter.

Query Period - period in which the modular program looks for exposures and outcomes of interest.

Switch Evaluation Step Value - value used to differentiate evaluation step. Each switch pattern can support up to 2 evaluation steps (0 = switch pattern evaluation start; 1 = first evaluation; 2 = second evaluation).

Switch Gap Inclusion Indicator - indicator for whether gaps in treatment episodes that are included in a switch episode will be counted as part of the switch episode duration.

Switch Pattern Cohort Inclusion Date - indicates which date to use for inclusion into the switch pattern cohort of interest as well as optionally as the index date of the treatment episode initiating the switch pattern. Valid options are the product approval date, product marketing date, other requester defined date, or computed start marketing date.

Switch Pattern Cohort Inclusion Strategy - indicates how the switch pattern cohort inclusion date will be used: 01: used only as a switch cohort entry date. First treatment episode dispensing date is used as index for computing time to first switch; 02: used as switch cohort entry date and as initial switch step index date for computing time to first switch.

Treatment Episode Truncation Indicator - indicates whether the exposure episode will be truncated at the occurrence of a requester-specified code.

Washout Period (drug/exposure) - number of days a user is required to have no evidence of prior exposure (drug dispensing/procedure) and continuous drug and medical coverage prior to an incident treatment episode.

Washout Period (event/outcome) - number of days a user is required to have no evidence of a prior event (procedure/diagnosis) and continuous drug and medical coverage prior to an incident treatment episode.

Years at Risk - number of days supplied plus any episode gaps and exposure extension periods all divided by 365.25.

*all terms may not be used in this report

cder mpl1r wp176 Page 6 of 116



Table 1a. Baseline Characteristics for Single Propel Stent Users with One Year Follow-Up in the Sentinel Distributed Database (SDD) between January 1, 2016 and September 30, 2019

	Single Propel Stent (One Year Follow-Up)				
Characteristic ¹	Number	Percent			
Number of users	3,385				
Demographics	Mean	Standard Deviation			
Mean Age (Years)	55.9	12.9			
	Number	Percent			
Age (Years)					
18-24	128	3.8%			
25-40	598	17.7%			
41-64	1,374	40.6%			
65+	****	****			
Sex					
Female	1,340	39.6%			
Male	2,045	60.4%			
Race ²					
Unknown	****	****			
American Indian or Alaska Native	****	****			
Asian	39	1.2%			
Black or African American	124	3.7%			
Native Hawaiian or Other Pacific Islander	****	****			
White	1,588 46				
Hispanic Origin	****	****			
Year					
2016	****	****			
2017	959	28.3%			
2018	1,101	32.5%			
2019	****	****			
Recorded history of:					
Blepharitis	16	0.5%			
Cardiovascular Disease	1,650	48.7%			
Corneal Abrasion	****	****			
Corneal Graft	0	0.0%			
Diabetes	507	15.0%			
Raw Diabetic Retinopathy	30	0.9%			
Dystrophy Fuchs Endothelial Eye	****	****			
Episcleritis	****	****			
Heterochromic Cyclitis	0	0.0%			
Keratitis	****	****			
Macular Degeneration	36	1.1%			
Retinitis Pigmentosa	0	0.0%			
Subconjunctival Hemorrhage	****	****			
Jremia	53	1.6%			
Jveitis/Iritis	****	****			
/asculitis	0	0.0%			
Sinus Surgery	79	2.3%			
Oral Steroids	2,506	74.0%			
ntranasal Steroids	1,224	36.2%			

cder_mpl1r_wp176 Page 7 of 116



Table 1a. Baseline Characteristics for Single Propel Stent Users with One Year Follow-Up in the Sentinel Distributed Database (SDD) between January 1, 2016 and September 30, 2019

Single Propel Stent (One Year Follow-Up)

Health Service Offization Intensity:	iviean	Standard Deviation
Mean number of ambulatory encounters (AV)	12.8	10.5
Mean number of emergency room encounters (ED)	0.3	0.9
Mean number of inpatient hospital encounters (IP)	0.1	0.3
Mean number of non-acute institutional encounters (IS)	0.0	0.1
Mean number of other ambulatory encounters (OA)	2.0	5
Mean number of unique drug classes	7.5	4.3
Mean number of generics	8.2	4.8
Mean number of filled prescriptions	16.8	13.6

¹All metrics are based on total number of episodes per group, except for sex, race, and Hispanic origin which are based on total number of unique patients

Health Service Utilization Intensity

Page 8 of 116 cder_mpl1r_wp176

²Race data may not be completely populated at all Data Partners; therefore, data about race may be incomplete

^{*****}Data are not presented in these cells due to a small sample size or to assure a small cell cannot be recalculated through cells presented



Table 1b. Baseline Characteristics for Single Sinuva Stent Users with One Year Follow-Up in the Sentinel Distributed Database (SDD) between January 1, 2016 and September 30, 2019

	Single Sinuva Stent (One Year Follow-Up)			
Characteristic ¹	Number	Percent		
Number of users	****			
Demographics	Mean	Standard Deviation		
Mean Age (Years)	47	10.9		
	Number	Percent		
Age (Years)				
18-24	****	****		
25-40	****	****		
41-64	****	****		
65+	****	****		
Sex				
Female	46	40.7%		
Male	****	****		
Race ²				
Unknown	****	****		
American Indian or Alaska Native	0	0.0%		
Asian	0	0.0%		
Black or African American	****	****		
Native Hawaiian or Other Pacific Islander	0	0.0%		
White	****	****		
Hispanic Origin	****	****		
Year				
2016	0	0.0%		
2017	0	0.0%		
2018	****	****		
2019	****	****		
Recorded history of:				
Blepharitis	0	0.0%		
Cardiovascular Disease	****	****		
Corneal Abrasion	0	0.0%		
Corneal Graft	0	0.0%		
Diabetes	****	****		
Raw Diabetic Retinopathy	0	0.0%		
Dystrophy Fuchs Endothelial Eye	0	0.0%		
Episcleritis	0	0.0%		
Heterochromic Cyclitis	0	0.00%		
Keratitis	0	0.0%		
Macular Degeneration	0	0.0%		
Retinitis Pigmentosa	0	0.0%		
Subconjunctival Hemorrhage	0	0.0%		
Jremia	****	****		
Jveitis/Iritis	0	0.0%		
/asculitis	0	0.0%		
Sinus Surgery	17	15.0%		
Oral Steroids	****	****		
ntranasal Steroids	****	****		

cder_mpl1r_wp176 Page 9 of 116



Table 1b. Baseline Characteristics for Single Sinuva Stent Users with One Year Follow-Up in the Sentinel Distributed Database (SDD) between January 1, 2016 and September 30, 2019

Single Sinuva Stent (One Year Follow-Up) **Health Service Utilization Intensity:** Mean **Standard Deviation** Mean number of ambulatory encounters (AV) 10.7 7.6 0.5 Mean number of emergency room encounters (ED) 0.1 Mean number of inpatient hospital encounters (IP) 0.3 0.1 Mean number of non-acute institutional encounters (IS) 0.0 0 Mean number of other ambulatory encounters (OA) 1.5 2.9 Mean number of unique drug classes 7.1 3.5 Mean number of generics 7.6 3.9 Mean number of filled prescriptions 15.7 11.7

cder_mpl1r_wp176 Page 10 of 116

¹All metrics are based on total number of episodes per group, except for sex, race, and Hispanic origin which are based on total number of unique patients

²Race data may not be completely populated at all Data Partners; therefore, data about race may be incomplete

^{*****}Data are not presented in these cells due to a small sample size or to assure a small cell cannot be recalculated through cells presented



Table 1c. Baseline Characteristics for Single Sinuva Stent Users with One Year Follow Up, Incident with Respect to Self in the Sentinel Distributed Database (SDD) between January 1, 2016 and September 30, 2019

Single Sinuva Stent One Year Follow-Up, Incident with Respect to Self

	(One Year Follow-Up, Incident with Respect to Self			
Characteristic ¹	Number	Percent		
Number of users	****			
Demographics	Mean	Standard Deviation		
Mean Age (Years)	47	10.9		
	Number	Percent		
Age (Years)				
18-24	****	****		
25-40	****	****		
41-64	****	****		
65+	****	****		
Sex				
Female	****	****		
Male	****	****		
Race ²				
Unknown	105	92.9%		
American Indian or Alaska Native	0	0.0%		
Asian	0	0.0%		
Black or African American	****	****		
Native Hawaiian or Other Pacific Islander	0	0.0%		
White	****	****		
Hispanic Origin	****	****		
Year				
2016	0	0.0%		
2017	0	0.0%		
2018	****	****		
2019	****	****		
Recorded history of:				
Blepharitis	0	0.0%		
Cardiovascular Disease	****	****		
Corneal Abrasion	0	0.0%		
Corneal Graft	0	0.0%		
Diabetes	****	****		
Raw Diabetic Retinopathy	0	0.0%		
Dystrophy Fuchs Endothelial Eye	0	0.0%		
Episcleritis	0	0.0%		
Heterochromic Cyclitis	0	0.0%		
Keratitis	0	0.0%		
Macular Degeneration	0	0.0%		
Retinitis Pigmentosa	0	0.0%		
Subconjunctival Hemorrhage	0	0.0%		
Uremia	****	****		
Uveitis/Iritis	0	0.0%		
Vasculitis	0	0.0%		
Sinus Surgery	****	****		
Oral Steroids	****	****		

cder_mpl1r_wp176 Page 11 of 116



Table 1c. Baseline Characteristics for Single Sinuva Stent Users with One Year Follow Up, Incident with Respect to Self in the Sentinel Distributed Database (SDD) between January 1, 2016 and September 30, 2019

Single Sinuva Stent (One Year Follow-Up, Incident with Respect to Self)

	·	
Intranasal Steroids	34	30.1%
Health Service Utilization Intensity:	Mean	Standard Deviation
Mean number of ambulatory encounters (AV)	10.7	7.6
Mean number of emergency room encounters (ED)	0.1	0.5
Mean number of inpatient hospital encounters (IP)	0.1	0.3
Mean number of non-acute institutional encounters (IS)	0.0	0
Mean number of other ambulatory encounters (OA)	1.5	2.9
Mean number of unique drug classes	7.1	3.5
Mean number of generics	7.6	3.9
Mean number of filled prescriptions	15.7	11.7

¹All metrics are based on total number of episodes per group, except for sex, race, and Hispanic origin which are based on total number of unique patients

cder_mpl1r_wp176 Page 12 of 116

²Race data may not be completely populated at all Data Partners; therefore, data about race may be incomplete

^{*****}Data are not presented in these cells due to a small sample size or to assure a small cell cannot be recalculated through cells presented



Table 1d. Baseline Characteristics for Repeat Propel Stent Users with One Year Follow-Up in the Sentinel Distributed Database (SDD) between January 1, 2016 and September 30, 2019

	Repeat Propel Stent (One Year Follow-Up)			
Characteristic ¹	Number	Percent		
Number of users	****			
Demographics	Mean	Standard Deviation		
Mean Age (Years)	53.1	10.9		
	Number	Percent		
Age (Years)				
18-24	****	****		
25-40	****	****		
41-64	****	****		
65+	15	39.5%		
Sex				
Female	****	****		
Male	****	****		
Race ²				
Unknown	****	****		
American Indian or Alaska Native	****	****		
Asian	****	****		
Black or African American	****	****		
Native Hawaiian or Other Pacific Islander	0	0.0%		
White	****	****		
Hispanic Origin	0	0.0%		
Year	-			
2016	****	****		
2017	****	****		
2018	****	****		
2019	****	****		
Recorded history of:				
Blepharitis	****	****		
Cardiovascular Disease	17	44.7%		
Corneal Abrasion	0	0.0%		
Corneal Graft	0	0.0%		
Diabetes	****	****		
Raw Diabetic Retinopathy	0	0.0%		
Dystrophy Fuchs Endothelial Eye	0	0.0%		
Episcleritis	0	0.0%		
Heterochromic Cyclitis	0	0.0%		
Keratitis	****	****		
Macular Degeneration	****	****		
Retinitis Pigmentosa	0	0.0%		
Subconjunctival Hemorrhage	0	0.0%		
Uremia	****	V.U/0 ****		
Uveitis/Iritis	0	0.0%		
		0.0%		
Vasculitis Sinus Surgery	0 ****	U.U% ****		
Sinus Surgery Oral Steroids	****	****		
	****	****		
Intranasal Steroids	<u> </u>	***		

cder_mpl1r_wp176 Page 13 of 116



Table 1d. Baseline Characteristics for Repeat Propel Stent Users with One Year Follow-Up in the Sentinel Distributed Database (SDD) between January 1, 2016 and September 30, 2019

Repeat Propel Stent (One Year Follow-Up) **Health Service Utilization Intensity:** Mean **Standard Deviation** Mean number of ambulatory encounters (AV) 22.3 16.4 0.5 0.9 Mean number of emergency room encounters (ED) Mean number of inpatient hospital encounters (IP) 1 0.3 Mean number of non-acute institutional encounters (IS) 0.0 0 Mean number of other ambulatory encounters (OA) 5.1 6.3 Mean number of unique drug classes 9.8 3.7 Mean number of generics 4.1 10.8 Mean number of filled prescriptions 20.2 8.3

cder_mpl1r_wp176 Page 14 of 116

¹All metrics are based on total number of episodes per group, except for sex, race, and Hispanic origin which are based on total number of unique patients

²Race data may not be completely populated at all Data Partners; therefore, data about race may be incomplete

^{*****}Data are not presented in these cells due to a small sample size or to assure a small cell cannot be recalculated through cells presented



Table 1e. Baseline Characteristics for Repeat Sinuva Stent Users with One Year Follow-Up in the Sentinel Distributed Database (SDD) between January 1, 2016 and September 30, 2019

	Repeat Sinuva Stent (One Year Follow-Up)			
Characteristic ¹	Number	Percent		
Number of users	****			
Demographics	Mean	Standard Deviation		
Mean Age (Years)	50.1	7.2		
	Number	Percent		
Age (Years)				
18-24	****	****		
25-40	****	****		
41-64	****	****		
65+	****	****		
Sex				
Female	****	****		
Male	****	****		
Race ²				
Unknown	****	****		
American Indian or Alaska Native	0	0.0%		
Asian	0	0.0%		
Black or African American	****	****		
Native Hawaiian or Other Pacific Islander	****	****		
White	****	****		
Hispanic Origin	0	0.0%		
Year				
2016	0	0.0%		
2017	0	0.0%		
2018	****	****		
2019	****	****		
Recorded history of:				
Blepharitis	0	0.0%		
Cardiovascular Disease	****	****		
Corneal Abrasion	0	0.0%		
Corneal Graft	0	0.0%		
Diabetes	****	****		
Raw Diabetic Retinopathy	0	0.0%		
Dystrophy Fuchs Endothelial Eye	0	0.0%		
Episcleritis	0	0.0%		
Heterochromic Cyclitis	0	0.0%		
Keratitis	0	0.0%		
Macular Degeneration	0	0.0%		
Retinitis Pigmentosa	0	0.0%		
Subconjunctival Hemorrhage	0	0.0%		
Uremia	****	****		
Uveitis/Iritis	0	0.0%		
Vasculitis	0	0.0%		
Sinus Surgery	11	57.9%		
Oral Steroids	****	****		
Oral Steroius		****		

cder_mpl1r_wp176 Page 15 of 116



Table 1e. Baseline Characteristics for Repeat Sinuva Stent Users with One Year Follow-Up in the Sentinel Distributed Database (SDD) between January 1, 2016 and September 30, 2019

Repeat Sinuva Stent (One Year Follow-Up)

	Repeat sinutu stent (one real rollow op)			
Health Service Utilization Intensity:	Mean	Standard Deviation		
Mean number of ambulatory encounters (AV)	16.3	6.9		
Mean number of emergency room encounters (ED)	0.2 0.4			
Mean number of inpatient hospital encounters (IP)	0.2 0.4			
Mean number of non-acute institutional encounters (IS)	0.1	0.2		
Mean number of other ambulatory encounters (OA)	2.2	3.3		
Mean number of unique drug classes	10.1	3.6		
Mean number of generics	10.7	3.9		
Mean number of filled prescriptions	22.3	15.9		

¹All metrics are based on total number of episodes per group, except for sex, race, and Hispanic origin which are based on total number of unique patients

cder_mpl1r_wp176 Page 16 of 116

²Race data may not be completely populated at all Data Partners; therefore, data about race may be incomplete

^{*****}Data are not presented in these cells due to a small sample size or to assure a small cell cannot be recalculated through cells presented



Table 2. Summary of Diminished Visual Acuity and Nasal Septal Perforation in Single and Repeat Mometasone Stent Implant Users in the Sentinel Distributed Database (SDD) between January 1, 2016 and September 30, 2019, Overall

								Number of Exposed
		Eligible	Number of Exposed		,		Number of	Members with an
N	ew Users	Members ¹	Patients per 1,000 Eligible Members	Years at Risk	Average Years at Risk	All Events	Users with an Event	Outcome per 1,000
Diminished Visual Acuity	ew osers	Members	Eligible Mellibers	rears at Risk	at NISK	All Events	Event	Years at Risk
Single Propel Stent (One-y	ear follow-u	n)						
omgre i operotem (one)	3,385	308,575	10.97	2,536.0	0.75	64	51	20.11
Single Sinuva Stent (One-y	•	-		_,				
,	****	308,575	0.37	****	****	****	****	15.70
Single Sinuva Stent (One-y	ear follow-u	-	respect to self)					
	****	308,575	0.37	****	****	****	****	15.70
Repeat Propel Stent (One-	-year follow-ι	nb)						
	****	310,039	0.12	****	****	****	****	173.61
Repeat Sinuva Stent (One-	-year follow-ເ	up)						
	****	310,039	0.06	9.0	0.47	0	0	0.00
Nasal Septal Perforation								
Single Propel Stent (One-y	•	•						
	3,385	308,575	10.97	2,557.3	0.76	0	0	0.00
Single Sinuva Stent (One-y								
	****	308,575	0.37	64.5	0.57	0	0	0.00
Single Sinuva Stent (One-y	•	•	•					
	****	308,575	0.37	64.5	0.57	0	0	0.00
Repeat Propel Stent (One-	-year follow-u	• •				_		
D 16: 6: 1/0	****	310,039	0.12	30.9	0.81	0	0	0.00
Repeat Sinuva Stent (One-	-year tollow-l *****	• •	0.05	0.0	0.47	0	0	0.00
Nasal Septal Perforation -		310,039	0.06	9.0	0.47	0	0	0.00
Single Propel Stent (One-y								
Single i roper sterit (One-)	3,385	308,575	10.97	2,557.3	0.76	0	0	0.00
Single Sinuva Stent (One-y	-		10.57	2,337.3	0.70	O	U	0.00
Single Sind va Stellt (Olle-)	****	308,575	0.37	64.5	0.57	0	0	0.00
		500,575	0.57	U-7.5	0.57	3	O	0.00
Single Sinuva Stent (One-y	/ear follow-ui	p, incident with	respect to self)					
- 5	****	308,575	0.37	64.5	0.57	0	0	0.00
		555,5.5	5.5.	0	0.0 <i>.</i>	•	ŭ	0.00

Page 17 of 116



Table 2. Summary of Diminished Visual Acuity and Nasal Septal Perforation in Single and Repeat Mometasone Stent Implant Users in the Sentinel Distributed Database (SDD) between January 1, 2016 and September 30, 2019, Overall

New Use	Eligible ers Members ¹	Number of Exposed Patients per 1,000 Eligible Members	Years at Risk	Average Years at Risk	All Events	Number of Users with an Event	Number of Exposed Members with an Outcome per 1,000 Years at Risk
Repeat Propel Stent (One-year fo	llow-up)						
****	310,039	0.12	30.9	0.81	0	0	0.00
Repeat Sinuva Stent (One-year fo	llow-up)						
****	310,039	0.06	9.0	0.47	0	0	0.00

¹Eligible Members are reflective of the number of patients that met all cohort entry criteria on at least one day during the query period

cder_mpl1r_wp176 Page 18 of 116

²Nasal Septal Perforation defined as a combination of diagnosis and procedure codes, with the procedure code occuring within 90 days after diagnosis

³Nasal Septal Perforation defined as a combination of diagnosis and procedure codes, with the procedure code occurring within 183 days after diagnosis

^{*****}Data are not presented in these cells due to a small sample size or to assure a small cell cannot be recalculated through cells presented



Table 3. Summary of Diminished Visual Acuity and Nasal Septal Perforation in Single and Repeat Mometasone Stent Implant Users in the Sentinel Distributed Database (SDD) between January 1, 2016 and September 30, 2019, by Year

			Number of Exposed				Number of	Number of Exposed Members with an
		Eligible	Patients per 1,000		Average Years		Users with an	Outcome per 1,000
Year	New Users	Members ¹	Eligible Members	Years at Risk	at Risk	All Events	Event	Years at Risk
Diminished Visual	Acuity							
Single Propel Sten	t (One-year follow-ւ	up)						
2016	****	134,147	6.11	****	****	****	****	12.33
2017	959	134,911	7.11	834.2	0.87	14	12	14.39
2018	1,101	131,701	8.36	836.6	0.76	35	26	31.08
2019	****	86,695	5.84	****	****	****	****	29.56
Single Sinuva Sten	t (One-year follow-ı	up)						
2016	0	134,147	0.00	0.0		0	0	
2017	0	135,300	0.00	0.0		0	0	
2018	****	132,367	0.57	****	****	****	****	18.15
2019	****	87,473	0.43	8.6	0.23	0	0	0.00
Single Sinuva Sten	t (One-year follow-	up, incident with	respect to self)					
2016	0	134,147	0.00	0.0		0	0	•
2017	0	135,300	0.00	0.0		0	0	
2018	****	132,367	0.57	****	****	****	****	18.15
2019	****	87,473	0.43	8.6	0.23	0	0	0.00
Repeat Propel Ste	nt (One-year follow	-up)						
2016	****	134,610	0.08	****	****	****	****	92.59
2017	****	135,999	0.08	9.4	0.85	0	0	0.00
2018	****	133,211	0.08	****	****	****	****	441.18
2019	****	88,204	0.07	****	****	****	****	588.24
	nt (One-year follow	•						
2016	0	134,610	0.00	0.0		0	0	
2017	0	136,008	0.00	0.0		0	0	•
2018	****	133,223	0.08	7.4	0.74	0	0	0.00
2019	****	88,208	0.10	1.5	0.17	0	0	0.00
	oration - First Defin				:	-	-	
	t (One-year follow-ı							
2016	****	134,147	6.11	733.8	0.90	0	0	0.00
2017	959	134,911	7.11	839.9	0.88	0	0	0.00
_01,	333	,		223.3	2.00	•	ŭ	2.00

cder_mpl1r_wp176 Page 19 of 116



Table 3. Summary of Diminished Visual Acuity and Nasal Septal Perforation in Single and Repeat Mometasone Stent Implant Users in the Sentinel Distributed Database (SDD) between January 1, 2016 and September 30, 2019, by Year

			Number of Evaced				Number of	Number of Exposed
		Eligible	Number of Exposed Patients per 1,000		Average Years		Number of Users with an	Members with an Outcome per 1,000
Year	New Users	Members ¹	Eligible Members	Years at Risk	at Risk	All Events	Event	Years at Risk
2018	1,101	131,701	8.36	847.5	0.77	0	0	0.00
2019	506	86,695	5.84	136.1	0.27	0	0	0.00
Single Sinuva Stent		· ·	3.3 .	200.2	0.27	· ·	· ·	0.00
2016	0	134,147	0.00	0.0		0	0	
2017	0	135,300	0.00	0.0		0	0	
2018	****	132,367	0.57	55.9	0.75	0	0	0.00
2019	****	87,473	0.43	8.6	0.23	0	0	0.00
Single Sinuva Stent	(One-year follow-u	•	respect to self)					
2016	0	134,147	0.00	0.0		0	0	
2017	0	135,300	0.00	0.0		0	0	
2018	****	132,367	0.57	55.9	0.75	0	0	0.00
2019	****	87,473	0.43	8.6	0.23	0	0	0.00
Repeat Propel Sten	t (One-year follow-	-up)						
2016	11	134,610	0.08	11.0	1.00	0	0	0.00
2017	11	135,999	0.08	9.4	0.85	0	0	0.00
2018	****	133,211	0.08	8.5	0.85	0	0	0.00
2019	****	88,204	0.07	2.0	0.33	0	0	0.00
Repeat Sinuva Sten	t (One-year follow-	-up)						
2016	0	134,610	0.00	0.0		0	0	
2017	0	136,008	0.00	0.0		0	0	
2018	****	133,223	0.08	7.4	0.74	0	0	0.00
2019	****	88,208	0.10	1.5	0.17	0	0	0.00
Nasal Septal Perfo								
Single Propel Stent	•	• •						
2016	****	134,147	6.11	733.8	0.90	0	0	0.00
2017	959	134,911	7.11	839.9	0.88	0	0	0.00
2018	1,101	131,701	8.36	847.5	0.77	0	0	0.00
2019	506	86,695	5.84	136.1	0.27	0	0	0.00
Single Sinuva Stent	(One-year follow-u	nb)						
2016	0	134,147	0.00	0.0		0	0	

cder_mpl1r_wp176 Page 20 of 116



Table 3. Summary of Diminished Visual Acuity and Nasal Septal Perforation in Single and Repeat Mometasone Stent Implant Users in the Sentinel Distributed Database (SDD) between January 1, 2016 and September 30, 2019, by Year

		Eligible	Number of Exposed Patients per 1,000		Average Years		Number of Users with an	Number of Exposed Members with an Outcome per 1,000
Year	New Users	Members ¹	Eligible Members	Years at Risk	at Risk	All Events	Event	Years at Risk
2017	0	135,300	0.00	0.0		0	0	
2018	****	132,367	0.57	55.9	0.75	0	0	0.00
2019	****	87,473	0.43	8.6	0.23	0	0	0.00
Single Sinuva Stent	(One-year follow-ι	up, incident with	respect to self)					
2016	0	134,147	0.00	0.0		0	0	
2017	0	135,300	0.00	0.0		0	0	
2018	****	132,367	0.57	55.9	0.75	0	0	0.00
2019	****	87,473	0.43	8.6	0.23	0	0	0.00
Repeat Propel Stent	(One-year follow-	-up)						
2016	11	134,610	0.08	11.0	1.00	0	0	0.00
2017	11	135,999	0.08	9.4	0.85	0	0	0.00
2018	****	133,211	0.08	8.5	0.85	0	0	0.00
2019	****	88,204	0.07	2.0	0.33	0	0	0.00
Repeat Sinuva Stent	t (One-year follow-	-up)						
2016	0	134,610	0.00	0.0		0	0	•
2017	0	136,008	0.00	0.0		0	0	
2018	****	133,223	0.08	7.4	0.74	0	0	0.00
2019	****	88,208	0.10	1.5	0.17	0	0	0.00

¹Eligible Members are reflective of the number of patients that met all cohort entry criteria on at least one day during the query period

cder_mpl1r_wp176 Page 21 of 116

²Nasal Septal Perforation defined as a combination of diagnosis and procedure codes, with the procedure code occuring within 90 days after diagnosis

³Nasal Septal Perforation defined as a combination of diagnosis and procedure codes, with the procedure code occurring within 183 days after diagnosis

^{*****}Data are not presented in these cells due to a small sample size or to assure a small cell cannot be recalculated through cells presented



Table 4. Summary of Diminished Visual Acuity and Nasal Septal Perforation in Single and Repeat Mometasone Stent Implant Users in the Sentinel Distributed Database (SDD) between January 1, 2016 and September 30, 2019, by Sex

-n n t		Number of Exposed
Sex New Users Members¹ Eligible Members Years at Risk at Risk All Events Diminished Visual Acuity Single Propel Stent (One-year follow-up) Female 1,340 136,249 9.83 1,004.3 0.75 39 Male 2,045 172,326 11.87 1,531.8 0.75 25 Single Sinuva Stent (One-year follow-up) Female 46 136,249 0.34 ****** ****** ****** Male ****** 172,326 0.39 37.7 0.56 0 Single Sinuva Stent (One-year follow-up, incident with respect to self) ****** ****** ****** ******	Number of	Members with an
Diminished Visual Acuity Single Propel Stent (One-year follow-up) Female 1,340 136,249 9.83 1,004.3 0.75 39 Male 2,045 172,326 11.87 1,531.8 0.75 25 Single Sinuva Stent (One-year follow-up) Female 46 136,249 0.34 ****** ****** ****** Male ****** 172,326 0.39 37.7 0.56 0 Single Sinuva Stent (One-year follow-up, incident with respect to self) Female ****** 136,249 0.34 ****** ****** ******	sers with an	Outcome per 1,000
Single Propel Stent (One-year follow-up) Female 1,340 136,249 9.83 1,004.3 0.75 39 Male 2,045 172,326 11.87 1,531.8 0.75 25 Single Sinuva Stent (One-year follow-up) ****** ****** ****** ****** Male ****** 172,326 0.39 37.7 0.56 0 Single Sinuva Stent (One-year follow-up, incident with respect to self) ****** ****** ****** ******	Event	Years at Risk
Female 1,340 136,249 9.83 1,004.3 0.75 39 Male 2,045 172,326 11.87 1,531.8 0.75 25 Single Sinuva Stent (One-year follow-up) ****** ****** ****** ****** Male ****** 172,326 0.39 37.7 0.56 0 Single Sinuva Stent (One-year follow-up, incident with respect to self) ****** ****** ****** ******		
Male 2,045 172,326 11.87 1,531.8 0.75 25 Single Sinuva Stent (One-year follow-up) Female 46 136,249 0.34 ****** ****** ****** Male ****** 172,326 0.39 37.7 0.56 0 Single Sinuva Stent (One-year follow-up, incident with respect to self) Female ****** 136,249 0.34 ****** ****** ******		27.00
Single Sinuva Stent (One-year follow-up) Female 46 136,249 0.34 ****** ****** ****** Male ****** 172,326 0.39 37.7 0.56 0 Single Sinuva Stent (One-year follow-up, incident with respect to self) Female ****** 136,249 0.34 ****** ****** ******	28	27.88
Female 46 136,249 0.34 ***** ***** ***** Male ***** 172,326 0.39 37.7 0.56 0 Single Sinuva Stent (One-year follow-up, incident with respect to self) Female ***** 136,249 0.34 ****** ****** ******	23	15.02
Male ***** 172,326 0.39 37.7 0.56 0 Single Sinuva Stent (One-year follow-up, incident with respect to self) Female ***** 136,249 0.34 ***** ***** *****		
Single Sinuva Stent (One-year follow-up, incident with respect to self) Female ***** 136,249 0.34 ***** ***** *****	****	38.46
Female ***** 136,249 0.34 ***** *****	0	0.00
150,245 0.54		
Male ***** 172,326 0.39 37.7 0.56 0	****	38.46
	0	0.00
Repeat Propel Stent (One-year follow-up)		
Female ***** 136,925 0.11 ***** *****	****	267.86
Male **** 173,114 0.13 ***** ****	****	114.29
Repeat Sinuva Stent (One-year follow-up)		
Female ***** 136,925 0.06 4.0 0.50 0	0	0.00
Male ***** 173,114 0.06 4.9 0.45 0	0	0.00
Nasal Septal Perforation - First Definition ²		
Single Propel Stent (One-year follow-up)		
Female 1,340 136,249 9.83 1,015.4 0.76 0	0	0.00
Male 2,045 172,326 11.87 1,541.9 0.75 0	0	0.00
Single Sinuva Stent (One-year follow-up)		
Female 46 136,249 0.34 26.8 0.58 0	0	0.00
Male ***** 172,326 0.39 37.7 0.56 0	0	0.00
Single Sinuva Stent (One-year follow-up, incident with respect to self)		
Female ***** 136,249 0.34 26.8 0.58 0	0	0.00
Male ***** 172,326 0.39 37.7 0.56 0	0	0.00
Repeat Propel Stent (One-year follow-up)	-	
Female ***** 136,925 0.11 12.2 0.81 0	0	0.00
Male ***** 173,114 0.13 18.7 0.81 0	0	0.00
Repeat Sinuva Stent (One-year follow-up)	· ·	0.00

cder_mpl1r_wp176 Page 22 of 116



Table 4. Summary of Diminished Visual Acuity and Nasal Septal Perforation in Single and Repeat Mometasone Stent Implant Users in the Sentinel Distributed Database (SDD) between January 1, 2016 and September 30, 2019, by Sex

		Eligible	Number of Exposed Patients per 1,000		Average Years		Number of Users with an	Number of Exposed Members with an Outcome per 1,000
Sex	New Users	Members ¹	Eligible Members	Years at Risk	at Risk	All Events	Event	Years at Risk
Female	****	136,925	0.06	4.0	0.50	0	0	0.00
Male	****	173,114	0.06	4.9	0.45	0	0	0.00
Nasal Septal Perfor	ration - Second De	finition ³						
Single Propel Stent	(One-year follow-u	ıp)						
Female	1,340	136,249	9.83	1,015.4	0.76	0	0	0.00
Male	2,045	172,326	11.87	1,541.9	0.75	0	0	0.00
Single Sinuva Stent	(One-year follow-u	ıp)						
Female	46	136,249	0.34	26.8	0.58	0	0	0.00
Male	****	172,326	0.39	37.7	0.56	0	0	0.00
Single Sinuva Stent	(One-year follow-u	ıp, incident with	respect to self)					
Female	****	136,249	0.34	26.8	0.58	0	0	0.00
Male	****	172,326	0.39	37.7	0.56	0	0	0.00
Repeat Propel Sten	t (One-year follow-	-up)						
Female	****	136,925	0.11	12.2	0.81	0	0	0.00
Male	****	173,114	0.13	18.7	0.81	0	0	0.00
Repeat Sinuva Sten	t (One-year follow-	-up)						
Female	****	136,925	0.06	4.0	0.50	0	0	0.00
Male	****	173,114	0.06	4.9	0.45	0	0	0.00

¹Eligible Members are reflective of the number of patients that met all cohort entry criteria on at least one day during the query period

cder_mpl1r_wp176 Page 23 of 116

²Nasal Septal Perforation defined as a combination of diagnosis and procedure codes, with the procedure code occuring within 90 days after diagnosis

³Nasal Septal Perforation defined as a combination of diagnosis and procedure codes, with the procedure code occuring within 183 days after diagnosis

^{*****}Data are not presented in these cells due to a small sample size or to assure a small cell cannot be recalculated through cells presented



Table 5. Summary of Diminished Visual Acuity and Nasal Septal Perforation in Single and Repeat Mometasone Stent Implant Users in the Sentinel Distributed Database (SDD) between January 1, 2016 and September 30, 2019, by Age Group

		Eligible	Number of Exposed				Number of	Number of Exposed Members with an
A C	Nava Haana	Members ¹	Patients per 1,000	Various at Bisla	Average Years	All Frances	Users with an	Outcome per 1,000
Age Group Diminished Visual A	New Users	iviempers	Eligible Members	Years at Risk	at Risk	All Events	Event	Years at Risk
Single Propel Stent (ın)						
18-24 years	128	11,216	11.41	****	****	****	****	43.62
25-40 years	598	46,187	12.95	****	****	****	****	13.74
41-64 years	1,374	111,447	12.33	****	****	****	****	15.69
65+ years	****	145,279	8.85	987.7	0.77	36	25	25.31
Single Sinuva Stent (One-vear follow-u		0.00	337.7	C ,			20.02
18-24 years	****	11,216	0.36	3.3	0.83	0	0	0.00
25-40 years	****	46,199	0.54	****	****	****	****	63.69
41-64 years	****	111,476	0.72	41.4	0.52	0	0	0.00
65+ years	****	145,296	0.03	3.4	0.85	0	0	0.00
Single Sinuva Stent (One-year follow-u	•	respect to self)					
18-24 years	****	11,216	0.36	3.3	0.83	0	0	0.00
25-40 years	****	46,199	0.54	****	****	****	****	63.69
41-64 years	****	111,476	0.72	41.4	0.52	0	0	0.00
65+ years	****	145,296	0.03	3.4	0.85	0	0	0.00
Repeat Propel Stent	(One-year follow-	-up)						
18-24 years	****	11,289	0.18	0.7	0.35	0	0	0.00
25-40 years	12	46,468	0.26	****	****	****	****	105.26
41-64 years	****	112,050	0.08	****	****	****	****	307.69
65+ years	15	145,881	0.10	****	****	****	****	165.29
Repeat Sinuva Stent	(One-year follow-	-up)						
18-24 years	0	11,289	0.00	0.0	•	0	0	
25-40 years	****	46,468	0.09	0.9	0.23	0	0	0.00
41-64 years	****	112,050	0.12	7.0	0.54	0	0	0.00
65+ years	****	145,882	0.01	1.0	0.50	0	0	0.00
Nasal Septal Perfora	ation - First Defini	ition ²						
Single Propel Stent (One-year follow-u	nb)						
18-24 years	128	11,216	11.41	93.6	0.73	0	0	0.00
25-40 years	598	46,187	12.95	438.0	0.73	0	0	0.00

cder_mpl1r_wp176 Page 24 of 116



Table 5. Summary of Diminished Visual Acuity and Nasal Septal Perforation in Single and Repeat Mometasone Stent Implant Users in the Sentinel Distributed Database (SDD) between January 1, 2016 and September 30, 2019, by Age Group

								Number of Exposed
		Eligible	Number of Exposed		A V		Number of	Members with an
Ago Croup	New Users	Members ¹	Patients per 1,000	Veens et Biels	Average Years	All Events	Users with an	Outcome per 1,000
Age Group			Eligible Members	Years at Risk	at Risk		Event	Years at Risk
41-64 years	1,374 ****	111,447	12.33	1,027.9	0.75	0	0	0.00
65+ years		145,279	8.85	997.9	0.78	0	0	0.00
Single Sinuva Stent (` '	• •						
18-24 years	****	11,216	0.36	3.3	0.83	0	0	0.00
25-40 years	****	46,199	0.54	16.4	0.66	0	0	0.00
41-64 years	****	111,476	0.72	41.4	0.52	0	0	0.00
65+ years	****	145,296	0.03	3.4	0.85	0	0	0.00
Single Sinuva Stent ((One-year follow-ι	up, incident with	respect to self)					
18-24 years	****	11,216	0.36	3.3	0.83	0	0	0.00
25-40 years	****	46,199	0.54	16.4	0.66	0	0	0.00
41-64 years	****	111,476	0.72	41.4	0.52	0	0	0.00
65+ years	****	145,296	0.03	3.4	0.85	0	0	0.00
Repeat Propel Stent	(One-year follow-	-up)						
18-24 years	****	11,289	0.18	0.7	0.35	0	0	0.00
25-40 years	12	46,468	0.26	9.7	0.81	0	0	0.00
41-64 years	****	112,050	0.08	7.3	0.81	0	0	0.00
65+ years	15	145,881	0.10	13.3	0.89	0	0	0.00
Repeat Sinuva Stent	(One-year follow	-up)						
18-24 years	0	11,289	0.00	0.0		0	0	
25-40 years	****	46,468	0.09	0.9	0.23	0	0	0.00
41-64 years	****	112,050	0.12	7.0	0.54	0	0	0.00
65+ years	****	145,882	0.01	1.0	0.50	0	0	0.00
Nasal Septal Perfora	ation - Second De	finition ³						
Single Propel Stent (
18-24 years	128	11,216	11.41	93.6	0.73	0	0	0.00
25-40 years	598	46,187	12.95	438.0	0.73	0	0	0.00
41-64 years	1,374	111,447	12.33	1,027.9	0.75	0	0	0.00
65+ years	1,285	145,279	8.85	997.9	0.78	0	0	0.00
Single Sinuva Stent (One-year follow-ι	ıp)						
18-24 years	****	11,216	0.36	3.3	0.83	0	0	0.00
•								

cder_mpl1r_wp176 Page 25 of 116



Table 5. Summary of Diminished Visual Acuity and Nasal Septal Perforation in Single and Repeat Mometasone Stent Implant Users in the Sentinel Distributed Database (SDD) between January 1, 2016 and September 30, 2019, by Age Group

			Number of Exposed				Number of	Number of Exposed Members with an
		Eligible	Patients per 1,000		Average Years		Users with an	Outcome per 1,000
Age Group	New Users	Members ¹	Eligible Members	Years at Risk	at Risk	All Events	Event	Years at Risk
25-40 years	****	46,199	0.54	16.4	0.66	0	0	0.00
41-64 years	****	111,476	0.72	41.4	0.52	0	0	0.00
65+ years	****	145,296	0.03	3.4	0.85	0	0	0.00
Single Sinuva Stent (One-year follow-ι	ıp, incident with	respect to self)					
18-24 years	****	11,216	0.36	3.3	0.83	0	0	0.00
25-40 years	****	46,199	0.54	16.4	0.66	0	0	0.00
41-64 years	****	111,476	0.72	41.4	0.52	0	0	0.00
65+ years	****	145,296	0.03	3.4	0.85	0	0	0.00
Repeat Propel Stent	(One-year follow-	·up)						
18-24 years	****	11,289	0.18	0.7	0.35	0	0	0.00
25-40 years	12	46,468	0.26	9.7	0.81	0	0	0.00
41-64 years	****	112,050	0.08	7.3	0.81	0	0	0.00
65+ years	15	145,881	0.10	13.3	0.89	0	0	0.00
Repeat Sinuva Stent	(One-year follow-	-up)						
18-24 years	0	11,289	0.00	0.0		0	0	•
25-40 years	****	46,468	0.09	0.9	0.23	0	0	0.00
41-64 years	****	112,050	0.12	7.0	0.54	0	0	0.00
65+ years	****	145,882	0.01	1.0	0.50	0	0	0.00

¹Eligible Members are reflective of the number of patients that met all cohort entry criteria on at least one day during the query period

cder_mpl1r_wp176 Page 26 of 116

²Nasal Septal Perforation defined as a combination of diagnosis and procedure codes, with the procedure code occuring within 90 days after diagnosis

³Nasal Septal Perforation defined as a combination of diagnosis and procedure codes, with the procedure code occuring within 183 days after diagnosis

^{*****}Data are not presented in these cells due to a small sample size or to assure a small cell cannot be recalculated through cells presented



Appendix A: Dates of Available Data for Each Data Partner (DP) in the Sentinel Distributed Database (SDD) as of Request Distribution Date (March 12, 2020)

DP ID	DP Start Date ¹	DP End Date ¹
DP01	01/01/2004	08/31/2019
DP02	01/01/2008	03/31/2019
DP03	01/01/2008	09/30/2019
DP04	01/01/2006	06/30/2019
DP05	01/01/2012	06/30/2018
DP06	01/01/2010	06/30/2019
DP07	01/01/2000	07/31/2019
DP08	01/01/2000	02/28/2019
DP09	01/01/2000	12/31/2017
DP10	01/01/2000	03/31/2019
DP11	06/01/2007	04/30/2019
DP12	01/01/2000	03/31/2019
DP13	01/01/2000	01/31/2019
DP14	01/01/2005	07/31/2019
DP15	01/01/2000	06/30/2019
DP16	01/01/2000	06/30/2019

¹The start and end dates are based on the minimum and maximum dates within each DP. The month with the maximum date must have at least 80% of the number of records in the previous month.

cder_mpl1r_wp176 Page 27 of 116



Appendix B. List of Healthcare Common Procedure Coding System, Level II (HCPCS), Current Procedural Terminology, Third Edition (CPT-3), and Current Procedural Terminology, Fourth Edition (CPT-4) Codes Used to Define the Exposure of Interest in this Request

Code	Description	Code Type	Code Category						
	Propel								
J3490	Unclassified drugs	HCPCS	Procedure						
0406T	Nasal endoscopy, surgical, ethmoid sinus, placement of drug eluting implant	CPT-3	Procedure						
0407T	Nasal endoscopy, surgical, ethmoid sinus, placement of drug eluting implant;	CPT-3	Procedure						
	with polypectomy, biopsy or debridement								
31299	Unlisted procedure, accessory sinuses	CPT-4	Procedure						
S1090	Mometasone furoate sinus implant, 370 micrograms	HCPCS	Procedure						
C2625	Stent, non-coronary, temporary, with delivery system	HCPCS	Procedure						
	Sinuva								
J7401	Mometasone furoate sinus implant, 10 micrograms	HCPCS	Procedure						

cder_mpl1r_wp176 Page 28 of 116



Appendix C. List of Generic and Brand Names of Medical Products Used to Define the Exposure of Interest in this

Generic Name	Brand Name				
	Propel				
mometasone furoate	Propel				
Sinuva					
mometasone furoate	Sinuva				

cder_mpl1r_wp176 Page 29 of 116



Appendix D. List of International Classification of Diseases, Ninth Revision, Clinical Modification (ICD-9-CM), International Classification of Diseases, Tenth Revision, Clinical Modification (ICD-10-CM), and Current Procedural Terminology, Fourth Edition (CPT-4) Codes Used to Define Outcomes in this Request

Code	Description	Code Type	Code Category					
	Diminished Visual Acuity							
368	Visual disturbances	ICD-9-CM	Diagnosis					
368.11	Sudden visual loss	ICD-9-CM	Diagnosis					
368.12	Transient visual loss	ICD-9-CM	Diagnosis					
368.8	Other specified visual disturbances	ICD-9-CM	Diagnosis					
368.9	Unspecified visual disturbance	ICD-9-CM	Diagnosis					
H53.041	Amblyopia suspect, right eye	ICD-10-CM	Diagnosis					
H53.042	Amblyopia suspect, left eye	ICD-10-CM	Diagnosis					
H53.043	Amblyopia suspect, bilateral	ICD-10-CM	Diagnosis					
H53.049	Amblyopia suspect, unspecified eye	ICD-10-CM	Diagnosis					
H53.121	Transient visual loss, right eye	ICD-10-CM	Diagnosis					
H53.122	Transient visual loss, left eye	ICD-10-CM	Diagnosis					
H53.123	Transient visual loss, bilateral	ICD-10-CM	Diagnosis					
H53.129	Transient visual loss, unspecified eye	ICD-10-CM	Diagnosis					
H53.131	Sudden visual loss, right eye	ICD-10-CM	Diagnosis					
H53.132	Sudden visual loss, left eye	ICD-10-CM	Diagnosis					
H53.133	Sudden visual loss, bilateral	ICD-10-CM	Diagnosis					
H53.139	Sudden visual loss, unspecified eye	ICD-10-CM	Diagnosis					
H53.71	Glare sensitivity	ICD-10-CM	Diagnosis					
H53.72	Impaired contrast sensitivity	ICD-10-CM	Diagnosis					
H53.8	Other visual disturbances	ICD-10-CM	Diagnosis					
H53.9	Unspecified visual disturbance	ICD-10-CM	Diagnosis					
	Nasal Septal Perforation							
478.19	Other diseases of nasal cavity and sinuses	ICD-9-CM	Diagnosis					
748.1	Other congenital anomaly of nose	ICD-9-CM	Diagnosis					
Q30.3	Congenital perforated nasal septum	ICD-10-CM	Diagnosis					
J34.89	Other specified disorders of nose and nasal sinuses	ICD-10-CM	Diagnosis					
30630	Repair nasal septal perforations	CPT-4	Procedure					

cder_mpl1r_wp176 Page 30 of 116



471.0 Polyp of nasal cavity 471.1 Polypoid sinus degeneration 471.1 Polypoid sinus degeneration 471.1 Other polyp of sinus 471.1 Other polyp of sinus 471.2 Other polyp of sinus 471.3 Other polyp of sinus 471.9 Unspecified nasal polyp 171.9 Unspecified nasal polyp 172.0 Polyp of nasal cavity 173.1 Polypoid sinus degeneration 173.1 Polypoid sinus degeneration 173.1 Polypoid sinus degeneration 173.1 Polypoid sinus degeneration 173.1 Polypoid sinus 174.1 Polypoid sinus 175.1 Polypoid sinus 1	Code	Description	Code Type	Code Category
471.1 Polypoid sinus degeneration ICD-9-CM Diagnosis 471.8 Other polyp of sinus ICD-9-CM Diagnosis 471.9 Unspecified nasal polyp ICD-10-CM Diagnosis 133.0 Polyp of nasal cavity ICD-10-CM Diagnosis 133.1 Polypoid sinus degeneration ICD-10-CM Diagnosis 133.8 Other polyp of sinus ICD-10-CM Diagnosis 133.9 Nasal polyp, unspecified Trabeculoplasty Trabeculoplasty Frabeculoplasty by laser surgery CPT-4 Procedure Frabeculoplasty by laser surgery Glaucoma ICD-9-CM Diagnosis 365.0 Borderline glaucoma (glaucoma suspect) ICD-9-CM Diagnosis 365.0 Borderline glaucoma, open angle with borderline findings, low risk ICD-9-CM Diagnosis 365.0 Borderline glaucoma with seroid responders ICD-9-CM Diagnosis 365.0 Borderline glaucoma with seroid responders ICD-9-CM Diagnosis 365.0 Borderline glaucoma with seroid responders ICD-9-CM Diagnosis 365.0 </th <th></th> <th></th> <th></th> <th></th>				
471.9 Other polyp of sinus 471.9 Unspecified nasal polyp 471.9 Unspecified nasal polyp 471.9 Unspecified nasal polyp 471.9 ICD-9-CM 471.9 Dolypoid sinus degeneration 471.9 Dolypoid sinus degeneration 471.9 Dolypoid sinus degeneration 471.9 Dolypoid sinus degeneration 471.0 Dolypoid sinus degeneration 471.0 Dolypoid sinus degeneration 471.0 Dolypoid sinus degeneration 471.0 Dolypoid sinus degeneration 472.0 Dolypoid sinus degeneration 473.8 Other polyp of sinus 472.0 Dolypoid sinus degeneration 473.8 Other polypo of sinus 474.0 Dolypoid Sinus 475.0 D	471.0	Polyp of nasal cavity	ICD-9-CM	Diagnosis
471.9 Unspecified nasal polyp Nasal polypof nasal cavity Nasal polypof sinus Nasal polypof sinus Nasal polypof unspecified Nasal polypof unspecified punspecified Nasal polypof unspecified Na	471.1	Polypoid sinus degeneration	ICD-9-CM	Diagnosis
133 Nasal polyp ICD-10-CM Diagnosis 133.0 Polyp of nasal cavity ICD-10-CM Diagnosis 133.1 Polypoid sinus degeneration ICD-10-CM Diagnosis 133.8 Other polyp of sinus ICD-10-CM Diagnosis 133.8 Trabeculoplasty ICD-10-CM Diagnosis Trabeculoplasty Trabeculoplasty by laser surgery CPT-4 Procedure Forecast Glaucoma 365.0 Borderline glaucoma (glaucoma suspect) ICD-9-CM Diagnosis 365.0.0 Duspecified preglaucoma ICD-9-CM Diagnosis 365.0.0 Darderline glaucoma, open angle with borderline findings, low risk ICD-9-CM Diagnosis 365.0.1 Borderline glaucoma with anatomical narrow angle ICD-9-CM Diagnosis 365.0.2 Borderline glaucoma with out glaucoma with seroid responders ICD-9-CM Diagnosis 365.0.4 Borderline glaucoma with out glaucoma damage ICD-9-CM Diagnosis 365.0.5 Open angle with borderline findings, high risk ICD-9-CM Diagnosis 365.1.0 Depen-angle glaucoma ICD-9-CM Diagnosis 365.1.1 Primary angle-closure without glaucoma damage ICD-9-CM	471.8	Other polyp of sinus	ICD-9-CM	Diagnosis
J33.0 Polyp of nasal cavity ICD-10-CM Diagnosis J33.1 Polypoid sinus degeneration ICD-10-CM Diagnosis J33.8 Other polyp of sinus ICD-10-CM Diagnosis Trabeculoplasty Trabeculoplasty by laser surgery Glaucoma ICD-9-CM Diagnosis Glaucoma ICD-9-CM Diagnosis 365.0 Borderline glaucoma (glaucoma suspect) ICD-9-CM Diagnosis 365.00 Unspecified preglaucoma ICD-9-CM Diagnosis 365.01 Borderline glaucoma, open angle with borderline findings, low risk ICD-9-CM Diagnosis 365.02 Borderline glaucoma with anatomical narrow angle ICD-9-CM Diagnosis 365.03 Borderline glaucoma with steroid responders ICD-9-CM Diagnosis 365.04 Borderline glaucoma with outlar hypertension ICD-9-CM Diagnosis 365.05 Open angle with borderline findings, high risk ICD-9-CM Diagnosis 365.10 Dispecified open-angle glaucoma ICD-9-CM Diagnosis 365.11 Open-angle glaucoma ICD-9-CM Diagnosis 365.12 Low tension open-angle glaucoma ICD-9-CM Diagnosis 365.13 Pirmary angle-		Unspecified nasal polyp	ICD-9-CM	Diagnosis
J33.1 Polypoid sinus degeneration ICD-10-CM Diagnosis J33.8 Other polyp of sinus ICD-10-CM Diagnosis Trabeculoplasty E5855 Trabeculoplasty by laser surgery CPT-4 Procedure Forecaster Glaucoma 365. Glaucoma ICD-9-CM Diagnosis 365.00 Borderline glaucoma (glaucoma suspect) ICD-9-CM Diagnosis 365.01 Borderline glaucoma, open angle with borderline findings, low risk ICD-9-CM Diagnosis 365.02 Borderline glaucoma with anatomical narrow angle ICD-9-CM Diagnosis 365.03 Borderline glaucoma with ocular hypertension ICD-9-CM Diagnosis 365.04 Borderline glaucoma with ocular hypertension ICD-9-CM Diagnosis 365.05 Open angle with borderline findings, high risk ICD-9-CM Diagnosis 365.06 Primary angle closure without glaucoma damage ICD-9-CM Diagnosis 365.06 Primary angle glaucoma ICD-9-CM Diagnosis 365.10 Unspecified open-angle glaucoma ICD-9-CM Diagnosis 365.11 Primary apple closure gleg glaucoma ICD-9-CM Diagnosis 365.12 Primary apple closure gla		·		Diagnosis
133.8 Other polyp of sinus ICD-10-CM Diagnosis			ICD-10-CM	Diagnosis
Trabeculoplasty CPT-4				Diagnosis
CPT-4 Procedure				
Glaucoma ICD-9-CM Diagnosis ICD-9-CM	J33.9		ICD-10-CM	Diagnosis
Glaucoma ICD-9-CM Diagnosis 165.0 Borderline glaucoma (glaucoma suspect) ICD-9-CM Diagnosis 165.0 Borderline glaucoma (glaucoma suspect) ICD-9-CM Diagnosis 165.0 Unspecified preglaucoma ICD-9-CM Diagnosis 165.0 Borderline glaucoma, open angle with borderline findings, low risk ICD-9-CM Diagnosis 165.0 Borderline glaucoma with anatomical narrow angle ICD-9-CM Diagnosis 165.0 Borderline glaucoma with steroid responders ICD-9-CM Diagnosis 165.0 Borderline glaucoma with seroid responders ICD-9-CM Diagnosis 165.0 Dopen angle with borderline findings, high risk ICD-9-CM Diagnosis 165.0 Open angle with borderline findings, high risk ICD-9-CM Diagnosis 165.1 Open-angle glaucoma ICD-9-CM Diagnosis 165.1 Open-angle glaucoma ICD-9-CM Diagnosis 165.1 Open-angle glaucoma ICD-9-CM Diagnosis 165.1 Diagnosis ICD-9-CM Diagnosis 165.1 Primary open-angle glaucoma ICD-9-CM Diagnosis 165.1 Dopen-angle glaucoma ICD-9-CM Diagnosis 165.1 Open-angle glaucoma ICD-9-CM Diagnosis 165.2 Primary angle-closure glaucoma ICD-9-CM Diagnosis 165.2 Diagnosis Intermittent angle-closure glaucoma ICD-9-CM Diagnosis 165.2 Acute angle-closure glaucoma ICD-9-CM Diagnosis 165.2 Intermittent angle-closure glaucoma ICD-9-CM Diagnosis 165.2 Intermittent angle-closure glaucoma ICD-9-CM Diagnosis 165.3 ICD-9-CM Diagnosis 165.4 Glaucoma associated with chamber angle anomali			007.4	
365.GlaucomaICD-9-CMDiagnosis365.0Borderline glaucoma (glaucoma suspect)ICD-9-CMDiagnosis365.00Unspecified preglaucomaICD-9-CMDiagnosis365.01Borderline glaucoma, open angle with borderline findings, low riskICD-9-CMDiagnosis365.02Borderline glaucoma with anatomical narrow angleICD-9-CMDiagnosis365.03Borderline glaucoma with steroid respondersICD-9-CMDiagnosis365.04Borderline glaucoma with ocular hypertensionICD-9-CMDiagnosis365.05Open angle with borderline findings, high riskICD-9-CMDiagnosis365.10Open-angle glaucomaICD-9-CMDiagnosis365.11Open-angle glaucomaICD-9-CMDiagnosis365.12Unspecified open-angle glaucomaICD-9-CMDiagnosis365.13Primary open-angle glaucomaICD-9-CMDiagnosis365.14Open-angle glaucoma of childhoodICD-9-CMDiagnosis365.15Residual stage of open angle glaucomaICD-9-CMDiagnosis365.20Unspecified primary angle-closure glaucomaICD-9-CMDiagnosis365.21Primary angle-closure glaucomaICD-9-CMDiagnosis365.22Acute angle-closure glaucomaICD-9-CMDiagnosis365.23Chronic angle-closure glaucomaICD-9-CMDiagnosis365.31Corticosteroid-induced glaucomaICD-9-CMDiagnosis365.32Chronic angle-closure glaucomaICD-9-CMDiagnosis3	65855		CPT-4	Procedure
365.0Borderline glaucoma (glaucoma suspect)ICD-9-CMDiagnosis365.00Unspecified preglaucomaICD-9-CMDiagnosis365.01Borderline glaucoma, open angle with borderline findings, low riskICD-9-CMDiagnosis365.02Borderline glaucoma with anatomical narrow angleICD-9-CMDiagnosis365.03Borderline glaucoma with steroid respondersICD-9-CMDiagnosis365.04Borderline glaucoma with ocular hypertensionICD-9-CMDiagnosis365.05Open angle with borderline findings, high riskICD-9-CMDiagnosis365.06Primary angle closure without glaucoma damageICD-9-CMDiagnosis365.10Unspecified open-angle glaucomaICD-9-CMDiagnosis365.11Primary open-angle glaucomaICD-9-CMDiagnosis365.12Low tension open-angle glaucomaICD-9-CMDiagnosis365.13Pigmentary open-angle glaucomaICD-9-CMDiagnosis365.14Open-angle glaucoma of childhoodICD-9-CMDiagnosis365.15Residual stage of open angle glaucomaICD-9-CMDiagnosis365.20Unspecified primary angle-closure glaucomaICD-9-CMDiagnosis365.21Intermittent angle-closure glaucomaICD-9-CMDiagnosis365.22Acute angle-closure glaucomaICD-9-CMDiagnosis365.23Chronic angle-closure glaucomaICD-9-CMDiagnosis365.31Corticosteroid-induced glaucoma, glaucomatous stageICD-9-CMDiagnosis365.32<	265		ICD 0 CM	Diagnosis
365.00Unspecified preglaucomaICD-9-CMDiagnosis365.01Borderline glaucoma, open angle with borderline findings, low riskICD-9-CMDiagnosis365.02Borderline glaucoma with anatomical narrow angleICD-9-CMDiagnosis365.03Borderline glaucoma with steroid respondersICD-9-CMDiagnosis365.04Borderline glaucoma with ocular hypertensionICD-9-CMDiagnosis365.05Open angle with borderline findings, high riskICD-9-CMDiagnosis365.06Primary angle closure without glaucoma damageICD-9-CMDiagnosis365.10Unspecified open-angle glaucomaICD-9-CMDiagnosis365.10Unspecified open-angle glaucomaICD-9-CMDiagnosis365.11Primary open-angle glaucomaICD-9-CMDiagnosis365.12Low tension open-angle glaucomaICD-9-CMDiagnosis365.13Pigmentary open-angle glaucomaICD-9-CMDiagnosis365.14Open-angle glaucoma of childhoodICD-9-CMDiagnosis365.15Residual stage of open angle glaucomaICD-9-CMDiagnosis365.20Unspecified primary angle-closure glaucomaICD-9-CMDiagnosis365.21Intermittent angle-closure glaucomaICD-9-CMDiagnosis365.22Acute angle-closure glaucomaICD-9-CMDiagnosis365.23Chronic angle-closure glaucomaICD-9-CMDiagnosis365.31Corticosteroid-induced glaucoma, glaucomatous stageICD-9-CMDiagnosis365.32Cor				
365.01Borderline glaucoma, open angle with borderline findings, low riskICD-9-CMDiagnosis365.02Borderline glaucoma with anatomical narrow angleICD-9-CMDiagnosis365.03Borderline glaucoma with steroid respondersICD-9-CMDiagnosis365.04Borderline glaucoma with ocular hypertensionICD-9-CMDiagnosis365.05Open angle with borderline findings, high riskICD-9-CMDiagnosis365.06Primary angle closure without glaucoma damageICD-9-CMDiagnosis365.10Unspecified open-angle glaucomaICD-9-CMDiagnosis365.11Primary open-angle glaucomaICD-9-CMDiagnosis365.12Low tension open-angle glaucomaICD-9-CMDiagnosis365.13Pigmentary open-angle glaucomaICD-9-CMDiagnosis365.14Open-angle glaucoma of childhoodICD-9-CMDiagnosis365.15Residual stage of open angle glaucomaICD-9-CMDiagnosis365.20Unspecified primary angle-closure glaucomaICD-9-CMDiagnosis365.21Intermittent angle-closure glaucomaICD-9-CMDiagnosis365.22Acute angle-closure glaucomaICD-9-CMDiagnosis365.23Chronic angle-closure glaucomaICD-9-CMDiagnosis365.31Corticosteroid-induced glaucoma, glaucomatous stageICD-9-CMDiagnosis365.32Corticosteroid-induced glaucoma, residual stageICD-9-CMDiagnosis365.31Corticosteroid-induced glaucoma, residual stageICD-9-CMDiagn				
365.02Borderline glaucoma with anatomical narrow angleICD-9-CMDiagnosis365.03Borderline glaucoma with steroid respondersICD-9-CMDiagnosis365.04Borderline glaucoma with ocular hypertensionICD-9-CMDiagnosis365.05Open angle with borderline findings, high riskICD-9-CMDiagnosis365.06Primary angle closure without glaucoma damageICD-9-CMDiagnosis365.1Open-angle glaucomaICD-9-CMDiagnosis365.10Unspecified open-angle glaucomaICD-9-CMDiagnosis365.11Primary open-angle glaucomaICD-9-CMDiagnosis365.12Low tension open-angle glaucomaICD-9-CMDiagnosis365.13Pigmentary open-angle glaucomaICD-9-CMDiagnosis365.14Open-angle glaucoma of childhoodICD-9-CMDiagnosis365.15Residual stage of open angle glaucomaICD-9-CMDiagnosis365.20Unspecified primary angle-closure glaucomaICD-9-CMDiagnosis365.21Intermittent angle-closure glaucomaICD-9-CMDiagnosis365.22Acute angle-closure glaucomaICD-9-CMDiagnosis365.23Chronic angle-closure glaucomaICD-9-CMDiagnosis365.31Corticosteroid-induced glaucoma, glaucomatous stageICD-9-CMDiagnosis365.32Corticosteroid-induced glaucoma, glaucomatous stageICD-9-CMDiagnosis365.31Corticosteroid-induced glaucoma, residual stageICD-9-CMDiagnosis365.32Cortico				
365.03Borderline glaucoma with steroid respondersICD-9-CMDiagnosis365.04Borderline glaucoma with ocular hypertensionICD-9-CMDiagnosis365.05Open angle with borderline findings, high riskICD-9-CMDiagnosis365.06Primary angle closure without glaucoma damageICD-9-CMDiagnosis365.11Open-angle glaucomaICD-9-CMDiagnosis365.10Unspecified open-angle glaucomaICD-9-CMDiagnosis365.11Primary open-angle glaucomaICD-9-CMDiagnosis365.12Low tension open-angle glaucomaICD-9-CMDiagnosis365.13Pigmentary open-angle glaucomaICD-9-CMDiagnosis365.14Open-angle glaucomaICD-9-CMDiagnosis365.15Residual stage of open angle glaucomaICD-9-CMDiagnosis365.2Primary angle-closure glaucomaICD-9-CMDiagnosis365.20Unspecified primary angle-closure glaucomaICD-9-CMDiagnosis365.21Intermittent angle-closure glaucomaICD-9-CMDiagnosis365.22Acute angle-closure glaucomaICD-9-CMDiagnosis365.23Chronic angle-closure glaucomaICD-9-CMDiagnosis365.31Corticosteroid-induced glaucomaICD-9-CMDiagnosis365.32Corticosteroid-induced glaucoma, glaucomatous stageICD-9-CMDiagnosis365.31Glaucoma associated with congenital anomalies, dystrophies, and systemic syndromesICD-9-CMDiagnosis365.42Glaucoma associated				
365.04Borderline glaucoma with ocular hypertensionICD-9-CMDiagnosis365.05Open angle with borderline findings, high riskICD-9-CMDiagnosis365.06Primary angle closure without glaucoma damageICD-9-CMDiagnosis365.11Open-angle glaucomaICD-9-CMDiagnosis365.10Unspecified open-angle glaucomaICD-9-CMDiagnosis365.11Primary open-angle glaucomaICD-9-CMDiagnosis365.12Low tension open-angle glaucomaICD-9-CMDiagnosis365.13Pigmentary open-angle glaucomaICD-9-CMDiagnosis365.14Open-angle glaucoma of childhoodICD-9-CMDiagnosis365.15Residual stage of open angle glaucomaICD-9-CMDiagnosis365.20Primary angle-closure glaucomaICD-9-CMDiagnosis365.21Intermittent angle-closure glaucomaICD-9-CMDiagnosis365.22Acute angle-closure glaucomaICD-9-CMDiagnosis365.23Chronic angle-closure glaucomaICD-9-CMDiagnosis365.24Residual stage-closure glaucomaICD-9-CMDiagnosis365.31Corticosteroid-induced glaucoma, glaucomatous stageICD-9-CMDiagnosis365.32Corticosteroid-induced glaucoma, residual stageICD-9-CMDiagnosis365.33Corticosteroid-induced glaucoma, residual stageICD-9-CMDiagnosis365.34Glaucoma associated with congenital anomalies, dystrophies, and systemicICD-9-CMDiagnosis365.41Glaucoma a				=
365.05Open angle with borderline findings, high riskICD-9-CMDiagnosis365.06Primary angle closure without glaucoma damageICD-9-CMDiagnosis365.1Open-angle glaucomaICD-9-CMDiagnosis365.10Unspecified open-angle glaucomaICD-9-CMDiagnosis365.11Primary open-angle glaucomaICD-9-CMDiagnosis365.12Low tension open-angle glaucomaICD-9-CMDiagnosis365.13Pigmentary open-angle glaucomaICD-9-CMDiagnosis365.14Open-angle glaucoma of childhoodICD-9-CMDiagnosis365.15Residual stage of open angle glaucomaICD-9-CMDiagnosis365.2Primary angle-closure glaucomaICD-9-CMDiagnosis365.2.1Intermittent angle-closure glaucomaICD-9-CMDiagnosis365.2.2Acute angle-closure glaucomaICD-9-CMDiagnosis365.2.2Acute angle-closure glaucomaICD-9-CMDiagnosis365.2.3Chronic angle-closure glaucomaICD-9-CMDiagnosis365.3Corticosteroid-induced glaucomaICD-9-CMDiagnosis365.3Corticosteroid-induced glaucoma, glaucomatous stageICD-9-CMDiagnosis365.3Corticosteroid-induced glaucoma, residual stageICD-9-CMDiagnosis365.4Glaucoma associated with congenital anomalies, dystrophies, and systemic syndromesICD-9-CMDiagnosis365.4.2Glaucoma associated with other anterior segment anomaliesICD-9-CMDiagnosis365.4.3Gl		-		
365.06Primary angle closure without glaucoma damageICD-9-CMDiagnosis365.1Open-angle glaucomaICD-9-CMDiagnosis365.10Unspecified open-angle glaucomaICD-9-CMDiagnosis365.11Primary open-angle glaucomaICD-9-CMDiagnosis365.12Low tension open-angle glaucomaICD-9-CMDiagnosis365.13Pigmentary open-angle glaucomaICD-9-CMDiagnosis365.14Open-angle glaucoma of childhoodICD-9-CMDiagnosis365.15Residual stage of open angle glaucomaICD-9-CMDiagnosis365.2Primary angle-closure glaucomaICD-9-CMDiagnosis365.20Unspecified primary angle-closure glaucomaICD-9-CMDiagnosis365.21Intermittent angle-closure glaucomaICD-9-CMDiagnosis365.22Acute angle-closure glaucomaICD-9-CMDiagnosis365.23Chronic angle-closure glaucomaICD-9-CMDiagnosis365.31Corticosteroid-induced glaucomaICD-9-CMDiagnosis365.32Corticosteroid-induced glaucoma, glaucomatous stageICD-9-CMDiagnosis365.32Corticosteroid-induced glaucoma, residual stageICD-9-CMDiagnosis365.43Glaucoma associated with congenital anomalies, dystrophies, and systemic syndromesICD-9-CMDiagnosis365.44Glaucoma associated with other anterior segment anomaliesICD-9-CMDiagnosis365.44Glaucoma associated with other anterior segment anomaliesICD-9-CMDiagnosis <t< td=""><td></td><td></td><td></td><td></td></t<>				
365.1Open-angle glaucomaICD-9-CMDiagnosis365.10Unspecified open-angle glaucomaICD-9-CMDiagnosis365.11Primary open-angle glaucomaICD-9-CMDiagnosis365.12Low tension open-angle glaucomaICD-9-CMDiagnosis365.13Pigmentary open-angle glaucomaICD-9-CMDiagnosis365.14Open-angle glaucoma of childhoodICD-9-CMDiagnosis365.15Residual stage of open angle glaucomaICD-9-CMDiagnosis365.2Primary angle-closure glaucomaICD-9-CMDiagnosis365.20Unspecified primary angle-closure glaucomaICD-9-CMDiagnosis365.21Intermittent angle-closure glaucomaICD-9-CMDiagnosis365.22Acute angle-closure glaucomaICD-9-CMDiagnosis365.23Chronic angle-closure glaucomaICD-9-CMDiagnosis365.24Residual stage of angle-closure glaucomaICD-9-CMDiagnosis365.3Corticosteroid-induced glaucoma, glaucomatous stageICD-9-CMDiagnosis365.31Corticosteroid-induced glaucoma, glaucomatous stageICD-9-CMDiagnosis365.32Corticosteroid-induced glaucoma, residual stageICD-9-CMDiagnosis365.34Glaucoma associated with congenital anomalies, dystrophies, and systemic syndromesICD-9-CMDiagnosis365.41Glaucoma associated with chamber angle anomaliesICD-9-CMDiagnosis365.42Glaucoma associated with other anterior segment anomaliesICD-9-CMDiagnosis </td <td></td> <td></td> <td></td> <td></td>				
365.10Unspecified open-angle glaucomaICD-9-CMDiagnosis365.11Primary open-angle glaucomaICD-9-CMDiagnosis365.12Low tension open-angle glaucomaICD-9-CMDiagnosis365.13Pigmentary open-angle glaucomaICD-9-CMDiagnosis365.14Open-angle glaucoma of childhoodICD-9-CMDiagnosis365.15Residual stage of open angle glaucomaICD-9-CMDiagnosis365.2Primary angle-closure glaucomaICD-9-CMDiagnosis365.20Unspecified primary angle-closure glaucomaICD-9-CMDiagnosis365.21Intermittent angle-closure glaucomaICD-9-CMDiagnosis365.22Acute angle-closure glaucomaICD-9-CMDiagnosis365.23Chronic angle-closure glaucomaICD-9-CMDiagnosis365.3Corticosteroid-induced glaucomaICD-9-CMDiagnosis365.3Corticosteroid-induced glaucomaICD-9-CMDiagnosis365.31Corticosteroid-induced glaucoma, glaucomatous stageICD-9-CMDiagnosis365.32Corticosteroid-induced glaucoma, residual stageICD-9-CMDiagnosis365.34Glaucoma associated with congenital anomalies, dystrophies, and systemicICD-9-CMDiagnosis365.41Glaucoma associated with chamber angle anomaliesICD-9-CMDiagnosis365.42Glaucoma associated with other anterior segment anomaliesICD-9-CMDiagnosis365.43Glaucoma associated with other anterior segment anomaliesICD-9-CMDiagnosis <t< td=""><td></td><td></td><td></td><td></td></t<>				
365.11Primary open-angle glaucomaICD-9-CMDiagnosis365.12Low tension open-angle glaucomaICD-9-CMDiagnosis365.13Pigmentary open-angle glaucomaICD-9-CMDiagnosis365.14Open-angle glaucoma of childhoodICD-9-CMDiagnosis365.15Residual stage of open angle glaucomaICD-9-CMDiagnosis365.2Primary angle-closure glaucomaICD-9-CMDiagnosis365.20Unspecified primary angle-closure glaucomaICD-9-CMDiagnosis365.21Intermittent angle-closure glaucomaICD-9-CMDiagnosis365.22Acute angle-closure glaucomaICD-9-CMDiagnosis365.23Chronic angle-closure glaucomaICD-9-CMDiagnosis365.24Residual stage of angle-closure glaucomaICD-9-CMDiagnosis365.31Corticosteroid-induced glaucoma, glaucomatous stageICD-9-CMDiagnosis365.32Corticosteroid-induced glaucoma, residual stageICD-9-CMDiagnosis365.32Corticosteroid-induced glaucoma, residual stageICD-9-CMDiagnosis365.40Glaucoma associated with congenital anomalies, dystrophies, and systemic syndromesICD-9-CMDiagnosis365.41Glaucoma associated with chamber angle anomaliesICD-9-CMDiagnosis365.42Glaucoma associated with other anterior segment anomaliesICD-9-CMDiagnosis365.43Glaucoma associated with other anterior segment anomaliesICD-9-CMDiagnosis365.5Glaucoma associated with disorders of				=
365.12Low tension open-angle glaucomaICD-9-CMDiagnosis365.13Pigmentary open-angle glaucomaICD-9-CMDiagnosis365.14Open-angle glaucoma of childhoodICD-9-CMDiagnosis365.15Residual stage of open angle glaucomaICD-9-CMDiagnosis365.2Primary angle-closure glaucomaICD-9-CMDiagnosis365.20Unspecified primary angle-closure glaucomaICD-9-CMDiagnosis365.21Intermittent angle-closure glaucomaICD-9-CMDiagnosis365.22Acute angle-closure glaucomaICD-9-CMDiagnosis365.23Chronic angle-closure glaucomaICD-9-CMDiagnosis365.24Residual stage of angle-closure glaucomaICD-9-CMDiagnosis365.3Corticosteroid-induced glaucomaICD-9-CMDiagnosis365.31Corticosteroid-induced glaucoma, glaucomatous stageICD-9-CMDiagnosis365.32Corticosteroid-induced glaucoma, residual stageICD-9-CMDiagnosis365.4Glaucoma associated with congenital anomalies, dystrophies, and systemicICD-9-CMDiagnosis365.41Glaucoma associated with chamber angle anomaliesICD-9-CMDiagnosis365.42Glaucoma associated with other anterior segment anomaliesICD-9-CMDiagnosis365.43Glaucoma associated with other anterior segment anomaliesICD-9-CMDiagnosis365.5Glaucoma associated with disorders of the lensICD-9-CMDiagnosis				
365.13Pigmentary open-angle glaucomaICD-9-CMDiagnosis365.14Open-angle glaucoma of childhoodICD-9-CMDiagnosis365.15Residual stage of open angle glaucomaICD-9-CMDiagnosis365.2Primary angle-closure glaucomaICD-9-CMDiagnosis365.20Unspecified primary angle-closure glaucomaICD-9-CMDiagnosis365.21Intermittent angle-closure glaucomaICD-9-CMDiagnosis365.22Acute angle-closure glaucomaICD-9-CMDiagnosis365.23Chronic angle-closure glaucomaICD-9-CMDiagnosis365.24Residual stage of angle-closure glaucomaICD-9-CMDiagnosis365.3Corticosteroid-induced glaucomaICD-9-CMDiagnosis365.31Corticosteroid-induced glaucoma, glaucomatous stageICD-9-CMDiagnosis365.32Corticosteroid-induced glaucoma, residual stageICD-9-CMDiagnosis365.4Glaucoma associated with congenital anomalies, dystrophies, and systemic syndromesICD-9-CMDiagnosis365.41Glaucoma associated with chamber angle anomaliesICD-9-CMDiagnosis365.42Glaucoma associated with other anterior segment anomaliesICD-9-CMDiagnosis365.43Glaucoma associated with systemic syndromesICD-9-CMDiagnosis365.44Glaucoma associated with disorders of the lensICD-9-CMDiagnosis				
365.14Open-angle glaucoma of childhoodICD-9-CMDiagnosis365.15Residual stage of open angle glaucomaICD-9-CMDiagnosis365.2Primary angle-closure glaucomaICD-9-CMDiagnosis365.20Unspecified primary angle-closure glaucomaICD-9-CMDiagnosis365.21Intermittent angle-closure glaucomaICD-9-CMDiagnosis365.22Acute angle-closure glaucomaICD-9-CMDiagnosis365.23Chronic angle-closure glaucomaICD-9-CMDiagnosis365.24Residual stage of angle-closure glaucomaICD-9-CMDiagnosis365.3Corticosteroid-induced glaucomaICD-9-CMDiagnosis365.31Corticosteroid-induced glaucoma, glaucomatous stageICD-9-CMDiagnosis365.32Corticosteroid-induced glaucoma, residual stageICD-9-CMDiagnosis365.4Glaucoma associated with congenital anomalies, dystrophies, and systemic syndromesICD-9-CMDiagnosis365.41Glaucoma associated with chamber angle anomaliesICD-9-CMDiagnosis365.42Glaucoma associated with other anterior segment anomaliesICD-9-CMDiagnosis365.43Glaucoma associated with other anterior segment anomaliesICD-9-CMDiagnosis365.44Glaucoma associated with disorders of the lensICD-9-CMDiagnosis				
365.15Residual stage of open angle glaucomaICD-9-CMDiagnosis365.2Primary angle-closure glaucomaICD-9-CMDiagnosis365.20Unspecified primary angle-closure glaucomaICD-9-CMDiagnosis365.21Intermittent angle-closure glaucomaICD-9-CMDiagnosis365.22Acute angle-closure glaucomaICD-9-CMDiagnosis365.23Chronic angle-closure glaucomaICD-9-CMDiagnosis365.24Residual stage of angle-closure glaucomaICD-9-CMDiagnosis365.3Corticosteroid-induced glaucomaICD-9-CMDiagnosis365.31Corticosteroid-induced glaucoma, glaucomatous stageICD-9-CMDiagnosis365.32Corticosteroid-induced glaucoma, residual stageICD-9-CMDiagnosis365.4Glaucoma associated with congenital anomalies, dystrophies, and systemic syndromesICD-9-CMDiagnosis365.41Glaucoma associated with chamber angle anomaliesICD-9-CMDiagnosis365.42Glaucoma associated with other anterior segment anomaliesICD-9-CMDiagnosis365.43Glaucoma associated with systemic syndromesICD-9-CMDiagnosis365.44Glaucoma associated with disorders of the lensICD-9-CMDiagnosis				
365.2Primary angle-closure glaucomaICD-9-CMDiagnosis365.20Unspecified primary angle-closure glaucomaICD-9-CMDiagnosis365.21Intermittent angle-closure glaucomaICD-9-CMDiagnosis365.22Acute angle-closure glaucomaICD-9-CMDiagnosis365.23Chronic angle-closure glaucomaICD-9-CMDiagnosis365.24Residual stage of angle-closure glaucomaICD-9-CMDiagnosis365.3Corticosteroid-induced glaucomaICD-9-CMDiagnosis365.31Corticosteroid-induced glaucoma, glaucomatous stageICD-9-CMDiagnosis365.32Corticosteroid-induced glaucoma, residual stageICD-9-CMDiagnosis365.4Glaucoma associated with congenital anomalies, dystrophies, and systemic syndromesICD-9-CMDiagnosis365.41Glaucoma associated with chamber angle anomaliesICD-9-CMDiagnosis365.42Glaucoma associated with other anterior segment anomaliesICD-9-CMDiagnosis365.44Glaucoma associated with systemic syndromesICD-9-CMDiagnosis365.5Glaucoma associated with disorders of the lensICD-9-CMDiagnosis				=
365.20Unspecified primary angle-closure glaucomaICD-9-CMDiagnosis365.21Intermittent angle-closure glaucomaICD-9-CMDiagnosis365.22Acute angle-closure glaucomaICD-9-CMDiagnosis365.23Chronic angle-closure glaucomaICD-9-CMDiagnosis365.24Residual stage of angle-closure glaucomaICD-9-CMDiagnosis365.3Corticosteroid-induced glaucomaICD-9-CMDiagnosis365.31Corticosteroid-induced glaucoma, glaucomatous stageICD-9-CMDiagnosis365.32Corticosteroid-induced glaucoma, residual stageICD-9-CMDiagnosis365.4Glaucoma associated with congenital anomalies, dystrophies, and systemic syndromesICD-9-CMDiagnosis365.41Glaucoma associated with chamber angle anomaliesICD-9-CMDiagnosis365.42Glaucoma associated with anomalies of irisICD-9-CMDiagnosis365.43Glaucoma associated with other anterior segment anomaliesICD-9-CMDiagnosis365.44Glaucoma associated with disorders of the lensICD-9-CMDiagnosis				
365.21Intermittent angle-closure glaucomaICD-9-CMDiagnosis365.22Acute angle-closure glaucomaICD-9-CMDiagnosis365.23Chronic angle-closure glaucomaICD-9-CMDiagnosis365.24Residual stage of angle-closure glaucomaICD-9-CMDiagnosis365.3Corticosteroid-induced glaucomaICD-9-CMDiagnosis365.31Corticosteroid-induced glaucoma, glaucomatous stageICD-9-CMDiagnosis365.32Corticosteroid-induced glaucoma, residual stageICD-9-CMDiagnosis365.4Glaucoma associated with congenital anomalies, dystrophies, and systemic syndromesICD-9-CMDiagnosis365.41Glaucoma associated with chamber angle anomaliesICD-9-CMDiagnosis365.42Glaucoma associated with anomalies of irisICD-9-CMDiagnosis365.43Glaucoma associated with other anterior segment anomaliesICD-9-CMDiagnosis365.44Glaucoma associated with disorders of the lensICD-9-CMDiagnosis	365.20		ICD-9-CM	
365.22Acute angle-closure glaucomaICD-9-CMDiagnosis365.23Chronic angle-closure glaucomaICD-9-CMDiagnosis365.24Residual stage of angle-closure glaucomaICD-9-CMDiagnosis365.3Corticosteroid-induced glaucomaICD-9-CMDiagnosis365.31Corticosteroid-induced glaucoma, glaucomatous stageICD-9-CMDiagnosis365.32Corticosteroid-induced glaucoma, residual stageICD-9-CMDiagnosis365.4Glaucoma associated with congenital anomalies, dystrophies, and systemic syndromesICD-9-CMDiagnosis365.41Glaucoma associated with chamber angle anomaliesICD-9-CMDiagnosis365.42Glaucoma associated with anomalies of irisICD-9-CMDiagnosis365.43Glaucoma associated with other anterior segment anomaliesICD-9-CMDiagnosis365.44Glaucoma associated with disorders of the lensICD-9-CMDiagnosis	365.21		ICD-9-CM	
365.24Residual stage of angle-closure glaucomaICD-9-CMDiagnosis365.3Corticosteroid-induced glaucomaICD-9-CMDiagnosis365.31Corticosteroid-induced glaucoma, glaucomatous stageICD-9-CMDiagnosis365.32Corticosteroid-induced glaucoma, residual stageICD-9-CMDiagnosis365.4Glaucoma associated with congenital anomalies, dystrophies, and systemic syndromesICD-9-CMDiagnosis365.41Glaucoma associated with chamber angle anomaliesICD-9-CMDiagnosis365.42Glaucoma associated with anomalies of irisICD-9-CMDiagnosis365.43Glaucoma associated with other anterior segment anomaliesICD-9-CMDiagnosis365.44Glaucoma associated with systemic syndromesICD-9-CMDiagnosis365.5Glaucoma associated with disorders of the lensICD-9-CMDiagnosis	365.22	Acute angle-closure glaucoma	ICD-9-CM	
Corticosteroid-induced glaucoma ICD-9-CM Diagnosis Corticosteroid-induced glaucoma, glaucomatous stage ICD-9-CM Diagnosis Corticosteroid-induced glaucoma, residual stage ICD-9-CM Diagnosis Corticosteroid-induced glaucoma, residual stage ICD-9-CM Diagnosis Glaucoma associated with congenital anomalies, dystrophies, and systemic syndromes Glaucoma associated with chamber angle anomalies ICD-9-CM Diagnosis Glaucoma associated with anomalies of iris ICD-9-CM Diagnosis Glaucoma associated with other anterior segment anomalies ICD-9-CM Diagnosis Glaucoma associated with systemic syndromes ICD-9-CM Diagnosis Glaucoma associated with disorders of the lens ICD-9-CM Diagnosis	365.23	Chronic angle-closure glaucoma	ICD-9-CM	Diagnosis
Corticosteroid-induced glaucoma, glaucomatous stage ICD-9-CM Diagnosis Corticosteroid-induced glaucoma, residual stage ICD-9-CM Diagnosis Glaucoma associated with congenital anomalies, dystrophies, and systemic syndromes Glaucoma associated with chamber angle anomalies Glaucoma associated with anomalies of iris Glaucoma associated with other anterior segment anomalies Glaucoma associated with systemic syndromes Glaucoma associated with systemic syndromes Glaucoma associated with disorders of the lens ICD-9-CM Diagnosis ICD-9-CM Diagnosis ICD-9-CM Diagnosis ICD-9-CM Diagnosis	365.24	Residual stage of angle-closure glaucoma	ICD-9-CM	Diagnosis
Corticosteroid-induced glaucoma, residual stage ICD-9-CM Diagnosis Glaucoma associated with congenital anomalies, dystrophies, and systemic syndromes Glaucoma associated with chamber angle anomalies Glaucoma associated with anomalies of iris Glaucoma associated with anomalies of iris Glaucoma associated with other anterior segment anomalies Glaucoma associated with systemic syndromes Glaucoma associated with disorders of the lens ICD-9-CM Diagnosis ICD-9-CM Diagnosis ICD-9-CM Diagnosis ICD-9-CM Diagnosis	365.3	Corticosteroid-induced glaucoma	ICD-9-CM	Diagnosis
Glaucoma associated with congenital anomalies, dystrophies, and systemic syndromes Glaucoma associated with chamber angle anomalies Glaucoma associated with anomalies of iris Glaucoma associated with anomalies of iris Glaucoma associated with other anterior segment anomalies Glaucoma associated with systemic syndromes Glaucoma associated with disorders of the lens ICD-9-CM Diagnosis Glaucoma associated with disorders of the lens ICD-9-CM Diagnosis	365.31	Corticosteroid-induced glaucoma, glaucomatous stage	ICD-9-CM	Diagnosis
syndromes 365.41 Glaucoma associated with chamber angle anomalies ICD-9-CM Diagnosis 365.42 Glaucoma associated with anomalies of iris ICD-9-CM Diagnosis 365.43 Glaucoma associated with other anterior segment anomalies ICD-9-CM Diagnosis 365.44 Glaucoma associated with systemic syndromes ICD-9-CM Diagnosis 365.5 Glaucoma associated with disorders of the lens ICD-9-CM Diagnosis	365.32	Corticosteroid-induced glaucoma, residual stage	ICD-9-CM	Diagnosis
Glaucoma associated with chamber angle anomalies Glaucoma associated with anomalies of iris Glaucoma associated with anomalies of iris Glaucoma associated with other anterior segment anomalies Glaucoma associated with systemic syndromes Glaucoma associated with disorders of the lens ICD-9-CM Diagnosis ICD-9-CM Diagnosis	365.4	Glaucoma associated with congenital anomalies, dystrophies, and systemic	ICD-9-CM	Diagnosis
Glaucoma associated with anomalies of iris Glaucoma associated with other anterior segment anomalies Glaucoma associated with other anterior segment anomalies Glaucoma associated with systemic syndromes Glaucoma associated with disorders of the lens ICD-9-CM Diagnosis CD-9-CM Diagnosis		syndromes		
365.43 Glaucoma associated with other anterior segment anomalies ICD-9-CM Diagnosis 365.44 Glaucoma associated with systemic syndromes ICD-9-CM Diagnosis 365.5 Glaucoma associated with disorders of the lens ICD-9-CM Diagnosis	365.41	Glaucoma associated with chamber angle anomalies	ICD-9-CM	Diagnosis
365.44 Glaucoma associated with systemic syndromes ICD-9-CM Diagnosis 365.5 Glaucoma associated with disorders of the lens ICD-9-CM Diagnosis	365.42	Glaucoma associated with anomalies of iris	ICD-9-CM	Diagnosis
365.5 Glaucoma associated with disorders of the lens ICD-9-CM Diagnosis	365.43	Glaucoma associated with other anterior segment anomalies	ICD-9-CM	Diagnosis
-				Diagnosis
365.51 Phacolytic glaucoma ICD-9-CM Diagnosis				Diagnosis
	365.51	Phacolytic glaucoma	ICD-9-CM	Diagnosis

cder_mpl1r_wp176 Page 31 of 116



Code	Description	Code Type	Code Category
365.52	Pseudoexfoliation glaucoma	ICD-9-CM	Diagnosis
365.59	Glaucoma associated with other lens disorders	ICD-9-CM	Diagnosis
365.6	Glaucoma associated with other ocular disorders	ICD-9-CM	Diagnosis
365.60	Glaucoma associated with unspecified ocular disorder	ICD-9-CM	Diagnosis
365.61	Glaucoma associated with pupillary block	ICD-9-CM	Diagnosis
365.62	Glaucoma associated with ocular inflammations	ICD-9-CM	Diagnosis
365.63	Glaucoma associated with vascular disorders of eye	ICD-9-CM	Diagnosis
365.64	Glaucoma associated with tumors or cysts	ICD-9-CM	Diagnosis
365.65	Glaucoma associated with ocular trauma	ICD-9-CM	Diagnosis
365.7	Glaucoma stage	ICD-9-CM	Diagnosis
365.70	Glaucoma stage, unspecified	ICD-9-CM	Diagnosis
365.71	Mild stage glaucoma	ICD-9-CM	Diagnosis
365.72	Moderate stage glaucoma	ICD-9-CM	Diagnosis
365.73	Severe stage glaucoma	ICD-9-CM	Diagnosis
365.74	Indeterminate stage glaucoma	ICD-9-CM	Diagnosis
365.8	Other specified forms of glaucoma	ICD-9-CM	Diagnosis
365.81	Hypersecretion glaucoma	ICD-9-CM	Diagnosis
365.82	Glaucoma with increased episcleral venous pressure	ICD-9-CM	Diagnosis
365.83	Aqueous misdirection	ICD-9-CM	Diagnosis
365.89	Other specified glaucoma	ICD-9-CM	Diagnosis
365.9	Unspecified glaucoma	ICD-9-CM	Diagnosis
H40.001	Preglaucoma, unspecified, right eye	ICD-10-CM	Diagnosis
H40.002	Preglaucoma, unspecified, left eye	ICD-10-CM	Diagnosis
H40.003	Preglaucoma, unspecified, bilateral	ICD-10-CM	Diagnosis
H40.009	Preglaucoma, unspecified, unspecified eye	ICD-10-CM	Diagnosis
H40.011	Open angle with borderline findings, low risk, right eye	ICD-10-CM	Diagnosis
H40.012	Open angle with borderline findings, low risk, left eye	ICD-10-CM	Diagnosis
H40.013	Open angle with borderline findings, low risk, bilateral	ICD-10-CM	Diagnosis
H40.019	Open angle with borderline findings, low risk, unspecified eye	ICD-10-CM	Diagnosis
H40.021	Open angle with borderline findings, high risk, right eye	ICD-10-CM	Diagnosis
H40.022	Open angle with borderline findings, high risk, left eye	ICD-10-CM	Diagnosis
H40.023	Open angle with borderline findings, high risk, bilateral	ICD-10-CM	Diagnosis
H40.029	Open angle with borderline findings, high risk, unspecified eye	ICD-10-CM	Diagnosis
H40.031	Anatomical narrow angle, right eye	ICD-10-CM	Diagnosis
H40.032	Anatomical narrow angle, left eye	ICD-10-CM	Diagnosis
H40.033	Anatomical narrow angle, bilateral	ICD-10-CM	Diagnosis
H40.039	Anatomical narrow angle, unspecified eye	ICD-10-CM	Diagnosis
H40.041	Steroid responder, right eye	ICD-10-CM	Diagnosis
H40.042	Steroid responder, light eye	ICD-10-CM	Diagnosis
H40.043	Steroid responder, left eye Steroid responder, bilateral	ICD-10-CM	Diagnosis
H40.049	Steroid responder, unspecified eye	ICD-10-CM	Diagnosis
H40.051	Ocular hypertension, right eye	ICD-10-CM	Diagnosis
H40.051	Ocular hypertension, right eye Ocular hypertension, left eye	ICD-10-CM	Diagnosis
H40.052	Ocular hypertension, left eye Ocular hypertension, bilateral	ICD-10-CM	=
H40.059	Ocular hypertension, bilateral Ocular hypertension, unspecified eye	ICD-10-CM	Diagnosis
			Diagnosis
H40.061	Primary angle closure without glaucoma damage, right eye	ICD-10-CM	Diagnosis

cder_mpl1r_wp176 Page 32 of 116



Code	Description	Code Type	Code Category
H40.062	Primary angle closure without glaucoma damage, left eye	ICD-10-CM	Diagnosis
H40.063	Primary angle closure without glaucoma damage, bilateral	ICD-10-CM	Diagnosis
H40.069	Primary angle closure without glaucoma damage, unspecified eye	ICD-10-CM	Diagnosis
H40.10X0	Unspecified open-angle glaucoma, stage unspecified	ICD-10-CM	Diagnosis
H40.10X1	Unspecified open-angle glaucoma, mild stage	ICD-10-CM	Diagnosis
H40.10X2	Unspecified open-angle glaucoma, moderate stage	ICD-10-CM	Diagnosis
H40.10X3	Unspecified open-angle glaucoma, severe stage	ICD-10-CM	Diagnosis
H40.10X4	Unspecified open-angle glaucoma, indeterminate stage	ICD-10-CM	Diagnosis
H40.1110	Primary open-angle glaucoma, right eye, stage unspecified	ICD-10-CM	Diagnosis
H40.1111	Primary open-angle glaucoma, right eye, mild stage	ICD-10-CM	Diagnosis
H40.1112	Primary open-angle glaucoma, right eye, moderate stage	ICD-10-CM	Diagnosis
H40.1113	Primary open-angle glaucoma, right eye, severe stage	ICD-10-CM	Diagnosis
H40.1114	Primary open-angle glaucoma, right eye, indeterminate stage	ICD-10-CM	Diagnosis
H40.1120	Primary open-angle glaucoma, left eye, stage unspecified	ICD-10-CM	Diagnosis
H40.1121	Primary open-angle glaucoma, left eye, mild stage	ICD-10-CM	Diagnosis
H40.1122	Primary open-angle glaucoma, left eye, moderate stage	ICD-10-CM	Diagnosis
H40.1123	Primary open-angle glaucoma, left eye, severe stage	ICD-10-CM	Diagnosis
H40.1124	Primary open-angle glaucoma, left eye, indeterminate stage	ICD-10-CM	Diagnosis
H40.1130	Primary open-angle glaucoma, bilateral, stage unspecified	ICD-10-CM	Diagnosis
H40.1131	Primary open-angle glaucoma, bilateral, mild stage	ICD-10-CM	Diagnosis
H40.1132	Primary open-angle glaucoma, bilateral, moderate stage	ICD-10-CM	Diagnosis
H40.1133	Primary open-angle glaucoma, bilateral, severe stage	ICD-10-CM	Diagnosis
H40.1134	Primary open-angle glaucoma, bilateral, indeterminate stage	ICD-10-CM	Diagnosis
H40.1190	Primary open-angle glaucoma, unspecified eye, stage unspecified	ICD-10-CM	Diagnosis
H40.1191	Primary open-angle glaucoma, unspecified eye, mild stage	ICD-10-CM	Diagnosis
H40.1192	Primary open-angle glaucoma, unspecified eye, moderate stage	ICD-10-CM	Diagnosis
H40.1193	Primary open-angle glaucoma, unspecified eye, severe stage	ICD-10-CM	Diagnosis
H40.1194	Primary open-angle glaucoma, unspecified eye, indeterminate stage	ICD-10-CM	Diagnosis
H40.1210	Low-tension glaucoma, right eye, stage unspecified	ICD-10-CM	Diagnosis
H40.1211	Low-tension glaucoma, right eye, mild stage	ICD-10-CM	Diagnosis
H40.1212	Low-tension glaucoma, right eye, moderate stage	ICD-10-CM	Diagnosis
H40.1213	Low-tension glaucoma, right eye, severe stage	ICD-10-CM	Diagnosis
H40.1214	Low-tension glaucoma, right eye, indeterminate stage	ICD-10-CM	Diagnosis
H40.1220	Low-tension glaucoma, left eye, stage unspecified	ICD-10-CM	Diagnosis
H40.1221	Low-tension glaucoma, left eye, mild stage	ICD-10-CM	Diagnosis
H40.1222	Low-tension glaucoma, left eye, moderate stage	ICD-10-CM	Diagnosis
H40.1223	Low-tension glaucoma, left eye, severe stage	ICD-10-CM	Diagnosis
H40.1224	Low-tension glaucoma, left eye, indeterminate stage	ICD-10-CM	Diagnosis
H40.1230	Low-tension glaucoma, bilateral, stage unspecified	ICD-10-CM	Diagnosis
H40.1231	Low-tension glaucoma, bilateral, mild stage	ICD-10-CM	Diagnosis
H40.1232	Low-tension glaucoma, bilateral, moderate stage	ICD-10-CM	Diagnosis
H40.1233	Low-tension glaucoma, bilateral, severe stage	ICD-10-CM	Diagnosis
H40.1234	Low-tension glaucoma, bilateral, indeterminate stage	ICD-10-CM	Diagnosis
H40.1290	Low-tension glaucoma, unspecified eye, stage unspecified	ICD-10-CM	Diagnosis
H40.1291	Low-tension glaucoma, unspecified eye, mild stage	ICD-10-CM	Diagnosis
H40.1292	Low-tension glaucoma, unspecified eye, moderate stage	ICD-10-CM	Diagnosis

cder_mpl1r_wp176 Page 33 of 116



Code	Description	Code Type	Code Category
H40.1293	Low-tension glaucoma, unspecified eye, severe stage	ICD-10-CM	Diagnosis
H40.1294	Low-tension glaucoma, unspecified eye, indeterminate stage	ICD-10-CM	Diagnosis
H40.1310	Pigmentary glaucoma, right eye, stage unspecified	ICD-10-CM	Diagnosis
H40.1311	Pigmentary glaucoma, right eye, mild stage	ICD-10-CM	Diagnosis
H40.1312	Pigmentary glaucoma, right eye, moderate stage	ICD-10-CM	Diagnosis
H40.1313	Pigmentary glaucoma, right eye, severe stage	ICD-10-CM	Diagnosis
H40.1314	Pigmentary glaucoma, right eye, indeterminate stage	ICD-10-CM	Diagnosis
H40.1320	Pigmentary glaucoma, left eye, stage unspecified	ICD-10-CM	Diagnosis
H40.1321	Pigmentary glaucoma, left eye, mild stage	ICD-10-CM	Diagnosis
H40.1322	Pigmentary glaucoma, left eye, moderate stage	ICD-10-CM	Diagnosis
H40.1323	Pigmentary glaucoma, left eye, severe stage	ICD-10-CM	Diagnosis
H40.1324	Pigmentary glaucoma, left eye, indeterminate stage	ICD-10-CM	Diagnosis
H40.1330	Pigmentary glaucoma, bilateral, stage unspecified	ICD-10-CM	Diagnosis
H40.1331	Pigmentary glaucoma, bilateral, mild stage	ICD-10-CM	Diagnosis
H40.1332	Pigmentary glaucoma, bilateral, moderate stage	ICD-10-CM	Diagnosis
H40.1333	Pigmentary glaucoma, bilateral, severe stage	ICD-10-CM	Diagnosis
H40.1334	Pigmentary glaucoma, bilateral, indeterminate stage	ICD-10-CM	Diagnosis
H40.1390	Pigmentary glaucoma, unspecified eye, stage unspecified	ICD-10-CM	Diagnosis
H40.1391	Pigmentary glaucoma, unspecified eye, mild stage	ICD-10-CM	Diagnosis
H40.1392	Pigmentary glaucoma, unspecified eye, moderate stage	ICD-10-CM	Diagnosis
H40.1393	Pigmentary glaucoma, unspecified eye, severe stage	ICD-10-CM	Diagnosis
H40.1394	Pigmentary glaucoma, unspecified eye, indeterminate stage	ICD-10-CM	Diagnosis
H40.1410	Capsular glaucoma with pseudoexfoliation of lens, right eye, stage unspecified	ICD-10-CM	Diagnosis
H40.1411	Capsular glaucoma with pseudoexfoliation of lens, right eye, mild stage	ICD-10-CM	Diagnosis
H40.1412	Capsular glaucoma with pseudoexfoliation of lens, right eye, moderate stage	ICD-10-CM	Diagnosis
H40.1413	Capsular glaucoma with pseudoexfoliation of lens, right eye, severe stage	ICD-10-CM	Diagnosis
H40.1414	Capsular glaucoma with pseudoexfoliation of lens, right eye, indeterminate	ICD-10-CM	Diagnosis
	stage		
H40.1420	Capsular glaucoma with pseudoexfoliation of lens, left eye, stage unspecified	ICD-10-CM	Diagnosis
H40.1421	Capsular glaucoma with pseudoexfoliation of lens, left eye, mild stage	ICD-10-CM	Diagnosis
H40.1422	Capsular glaucoma with pseudoexfoliation of lens, left eye, moderate stage	ICD-10-CM	Diagnosis
H40.1423	Capsular glaucoma with pseudoexfoliation of lens, left eye, severe stage	ICD-10-CM	Diagnosis
H40.1424	Capsular glaucoma with pseudoexfoliation of lens, left eye, indeterminate	ICD-10-CM	Diagnosis
	stage		
H40.1430	Capsular glaucoma with pseudoexfoliation of lens, bilateral, stage unspecified	ICD-10-CM	Diagnosis
H40.1431	Capsular glaucoma with pseudoexfoliation of lens, bilateral, mild stage	ICD-10-CM	Diagnosis
H40.1432	Capsular glaucoma with pseudoexfoliation of lens, bilateral, moderate stage	ICD-10-CM	Diagnosis
H40.1433	Capsular glaucoma with pseudoexfoliation of lens, bilateral, severe stage	ICD-10-CM	Diagnosis
H40.1434	Capsular glaucoma with pseudoexfoliation of lens, bilateral, indeterminate	ICD-10-CM	Diagnosis
	stage		
H40.1490	Capsular glaucoma with pseudoexfoliation of lens, unspecified eye, stage	ICD-10-CM	Diagnosis
	unspecified		
H40.1491	Capsular glaucoma with pseudoexfoliation of lens, unspecified eye, mild stage	ICD-10-CM	Diagnosis
H40.1492	Capsular glaucoma with pseudoexfoliation of lens, unspecified eye, moderate	ICD-10-CM	Diagnosis
	stage		

cder_mpl1r_wp176 Page 34 of 116



Code	Description	Code Type	Code Category
H40.1493	Capsular glaucoma with pseudoexfoliation of lens, unspecified eye, severe	ICD-10-CM	Diagnosis
	stage		
H40.1494	Capsular glaucoma with pseudoexfoliation of lens, unspecified eye,	ICD-10-CM	Diagnosis
	indeterminate stage		
H40.151	Residual stage of open-angle glaucoma, right eye	ICD-10-CM	Diagnosis
H40.152	Residual stage of open-angle glaucoma, left eye	ICD-10-CM	Diagnosis
H40.153	Residual stage of open-angle glaucoma, bilateral	ICD-10-CM	Diagnosis
H40.159	Residual stage of open-angle glaucoma, unspecified eye	ICD-10-CM	Diagnosis
H40.20X0	Unspecified primary angle-closure glaucoma, stage unspecified	ICD-10-CM	Diagnosis
H40.20X1	Unspecified primary angle-closure glaucoma, mild stage	ICD-10-CM	Diagnosis
H40.20X2	Unspecified primary angle-closure glaucoma, moderate stage	ICD-10-CM	Diagnosis
H40.20X3	Unspecified primary angle-closure glaucoma, severe stage	ICD-10-CM	Diagnosis
H40.20X4	Unspecified primary angle-closure glaucoma, indeterminate stage	ICD-10-CM	Diagnosis
H40.211	Acute angle-closure glaucoma, right eye	ICD-10-CM	Diagnosis
H40.212	Acute angle-closure glaucoma, left eye	ICD-10-CM	Diagnosis
H40.213	Acute angle-closure glaucoma, bilateral	ICD-10-CM	Diagnosis
H40.219	Acute angle-closure glaucoma, unspecified eye	ICD-10-CM	Diagnosis
H40.2210	Chronic angle-closure glaucoma, right eye, stage unspecified	ICD-10-CM	Diagnosis
H40.2211	Chronic angle-closure glaucoma, right eye, mild stage	ICD-10-CM	Diagnosis
H40.2212	Chronic angle-closure glaucoma, right eye, moderate stage	ICD-10-CM	Diagnosis
H40.2213	Chronic angle-closure glaucoma, right eye, severe stage	ICD-10-CM	Diagnosis
H40.2214	Chronic angle-closure glaucoma, right eye, indeterminate stage	ICD-10-CM	Diagnosis
H40.2220	Chronic angle-closure glaucoma, left eye, stage unspecified	ICD-10-CM	Diagnosis
H40.2221	Chronic angle-closure glaucoma, left eye, mild stage	ICD-10-CM	Diagnosis
H40.2222	Chronic angle-closure glaucoma, left eye, moderate stage	ICD-10-CM	Diagnosis
H40.2223	Chronic angle-closure glaucoma, left eye, severe stage	ICD-10-CM	Diagnosis
H40.2224	Chronic angle-closure glaucoma, left eye, indeterminate stage	ICD-10-CM	Diagnosis
H40.2230	Chronic angle-closure glaucoma, bilateral, stage unspecified	ICD-10-CM	Diagnosis
H40.2231 H40.2232	Chronic angle-closure glaucoma, bilateral, mild stage	ICD-10-CM	Diagnosis
H40.2232	Chronic angle-closure glaucoma, bilateral, moderate stage	ICD-10-CM ICD-10-CM	Diagnosis
	Chronic angle-closure glaucoma, bilateral, severe stage	ICD-10-CIVI	Diagnosis
H40.2234 H40.2290	Chronic angle-closure glaucoma, bilateral, indeterminate stage Chronic angle-closure glaucoma, unspecified eye, stage unspecified	ICD-10-CIVI	Diagnosis Diagnosis
H40.2290	Chronic angle-closure glaucoma, unspecified eye, mild stage	ICD-10-CIVI	Diagnosis
H40.2291	Chronic angle-closure glaucoma, unspecified eye, moderate stage	ICD-10-CIVI	Diagnosis
H40.2293	Chronic angle-closure glaucoma, unspecified eye, severe stage	ICD-10-CIVI	Diagnosis
H40.2294	Chronic angle-closure glaucoma, unspecified eye, indeterminate stage	ICD-10-CIVI	Diagnosis
H40.231	Intermittent angle-closure glaucoma, right eye	ICD-10-CIVI	Diagnosis
H40.232	Intermittent angle-closure glaucoma, left eye	ICD-10-CM	Diagnosis
H40.233	Intermittent angle-closure glaucoma, leit eye	ICD-10-CIVI	Diagnosis
H40.239	Intermittent angle-closure glaucoma, unspecified eye	ICD-10-CM	Diagnosis
H40.241	Residual stage of angle-closure glaucoma, right eye	ICD-10-CM	Diagnosis
H40.242	Residual stage of angle-closure glaucoma, left eye	ICD-10-CIVI	Diagnosis
H40.243	Residual stage of angle-closure glaucoma, bilateral	ICD-10-CIVI	Diagnosis
H40.249	Residual stage of angle-closure glaucoma, unspecified eye	ICD-10-CM	Diagnosis
H40.30X0	Glaucoma secondary to eye trauma, unspecified eye, stage unspecified	ICD-10-CM	Diagnosis
	The state of the s	.02 10 0.71	

cder_mpl1r_wp176 Page 35 of 116



Code	Description	Code Type	Code Category
H40.30X1	Glaucoma secondary to eye trauma, unspecified eye, mild stage	ICD-10-CM	Diagnosis
H40.30X2	Glaucoma secondary to eye trauma, unspecified eye, moderate stage	ICD-10-CM	Diagnosis
H40.30X3	Glaucoma secondary to eye trauma, unspecified eye, severe stage	ICD-10-CM	Diagnosis
H40.30X4	Glaucoma secondary to eye trauma, unspecified eye, indeterminate stage	ICD-10-CM	Diagnosis
H40.31X0	Glaucoma secondary to eye trauma, right eye, stage unspecified	ICD-10-CM	Diagnosis
H40.31X1	Glaucoma secondary to eye trauma, right eye, mild stage	ICD-10-CM	Diagnosis
H40.31X2	Glaucoma secondary to eye trauma, right eye, moderate stage	ICD-10-CM	Diagnosis
H40.31X3	Glaucoma secondary to eye trauma, right eye, severe stage	ICD-10-CM	Diagnosis
H40.31X4	Glaucoma secondary to eye trauma, right eye, indeterminate stage	ICD-10-CM	Diagnosis
H40.32X0	Glaucoma secondary to eye trauma, left eye, stage unspecified	ICD-10-CM	Diagnosis
H40.32X1	Glaucoma secondary to eye trauma, left eye, mild stage	ICD-10-CM	Diagnosis
H40.32X2	Glaucoma secondary to eye trauma, left eye, moderate stage	ICD-10-CM	Diagnosis
H40.32X3	Glaucoma secondary to eye trauma, left eye, severe stage	ICD-10-CM	Diagnosis
H40.32X4	Glaucoma secondary to eye trauma, left eye, indeterminate stage	ICD-10-CM	Diagnosis
H40.33X0	Glaucoma secondary to eye trauma, bilateral, stage unspecified	ICD-10-CM	Diagnosis
H40.33X1	Glaucoma secondary to eye trauma, bilateral, mild stage	ICD-10-CM	Diagnosis
H40.33X2	Glaucoma secondary to eye trauma, bilateral, moderate stage	ICD-10-CM	Diagnosis
H40.33X3	Glaucoma secondary to eye trauma, bilateral, severe stage	ICD-10-CM	Diagnosis
H40.33X4	Glaucoma secondary to eye trauma, bilateral, indeterminate stage	ICD-10-CM	Diagnosis
H40.40X0	Glaucoma secondary to eye inflammation, unspecified eye, stage unspecified	ICD-10-CM	Diagnosis
H40.40X1	Glaucoma secondary to eye inflammation, unspecified eye, mild stage	ICD-10-CM	Diagnosis
H40.40X2	Glaucoma secondary to eye inflammation, unspecified eye, moderate stage	ICD-10-CM	Diagnosis
H40.40X3	Glaucoma secondary to eye inflammation, unspecified eye, severe stage	ICD-10-CM	Diagnosis
H40.40X4	Glaucoma secondary to eye inflammation, unspecified eye, indeterminate	ICD-10-CM	Diagnosis
H40.41X0	stage Glaucoma secondary to eye inflammation, right eye, stage unspecified	ICD-10-CM	Diagnosis
H40.41X1	Glaucoma secondary to eye inflammation, right eye, mild stage	ICD-10-CM	Diagnosis
H40.41X2	Glaucoma secondary to eye inflammation, right eye, moderate stage	ICD-10-CM	Diagnosis
H40.41X3	Glaucoma secondary to eye inflammation, right eye, severe stage	ICD-10-CM	Diagnosis
H40.41X4	Glaucoma secondary to eye inflammation, right eye, indeterminate stage	ICD-10-CM	Diagnosis
H40.42X0	Glaucoma secondary to eye inflammation, left eye, stage unspecified	ICD-10-CM	Diagnosis
H40.42X1	Glaucoma secondary to eye inflammation, left eye, mild stage	ICD-10-CM	Diagnosis
H40.42X2	Glaucoma secondary to eye inflammation, left eye, moderate stage	ICD-10-CM	Diagnosis
H40.42X3	Glaucoma secondary to eye inflammation, left eye, severe stage	ICD-10-CM	Diagnosis
H40.42X4	Glaucoma secondary to eye inflammation, left eye, indeterminate stage	ICD-10-CM	Diagnosis
H40.43X0	Glaucoma secondary to eye inflammation, bilateral, stage unspecified	ICD-10-CM	Diagnosis
H40.43X1	Glaucoma secondary to eye inflammation, bilateral, mild stage	ICD-10-CM	Diagnosis
H40.43X2	Glaucoma secondary to eye inflammation, bilateral, moderate stage	ICD-10-CM	Diagnosis
H40.43X3	Glaucoma secondary to eye inflammation, bilateral, severe stage	ICD-10-CM	Diagnosis
H40.43X4	Glaucoma secondary to eye inflammation, bilateral, indeterminate stage	ICD-10-CM	Diagnosis
H40.50X0	Glaucoma secondary to other eye disorders, unspecified eye, stage unspecified		Diagnosis
H40.50X1	Glaucoma secondary to other eye disorders, unspecified eye, mild stage	ICD-10-CM	Diagnosis
H40.50X2	Glaucoma secondary to other eye disorders, unspecified eye, moderate stage	ICD-10-CM	Diagnosis
H40.50X3	Glaucoma secondary to other eye disorders, unspecified eye, severe stage	ICD-10-CM	Diagnosis
H40.50X4	Glaucoma secondary to other eye disorders, unspecified eye, indeterminate	ICD-10-CM	Diagnosis
	stage		

cder_mpl1r_wp176 Page 36 of 116



Code	Description	Code Type	Code Category
H40.51X0	Glaucoma secondary to other eye disorders, right eye, stage unspecified	ICD-10-CM	Diagnosis
H40.51X1	Glaucoma secondary to other eye disorders, right eye, mild stage	ICD-10-CM	Diagnosis
H40.51X2	Glaucoma secondary to other eye disorders, right eye, moderate stage	ICD-10-CM	Diagnosis
H40.51X3	Glaucoma secondary to other eye disorders, right eye, severe stage	ICD-10-CM	Diagnosis
H40.51X4	Glaucoma secondary to other eye disorders, right eye, indeterminate stage	ICD-10-CM	Diagnosis
H40.52X0	Glaucoma secondary to other eye disorders, left eye, stage unspecified	ICD-10-CM	Diagnosis
H40.52X1	Glaucoma secondary to other eye disorders, left eye, mild stage	ICD-10-CM	Diagnosis
H40.52X2	Glaucoma secondary to other eye disorders, left eye, moderate stage	ICD-10-CM	Diagnosis
H40.52X3	Glaucoma secondary to other eye disorders, left eye, severe stage	ICD-10-CM	Diagnosis
H40.52X4	Glaucoma secondary to other eye disorders, left eye, indeterminate stage	ICD-10-CM	Diagnosis
H40.53X0	Glaucoma secondary to other eye disorders, bilateral, stage unspecified	ICD-10-CM	Diagnosis
H40.53X1	Glaucoma secondary to other eye disorders, bilateral, mild stage	ICD-10-CM	Diagnosis
H40.53X2	Glaucoma secondary to other eye disorders, bilateral, moderate stage	ICD-10-CM	Diagnosis
H40.53X3	Glaucoma secondary to other eye disorders, bilateral, severe stage	ICD-10-CM	Diagnosis
H40.53X4	Glaucoma secondary to other eye disorders, bilateral, indeterminate stage	ICD-10-CM	Diagnosis
H40.60X0	Glaucoma secondary to drugs, unspecified eye, stage unspecified	ICD-10-CM	Diagnosis
H40.60X1	Glaucoma secondary to drugs, unspecified eye, mild stage	ICD-10-CM	Diagnosis
H40.60X2	Glaucoma secondary to drugs, unspecified eye, moderate stage	ICD-10-CM	Diagnosis
H40.60X3	Glaucoma secondary to drugs, unspecified eye, severe stage	ICD-10-CM	Diagnosis
H40.60X4	Glaucoma secondary to drugs, unspecified eye, indeterminate stage	ICD-10-CM	Diagnosis
H40.61X0	Glaucoma secondary to drugs, right eye, stage unspecified	ICD-10-CM	Diagnosis
H40.61X1	Glaucoma secondary to drugs, right eye, mild stage	ICD-10-CM	Diagnosis
H40.61X2	Glaucoma secondary to drugs, right eye, moderate stage	ICD-10-CM	Diagnosis
H40.61X3	Glaucoma secondary to drugs, right eye, severe stage	ICD-10-CM	Diagnosis
H40.61X4	Glaucoma secondary to drugs, right eye, indeterminate stage	ICD-10-CM	Diagnosis
H40.62X0	Glaucoma secondary to drugs, left eye, stage unspecified	ICD-10-CM	Diagnosis
H40.62X1	Glaucoma secondary to drugs, left eye, mild stage	ICD-10-CM	Diagnosis
H40.62X2	Glaucoma secondary to drugs, left eye, moderate stage	ICD-10-CM	Diagnosis
H40.62X3	Glaucoma secondary to drugs, left eye, severe stage	ICD-10-CM	Diagnosis
H40.62X4	Glaucoma secondary to drugs, left eye, indeterminate stage	ICD-10-CM	Diagnosis
H40.63X0	Glaucoma secondary to drugs, bilateral, stage unspecified	ICD-10-CM	Diagnosis
H40.63X1	Glaucoma secondary to drugs, bilateral, mild stage	ICD-10-CM	Diagnosis
H40.63X2	Glaucoma secondary to drugs, bilateral, moderate stage	ICD-10-CM	Diagnosis
H40.63X3	Glaucoma secondary to drugs, bilateral, severe stage	ICD-10-CM	Diagnosis
H40.63X4	Glaucoma secondary to drugs, bilateral, indeterminate stage	ICD-10-CM	Diagnosis
H40.811	Glaucoma with increased episcleral venous pressure, right eye	ICD-10-CM	Diagnosis
H40.812	Glaucoma with increased episcleral venous pressure, left eye	ICD-10-CM	Diagnosis
H40.813	Glaucoma with increased episcleral venous pressure, bilateral	ICD-10-CM	Diagnosis
H40.819	Glaucoma with increased episcleral venous pressure, unspecified eye	ICD-10-CM	Diagnosis
H40.821	Hypersecretion glaucoma, right eye	ICD-10-CM	Diagnosis
H40.822	Hypersecretion glaucoma, left eye	ICD-10-CM	Diagnosis
H40.823	Hypersecretion glaucoma, bilateral	ICD-10-CM	Diagnosis
H40.829	Hypersecretion glaucoma, unspecified eye	ICD-10-CM	Diagnosis
H40.831	Aqueous misdirection, right eye	ICD-10-CM	Diagnosis
H40.832	Aqueous misdirection, left eye	ICD-10-CM	Diagnosis
H40.833	Aqueous misdirection, bilateral	ICD-10-CM	Diagnosis

cder_mpl1r_wp176 Page 37 of 116



Code	Description	Code Type	Code Category
H40.839	Aqueous misdirection, unspecified eye	ICD-10-CM	Diagnosis
H40.89	Other specified glaucoma	ICD-10-CM	Diagnosis
H40.9	Unspecified glaucoma	ICD-10-CM	Diagnosis
H42	Glaucoma in diseases classified elsewhere	ICD-10-CM	Diagnosis
Q15.0	Congenital glaucoma	ICD-10-CM	Diagnosis
	Cataract		
366	Cataract	ICD-9-CM	Diagnosis
366.00	Unspecified nonsenile cataract	ICD-9-CM	Diagnosis
366.01	Anterior subcapsular polar cataract, nonsenile	ICD-9-CM	Diagnosis
366.02	Posterior subcapsular polar cataract, nonsenile	ICD-9-CM	Diagnosis
366.03	Cortical, lamellar, or zonular cataract, nonsenile	ICD-9-CM	Diagnosis
366.04	Nuclear cataract, nonsenile	ICD-9-CM	Diagnosis
366.09	Other and combined forms of nonsenile cataract	ICD-9-CM	Diagnosis
366.1	Senile cataract	ICD-9-CM	Diagnosis
366.10	Unspecified senile cataract	ICD-9-CM	Diagnosis
366.11	Pseudoexfoliation of lens capsule	ICD-9-CM	Diagnosis
366.12	Incipient cataract	ICD-9-CM	Diagnosis
366.13	Anterior subcapsular polar senile cataract	ICD-9-CM	Diagnosis
366.14	Posterior subcapsular polar senile cataract	ICD-9-CM	Diagnosis
366.15	Cortical senile cataract	ICD-9-CM	Diagnosis
366.16	Nuclear sclerosis	ICD-9-CM	Diagnosis
366.17	Total or mature senile cataract	ICD-9-CM	Diagnosis
366.18	Hypermature senile cataract	ICD-9-CM	Diagnosis
366.19	Other and combined forms of senile cataract	ICD-9-CM	Diagnosis
366.2	Traumatic cataract	ICD-9-CM	Diagnosis
366.20	Unspecified traumatic cataract	ICD-9-CM	Diagnosis
366.21	Localized traumatic opacities of cataract	ICD-9-CM	Diagnosis
366.22	Total traumatic cataract	ICD-9-CM	Diagnosis
366.23	Partially resolved traumatic cataract	ICD-9-CM	Diagnosis
366.3	Cataract secondary to ocular disorders	ICD-9-CM	Diagnosis
366.30	Unspecified cataracta complicata	ICD-9-CM	Diagnosis
366.31	Cataract secondary to glaucomatous flecks (subcapsular)	ICD-9-CM	Diagnosis
366.32	Cataract in inflammatory ocular disorders	ICD-9-CM	Diagnosis
366.33	Cataract with ocular neovascularization	ICD-9-CM	Diagnosis
366.34	Cataract in degenerative ocular disorders	ICD-9-CM	Diagnosis
366.4	Cataract associated with other disorders	ICD-9-CM	Diagnosis
H25.011	Cortical age-related cataract, right eye	ICD-10-CM	Diagnosis
H25.012	Cortical age-related cataract, left eye	ICD-10-CM	Diagnosis
H25.013	Cortical age-related cataract, bilateral	ICD-10-CM	Diagnosis
H25.019	Cortical age-related cataract, unspecified eye	ICD-10-CM	Diagnosis
H25.031	Anterior subcapsular polar age-related cataract, right eye	ICD-10-CM	Diagnosis
H25.032	Anterior subcapsular polar age-related cataract, left eye	ICD-10-CM	Diagnosis
H25.033	Anterior subcapsular polar age-related cataract, bilateral	ICD-10-CM	Diagnosis
H25.039	Anterior subcapsular polar age-related cataract, unspecified eye	ICD-10-CM	Diagnosis
H25.041	Posterior subcapsular polar age-related cataract, right eye	ICD-10-CM	Diagnosis
H25.042	Posterior subcapsular polar age-related cataract, left eye	ICD-10-CM	Diagnosis

cder_mpl1r_wp176 Page 38 of 116



Code	Description	Code Type	Code Category
H25.043	Posterior subcapsular polar age-related cataract, bilateral	ICD-10-CM	Diagnosis
H25.049	Posterior subcapsular polar age-related cataract, unspecified eye	ICD-10-CM	Diagnosis
H25.091	Other age-related incipient cataract, right eye	ICD-10-CM	Diagnosis
H25.092	Other age-related incipient cataract, left eye	ICD-10-CM	Diagnosis
H25.093	Other age-related incipient cataract, bilateral	ICD-10-CM	Diagnosis
H25.099	Other age-related incipient cataract, unspecified eye	ICD-10-CM	Diagnosis
H25.10	Age-related nuclear cataract, unspecified eye	ICD-10-CM	Diagnosis
H25.11	Age-related nuclear cataract, right eye	ICD-10-CM	Diagnosis
H25.12	Age-related nuclear cataract, left eye	ICD-10-CM	Diagnosis
H25.13	Age-related nuclear cataract, bilateral	ICD-10-CM	Diagnosis
H25.20	Age-related cataract, morgagnian type, unspecified eye	ICD-10-CM	Diagnosis
H25.21	Age-related cataract, morgagnian type, right eye	ICD-10-CM	Diagnosis
H25.22	Age-related cataract, morgagnian type, left eye	ICD-10-CM	Diagnosis
H25.23	Age-related cataract, morgagnian type, bilateral	ICD-10-CM	Diagnosis
H25.811	Combined forms of age-related cataract, right eye	ICD-10-CM	Diagnosis
H25.812	Combined forms of age-related cataract, left eye	ICD-10-CM	Diagnosis
H25.813	Combined forms of age-related cataract, bilateral	ICD-10-CM	Diagnosis
H25.819	Combined forms of age-related cataract, unspecified eye	ICD-10-CM	Diagnosis
H25.89	Other age-related cataract	ICD-10-CM	Diagnosis
H25.9	Unspecified age-related cataract	ICD-10-CM	Diagnosis
H26.001	Unspecified infantile and juvenile cataract, right eye	ICD-10-CM	Diagnosis
H26.002	Unspecified infantile and juvenile cataract, left eye	ICD-10-CM	Diagnosis
H26.003	Unspecified infantile and juvenile cataract, bilateral	ICD-10-CM	Diagnosis
H26.009	Unspecified infantile and juvenile cataract, unspecified eye	ICD-10-CM	Diagnosis
H26.011	Infantile and juvenile cortical, lamellar, or zonular cataract, right eye	ICD-10-CM	Diagnosis
H26.012	Infantile and juvenile cortical, lamellar, or zonular cataract, left eye	ICD-10-CM	Diagnosis
H26.013	Infantile and juvenile cortical, lamellar, or zonular cataract, bilateral	ICD-10-CM	Diagnosis
H26.019	Infantile and juvenile cortical, lamellar, or zonular cataract, unspecified eye	ICD-10-CM	Diagnosis
H26.031	Infantile and juvenile nuclear cataract, right eye	ICD-10-CM	Diagnosis
H26.032	Infantile and juvenile nuclear cataract, left eye	ICD-10-CM	Diagnosis
H26.033	Infantile and juvenile nuclear cataract, bilateral	ICD-10-CM	Diagnosis
H26.039	Infantile and juvenile nuclear cataract, unspecified eye	ICD-10-CM	Diagnosis
H26.041	Anterior subcapsular polar infantile and juvenile cataract, right eye	ICD-10-CM	Diagnosis
H26.042	Anterior subcapsular polar infantile and juvenile cataract, left eye	ICD-10-CM	Diagnosis
H26.043	Anterior subcapsular polar infantile and juvenile cataract, bilateral	ICD-10-CM	Diagnosis
H26.049	Anterior subcapsular polar infantile and juvenile cataract, unspecified eye	ICD-10-CM	Diagnosis
H26.051	Posterior subcapsular polar infantile and juvenile cataract, right eye	ICD-10-CM	Diagnosis
H26.052	Posterior subcapsular polar infantile and juvenile cataract, left eye	ICD-10-CM	Diagnosis
H26.053	Posterior subcapsular polar infantile and juvenile cataract, bilateral	ICD-10-CM	Diagnosis
H26.059	Posterior subcapsular polar infantile and juvenile cataract, unspecified eye	ICD-10-CM	Diagnosis
H26.061	Combined forms of infantile and juvenile cataract, right eye	ICD-10-CM	Diagnosis
H26.062	Combined forms of infantile and juvenile cataract, left eye	ICD-10-CM	Diagnosis
H26.063	Combined forms of infantile and juvenile cataract, bilateral	ICD-10-CM	Diagnosis
H26.069	Combined forms of infantile and juvenile cataract, unspecified eye	ICD-10-CM	Diagnosis
H26.09	Other infantile and juvenile cataract	ICD-10-CM	Diagnosis
H26.101	Unspecified traumatic cataract, right eye	ICD-10-CM	Diagnosis

cder_mpl1r_wp176 Page 39 of 116



Appendix E. List of International Classification of Diseases, Ninth Revision, Clinical Modification (ICD-9-CM), International Classification of Diseases, Tenth Revision, Clinical Modification (ICD-10-CM), and Current Procedural Terminology, Fourth Edition (CPT-4) Codes Used to Define Inclusion and Exclusion Criteria in this Request

Code	Description	Code Type	Code Category
H26.102	Unspecified traumatic cataract, left eye	ICD-10-CM	Diagnosis
H26.103	Unspecified traumatic cataract, bilateral	ICD-10-CM	Diagnosis
H26.109	Unspecified traumatic cataract, unspecified eye	ICD-10-CM	Diagnosis
H26.111	Localized traumatic opacities, right eye	ICD-10-CM	Diagnosis
H26.112	Localized traumatic opacities, left eye	ICD-10-CM	Diagnosis
H26.113	Localized traumatic opacities, bilateral	ICD-10-CM	Diagnosis
H26.119	Localized traumatic opacities, unspecified eye	ICD-10-CM	Diagnosis
H26.121	Partially resolved traumatic cataract, right eye	ICD-10-CM	Diagnosis
H26.122	Partially resolved traumatic cataract, left eye	ICD-10-CM	Diagnosis
H26.123	Partially resolved traumatic cataract, bilateral	ICD-10-CM	Diagnosis
H26.129	Partially resolved traumatic cataract, unspecified eye	ICD-10-CM	Diagnosis
H26.131	Total traumatic cataract, right eye	ICD-10-CM	Diagnosis
H26.132	Total traumatic cataract, left eye	ICD-10-CM	Diagnosis
H26.133	Total traumatic cataract, bilateral	ICD-10-CM	Diagnosis
H26.139	Total traumatic cataract, unspecified eye	ICD-10-CM	Diagnosis
H26.20	Unspecified complicated cataract	ICD-10-CM	Diagnosis
H26.211	Cataract with neovascularization, right eye	ICD-10-CM	Diagnosis
H26.212	Cataract with neovascularization, left eye	ICD-10-CM	Diagnosis
H26.213	Cataract with neovascularization, bilateral	ICD-10-CM	Diagnosis
H26.219	Cataract with neovascularization, unspecified eye	ICD-10-CM	Diagnosis
H26.221	Cataract secondary to ocular disorders (degenerative) (inflammatory), right	ICD-10-CM	Diagnosis
	eye		
H26.222	Cataract secondary to ocular disorders (degenerative) (inflammatory), left eye	ICD-10-CM	Diagnosis
H26.223	Cataract secondary to ocular disorders (degenerative) (inflammatory), bilateral	ICD-10-CM	Diagnosis
H26.229	Cataract secondary to ocular disorders (degenerative) (inflammatory),	ICD-10-CM	Diagnosis
	unspecified eye		
H26.231	Glaucomatous flecks (subcapsular), right eye	ICD-10-CM	Diagnosis
H26.232	Glaucomatous flecks (subcapsular), left eye	ICD-10-CM	Diagnosis
H26.233	Glaucomatous flecks (subcapsular), bilateral	ICD-10-CM	Diagnosis
H26.239	Glaucomatous flecks (subcapsular), unspecified eye	ICD-10-CM	Diagnosis
	Diminished Visual Acuity		
368	Visual disturbances	ICD-9-CM	Diagnosis
368.11	Sudden visual loss	ICD-9-CM	Diagnosis
368.12	Transient visual loss	ICD-9-CM	Diagnosis
368.8	Other specified visual disturbances	ICD-9-CM	Diagnosis
368.9	Unspecified visual disturbance	ICD-9-CM	Diagnosis
H53.041	Amblyopia suspect, right eye	ICD-10-CM	Diagnosis
H53.042	Amblyopia suspect, left eye	ICD-10-CM	Diagnosis
H53.043	Amblyopia suspect, bilateral	ICD-10-CM	Diagnosis
H53.049	Amblyopia suspect, unspecified eye	ICD-10-CM	Diagnosis
H53.121	Transient visual loss, right eye	ICD-10-CM	Diagnosis
H53.122	Transient visual loss, left eye	ICD-10-CM	Diagnosis
H53.123	Transient visual loss, bilateral	ICD-10-CM	Diagnosis
H53.129	Transient visual loss, unspecified eye	ICD-10-CM	Diagnosis
H53.131	Sudden visual loss, right eye	ICD-10-CM	Diagnosis
H53.132	Sudden visual loss, left eye	ICD-10-CM	Diagnosis

cder_mpl1r_wp176 Page 40 of 116



Code	Description	Code Type	Code Category
H53.133	Sudden visual loss, bilateral	ICD-10-CM	Diagnosis
H53.139	Sudden visual loss, unspecified eye	ICD-10-CM	Diagnosis
H53.71	Glare sensitivity	ICD-10-CM	Diagnosis
H53.72	Impaired contrast sensitivity	ICD-10-CM	Diagnosis
H53.8	Other visual disturbances	ICD-10-CM	Diagnosis
H53.9	Unspecified visual disturbance	ICD-10-CM	Diagnosis
1133.3	Nasal Septal Perforation	TED TO CIVI	Diagnosis
478.19	Other diseases of nasal cavity and sinuses	ICD-9-CM	Diagnosis
748.1	Other congenital anomaly of nose	ICD-9-CM	Diagnosis
Q30.3	Congenital perforated nasal septum	ICD-10-CM	Diagnosis
J34.89	Other specified disorders of nose and nasal sinuses	ICD-10-CM	Diagnosis
30630	Repair nasal septal perforations	CPT-4	Procedure
	Cataract Surgery		
08DJ3ZZ	Extraction of Right Lens, Percutaneous Approach	ICD-10-CM	Procedure
08DK3ZZ	Extraction of Left Lens, Percutaneous Approach	ICD-10-CM	Procedure
085J3ZZ	Destruction of Right Lens, Percutaneous Approach	ICD-10-CM	Procedure
085K3ZZ	Destruction of Left Lens, Percutaneous Approach	ICD-10-CM	Procedure
08BJ3ZZ	Excision of Right Lens, Percutaneous Approach	ICD-10-CM	Procedure
08BK3ZZ	Excision of Left Lens, Percutaneous Approach	ICD-10-CM	Procedure
66820	Discission of secondary membranous cataract (opacified posterior lens capsule		Procedure
	and/or anterior hyaloid); stab incision technique (Ziegler or Wheeler knife)		
66821	Discission of secondary membranous cataract (opacified posterior lens capsule	CPT-4	Procedure
	and/or anterior hyaloid); laser surgery (eg, YAG laser) (1 or more stages)		
66825	Repositioning of intraocular lens prosthesis, requiring an incision (separate	CPT-4	Procedure
00023	procedure)	C. 1	110000010
66830	Removal of secondary membranous cataract (opacified posterior lens capsule	CPT-4	Procedure
	and/or anterior hyaloid) with corneo-scleral section, with or without		
	iridectomy (iridocapsulotomy, iridocapsulectomy)		
66840	Removal of lens material; aspiration technique, 1 or more stages	CPT-4	Procedure
66850	Removal of lens material; phacofragmentation technique (mechanical or	CPT-4	Procedure
00050	ultrasonic) (eg, phacoemulsification), with aspiration	Ci 1-4	Trocedure
66852	Removal of lens material; pars plana approach, with or without vitrectomy	CPT-4	Procedure
66920	Removal of lens material; intracapsular	CPT-4	Procedure
66930	Removal of lens material; intracapsular, for dislocated lens	CPT-4	Procedure
66940	Removal of lens material; extracapsular (other than 66840, 66850, 66852)	CPT-4	Procedure
66982	Extracapsular cataract removal with insertion of intraocular lens prosthesis (1-		Procedure
00302	stage procedure), manual or mechanical technique (eg, irrigation and	Cira	Troccaure
	aspiration or phacoemulsification), complex, requiring devices or techniques		
	not generally used in routine cataract surgery (eg, iris expansion device, suture		
	support for intraocular lens, or primary posterior capsulorrhexis) or performed		
	on patients in the amblyogenic developmental stage		
66083		CDT 4	Dracadura
66983	Intracapsular cataract extraction with insertion of intraocular lens prosthesis	CPT-4	Procedure
66004	(1 stage procedure)	CDT 4	Droodure
66984	Extracapsular cataract removal with insertion of intraocular lens prosthesis (1	CPT-4	Procedure
	stage procedure), manual or mechanical technique (eg, irrigation and		
	aspiration or phacoemulsification)		

cder_mpl1r_wp176 Page 41 of 116



Appendix F. List of Generic and Brand Names of Medical Products Used to Define Inclusion and Exclusion Criteria in this Request

Generic Name	Brand Name
Glaucom	a Treatment
unoprostone isopropyl	Rescula
travoprost (benzalkonium)	Travoprost (benzalkonium)
travoprost	Travatan Z
timolol maleate/PF	Timoptic Ocudose (PF)
timolol maleate/latanoprost/preservative free	Timolol-Latanoprost (PF)
timolol maleate/dorzolamide HCl/latanoprost/PF	Timolol-Dorzolamid-Latanop (PF)
timolol maleate/brimonidine tartrate/dorzolamide HCI/PF	Timolol-Brimonidi-Dorzolam (PF)
timolol maleate	Timolol Maleate
timolol maleate	Istalol
timolol maleate	Timoptic
timolol maleate	Timoptic-XE
timolol malea/brimonidine tar/dorzolamide HCl/ latanoprost/PF	Timol-Brimon-Dorzo-Latanop (PF)
timolol	Betimol
tafluprost/PF	Zioptan (PF)
pilocarpine HCl	Isopto Carpine
pilocarpine HCl	Pilocarpine HCl
netarsudil mesylate/latanoprost	Rocklatan
netarsudil mesylate	Rhopressa
metipranolol	Metipranolol
levobunolol HCl	Betagan
levobunolol HCl	Levobunolol
latanoprostene bunod	Vyzulta
latanoprost/PF	Latanoprost (PF)
latanoprost	Xalatan
latanoprost	Latanoprost
latanoprost	Latanoprost (bulk)
latanoprost	Xelpros
echothiophate iodide	Phospholine lodide
dorzolamide HCl/timolol maleate/PF	Cosopt (PF)
dorzolamide HCl/timolol maleate/PF	Dorzolamide-Timolol (PF)
dorzolamide HCI/timolol maleate	Cosopt
dorzolamide HCl/timolol maleate	Dorzolamide-Timolol
dorzolamide HCI/PF	Dorzolamide (PF)
dorzolamide HCl	Trusopt
dorzolamide HCl	Dorzolamide
demecarium bromide	Demecarium Bromide (bulk)
dapiprazole HCl	Dapiprazole (bulk)
carteolol HCl	Carteolol
carbachol	Miostat
carbachol	Carbachol (bulk)
brinzolamide/brimonidine tartrate	Simbrinza
brinzolamide brinzolamide	Azopt
brimonidine tartrate/timolol maleate	Combigan
brimonanie tartrate/timolormaleate	Drive a ridine Devrelancide (DE)

cder_mpl1r_wp176 Page 42 of 116

Alphagan P

Brimonidine-Dorzolamide (PF)

brimonidine tartrate/dorzolamide HCI/PF

brimonidine tartrate



Appendix F. List of Generic and Brand Names of Medical Products Used to Define Inclusion and Exclusion Criteria in this Request

Generic Name	Brand Name
brimonidine tartrate	Brimonidine
bimatoprost	Lumigan
bimatoprost	Bimatoprost (bulk)
bimatoprost	Bimatoprost
betaxolol HCl	Betoptic S
betaxolol HCl	Betaxolol
apraclonidine HCl	Lopidine
apraclonidine HCl	Apraclonidine
acetylcholine chloride	Miochol-E

cder_mpl1r_wp176 Page 43 of 116



Appendix G. List of International Classification of Diseases, Ninth Revision, Clinical Modification (ICD-9-CM), International Classification of Diseases, Tenth Revision, Clinical Modification (ICD-10-CM), and Current Procedural Terminology, Fourth Edition (CPT-4) Codes Used to Define Baseline Characteristics in this Request

Code	Description	Code Type	Code Category
	Blepharitis		
373.0	Blepharitis	ICD-9-CM	Diagnosis
373.00	Blepharitis, unspecified	ICD-9-CM	Diagnosis
373.01	Ulcerative blepharitis	ICD-9-CM	Diagnosis
373.02	Squamous blepharitis	ICD-9-CM	Diagnosis
H01.001	Unspecified blepharitis right upper eyelid	ICD-10-CM	Diagnosis
H01.002	Unspecified blepharitis right lower eyelid	ICD-10-CM	Diagnosis
H01.003	Unspecified blepharitis right eye, unspecified eyelid	ICD-10-CM	Diagnosis
H01.004	Unspecified blepharitis left upper eyelid	ICD-10-CM	Diagnosis
H01.005	Unspecified blepharitis left lower eyelid	ICD-10-CM	Diagnosis
H01.006	Unspecified blepharitis left eye, unspecified eyelid	ICD-10-CM	Diagnosis
H01.009	Unspecified blepharitis unspecified eye, unspecified eyelid	ICD-10-CM	Diagnosis
H01.011	Ulcerative blepharitis right upper eyelid	ICD-10-CM	Diagnosis
H01.012	Ulcerative blepharitis right lower eyelid	ICD-10-CM	Diagnosis
H01.013	Ulcerative blepharitis right eye, unspecified eyelid	ICD-10-CM	Diagnosis
H01.014	Ulcerative blepharitis left upper eyelid	ICD-10-CM	Diagnosis
H01.015	Ulcerative blepharitis left lower eyelid	ICD-10-CM	Diagnosis
H01.016	Ulcerative blepharitis left eye, unspecified eyelid	ICD-10-CM	Diagnosis
H01.019	Ulcerative blepharitis unspecified eye, unspecified eyelid	ICD-10-CM	Diagnosis
H01.021	Squamous blepharitis right upper eyelid	ICD-10-CM	Diagnosis
H01.022	Squamous blepharitis right lower eyelid	ICD-10-CM	Diagnosis
H01.023	Squamous blepharitis right eye, unspecified eyelid	ICD-10-CM	Diagnosis
H01.024	Squamous blepharitis left upper eyelid	ICD-10-CM	Diagnosis
H01.025	Squamous blepharitis left lower eyelid	ICD-10-CM	Diagnosis
H01.026	Squamous blepharitis left eye, unspecified eyelid	ICD-10-CM	Diagnosis
H01.029	Squamous blepharitis unspecified eye, unspecified eyelid	ICD-10-CM	Diagnosis
	Cardiovascular Disease		
401.0	Essential hypertension, malignant	ICD-9-CM	Diagnosis
401.1	Essential hypertension, benign	ICD-9-CM	Diagnosis
401.9	Unspecified essential hypertension	ICD-9-CM	Diagnosis
402.00	Malignant hypertensive heart disease without heart failure	ICD-9-CM	Diagnosis
402.10	Benign hypertensive heart disease without heart failure	ICD-9-CM	Diagnosis
402.90	Unspecified hypertensive heart disease without heart failure	ICD-9-CM	Diagnosis
403.00	Hypertensive chronic kidney disease, malignant, with chronic kidney disease	ICD-9-CM	Diagnosis
	stage I through stage IV, or unspecified		_
403.01	Hypertensive chronic kidney disease, malignant, with chronic kidney disease	ICD-9-CM	Diagnosis
	stage V or end stage renal disease		J
403.10	Hypertensive chronic kidney disease, benign, with chronic kidney disease stage	ICD-9-CM	Diagnosis
	I through stage IV, or unspecified		- 100.10010
403.11	Hypertensive chronic kidney disease, benign, with chronic kidney disease stage	ICD-9-CM	Diagnosis
	V or end stage renal disease	. 32 3 0111	
403.90	Hypertensive chronic kidney disease, unspecified, with chronic kidney disease	ICD-9-CM	Diagnosis
.03.30	stage I through stage IV, or unspecified	.CD 5 CIVI	2.06110313
403.91	Hypertensive chronic kidney disease, unspecified, with chronic kidney disease	ICD-9-CM	Diagnosis
-0J.JI	stage V or end stage renal disease	ICD 5 CIVI	Diagnosis
	stage v or end stage renardisease		

cder_mpl1r_wp176 Page 44 of 116



Appendix G. List of International Classification of Diseases, Ninth Revision, Clinical Modification (ICD-9-CM), International Classification of Diseases, Tenth Revision, Clinical Modification (ICD-10-CM), and Current Procedural Terminology, Fourth Edition (CPT-4) Codes Used to Define Baseline Characteristics in this Request

Code	Description	Code Type	Code Category
404.00	Hypertensive heart and chronic kidney disease, malignant, without heart	ICD-9-CM	Diagnosis
	failure and with chronic kidney disease stage I through stage IV, or unspecified		
404.01	Hypertensive heart and chronic kidney disease, malignant, with heart failure	ICD-9-CM	Diagnosis
	and with chronic kidney disease stage I through stage IV, or unspecified		
404.02	Hypertensive heart and chronic kidney disease, malignant, without heart	ICD-9-CM	Diagnosis
	failure and with chronic kidney disease stage V or end stage renal disease		
404.03	Hypertensive heart and chronic kidney disease, malignant, with heart failure	ICD-9-CM	Diagnosis
	and with chronic kidney disease stage V or end stage renal disease		
404.10	Hypertensive heart and chronic kidney disease, benign, without heart failure	ICD-9-CM	Diagnosis
	and with chronic kidney disease stage I through stage IV, or unspecified		
404.11	Hypertensive heart and chronic kidney disease, benign, with heart failure and	ICD-9-CM	Diagnosis
	with chronic kidney disease stage I through stage IV, or unspecified		
404.12	Hypertensive heart and chronic kidney disease, benign, without heart failure	ICD-9-CM	Diagnosis
	and with chronic kidney disease stage V or end stage renal disease		
404.13	Hypertensive heart and chronic kidney disease, benign, with heart failure and	ICD-9-CM	Diagnosis
	chronic kidney disease stage V or end stage renal disease		
404.90	Hypertensive heart and chronic kidney disease, unspecified, without heart	ICD-9-CM	Diagnosis
	failure and with chronic kidney disease stage I through stage IV, or unspecified		
404.91	Hypertensive heart and chronic kidney disease, unspecified, with heart failure	ICD-9-CM	Diagnosis
	and with chronic kidney disease stage I through stage IV, or unspecified		
404.92	Hypertensive heart and chronic kidney disease, unspecified, without heart	ICD-9-CM	Diagnosis
	failure and with chronic kidney disease stage V or end stage renal disease		
404.93	Hypertensive heart and chronic kidney disease, unspecified, with heart failure	ICD-9-CM	Diagnosis
	and chronic kidney disease stage V or end stage renal disease		
405.01	Secondary renovascular hypertension, malignant	ICD-9-CM	Diagnosis
405.09	Other secondary hypertension, malignant	ICD-9-CM	Diagnosis
405.11	Secondary renovascular hypertension, benign	ICD-9-CM	Diagnosis
405.19	Other secondary hypertension, benign	ICD-9-CM	Diagnosis
405.91	Secondary renovascular hypertension, unspecified	ICD-9-CM	Diagnosis
405.99	Other secondary hypertension, unspecified	ICD-9-CM	Diagnosis
I10	Essential (primary) hypertension	ICD-10-CM	Diagnosis
116.9	Hypertensive crisis, unspecified	ICD-10-CM	Diagnosis
I11.9	Hypertensive heart disease without heart failure	ICD-10-CM	Diagnosis
I11.0	Hypertensive heart disease with heart failure	ICD-10-CM	Diagnosis
I12.9	Hypertensive chronic kidney disease with stage 1 through stage 4 chronic	ICD-10-CM	Diagnosis
	kidney disease, or unspecified chronic kidney disease		
I12.0	Hypertensive chronic kidney disease with stage 5 chronic kidney disease or	ICD-10-CM	Diagnosis
	end stage renal disease		
I13.10	Hypertensive heart and chronic kidney disease without heart failure, with	ICD-10-CM	Diagnosis
	stage 1 through stage 4 chronic kidney disease, or unspecified chronic kidney		
	disease		
I13.0	Hypertensive heart and chronic kidney disease with heart failure and stage 1	ICD-10-CM	Diagnosis
	through stage 4 chronic kidney disease, or unspecified chronic kidney disease		
I13.11	Hypertensive heart and chronic kidney disease without heart failure, with	ICD-10-CM	Diagnosis
	stage 5 chronic kidney disease, or end stage renal disease		

cder_mpl1r_wp176 Page 45 of 116



Appendix G. List of International Classification of Diseases, Ninth Revision, Clinical Modification (ICD-9-CM), International Classification of Diseases, Tenth Revision, Clinical Modification (ICD-10-CM), and Current Procedural Terminology, Fourth Edition (CPT-4) Codes Used to Define Baseline Characteristics in this Request

Code	Description	Code Type	Code Category
I13.2	Hypertensive heart and chronic kidney disease with heart failure and with	ICD-10-CM	Diagnosis
	stage 5 chronic kidney disease, or end stage renal disease		
I15.0	Renovascular hypertension	ICD-10-CM	Diagnosis
115.8	Other secondary hypertension	ICD-10-CM	Diagnosis
N26.2	Page kidney	ICD-10-CM	Diagnosis
I15.1	Hypertension secondary to other renal disorders	ICD-10-CM	Diagnosis
I15.2	Hypertension secondary to endocrine disorders	ICD-10-CM	Diagnosis
115.9	Secondary hypertension, unspecified	ICD-10-CM	Diagnosis
116.0	Hypertensive urgency	ICD-10-CM	Diagnosis
116.1	Hypertensive emergency	ICD-10-CM	Diagnosis
398	Other rheumatic heart disease	ICD-9-CM	Diagnosis
398.0	Rheumatic myocarditis	ICD-9-CM	Diagnosis
398.9	Other and unspecified rheumatic heart diseases	ICD-9-CM	Diagnosis
398.90	Unspecified rheumatic heart disease	ICD-9-CM	Diagnosis
398.91	Rheumatic heart failure (congestive)	ICD-9-CM	Diagnosis
398.99	Other and unspecified rheumatic heart diseases	ICD-9-CM	Diagnosis
393	Chronic rheumatic pericarditis	ICD-9-CM	Diagnosis
397	Diseases of other endocardial structures	ICD-9-CM	Diagnosis
397.0	Diseases of tricuspid valve	ICD-9-CM	Diagnosis
397.1	Rheumatic diseases of pulmonary valve	ICD-9-CM	Diagnosis
397.9	Rheumatic diseases of endocardium, valve unspecified	ICD-9-CM	Diagnosis
109	Other rheumatic heart diseases	ICD-10-CM	Diagnosis
109.0	Rheumatic myocarditis	ICD-10-CM	Diagnosis
109.1	Rheumatic diseases of endocardium, valve unspecified	ICD-10-CM	Diagnosis
109.2	Chronic rheumatic pericarditis	ICD-10-CM	Diagnosis
109.8	Other specified rheumatic heart diseases	ICD-10-CM	Diagnosis
109.81	Rheumatic heart failure	ICD-10-CM	Diagnosis
109.89	Other specified rheumatic heart diseases	ICD-10-CM	Diagnosis
109.9	Rheumatic heart disease, unspecified	ICD-10-CM	Diagnosis
107.0	Rheumatic tricuspid stenosis	ICD-10-CM	Diagnosis
107.1	Rheumatic tricuspid insufficiency	ICD-10-CM	Diagnosis
107.2	Rheumatic tricuspid stenosis and insufficiency	ICD-10-CM	Diagnosis
107.8	Other rheumatic tricuspid valve diseases	ICD-10-CM	Diagnosis
107.9	Rheumatic tricuspid valve disease, unspecified	ICD-10-CM	Diagnosis
108.1	Rheumatic disorders of both mitral and tricuspid valves	ICD-10-CM	Diagnosis
108.2	Rheumatic disorders of both aortic and tricuspid valves	ICD-10-CM	Diagnosis
108.3	Combined rheumatic disorders of mitral, aortic and tricuspid valves	ICD-10-CM	Diagnosis
108.8	Other rheumatic multiple valve diseases	ICD-10-CM	Diagnosis
108.9	Rheumatic multiple valve disease, unspecified	ICD-10-CM	Diagnosis
410	Acute myocardial infarction	ICD-9-CM	Diagnosis
410.0	Acute myocardial infarction of anterolateral wall	ICD-9-CM	Diagnosis
410.00	Acute myocardial infarction of anterolateral wall, episode of care unspecified	ICD-9-CM	Diagnosis
410.01	Acute myocardial infarction of anterolateral wall, initial episode of care	ICD-9-CM	Diagnosis
410.02	Acute myocardial infarction of anterolateral wall, subsequent episode of care	ICD-9-CM	Diagnosis
410.1	Acute myocardial infarction of other anterior wall	ICD-9-CM	Diagnosis
410.10	Acute myocardial infarction of other anterior wall, episode of care unspecified	ICD-9-CM	Diagnosis

cder_mpl1r_wp176 Page 46 of 116



Appendix G. List of International Classification of Diseases, Ninth Revision, Clinical Modification (ICD-9-CM), International Classification of Diseases, Tenth Revision, Clinical Modification (ICD-10-CM), and Current Procedural Terminology, Fourth Edition (CPT-4) Codes Used to Define Baseline Characteristics in this Request

Code	Description	Code Type	Code Category
410.11	Acute myocardial infarction of other anterior wall, initial episode of care	ICD-9-CM	Diagnosis
410.12	Acute myocardial infarction of other anterior wall, subsequent episode of care	ICD-9-CM	Diagnosis
410.2	Acute myocardial infarction of inferolateral wall	ICD-9-CM	Diagnosis
410.20	Acute myocardial infarction of inferolateral wall, episode of care unspecified	ICD-9-CM	Diagnosis
410.21	Acute myocardial infarction of inferolateral wall, initial episode of care	ICD-9-CM	Diagnosis
410.22	Acute myocardial infarction of inferolateral wall, subsequent episode of care	ICD-9-CM	Diagnosis
410.3	Acute myocardial infarction of inferoposterior wall	ICD-9-CM	Diagnosis
410.30	Acute myocardial infarction of inferoposterior wall, episode of care unspecified	ICD-9-CM	Diagnosis
410.31	Acute myocardial infarction of inferoposterior wall, initial episode of care	ICD-9-CM	Diagnosis
410.32	Acute myocardial infarction of inferoposterior wall, subsequent episode of care	ICD-9-CM	Diagnosis
410.4	Acute myocardial infarction of other inferior wall	ICD-9-CM	Diagnosis
410.40	Acute myocardial infarction of other inferior wall, episode of care unspecified	ICD-9-CM	Diagnosis
410.41	Acute myocardial infarction of other inferior wall, initial episode of care	ICD-9-CM	Diagnosis
410.42	Acute myocardial infarction of other inferior wall, subsequent episode of care	ICD-9-CM	Diagnosis
410.5	Acute myocardial infarction of other lateral wall	ICD-9-CM	Diagnosis
410.50	Acute myocardial infarction of other lateral wall, episode of care unspecified	ICD-9-CM	Diagnosis
410.51	Acute myocardial infarction of other lateral wall, initial episode of care	ICD-9-CM	Diagnosis
410.52	Acute myocardial infarction of other lateral wall, subsequent episode of care	ICD-9-CM	Diagnosis
410.6	Acute myocardial infarction, true posterior wall infarction	ICD-9-CM	Diagnosis
410.60	Acute myocardial infarction, true posterior wall infarction, episode of care unspecified	ICD-9-CM	Diagnosis
410.61	Acute myocardial infarction, true posterior wall infarction, initial episode of care	ICD-9-CM	Diagnosis
410.62	Acute myocardial infarction, true posterior wall infarction, subsequent episode of care	ICD-9-CM	Diagnosis
410.7	Acute myocardial infarction, subendocardial infarction	ICD-9-CM	Diagnosis
410.70	Acute myocardial infarction, subendocardial infarction, episode of care unspecified	ICD-9-CM	Diagnosis
410.71	Acute myocardial infarction, subendocardial infarction, initial episode of care	ICD-9-CM	Diagnosis
410.72	Acute myocardial infarction, subendocardial infarction, subsequent episode of care	ICD-9-CM	Diagnosis
410.8	Acute myocardial infarction of other specified sites	ICD-9-CM	Diagnosis
410.80	Acute myocardial infarction of other specified sites, episode of care unspecified	ICD-9-CM	Diagnosis
410.81	Acute myocardial infarction of other specified sites, initial episode of care	ICD-9-CM	Diagnosis
410.82	Acute myocardial infarction of other specified sites, subsequent episode of care	ICD-9-CM	Diagnosis
410.9	Acute myocardial infarction, unspecified site	ICD-9-CM	Diagnosis
410.90	Acute myocardial infarction, unspecified site, episode of care unspecified	ICD-9-CM	Diagnosis
410.91	Acute myocardial infarction, unspecified site, initial episode of care	ICD-9-CM	Diagnosis
410.92	Acute myocardial infarction, unspecified site, subsequent episode of care	ICD-9-CM	Diagnosis
411	Other acute and subacute forms of ischemic heart disease	ICD-9-CM	Diagnosis
411.0	Postmyocardial infarction syndrome	ICD-9-CM	Diagnosis
411.1	Intermediate coronary syndrome	ICD-9-CM	Diagnosis

cder_mpl1r_wp176 Page 47 of 116



Appendix G. List of International Classification of Diseases, Ninth Revision, Clinical Modification (ICD-9-CM), International Classification of Diseases, Tenth Revision, Clinical Modification (ICD-10-CM), and Current Procedural Terminology, Fourth Edition (CPT-4) Codes Used to Define Baseline Characteristics in this Request

Code	Description	Code Type	Code Category
411.8	Other acute and subacute forms of ischemic heart disease	ICD-9-CM	Diagnosis
411.81	Acute coronary occlusion without myocardial infarction	ICD-9-CM	Diagnosis
411.89	Other acute and subacute form of ischemic heart disease	ICD-9-CM	Diagnosis
412	Old myocardial infarction	ICD-9-CM	Diagnosis
413	Angina pectoris	ICD-9-CM	Diagnosis
413.0	Angina decubitus	ICD-9-CM	Diagnosis
413.1	Prinzmetal angina	ICD-9-CM	Diagnosis
413.9	Other and unspecified angina pectoris	ICD-9-CM	Diagnosis
414	Other forms of chronic ischemic heart disease	ICD-9-CM	Diagnosis
414.0	Coronary atherosclerosis	ICD-9-CM	Diagnosis
414.00	Coronary atherosclerosis of unspecified type of vessel, native or graft	ICD-9-CM	Diagnosis
414.01	Coronary atherosclerosis of native coronary artery	ICD-9-CM	Diagnosis
414.02	Coronary atherosclerosis of autologous vein bypass graft	ICD-9-CM	Diagnosis
414.03	Coronary atherosclerosis of nonautologous biological bypass graft	ICD-9-CM	Diagnosis
414.04	Coronary atherosclerosis of artery bypass graft	ICD-9-CM	Diagnosis
414.05	Coronary atherosclerosis of unspecified type of bypass graft	ICD-9-CM	Diagnosis
414.06	Coronary atherosclerosis, of native coronary artery of transplanted heart	ICD-9-CM	Diagnosis
414.07	Coronary atherosclerosis, of bypass graft (artery) (vein) of transplanted heart	ICD-9-CM	Diagnosis
414.1	Aneurysm and dissection of heart	ICD-9-CM	Diagnosis
414.10	Aneurysm of heart	ICD-9-CM	Diagnosis
414.11	Aneurysm of coronary vessels	ICD-9-CM	Diagnosis
414.12	Dissection of coronary artery	ICD-9-CM	Diagnosis
414.19	Other aneurysm of heart	ICD-9-CM	Diagnosis
414.2	Chronic total occlusion of coronary artery	ICD-9-CM	Diagnosis
414.3	Coronary atherosclerosis due to lipid rich plaque	ICD-9-CM	Diagnosis
414.4	Coronary atherosclerosis due to calcified coronary lesion	ICD-9-CM	Diagnosis
414.8	Other specified forms of chronic ischemic heart disease	ICD-9-CM	Diagnosis
414.9	Unspecified chronic ischemic heart disease	ICD-9-CM	Diagnosis
430	Subarachnoid hemorrhage	ICD-9-CM	Diagnosis
431	Intracerebral hemorrhage	ICD-9-CM	Diagnosis
432	Other and unspecified intracranial hemorrhage	ICD-9-CM	Diagnosis
432.0	Nontraumatic extradural hemorrhage	ICD-9-CM	Diagnosis
432.1	Subdural hemorrhage	ICD-9-CM	Diagnosis
432.9	Unspecified intracranial hemorrhage	ICD-9-CM	Diagnosis
433	Occlusion and stenosis of precerebral arteries	ICD-9-CM	Diagnosis
433.0	Occlusion and stenosis of basilar artery	ICD-9-CM	Diagnosis
433.00	Occlusion and stenosis of basilar artery without mention of cerebral infarction	ICD-9-CM	Diagnosis
433.01	Occlusion and stenosis of basilar artery with cerebral infarction	ICD-9-CM	Diagnosis
433.1	Occlusion and stenosis of carotid artery	ICD-9-CM	Diagnosis
433.10	Occlusion and stenosis of carotid artery without mention of cerebral infarction	ICD-9-CM	Diagnosis
433.11	Occlusion and stenosis of carotid artery with cerebral infarction	ICD-9-CM	Diagnosis
433.2	Occlusion and stenosis of vertebral artery	ICD-9-CM	Diagnosis
433.20	Occlusion and stenosis of vertebral artery without mention of cerebral	ICD-9-CM	Diagnosis
	infarction		
433.21	Occlusion and stenosis of vertebral artery with cerebral infarction	ICD-9-CM	Diagnosis
433.3	Occlusion and stenosis of multiple and bilateral precerebral arteries	ICD-9-CM	Diagnosis

cder_mpl1r_wp176 Page 48 of 116



Appendix G. List of International Classification of Diseases, Ninth Revision, Clinical Modification (ICD-9-CM), International Classification of Diseases, Tenth Revision, Clinical Modification (ICD-10-CM), and Current Procedural Terminology, Fourth Edition (CPT-4) Codes Used to Define Baseline Characteristics in this Request

Code	Description	Code Type	Code Category
433.30	Occlusion and stenosis of multiple and bilateral precerebral arteries without	ICD-9-CM	Diagnosis
	mention of cerebral infarction		
433.31	Occlusion and stenosis of multiple and bilateral precerebral arteries with	ICD-9-CM	Diagnosis
	cerebral infarction		
433.8	Occlusion and stenosis of other specified precerebral artery	ICD-9-CM	Diagnosis
433.80	Occlusion and stenosis of other specified precerebral artery without mention	ICD-9-CM	Diagnosis
	of cerebral infarction		
433.81	Occlusion and stenosis of other specified precerebral artery with cerebral infarction	ICD-9-CM	Diagnosis
433.9	Occlusion and stenosis of unspecified precerebral artery	ICD-9-CM	Diagnosis
433.90	Occlusion and stenosis of unspecified precerebral artery without mention of	ICD-9-CM	Diagnosis
	cerebral infarction		
433.91	Occlusion and stenosis of unspecified precerebral artery with cerebral	ICD-9-CM	Diagnosis
	infarction		
434	Occlusion of cerebral arteries	ICD-9-CM	Diagnosis
434.0	Cerebral thrombosis	ICD-9-CM	Diagnosis
434.00	Cerebral thrombosis without mention of cerebral infarction	ICD-9-CM	Diagnosis
434.01	Cerebral thrombosis with cerebral infarction	ICD-9-CM	Diagnosis
434.1	Cerebral embolism	ICD-9-CM	Diagnosis
434.10	Cerebral embolism without mention of cerebral infarction	ICD-9-CM	Diagnosis
434.11	Cerebral embolism with cerebral infarction	ICD-9-CM	Diagnosis
434.9	Unspecified cerebral artery occlusion	ICD-9-CM	Diagnosis
434.90	Unspecified cerebral artery occlusion without mention of cerebral infarction	ICD-9-CM	Diagnosis
434.91	Unspecified cerebral artery occlusion with cerebral infarction	ICD-9-CM	Diagnosis
436	Acute, but ill-defined, cerebrovascular disease	ICD-9-CM	Diagnosis
996.03	Mechanical complication due to coronary bypass graft	ICD-9-CM	Diagnosis
V45.81	Postprocedural aortocoronary bypass status	ICD-9-CM	Diagnosis
V45.82	Postprocedural percutaneous transluminal coronary angioplasty status Atherosclerosis	ICD-9-CM	Diagnosis
440		ICD-9-CM	Diagnosis
440.0	Atherosclerosis of aorta	ICD-9-CM	Diagnosis
440.1	Atherosclerosis of renal artery Atherosclerosis of native arteries of the extremities	ICD-9-CM	Diagnosis
440.2 440.20	Atherosclerosis of native arteries of the extremities Atherosclerosis of native arteries of the extremities, unspecified	ICD-9-CM ICD-9-CM	Diagnosis
440.20	Atherosclerosis of native arteries of the extremities, unspecified Atherosclerosis of native arteries of the extremities with intermittent	ICD-9-CIVI	Diagnosis Diagnosis
440.21	claudication	ICD-9-CIVI	Diagnosis
440.22	Atherosclerosis of native arteries of the extremities with rest pain	ICD-9-CM	Diagnosis
440.23	Atherosclerosis of native arteries of the extremities with ulceration	ICD-9-CM	Diagnosis
440.24	Atherosclerosis of native arteries of the extremities with gangrene	ICD-9-CM	Diagnosis
440.29	Other atherosclerosis of native arteries of the extremities	ICD-9-CM	Diagnosis
440.3	Atherosclerosis of bypass graft of extremities	ICD-9-CM	Diagnosis
440.30	Atherosclerosis of unspecified bypass graft of extremities	ICD-9-CM	Diagnosis
440.31	Atherosclerosis of autologous vein bypass graft of extremities	ICD-9-CM	Diagnosis
440.32	Atherosclerosis of nonautologous biological bypass graft of extremities	ICD-9-CM	Diagnosis
440.4	Chronic total occlusion of artery of the extremities	ICD-9-CM	Diagnosis
440.8	Atherosclerosis of other specified arteries	ICD-9-CM	Diagnosis
440.9	Generalized and unspecified atherosclerosis	ICD-9-CM	Diagnosis

cder_mpl1r_wp176 Page 49 of 116



Appendix G. List of International Classification of Diseases, Ninth Revision, Clinical Modification (ICD-9-CM), International Classification of Diseases, Tenth Revision, Clinical Modification (ICD-10-CM), and Current Procedural Terminology, Fourth Edition (CPT-4) Codes Used to Define Baseline Characteristics in this Request

Code	Description	Code Type	Code Category
402.01	Malignant hypertensive heart disease with heart failure	ICD-9-CM	Diagnosis
402.11	Benign hypertensive heart disease with heart failure	ICD-9-CM	Diagnosis
402.91	Hypertensive heart disease, unspecified, with heart failure	ICD-9-CM	Diagnosis
420	Acute pericarditis	ICD-9-CM	Diagnosis
420.0	Acute pericarditis in diseases classified elsewhere	ICD-9-CM	Diagnosis
420.9	Other and unspecified acute pericarditis	ICD-9-CM	Diagnosis
420.90	Unspecified acute pericarditis	ICD-9-CM	Diagnosis
420.91	Acute idiopathic pericarditis	ICD-9-CM	Diagnosis
420.99	Other acute pericarditis	ICD-9-CM	Diagnosis
421	Acute and subacute endocarditis	ICD-9-CM	Diagnosis
421.0	Acute and subacute bacterial endocarditis	ICD-9-CM	Diagnosis
421.1	Acute and subacute infective endocarditis in diseases classified elsewhere	ICD-9-CM	Diagnosis
421.9	Unspecified acute endocarditis	ICD-9-CM	Diagnosis
422	Acute myocarditis	ICD-9-CM	Diagnosis
422.0	Acute myocarditis in diseases classified elsewhere	ICD-9-CM	Diagnosis
422.9	Other and unspecified acute myocarditis	ICD-9-CM	Diagnosis
422.90	Unspecified acute myocarditis	ICD-9-CM	Diagnosis
422.91	Idiopathic myocarditis	ICD-9-CM	Diagnosis
422.92	Septic myocarditis	ICD-9-CM	Diagnosis
422.93	Toxic myocarditis	ICD-9-CM	Diagnosis
422.99	Other acute myocarditis	ICD-9-CM	Diagnosis
423	Other diseases of pericardium	ICD-9-CM	Diagnosis
423.0	Hemopericardium	ICD-9-CM	Diagnosis
423.1	Adhesive pericarditis	ICD-9-CM	Diagnosis
423.2	Constrictive pericarditis	ICD-9-CM	Diagnosis
423.3	Cardiac tamponade	ICD-9-CM	Diagnosis
423.8	Other specified diseases of pericardium	ICD-9-CM	Diagnosis
423.9	Unspecified disease of pericardium	ICD-9-CM	Diagnosis
424	Other diseases of endocardium	ICD-9-CM	Diagnosis
424.0	Mitral valve disorders	ICD-9-CM	Diagnosis
424.1	Aortic valve disorders	ICD-9-CM	Diagnosis
424.2	Tricuspid valve disorders, specified as nonrheumatic	ICD-9-CM	Diagnosis
424.3	Pulmonary valve disorders	ICD-9-CM	Diagnosis
424.9	Endocarditis, valve unspecified	ICD-9-CM	Diagnosis
424.90	Endocarditis, valve unspecified, unspecified cause	ICD-9-CM	Diagnosis
424.91	Endocarditis in diseases classified elsewhere	ICD-9-CM	Diagnosis
424.99	Other endocarditis, valve unspecified	ICD-9-CM	Diagnosis
425	Cardiomyopathy	ICD-9-CM	Diagnosis
425.0	Endomyocardial fibrosis	ICD-9-CM	Diagnosis
425.1	Hypertrophic cardiomyopathy	ICD-9-CM	Diagnosis
425.11	Hypertrophic obstructive cardiomyopathy	ICD-9-CM	Diagnosis
425.18	Other hypertrophic cardiomyopathy	ICD-9-CM	Diagnosis
425.2	Obscure cardiomyopathy of Africa	ICD-9-CM	Diagnosis
425.3	Endocardial fibroelastosis	ICD-9-CM	Diagnosis
425.4	Other primary cardiomyopathies	ICD-9-CM	Diagnosis
425.5	Alcoholic cardiomyopathy	ICD-9-CM	Diagnosis

cder_mpl1r_wp176 Page 50 of 116



Appendix G. List of International Classification of Diseases, Ninth Revision, Clinical Modification (ICD-9-CM), International Classification of Diseases, Tenth Revision, Clinical Modification (ICD-10-CM), and Current Procedural Terminology, Fourth Edition (CPT-4) Codes Used to Define Baseline Characteristics in this Request

Code	Description	Code Type	Code Category
425.7	Nutritional and metabolic cardiomyopathy	ICD-9-CM	Diagnosis
425.8	Cardiomyopathy in other diseases classified elsewhere	ICD-9-CM	Diagnosis
425.9	Unspecified secondary cardiomyopathy	ICD-9-CM	Diagnosis
426	Conduction disorders	ICD-9-CM	Diagnosis
426.0	Atrioventricular block, complete	ICD-9-CM	Diagnosis
426.1	Atrioventricular block, other and unspecified	ICD-9-CM	Diagnosis
426.10	Unspecified atrioventricular block	ICD-9-CM	Diagnosis
426.11	First degree atrioventricular block	ICD-9-CM	Diagnosis
426.12	Mobitz (type) II atrioventricular block	ICD-9-CM	Diagnosis
426.13	Other second degree atrioventricular block	ICD-9-CM	Diagnosis
426.2	Left bundle branch hemiblock	ICD-9-CM	Diagnosis
426.3	Other left bundle branch block	ICD-9-CM	Diagnosis
426.4	Right bundle branch block	ICD-9-CM	Diagnosis
426.5	Bundle branch block, other and unspecified	ICD-9-CM	Diagnosis
426.50	Unspecified bundle branch block	ICD-9-CM	Diagnosis
426.51	Right bundle branch block and left posterior fascicular block	ICD-9-CM	Diagnosis
426.52	Right bundle branch block and left anterior fascicular block	ICD-9-CM	Diagnosis
426.53	Other bilateral bundle branch block	ICD-9-CM	Diagnosis
426.54	Trifascicular block	ICD-9-CM	Diagnosis
426.6	Other heart block	ICD-9-CM	Diagnosis
426.7	Anomalous atrioventricular excitation	ICD-9-CM	Diagnosis
426.8	Other specified conduction disorders	ICD-9-CM	Diagnosis
426.81	Lown-Ganong-Levine syndrome	ICD-9-CM	Diagnosis
426.82	Long QT syndrome	ICD-9-CM	Diagnosis
426.89	Other specified conduction disorder	ICD-9-CM	Diagnosis
426.9	Unspecified conduction disorder	ICD-9-CM	Diagnosis
427	Cardiac dysrhythmias	ICD-9-CM	Diagnosis
427.0	Paroxysmal supraventricular tachycardia	ICD-9-CM	Diagnosis
427.1	Paroxysmal ventricular tachycardia	ICD-9-CM	Diagnosis
427.2	Unspecified paroxysmal tachycardia	ICD-9-CM	Diagnosis
427.3	Atrial fibrillation and flutter	ICD-9-CM	Diagnosis
427.31	Atrial fibrillation	ICD-9-CM	Diagnosis
427.32	Atrial flutter	ICD-9-CM	Diagnosis
427.4	Ventricular fibrillation and flutter	ICD-9-CM	Diagnosis
427.41	Ventricular fibrillation	ICD-9-CM	Diagnosis
427.42	Ventricular flutter	ICD-9-CM	Diagnosis
427.5	Cardiac arrest	ICD-9-CM	Diagnosis
427.6	Premature beats	ICD-9-CM	Diagnosis
427.60	Unspecified premature beats	ICD-9-CM	Diagnosis
427.61	Supraventricular premature beats	ICD-9-CM	Diagnosis
427.69	Other premature beats	ICD-9-CM	Diagnosis
427.8	Other specified cardiac dysrhythmias	ICD-9-CM	Diagnosis
427.81	Sinoatrial node dysfunction	ICD-9-CM	Diagnosis
427.89	Other specified cardiac dysrhythmias	ICD-9-CM	Diagnosis
427.9	Unspecified cardiac dysrhythmia	ICD-9-CM	Diagnosis
			0

cder_mpl1r_wp176 Page 51 of 116



Appendix G. List of International Classification of Diseases, Ninth Revision, Clinical Modification (ICD-9-CM), International Classification of Diseases, Tenth Revision, Clinical Modification (ICD-10-CM), and Current Procedural Terminology, Fourth Edition (CPT-4) Codes Used to Define Baseline Characteristics in this Request

Code	Description	Code Type	Code Category
428.0	Congestive heart failure, unspecified	ICD-9-CM	Diagnosis
428.1	Left heart failure	ICD-9-CM	Diagnosis
428.2	Systolic heart failure	ICD-9-CM	Diagnosis
428.20	Unspecified systolic heart failure	ICD-9-CM	Diagnosis
428.21	Acute systolic heart failure	ICD-9-CM	Diagnosis
428.22	Chronic systolic heart failure	ICD-9-CM	Diagnosis
428.23	Acute on chronic systolic heart failure	ICD-9-CM	Diagnosis
428.3	Diastolic heart failure	ICD-9-CM	Diagnosis
428.30	Unspecified diastolic heart failure	ICD-9-CM	Diagnosis
428.31	Acute diastolic heart failure	ICD-9-CM	Diagnosis
428.32	Chronic diastolic heart failure	ICD-9-CM	Diagnosis
428.33	Acute on chronic diastolic heart failure	ICD-9-CM	Diagnosis
428.4	Combined systolic and diastolic heart failure	ICD-9-CM	Diagnosis
428.40	Unspecified combined systolic and diastolic heart failure	ICD-9-CM	Diagnosis
428.41	Acute combined systolic and diastolic heart failure	ICD-9-CM	Diagnosis
428.42	Chronic combined systolic and diastolic heart failure	ICD-9-CM	Diagnosis
428.43	Acute on chronic combined systolic and diastolic heart failure	ICD-9-CM	Diagnosis
428.9	Unspecified heart failure	ICD-9-CM	Diagnosis
429	Ill-defined descriptions and complications of heart disease	ICD-9-CM	Diagnosis
429.0	Unspecified myocarditis	ICD-9-CM	Diagnosis
429.1	Myocardial degeneration	ICD-9-CM	Diagnosis
429.2	Unspecified cardiovascular disease	ICD-9-CM	Diagnosis
429.3	Cardiomegaly	ICD-9-CM	Diagnosis
429.4	Functional disturbances following cardiac surgery	ICD-9-CM	Diagnosis
429.5	Rupture of chordae tendineae	ICD-9-CM	Diagnosis
429.6	Rupture of papillary muscle	ICD-9-CM	Diagnosis
429.7	Certain sequelae of myocardial infarction, not elsewhere classified	ICD-9-CM	Diagnosis
429.71	Acquired cardiac septal defect	ICD-9-CM	Diagnosis
429.79	Other certain sequelae of myocardial infarction, not elsewhere classified	ICD-9-CM	Diagnosis
429.8	Other ill-defined heart diseases	ICD-9-CM	Diagnosis
429.81	Other disorders of papillary muscle	ICD-9-CM	Diagnosis
429.82	Hyperkinetic heart disease	ICD-9-CM	Diagnosis
429.83	Takotsubo syndrome	ICD-9-CM	Diagnosis
429.89	Other ill-defined heart disease	ICD-9-CM	Diagnosis
429.9	Unspecified heart disease	ICD-9-CM	Diagnosis
111.0	Hypertensive heart disease with heart failure	ICD-10-CM	Diagnosis
120.0	Unstable angina	ICD-10-CM	Diagnosis
120.1	Angina pectoris with documented spasm	ICD-10-CM	Diagnosis
120.8	Other forms of angina pectoris	ICD-10-CM	Diagnosis
120.9	Angina pectoris, unspecified	ICD-10-CM	Diagnosis
120.9	ST elevation (STEMI) myocardial infarction involving left main coronary artery	ICD-10-CM	Diagnosis
121.01	ST elevation (STEMI) myocardial infarction involving left main colonary artery ST elevation (STEMI) myocardial infarction involving left anterior descending	ICD-10-CM	Diagnosis
121.02	coronary artery	ICD-10-CIVI	Diagnosis
121.09	ST elevation (STEMI) myocardial infarction involving other coronary artery of anterior wall	ICD-10-CM	Diagnosis
121.11	ST elevation (STEMI) myocardial infarction involving right coronary artery	ICD-10-CM	Diagnosis

cder_mpl1r_wp176 Page 52 of 116



Appendix G. List of International Classification of Diseases, Ninth Revision, Clinical Modification (ICD-9-CM), International Classification of Diseases, Tenth Revision, Clinical Modification (ICD-10-CM), and Current Procedural Terminology, Fourth Edition (CPT-4) Codes Used to Define Baseline Characteristics in this Request

Code	Description	Code Type	Code Category
121.19	ST elevation (STEMI) myocardial infarction involving other coronary artery of	ICD-10-CM	Diagnosis
	inferior wall		
121.21	ST elevation (STEMI) myocardial infarction involving left circumflex coronary	ICD-10-CM	Diagnosis
	artery		
121.29	ST elevation (STEMI) myocardial infarction involving other sites	ICD-10-CM	Diagnosis
121.3	ST elevation (STEMI) myocardial infarction of unspecified site	ICD-10-CM	Diagnosis
121.4	Non-ST elevation (NSTEMI) myocardial infarction	ICD-10-CM	Diagnosis
121.9	Acute myocardial infarction, unspecified	ICD-10-CM	Diagnosis
I21.A1	Myocardial infarction type 2	ICD-10-CM	Diagnosis
I21.A9	Other myocardial infarction type	ICD-10-CM	Diagnosis
122.0	Subsequent ST elevation (STEMI) myocardial infarction of anterior wall	ICD-10-CM	Diagnosis
122.1	Subsequent ST elevation (STEMI) myocardial infarction of inferior wall	ICD-10-CM	Diagnosis
122.2	Subsequent non-ST elevation (NSTEMI) myocardial infarction	ICD-10-CM	Diagnosis
122.8	Subsequent ST elevation (STEMI) myocardial infarction of other sites	ICD-10-CM	Diagnosis
122.9	Subsequent ST elevation (STEMI) myocardial infarction of unspecified site	ICD-10-CM	Diagnosis
123.0	Hemopericardium as current complication following acute myocardial infarction	ICD-10-CM	Diagnosis
123.1	Atrial septal defect as current complication following acute myocardial infarction	ICD-10-CM	Diagnosis
123.2	Ventricular septal defect as current complication following acute myocardial infarction	ICD-10-CM	Diagnosis
123.3	Rupture of cardiac wall without hemopericardium as current complication following acute myocardial infarction	ICD-10-CM	Diagnosis
123.4	Rupture of chordae tendineae as current complication following acute myocardial infarction	ICD-10-CM	Diagnosis
123.5	Rupture of papillary muscle as current complication following acute myocardial infarction	ICD-10-CM	Diagnosis
123.6	Thrombosis of atrium, auricular appendage, and ventricle as current complications following acute myocardial infarction	ICD-10-CM	Diagnosis
123.7	Postinfarction angina	ICD-10-CM	Diagnosis
123.8	Other current complications following acute myocardial infarction	ICD-10-CM	Diagnosis
124.0	Acute coronary thrombosis not resulting in myocardial infarction	ICD-10-CM	Diagnosis
124.1	Dressler's syndrome	ICD-10-CM	Diagnosis
124.8	Other forms of acute ischemic heart disease	ICD-10-CM	Diagnosis
124.9	Acute ischemic heart disease, unspecified	ICD-10-CM	Diagnosis
125.10	Atherosclerotic heart disease of native coronary artery without angina pectoris	ICD-10-CM	Diagnosis
125.110	Atherosclerotic heart disease of native coronary artery with unstable angina pectoris	ICD-10-CM	Diagnosis
125.111	Atherosclerotic heart disease of native coronary artery with angina pectoris with documented spasm	ICD-10-CM	Diagnosis
125.118	Atherosclerotic heart disease of native coronary artery with other forms of angina pectoris	ICD-10-CM	Diagnosis
125.119	Atherosclerotic heart disease of native coronary artery with unspecified angina	ICD-10-CM	Diagnosis
	pectoris		
125.2	Old myocardial infarction	ICD-10-CM	Diagnosis

cder_mpl1r_wp176 Page 53 of 116



Appendix G. List of International Classification of Diseases, Ninth Revision, Clinical Modification (ICD-9-CM), International Classification of Diseases, Tenth Revision, Clinical Modification (ICD-10-CM), and Current Procedural Terminology, Fourth Edition (CPT-4) Codes Used to Define Baseline Characteristics in this Request

Code	Description	Code Type	Code Category
125.41	Coronary artery aneurysm	ICD-10-CM	Diagnosis
125.42	Coronary artery dissection	ICD-10-CM	Diagnosis
125.5	Ischemic cardiomyopathy	ICD-10-CM	Diagnosis
125.6	Silent myocardial ischemia	ICD-10-CM	Diagnosis
125.700	Atherosclerosis of coronary artery bypass graft(s), unspecified, with unstable angina pectoris	ICD-10-CM	Diagnosis
125.701	Atherosclerosis of coronary artery bypass graft(s), unspecified, with angina pectoris with documented spasm	ICD-10-CM	Diagnosis
125.708	Atherosclerosis of coronary artery bypass graft(s), unspecified, with other forms of angina pectoris	ICD-10-CM	Diagnosis
125.709	Atherosclerosis of coronary artery bypass graft(s), unspecified, with unspecified angina pectoris	ICD-10-CM	Diagnosis
125.710	Atherosclerosis of autologous vein coronary artery bypass graft(s) with unstable angina pectoris	ICD-10-CM	Diagnosis
125.711	Atherosclerosis of autologous vein coronary artery bypass graft(s) with angina pectoris with documented spasm	ICD-10-CM	Diagnosis
125.718	Atherosclerosis of autologous vein coronary artery bypass graft(s) with other forms of angina pectoris	ICD-10-CM	Diagnosis
125.719	Atherosclerosis of autologous vein coronary artery bypass graft(s) with unspecified angina pectoris	ICD-10-CM	Diagnosis
125.720	Atherosclerosis of autologous artery coronary artery bypass graft(s) with unstable angina pectoris	ICD-10-CM	Diagnosis
125.721	Atherosclerosis of autologous artery coronary artery bypass graft(s) with angina pectoris with documented spasm	ICD-10-CM	Diagnosis
125.728	Atherosclerosis of autologous artery coronary artery bypass graft(s) with other forms of angina pectoris	ICD-10-CM	Diagnosis
125.729	Atherosclerosis of autologous artery coronary artery bypass graft(s) with unspecified angina pectoris	ICD-10-CM	Diagnosis
125.730	Atherosclerosis of nonautologous biological coronary artery bypass graft(s) with unstable angina pectoris	ICD-10-CM	Diagnosis
125.731	Atherosclerosis of nonautologous biological coronary artery bypass graft(s) with angina pectoris with documented spasm	ICD-10-CM	Diagnosis
125.738	Atherosclerosis of nonautologous biological coronary artery bypass graft(s) with other forms of angina pectoris	ICD-10-CM	Diagnosis
125.739	Atherosclerosis of nonautologous biological coronary artery bypass graft(s) with unspecified angina pectoris	ICD-10-CM	Diagnosis
125.750	Atherosclerosis of native coronary artery of transplanted heart with unstable angina	ICD-10-CM	Diagnosis
125.751	Atherosclerosis of native coronary artery of transplanted heart with angina pectoris with documented spasm	ICD-10-CM	Diagnosis
125.758	Atherosclerosis of native coronary artery of transplanted heart with other forms of angina pectoris	ICD-10-CM	Diagnosis
125.759	Atherosclerosis of native coronary artery of transplanted heart with	ICD-10-CM	Diagnosis
125.760	unspecified angina pectoris Atherosclerosis of bypass graft of coronary artery of transplanted heart with unstable angina	ICD-10-CM	Diagnosis

cder_mpl1r_wp176 Page 54 of 116



Appendix G. List of International Classification of Diseases, Ninth Revision, Clinical Modification (ICD-9-CM), International Classification of Diseases, Tenth Revision, Clinical Modification (ICD-10-CM), and Current Procedural Terminology, Fourth Edition (CPT-4) Codes Used to Define Baseline Characteristics in this Request

Code	Description	Code Type	Code Category
125.761	Atherosclerosis of bypass graft of coronary artery of transplanted heart with	ICD-10-CM	Diagnosis
	angina pectoris with documented spasm		
125.768	Atherosclerosis of bypass graft of coronary artery of transplanted heart with	ICD-10-CM	Diagnosis
	other forms of angina pectoris		
125.769	Atherosclerosis of bypass graft of coronary artery of transplanted heart with	ICD-10-CM	Diagnosis
	unspecified angina pectoris		
125.790	Atherosclerosis of other coronary artery bypass graft(s) with unstable angina	ICD-10-CM	Diagnosis
	pectoris		
125.791	Atherosclerosis of other coronary artery bypass graft(s) with angina pectoris	ICD-10-CM	Diagnosis
	with documented spasm		
125.798	Atherosclerosis of other coronary artery bypass graft(s) with other forms of	ICD-10-CM	Diagnosis
	angina pectoris		
125.799	Atherosclerosis of other coronary artery bypass graft(s) with unspecified	ICD-10-CM	Diagnosis
	angina pectoris		
125.810	Atherosclerosis of coronary artery bypass graft(s) without angina pectoris	ICD-10-CM	Diagnosis
125.811	Atherosclerosis of native coronary artery of transplanted heart without angina	ICD-10-CM	Diagnosis
	pectoris		
125.812	Atherosclerosis of bypass graft of coronary artery of transplanted heart	ICD-10-CM	Diagnosis
	without angina pectoris		
125.82	Chronic total occlusion of coronary artery	ICD-10-CM	Diagnosis
125.83	Coronary atherosclerosis due to lipid rich plaque	ICD-10-CM	Diagnosis
125.84	Coronary atherosclerosis due to calcified coronary lesion	ICD-10-CM	Diagnosis
125.89	Other forms of chronic ischemic heart disease	ICD-10-CM	Diagnosis
125.9	Chronic ischemic heart disease, unspecified	ICD-10-CM	Diagnosis
130.0	Acute nonspecific idiopathic pericarditis	ICD-10-CM	Diagnosis
130.1	Infective pericarditis	ICD-10-CM	Diagnosis
130.8	Other forms of acute pericarditis	ICD-10-CM	Diagnosis
130.9	Acute pericarditis, unspecified	ICD-10-CM	Diagnosis
131.0	Chronic adhesive pericarditis	ICD-10-CM	Diagnosis
131.1	Chronic constrictive pericarditis	ICD-10-CM	Diagnosis
131.2	Hemopericardium, not elsewhere classified	ICD-10-CM	Diagnosis
131.3	Pericardial effusion (noninflammatory)	ICD-10-CM	Diagnosis
131.4	Cardiac tamponade	ICD-10-CM	Diagnosis
131.8	Other specified diseases of pericardium	ICD-10-CM	Diagnosis
131.9	Disease of pericardium, unspecified	ICD-10-CM	Diagnosis
132	Pericarditis in diseases classified elsewhere	ICD-10-CM	Diagnosis
133.0	Acute and subacute infective endocarditis	ICD-10-CM	Diagnosis
133.9	Acute and subacute endocarditis, unspecified	ICD-10-CM	Diagnosis
134.0	Nonrheumatic mitral (valve) insufficiency	ICD-10-CM	Diagnosis
134.1	Nonrheumatic mitral (valve) prolapse	ICD-10-CM	Diagnosis
134.2	Nonrheumatic mitral (valve) stenosis Other nonrheumatic mitral valve disorders	ICD-10-CM	Diagnosis
134.8 134.9		ICD-10-CM ICD-10-CM	Diagnosis
134.9	Nonrheumatic mitral valve disorder, unspecified Nonrheumatic aortic (valve) stenosis	ICD-10-CM	Diagnosis
135.0	Nonrheumatic aortic (valve) insufficiency	ICD-10-CM	Diagnosis Diagnosis
135.1	Nonrheumatic aortic (valve) insufficiency Nonrheumatic aortic (valve) stenosis with insufficiency		Diagnosis
133.2	Montheumatic aortic (vaive) stenosis with insumitiency	ICD-10-CM	Diagnosis

cder_mpl1r_wp176 Page 55 of 116



Appendix G. List of International Classification of Diseases, Ninth Revision, Clinical Modification (ICD-9-CM), International Classification of Diseases, Tenth Revision, Clinical Modification (ICD-10-CM), and Current Procedural Terminology, Fourth Edition (CPT-4) Codes Used to Define Baseline Characteristics in this Request

Code	Description	Code Type	Code Category
135.8	Other nonrheumatic aortic valve disorders	ICD-10-CM	Diagnosis
135.9	Nonrheumatic aortic valve disorder, unspecified	ICD-10-CM	Diagnosis
136.0	Nonrheumatic tricuspid (valve) stenosis	ICD-10-CM	Diagnosis
136.1	Nonrheumatic tricuspid (valve) insufficiency	ICD-10-CM	Diagnosis
136.2	Nonrheumatic tricuspid (valve) stenosis with insufficiency	ICD-10-CM	Diagnosis
136.8	Other nonrheumatic tricuspid valve disorders	ICD-10-CM	Diagnosis
136.9	Nonrheumatic tricuspid valve disorder, unspecified	ICD-10-CM	Diagnosis
137.0	Nonrheumatic pulmonary valve stenosis	ICD-10-CM	Diagnosis
137.1	Nonrheumatic pulmonary valve insufficiency	ICD-10-CM	Diagnosis
137.2	Nonrheumatic pulmonary valve stenosis with insufficiency	ICD-10-CM	Diagnosis
137.8	Other nonrheumatic pulmonary valve disorders	ICD-10-CM	Diagnosis
137.9	Nonrheumatic pulmonary valve disorder, unspecified	ICD-10-CM	Diagnosis
138	Endocarditis, valve unspecified	ICD-10-CM	Diagnosis
139	Endocarditis and heart valve disorders in diseases classified elsewhere	ICD-10-CM	Diagnosis
140.0	Infective myocarditis	ICD-10-CM	Diagnosis
140.1	Isolated myocarditis	ICD-10-CM	Diagnosis
140.8	Other acute myocarditis	ICD-10-CM	Diagnosis
140.9	Acute myocarditis, unspecified	ICD-10-CM	Diagnosis
I41	Myocarditis in diseases classified elsewhere	ICD-10-CM	Diagnosis
142.0	Dilated cardiomyopathy	ICD-10-CM	Diagnosis
142.1	Obstructive hypertrophic cardiomyopathy	ICD-10-CM	Diagnosis
142.2	Other hypertrophic cardiomyopathy	ICD-10-CM	Diagnosis
142.3	Endomyocardial (eosinophilic) disease	ICD-10-CM	Diagnosis
142.4	Endocardial fibroelastosis	ICD-10-CM	Diagnosis
142.5	Other restrictive cardiomyopathy	ICD-10-CM	Diagnosis
142.6	Alcoholic cardiomyopathy	ICD-10-CM	Diagnosis
142.7	Cardiomyopathy due to drug and external agent	ICD-10-CM	Diagnosis
142.8	Other cardiomyopathies	ICD-10-CM	Diagnosis
142.9	Cardiomyopathy, unspecified	ICD-10-CM	Diagnosis
143	Cardiomyopathy in diseases classified elsewhere	ICD-10-CM	Diagnosis
144.0	Atrioventricular block, first degree	ICD-10-CM	Diagnosis
144.1	Atrioventricular block, second degree	ICD-10-CM	Diagnosis
144.2	Atrioventricular block, complete	ICD-10-CM	Diagnosis
144.30	Unspecified atrioventricular block	ICD-10-CM	Diagnosis
144.39	Other atrioventricular block	ICD-10-CM	Diagnosis
144.4	Left anterior fascicular block	ICD-10-CM	Diagnosis
144.5	Left posterior fascicular block	ICD-10-CM	Diagnosis
144.60	Unspecified fascicular block	ICD-10-CM	Diagnosis
144.69	Other fascicular block	ICD-10-CM	Diagnosis
144.7	Left bundle-branch block, unspecified	ICD-10-CM	Diagnosis
145.0	Right fascicular block	ICD-10-CM	Diagnosis
145.10	Unspecified right bundle-branch block	ICD-10-CM	Diagnosis
145.19	Other right bundle-branch block	ICD-10-CM	Diagnosis
145.2	Bifascicular block	ICD-10-CM	Diagnosis
145.3	Trifascicular block	ICD-10-CM	Diagnosis
145.4	Nonspecific intraventricular block	ICD-10-CM	Diagnosis

cder_mpl1r_wp176 Page 56 of 116



Appendix G. List of International Classification of Diseases, Ninth Revision, Clinical Modification (ICD-9-CM), International Classification of Diseases, Tenth Revision, Clinical Modification (ICD-10-CM), and Current Procedural Terminology, Fourth Edition (CPT-4) Codes Used to Define Baseline Characteristics in this Request

Code	Description	Code Type	Code Category
145.5	Other specified heart block	ICD-10-CM	Diagnosis
145.6	Pre-excitation syndrome	ICD-10-CM	Diagnosis
145.81	Long QT syndrome	ICD-10-CM	Diagnosis
145.89	Other specified conduction disorders	ICD-10-CM	Diagnosis
145.9	Conduction disorder, unspecified	ICD-10-CM	Diagnosis
146.2	Cardiac arrest due to underlying cardiac condition	ICD-10-CM	Diagnosis
146.8	Cardiac arrest due to other underlying condition	ICD-10-CM	Diagnosis
146.9	Cardiac arrest, cause unspecified	ICD-10-CM	Diagnosis
147.0	Re-entry ventricular arrhythmia	ICD-10-CM	Diagnosis
147.1	Supraventricular tachycardia	ICD-10-CM	Diagnosis
147.2	Ventricular tachycardia	ICD-10-CM	Diagnosis
147.9	Paroxysmal tachycardia, unspecified	ICD-10-CM	Diagnosis
148.0	Paroxysmal atrial fibrillation	ICD-10-CM	Diagnosis
148.1	Persistent atrial fibrillation	ICD-10-CM	Diagnosis
148.2	Chronic atrial fibrillation	ICD-10-CM	Diagnosis
148.3	Typical atrial flutter	ICD-10-CM	Diagnosis
148.4	Atypical atrial flutter	ICD-10-CM	Diagnosis
148.91	Unspecified atrial fibrillation	ICD-10-CM	Diagnosis
148.92	Unspecified atrial flutter	ICD-10-CM	Diagnosis
149.01	Ventricular fibrillation	ICD-10-CM	Diagnosis
149.02	Ventricular flutter	ICD-10-CM	Diagnosis
149.1	Atrial premature depolarization	ICD-10-CM	Diagnosis
149.2	Junctional premature depolarization	ICD-10-CM	Diagnosis
149.3	Ventricular premature depolarization	ICD-10-CM	Diagnosis
149.40	Unspecified premature depolarization	ICD-10-CM	Diagnosis
149.49	Other premature depolarization	ICD-10-CM	Diagnosis
149.5	Sick sinus syndrome	ICD-10-CM	Diagnosis
149.8	Other specified cardiac arrhythmias	ICD-10-CM	Diagnosis
149.9	Cardiac arrhythmia, unspecified	ICD-10-CM	Diagnosis
150.1	Left ventricular failure, unspecified	ICD-10-CM	Diagnosis
150.20	Unspecified systolic (congestive) heart failure	ICD-10-CM	Diagnosis
150.21	Acute systolic (congestive) heart failure	ICD-10-CM	Diagnosis
150.22	Chronic systolic (congestive) heart failure	ICD-10-CM	Diagnosis
150.23	Acute on chronic systolic (congestive) heart failure	ICD-10-CM	Diagnosis
150.30	Unspecified diastolic (congestive) heart failure	ICD-10-CM	Diagnosis
150.31	Acute diastolic (congestive) heart failure	ICD-10-CM	Diagnosis
150.32	Chronic diastolic (congestive) heart failure	ICD-10-CM	Diagnosis
150.33	Acute on chronic diastolic (congestive) heart failure	ICD-10-CM	Diagnosis
150.40	Unspecified combined systolic (congestive) and diastolic (congestive) heart failure	ICD-10-CM	Diagnosis
150.41	Acute combined systolic (congestive) and diastolic (congestive) heart failure	ICD-10-CM	Diagnosis
150.42	Chronic combined systolic (congestive) and diastolic (congestive) heart failure	ICD-10-CM	Diagnosis
150.43	Acute on chronic combined systolic (congestive) and diastolic (congestive) heart failure	ICD-10-CM	Diagnosis
150.810	Right heart failure, unspecified	ICD-10-CM	Diagnosis
	Acute right heart failure	ICD-10-CM	Diagnosis

cder_mpl1r_wp176 Page 57 of 116



Appendix G. List of International Classification of Diseases, Ninth Revision, Clinical Modification (ICD-9-CM), International Classification of Diseases, Tenth Revision, Clinical Modification (ICD-10-CM), and Current Procedural Terminology, Fourth Edition (CPT-4) Codes Used to Define Baseline Characteristics in this Request

Code	Description	Code Type	Code Category
150.812	Chronic right heart failure	ICD-10-CM	Diagnosis
150.813	Acute on chronic right heart failure	ICD-10-CM	Diagnosis
150.814	Right heart failure due to left heart failure	ICD-10-CM	Diagnosis
150.82	Biventricular heart failure	ICD-10-CM	Diagnosis
150.83	High output heart failure	ICD-10-CM	Diagnosis
150.84	End stage heart failure	ICD-10-CM	Diagnosis
150.89	Other heart failure	ICD-10-CM	Diagnosis
150.9	Heart failure, unspecified	ICD-10-CM	Diagnosis
151.0	Cardiac septal defect, acquired	ICD-10-CM	Diagnosis
I51.1	Rupture of chordae tendineae, not elsewhere classified	ICD-10-CM	Diagnosis
151.2	Rupture of papillary muscle, not elsewhere classified	ICD-10-CM	Diagnosis
151.3	Intracardiac thrombosis, not elsewhere classified	ICD-10-CM	Diagnosis
151.4	Myocarditis, unspecified	ICD-10-CM	Diagnosis
151.5	Myocardial degeneration	ICD-10-CM	Diagnosis
151.7	Cardiomegaly	ICD-10-CM	Diagnosis
151.81	Takotsubo syndrome	ICD-10-CM	Diagnosis
151.89	Other ill-defined heart diseases	ICD-10-CM	Diagnosis
151.9	Heart disease, unspecified	ICD-10-CM	Diagnosis
152	Other heart disorders in diseases classified elsewhere	ICD-10-CM	Diagnosis
160.00	Nontraumatic subarachnoid hemorrhage from unspecified carotid siphon and bifurcation	ICD-10-CM	Diagnosis
160.01	Nontraumatic subarachnoid hemorrhage from right carotid siphon and bifurcation	ICD-10-CM	Diagnosis
160.02	Nontraumatic subarachnoid hemorrhage from left carotid siphon and bifurcation	ICD-10-CM	Diagnosis
160.10	Nontraumatic subarachnoid hemorrhage from unspecified middle cerebral artery	ICD-10-CM	Diagnosis
160.11	Nontraumatic subarachnoid hemorrhage from right middle cerebral artery	ICD-10-CM	Diagnosis
160.12	Nontraumatic subarachnoid hemorrhage from left middle cerebral artery	ICD-10-CM	Diagnosis
160.2	Nontraumatic subarachnoid hemorrhage from anterior communicating artery	ICD-10-CM	Diagnosis
160.30	Nontraumatic subarachnoid hemorrhage from unspecified posterior communicating artery	ICD-10-CM	Diagnosis
160.31	Nontraumatic subarachnoid hemorrhage from right posterior communicating artery	ICD-10-CM	Diagnosis
160.32	Nontraumatic subarachnoid hemorrhage from left posterior communicating artery	ICD-10-CM	Diagnosis
160.4	Nontraumatic subarachnoid hemorrhage from basilar artery	ICD-10-CM	Diagnosis
160.50	Nontraumatic subarachnoid hemorrhage from unspecified vertebral artery	ICD-10-CM	Diagnosis
160.51	Nontraumatic subarachnoid hemorrhage from right vertebral artery	ICD-10-CM	Diagnosis
160.52	Nontraumatic subarachnoid hemorrhage from left vertebral artery	ICD-10-CM	Diagnosis
160.6	Nontraumatic subarachnoid hemorrhage from other intracranial arteries	ICD-10-CM	Diagnosis
160.7	Nontraumatic subarachnoid hemorrhage from unspecified intracranial artery	ICD-10-CM	Diagnosis
160.8	Other nontraumatic subarachnoid hemorrhage	ICD-10-CM	Diagnosis
160.9	Nontraumatic subarachnoid hemorrhage, unspecified	ICD-10-CM	Diagnosis
161.0	Nontraumatic intracerebral hemorrhage in hemisphere, subcortical	ICD-10-CM	Diagnosis
161.1	Nontraumatic intracerebral hemorrhage in hemisphere, cortical	ICD-10-CM	Diagnosis

cder_mpl1r_wp176 Page 58 of 116



Appendix G. List of International Classification of Diseases, Ninth Revision, Clinical Modification (ICD-9-CM), International Classification of Diseases, Tenth Revision, Clinical Modification (ICD-10-CM), and Current Procedural Terminology, Fourth Edition (CPT-4) Codes Used to Define Baseline Characteristics in this Request

Code	Description	Code Type	Code Category
161.2	Nontraumatic intracerebral hemorrhage in hemisphere, unspecified	ICD-10-CM	Diagnosis
161.3	Nontraumatic intracerebral hemorrhage in brain stem	ICD-10-CM	Diagnosis
161.4	Nontraumatic intracerebral hemorrhage in cerebellum	ICD-10-CM	Diagnosis
161.5	Nontraumatic intracerebral hemorrhage, intraventricular	ICD-10-CM	Diagnosis
161.6	Nontraumatic intracerebral hemorrhage, multiple localized	ICD-10-CM	Diagnosis
161.8	Other nontraumatic intracerebral hemorrhage	ICD-10-CM	Diagnosis
161.9	Nontraumatic intracerebral hemorrhage, unspecified	ICD-10-CM	Diagnosis
162.00	Nontraumatic subdural hemorrhage, unspecified	ICD-10-CM	Diagnosis
162.01	Nontraumatic acute subdural hemorrhage	ICD-10-CM	Diagnosis
162.02	Nontraumatic subacute subdural hemorrhage	ICD-10-CM	Diagnosis
162.03	Nontraumatic chronic subdural hemorrhage	ICD-10-CM	Diagnosis
162.1	Nontraumatic extradural hemorrhage	ICD-10-CM	Diagnosis
162.9	Nontraumatic intracranial hemorrhage, unspecified	ICD-10-CM	Diagnosis
163.00	Cerebral infarction due to thrombosis of unspecified precerebral artery	ICD-10-CM	Diagnosis
163.011	Cerebral infarction due to thrombosis of right vertebral artery	ICD-10-CM	Diagnosis
163.012	Cerebral infarction due to thrombosis of left vertebral artery	ICD-10-CM	Diagnosis
163.013	Cerebral infarction due to thrombosis of bilateral vertebral arteries	ICD-10-CM	Diagnosis
163.019	Cerebral infarction due to thrombosis of unspecified vertebral artery	ICD-10-CM	Diagnosis
163.02	Cerebral infarction due to thrombosis of basilar artery	ICD-10-CM	Diagnosis
163.031	Cerebral infarction due to thrombosis of right carotid artery	ICD-10-CM	Diagnosis
163.032	Cerebral infarction due to thrombosis of left carotid artery	ICD-10-CM	Diagnosis
163.033	Cerebral infarction due to thrombosis of bilateral carotid arteries	ICD-10-CM	Diagnosis
163.039	Cerebral infarction due to thrombosis of unspecified carotid artery	ICD-10-CM	Diagnosis
163.09	Cerebral infarction due to thrombosis of other precerebral artery	ICD-10-CM	Diagnosis
163.10	Cerebral infarction due to embolism of unspecified precerebral artery	ICD-10-CM	Diagnosis
163.111	Cerebral infarction due to embolism of right vertebral artery	ICD-10-CM	Diagnosis
163.112	Cerebral infarction due to embolism of left vertebral artery	ICD-10-CM	Diagnosis
163.113	Cerebral infarction due to embolism of bilateral vertebral arteries	ICD-10-CM	Diagnosis
163.119	Cerebral infarction due to embolism of unspecified vertebral artery	ICD-10-CM	Diagnosis
163.12	Cerebral infarction due to embolism of basilar artery	ICD-10-CM	Diagnosis
163.131	Cerebral infarction due to embolism of right carotid artery	ICD-10-CM	Diagnosis
163.132	Cerebral infarction due to embolism of left carotid artery	ICD-10-CM	Diagnosis
163.133	Cerebral infarction due to embolism of bilateral carotid arteries	ICD-10-CM	Diagnosis
163.139	Cerebral infarction due to embolism of unspecified carotid artery	ICD-10-CM	Diagnosis
163.19	Cerebral infarction due to embolism of other precerebral artery	ICD-10-CM	Diagnosis
163.20	Cerebral infarction due to unspecified occlusion or stenosis of unspecified	ICD-10-CM	Diagnosis
	precerebral arteries		J
163.211	Cerebral infarction due to unspecified occlusion or stenosis of right vertebral	ICD-10-CM	Diagnosis
	artery		J
163.212	Cerebral infarction due to unspecified occlusion or stenosis of left vertebral	ICD-10-CM	Diagnosis
163.213	Cerebral infarction due to unspecified occlusion or stenosis of bilateral	ICD-10-CM	Diagnosis
	vertebral arteries		- 0 - 2-2
163.219	Cerebral infarction due to unspecified occlusion or stenosis of unspecified	ICD-10-CM	Diagnosis
	vertebral arteries		
163.22	Cerebral infarction due to unspecified occlusion or stenosis of basilar artery	ICD-10-CM	Diagnosis
.00.22	22. 22. aaretien and to unspecimen occidation of stempolis of bushin unterly	.05 10 0.71	-105110313

cder_mpl1r_wp176 Page 59 of 116



Appendix G. List of International Classification of Diseases, Ninth Revision, Clinical Modification (ICD-9-CM), International Classification of Diseases, Tenth Revision, Clinical Modification (ICD-10-CM), and Current Procedural Terminology, Fourth Edition (CPT-4) Codes Used to Define Baseline Characteristics in this Request

Code	Description	Code Type	Code Category
163.231	Cerebral infarction due to unspecified occlusion or stenosis of right carotid	ICD-10-CM	Diagnosis
	arteries		
163.232	Cerebral infarction due to unspecified occlusion or stenosis of left carotid	ICD-10-CM	Diagnosis
	arteries		
163.233	Cerebral infarction due to unspecified occlusion or stenosis of bilateral carotid	ICD-10-CM	Diagnosis
162 220	arteries	ICD 40 CM	Diamonia
163.239	Cerebral infarction due to unspecified occlusion or stenosis of unspecified carotid arteries	ICD-10-CM	Diagnosis
163.29	Cerebral infarction due to unspecified occlusion or stenosis of other	ICD-10-CM	Diagnosis
103.23	precerebral arteries	ICD TO CIVI	Diagnosis
163.30	Cerebral infarction due to thrombosis of unspecified cerebral artery	ICD-10-CM	Diagnosis
163.311	Cerebral infarction due to thrombosis of right middle cerebral artery	ICD-10-CM	Diagnosis
163.312	Cerebral infarction due to thrombosis of left middle cerebral artery	ICD-10-CM	Diagnosis
163.313	Cerebral infarction due to thrombosis of bilateral middle cerebral arteries	ICD-10-CM	Diagnosis
163.319	Cerebral infarction due to thrombosis of unspecified middle cerebral artery	ICD-10-CM	Diagnosis
163.321	Cerebral infarction due to thrombosis of right anterior cerebral artery	ICD-10-CM	Diagnosis
163.322	Cerebral infarction due to thrombosis of left anterior cerebral artery	ICD-10-CM	Diagnosis
163.323	Cerebral infarction due to thrombosis of bilateral anterior cerebral arteries	ICD-10-CM	Diagnosis
163.329	Cerebral infarction due to thrombosis of unspecified anterior cerebral artery	ICD-10-CM	Diagnosis
163.331	Cerebral infarction due to thrombosis of right posterior cerebral artery	ICD-10-CM	Diagnosis
163.332	Cerebral infarction due to thrombosis of left posterior cerebral artery	ICD-10-CM	Diagnosis
163.333	Cerebral infarction to thrombosis of bilateral posterior cerebral arteries	ICD-10-CM	Diagnosis
163.339	Cerebral infarction due to thrombosis of unspecified posterior cerebral artery	ICD-10-CM	Diagnosis
163.341	Cerebral infarction due to thrombosis of right cerebellar artery	ICD-10-CM	Diagnosis
163.342	Cerebral infarction due to thrombosis of left cerebellar artery	ICD-10-CM	Diagnosis
163.343	Cerebral infarction to thrombosis of bilateral cerebellar arteries	ICD-10-CM	Diagnosis
163.349	Cerebral infarction due to thrombosis of unspecified cerebellar artery	ICD-10-CM	Diagnosis
163.39	Cerebral infarction due to thrombosis of other cerebral artery	ICD-10-CM	Diagnosis
163.40 163.411	Cerebral infarction due to embolism of unspecified cerebral artery Cerebral infarction due to embolism of right middle cerebral artery	ICD-10-CM ICD-10-CM	Diagnosis
163.411	Cerebral infarction due to embolism of left middle cerebral artery	ICD-10-CM	Diagnosis Diagnosis
163.413	Cerebral infarction due to embolism of bilateral middle cerebral arteries	ICD-10-CM	Diagnosis
163.419	Cerebral infarction due to embolism of unspecified middle cerebral artery	ICD-10-CM	Diagnosis
163.421	Cerebral infarction due to embolism of right anterior cerebral artery	ICD-10-CM	Diagnosis
163.422	Cerebral infarction due to embolism of left anterior cerebral artery	ICD-10-CM	Diagnosis
163.423	Cerebral infarction due to embolism of bilateral anterior cerebral arteries	ICD-10-CM	Diagnosis
163.429	Cerebral infarction due to embolism of unspecified anterior cerebral artery	ICD-10-CM	Diagnosis
163.431	Cerebral infarction due to embolism of right posterior cerebral artery	ICD-10-CM	Diagnosis
163.432	Cerebral infarction due to embolism of left posterior cerebral artery	ICD-10-CM	Diagnosis
163.433	Cerebral infarction due to embolism of bilateral posterior cerebral arteries	ICD-10-CM	Diagnosis
163.439	Cerebral infarction due to embolism of unspecified posterior cerebral artery	ICD-10-CM	Diagnosis
163.441	Cerebral infarction due to embolism of right cerebellar artery	ICD-10-CM	Diagnosis
163.442	Cerebral infarction due to embolism of left cerebellar artery	ICD-10-CM	Diagnosis
163.443	Cerebral infarction due to embolism of bilateral cerebellar arteries	ICD-10-CM	Diagnosis
163.449	Cerebral infarction due to embolism of unspecified cerebellar artery	ICD-10-CM	Diagnosis
163.49	Cerebral infarction due to embolism of other cerebral artery	ICD-10-CM	Diagnosis

cder_mpl1r_wp176 Page 60 of 116



Appendix G. List of International Classification of Diseases, Ninth Revision, Clinical Modification (ICD-9-CM), International Classification of Diseases, Tenth Revision, Clinical Modification (ICD-10-CM), and Current Procedural Terminology, Fourth Edition (CPT-4) Codes Used to Define Baseline Characteristics in this Request

Code	Description	Code Type	Code Category
163.50	Cerebral infarction due to unspecified occlusion or stenosis of unspecified	ICD-10-CM	Diagnosis
	cerebral artery		
163.511	Cerebral infarction due to unspecified occlusion or stenosis of right middle	ICD-10-CM	Diagnosis
	cerebral artery		
163.512	Cerebral infarction due to unspecified occlusion or stenosis of left middle	ICD-10-CM	Diagnosis
	cerebral artery		
163.513	Cerebral infarction due to unspecified occlusion or stenosis of bilateral middle	ICD-10-CM	Diagnosis
162 540	cerebral arteries	100 40 604	5
163.519	Cerebral infarction due to unspecified occlusion or stenosis of unspecified	ICD-10-CM	Diagnosis
IC2 F21	middle cerebral artery	ICD 10 CM	Diagnosis
163.521	Cerebral infarction due to unspecified occlusion or stenosis of right anterior cerebral artery	ICD-10-CM	Diagnosis
163.522	Cerebral infarction due to unspecified occlusion or stenosis of left anterior	ICD-10-CM	Diagnosis
103.322	cerebral artery	ICD-10-CIVI	Diagnosis
163.523	Cerebral infarction due to unspecified occlusion or stenosis of bilateral	ICD-10-CM	Diagnosis
.00.020	anterior cerebral arteries	102 20 0	2.0800.0
163.529	Cerebral infarction due to unspecified occlusion or stenosis of unspecified	ICD-10-CM	Diagnosis
	anterior cerebral artery		S
163.531	Cerebral infarction due to unspecified occlusion or stenosis of right posterior	ICD-10-CM	Diagnosis
	cerebral artery		
163.532	Cerebral infarction due to unspecified occlusion or stenosis of left posterior	ICD-10-CM	Diagnosis
	cerebral artery		
163.533	Cerebral infarction due to unspecified occlusion or stenosis of bilateral	ICD-10-CM	Diagnosis
	posterior cerebral arteries		
163.539	Cerebral infarction due to unspecified occlusion or stenosis of unspecified	ICD-10-CM	Diagnosis
160 = 44	posterior cerebral artery	100 10 011	
163.541	Cerebral infarction due to unspecified occlusion or stenosis of right cerebellar	ICD-10-CM	Diagnosis
162 542	artery Cerebral infarction due to unspecified occlusion or stenosis of left cerebellar	ICD 10 CM	Diagnosis
163.542	artery	ICD-10-CM	Diagnosis
163.543	Cerebral infarction due to unspecified occlusion or stenosis of bilateral	ICD-10-CM	Diagnosis
103.545	cerebellar arteries	ICD 10 CIVI	Diagnosis
163.549	Cerebral infarction due to unspecified occlusion or stenosis of unspecified	ICD-10-CM	Diagnosis
	cerebellar artery		.0
163.59	Cerebral infarction due to unspecified occlusion or stenosis of other cerebral	ICD-10-CM	Diagnosis
	artery		
163.6	Cerebral infarction due to cerebral venous thrombosis, nonpyogenic	ICD-10-CM	Diagnosis
163.8	Other cerebral infarction	ICD-10-CM	Diagnosis
163.9	Cerebral infarction, unspecified	ICD-10-CM	Diagnosis
165.01	Occlusion and stenosis of right vertebral artery	ICD-10-CM	Diagnosis
165.02	Occlusion and stenosis of left vertebral artery	ICD-10-CM	Diagnosis
165.03	Occlusion and stenosis of bilateral vertebral arteries	ICD-10-CM	Diagnosis
165.09	Occlusion and stenosis of unspecified vertebral artery	ICD-10-CM	Diagnosis
165.1	Occlusion and stenosis of basilar artery	ICD-10-CM	Diagnosis
165.21	Occlusion and stenosis of left caretid artery	ICD-10-CM	Diagnosis
165.22	Occlusion and stenosis of left carotid artery	ICD-10-CM	Diagnosis

cder_mpl1r_wp176 Page 61 of 116



Appendix G. List of International Classification of Diseases, Ninth Revision, Clinical Modification (ICD-9-CM), International Classification of Diseases, Tenth Revision, Clinical Modification (ICD-10-CM), and Current Procedural Terminology, Fourth Edition (CPT-4) Codes Used to Define Baseline Characteristics in this Request

Code	Description	Code Type	Code Category
165.23	Occlusion and stenosis of bilateral carotid arteries	ICD-10-CM	Diagnosis
165.29	Occlusion and stenosis of unspecified carotid artery	ICD-10-CM	Diagnosis
165.8	Occlusion and stenosis of other precerebral arteries	ICD-10-CM	Diagnosis
165.9	Occlusion and stenosis of unspecified precerebral artery	ICD-10-CM	Diagnosis
166.01	Occlusion and stenosis of right middle cerebral artery	ICD-10-CM	Diagnosis
166.02	Occlusion and stenosis of left middle cerebral artery	ICD-10-CM	Diagnosis
166.03	Occlusion and stenosis of bilateral middle cerebral arteries	ICD-10-CM	Diagnosis
166.09	Occlusion and stenosis of unspecified middle cerebral artery	ICD-10-CM	Diagnosis
166.11	Occlusion and stenosis of right anterior cerebral artery	ICD-10-CM	Diagnosis
166.12	Occlusion and stenosis of left anterior cerebral artery	ICD-10-CM	Diagnosis
166.13	Occlusion and stenosis of bilateral anterior cerebral arteries	ICD-10-CM	Diagnosis
166.19	Occlusion and stenosis of unspecified anterior cerebral artery	ICD-10-CM	Diagnosis
166.21	Occlusion and stenosis of right posterior cerebral artery	ICD-10-CM	Diagnosis
166.22	Occlusion and stenosis of left posterior cerebral artery	ICD-10-CM	Diagnosis
166.23	Occlusion and stenosis of bilateral posterior cerebral arteries	ICD-10-CM	Diagnosis
166.29	Occlusion and stenosis of unspecified posterior cerebral artery	ICD-10-CM	Diagnosis
166.3	Occlusion and stenosis of cerebellar arteries	ICD-10-CM	Diagnosis
166.8	Occlusion and stenosis of other cerebral arteries	ICD-10-CM	Diagnosis
166.9	Occlusion and stenosis of unspecified cerebral artery	ICD-10-CM	Diagnosis
167.89	Other cerebrovascular disease	ICD-10-CM	Diagnosis
170.0	Atherosclerosis of aorta	ICD-10-CM	Diagnosis
170.1	Atherosclerosis of renal artery	ICD-10-CM	Diagnosis
170.201	Unspecified atherosclerosis of native arteries of extremities, right leg	ICD-10-CM	Diagnosis
170.202	Unspecified atherosclerosis of native arteries of extremities, left leg	ICD-10-CM	Diagnosis
170.203	Unspecified atherosclerosis of native arteries of extremities, bilateral legs	ICD-10-CM	Diagnosis
170.208	Unspecified atherosclerosis of native arteries of extremities, other extremity	ICD-10-CM	Diagnosis
170.209	Unspecified atherosclerosis of native arteries of extremities, unspecified extremity	ICD-10-CM	Diagnosis
170.211	Atherosclerosis of native arteries of extremities with intermittent claudication, right leg	ICD-10-CM	Diagnosis
170.212	Atherosclerosis of native arteries of extremities with intermittent claudication, left leg	ICD-10-CM	Diagnosis
170.213	Atherosclerosis of native arteries of extremities with intermittent claudication, bilateral legs	ICD-10-CM	Diagnosis
170.218	Atherosclerosis of native arteries of extremities with intermittent claudication, other extremity	ICD-10-CM	Diagnosis
170.219	Atherosclerosis of native arteries of extremities with intermittent claudication, unspecified extremity	ICD-10-CM	Diagnosis
170.221	Atherosclerosis of native arteries of extremities with rest pain, right leg	ICD-10-CM	Diagnosis
170.222	Atherosclerosis of native arteries of extremities with rest pain, left leg	ICD-10-CM	Diagnosis
170.223	Atherosclerosis of native arteries of extremities with rest pain, bilateral legs	ICD-10-CM	Diagnosis
170.228	Atherosclerosis of native arteries of extremities with rest pain, other extremity	ICD-10-CM	Diagnosis
170.229	Atherosclerosis of native arteries of extremities with rest pain, unspecified extremity	ICD-10-CM	Diagnosis
170.231	Atherosclerosis of native arteries of right leg with ulceration of thigh	ICD-10-CM	Diagnosis
170.232	Atherosclerosis of native arteries of right leg with ulceration of calf	ICD-10-CM	Diagnosis

cder_mpl1r_wp176 Page 62 of 116



Appendix G. List of International Classification of Diseases, Ninth Revision, Clinical Modification (ICD-9-CM), International Classification of Diseases, Tenth Revision, Clinical Modification (ICD-10-CM), and Current Procedural Terminology, Fourth Edition (CPT-4) Codes Used to Define Baseline Characteristics in this Request

Code	Description	Code Type	Code Category
170.233	Atherosclerosis of native arteries of right leg with ulceration of ankle	ICD-10-CM	Diagnosis
170.234	Atherosclerosis of native arteries of right leg with ulceration of heel and midfoot	ICD-10-CM	Diagnosis
170.235	Atherosclerosis of native arteries of right leg with ulceration of other part of foot	ICD-10-CM	Diagnosis
170.238	Atherosclerosis of native arteries of right leg with ulceration of other part of lower right leg	ICD-10-CM	Diagnosis
170.239	Atherosclerosis of native arteries of right leg with ulceration of unspecified site	ICD-10-CM	Diagnosis
170.241	Atherosclerosis of native arteries of left leg with ulceration of thigh	ICD-10-CM	Diagnosis
170.242	Atherosclerosis of native arteries of left leg with ulceration of calf	ICD-10-CM	Diagnosis
170.243	Atherosclerosis of native arteries of left leg with ulceration of ankle	ICD-10-CM	Diagnosis
170.244	Atherosclerosis of native arteries of left leg with ulceration of heel and midfoot	ICD-10-CM	Diagnosis
170.245	Atherosclerosis of native arteries of left leg with ulceration of other part of foot	ICD-10-CM	Diagnosis
170.248	Atherosclerosis of native arteries of left leg with ulceration of other part of lower left leg	ICD-10-CM	Diagnosis
170.249	Atherosclerosis of native arteries of left leg with ulceration of unspecified site	ICD-10-CM	Diagnosis
170.25	Atherosclerosis of native arteries of other extremities with ulceration	ICD-10-CM	Diagnosis
170.261	Atherosclerosis of native arteries of extremities with gangrene, right leg	ICD-10-CM	Diagnosis
170.262	Atherosclerosis of native arteries of extremities with gangrene, left leg	ICD-10-CM	Diagnosis
170.263	Atherosclerosis of native arteries of extremities with gangrene, bilateral legs	ICD-10-CM	Diagnosis
170.268	Atherosclerosis of native arteries of extremities with gangrene, other extremity	ICD-10-CM	Diagnosis
170.269	Atherosclerosis of native arteries of extremities with gangrene, unspecified extremity	ICD-10-CM	Diagnosis
170.291	Other atherosclerosis of native arteries of extremities, right leg	ICD-10-CM	Diagnosis
170.292	Other atherosclerosis of native arteries of extremities, left leg	ICD-10-CM	Diagnosis
170.293	Other atherosclerosis of native arteries of extremities, bilateral legs	ICD-10-CM	Diagnosis
170.298	Other atherosclerosis of native arteries of extremities, other extremity	ICD-10-CM	Diagnosis
170.299	Other atherosclerosis of native arteries of extremities, unspecified extremity	ICD-10-CM	Diagnosis
170.301	Unspecified atherosclerosis of unspecified type of bypass graft(s) of the extremities, right leg	ICD-10-CM	Diagnosis
170.302	Unspecified atherosclerosis of unspecified type of bypass graft(s) of the extremities, left leg	ICD-10-CM	Diagnosis
170.303	Unspecified atherosclerosis of unspecified type of bypass graft(s) of the extremities, bilateral legs	ICD-10-CM	Diagnosis
170.308	Unspecified atherosclerosis of unspecified type of bypass graft(s) of the extremities, other extremity	ICD-10-CM	Diagnosis
170.309	Unspecified atherosclerosis of unspecified type of bypass graft(s) of the extremities, unspecified extremity	ICD-10-CM	Diagnosis
170.311	Atherosclerosis of unspecified type of bypass graft(s) of the extremities with intermittent claudication, right leg	ICD-10-CM	Diagnosis
170.312	Atherosclerosis of unspecified type of bypass graft(s) of the extremities with intermittent claudication, left leg	ICD-10-CM	Diagnosis
170.313	Atherosclerosis of unspecified type of bypass graft(s) of the extremities with intermittent claudication, bilateral legs	ICD-10-CM	Diagnosis

cder_mpl1r_wp176 Page 63 of 116



Appendix G. List of International Classification of Diseases, Ninth Revision, Clinical Modification (ICD-9-CM), International Classification of Diseases, Tenth Revision, Clinical Modification (ICD-10-CM), and Current Procedural Terminology, Fourth Edition (CPT-4) Codes Used to Define Baseline Characteristics in this Request

Code	Description	Code Type	Code Category
170.318	Atherosclerosis of unspecified type of bypass graft(s) of the extremities with intermittent claudication, other extremity	ICD-10-CM	Diagnosis
170.319	Atherosclerosis of unspecified type of bypass graft(s) of the extremities with intermittent claudication, unspecified extremity	ICD-10-CM	Diagnosis
170.321	Atherosclerosis of unspecified type of bypass graft(s) of the extremities with rest pain, right leg	ICD-10-CM	Diagnosis
170.322	Atherosclerosis of unspecified type of bypass graft(s) of the extremities with rest pain, left leg	ICD-10-CM	Diagnosis
170.323	Atherosclerosis of unspecified type of bypass graft(s) of the extremities with rest pain, bilateral legs	ICD-10-CM	Diagnosis
170.328	Atherosclerosis of unspecified type of bypass graft(s) of the extremities with rest pain, other extremity	ICD-10-CM	Diagnosis
170.329	Atherosclerosis of unspecified type of bypass graft(s) of the extremities with rest pain, unspecified extremity	ICD-10-CM	Diagnosis
170.331	Atherosclerosis of unspecified type of bypass graft(s) of the right leg with ulceration of thigh	ICD-10-CM	Diagnosis
170.332	Atherosclerosis of unspecified type of bypass graft(s) of the right leg with ulceration of calf	ICD-10-CM	Diagnosis
170.333	Atherosclerosis of unspecified type of bypass graft(s) of the right leg with ulceration of ankle	ICD-10-CM	Diagnosis
170.334	Atherosclerosis of unspecified type of bypass graft(s) of the right leg with ulceration of heel and midfoot	ICD-10-CM	Diagnosis
170.335	Atherosclerosis of unspecified type of bypass graft(s) of the right leg with ulceration of other part of foot	ICD-10-CM	Diagnosis
170.338	Atherosclerosis of unspecified type of bypass graft(s) of the right leg with ulceration of other part of lower leg	ICD-10-CM	Diagnosis
170.339	Atherosclerosis of unspecified type of bypass graft(s) of the right leg with ulceration of unspecified site	ICD-10-CM	Diagnosis
170.341	Atherosclerosis of unspecified type of bypass graft(s) of the left leg with ulceration of thigh	ICD-10-CM	Diagnosis
170.342	Atherosclerosis of unspecified type of bypass graft(s) of the left leg with ulceration of calf	ICD-10-CM	Diagnosis
170.343	Atherosclerosis of unspecified type of bypass graft(s) of the left leg with ulceration of ankle	ICD-10-CM	Diagnosis
170.344	Atherosclerosis of unspecified type of bypass graft(s) of the left leg with ulceration of heel and midfoot	ICD-10-CM	Diagnosis
170.345	Atherosclerosis of unspecified type of bypass graft(s) of the left leg with ulceration of other part of foot	ICD-10-CM	Diagnosis
170.348	Atherosclerosis of unspecified type of bypass graft(s) of the left leg with ulceration of other part of lower leg	ICD-10-CM	Diagnosis
170.349	Atherosclerosis of unspecified type of bypass graft(s) of the left leg with ulceration of unspecified site	ICD-10-CM	Diagnosis
170.35	Atherosclerosis of unspecified type of bypass graft(s) of other extremity with ulceration	ICD-10-CM	Diagnosis
170.361	Atherosclerosis of unspecified type of bypass graft(s) of the extremities with gangrene, right leg	ICD-10-CM	Diagnosis

cder_mpl1r_wp176 Page 64 of 116



Appendix G. List of International Classification of Diseases, Ninth Revision, Clinical Modification (ICD-9-CM), International Classification of Diseases, Tenth Revision, Clinical Modification (ICD-10-CM), and Current Procedural Terminology, Fourth Edition (CPT-4) Codes Used to Define Baseline Characteristics in this Request

Atherosclerosis of unspecified type of bypass graft(s) of the extremities with gangrene, left leg 170.363 Atherosclerosis of unspecified type of bypass graft(s) of the extremities with gangrene, bilateral legs 170.368 Atherosclerosis of unspecified type of bypass graft(s) of the extremities with gangrene, other extremity 170.369 Atherosclerosis of unspecified type of bypass graft(s) of the extremities with gangrene, other extremity 170.369 Atherosclerosis of unspecified type of bypass graft(s) of the extremities with gangrene, unspecified extremity 170.391 Other atherosclerosis of unspecified type of bypass graft(s) of the extremities, ICD-10-CM Diagr left leg 170.392 Other atherosclerosis of unspecified type of bypass graft(s) of the extremities, ICD-10-CM Diagr left leg 170.393 Other atherosclerosis of unspecified type of bypass graft(s) of the extremities, ICD-10-CM Diagr bilateral legs 170.398 Other atherosclerosis of unspecified type of bypass graft(s) of the extremities, ICD-10-CM Diagr other extremity 170.401 Unspecified atherosclerosis of unspecified type of bypass graft(s) of the extremities, ICD-10-CM Diagr unspecified extremity 170.402 Unspecified atherosclerosis of autologous vein bypass graft(s) of the extremities, ICD-10-CM Diagr extremities, left leg 170.403 Unspecified atherosclerosis of autologous vein bypass graft(s) of the ICD-10-CM Diagr extremities, bilateral legs 170.403 Unspecified atherosclerosis of autologous vein bypass graft(s) of the ICD-10-CM Diagr extremities, other extremity 170.409 Unspecified atherosclerosis of autologous vein bypass graft(s) of the ICD-10-CM Diagr extremities, other extremity 170.401 Atherosclerosis of autologous vein bypass graft(s) of the extremities with intermittent claudication, right leg 170.402 Atherosclerosis of autologous vein bypass graft(s) of the extremities with intermittent claudication, bilateral legs 170.413 Atherosclerosis of autologous vein bypass graft(s) of the extremities with intermittent claudication, other extremity 170.	osis
170.363 Atherosclerosis of unspecified type of bypass graft(s) of the extremities with gangrene, bilateral legs 170.368 Atherosclerosis of unspecified type of bypass graft(s) of the extremities with gangrene, other extremity 170.369 Atherosclerosis of unspecified type of bypass graft(s) of the extremities with gangrene, unspecified extremity 170.391 Other atherosclerosis of unspecified type of bypass graft(s) of the extremities, ICD-10-CM 170.392 Other atherosclerosis of unspecified type of bypass graft(s) of the extremities, ICD-10-CM 170.393 Other atherosclerosis of unspecified type of bypass graft(s) of the extremities, ICD-10-CM 170.394 Other atherosclerosis of unspecified type of bypass graft(s) of the extremities, ICD-10-CM 170.395 Other atherosclerosis of unspecified type of bypass graft(s) of the extremities, ICD-10-CM 170.396 Other atherosclerosis of unspecified type of bypass graft(s) of the extremities, ICD-10-CM 170.397 Other atherosclerosis of unspecified type of bypass graft(s) of the extremities, ICD-10-CM 170.398 Other atherosclerosis of unspecified type of bypass graft(s) of the extremities, ICD-10-CM 170.401 Unspecified atherosclerosis of autologous vein bypass graft(s) of the extremities, ICD-10-CM 170.402 Unspecified atherosclerosis of autologous vein bypass graft(s) of the 170.403 Unspecified atherosclerosis of autologous vein bypass graft(s) of the 170.404 Unspecified atherosclerosis of autologous vein bypass graft(s) of the 170.405 Unspecified atherosclerosis of autologous vein bypass graft(s) of the 170.406 Unspecified atherosclerosis of autologous vein bypass graft(s) of the 170.407 Other process of autologous vein bypass graft(s) of the extremities with 170.408 Other process of autologous vein bypass graft(s) of the extremities with 170.410 Other process of autologous vein bypass graft(s) of the extremities with 170.411 Other process of autologous vein bypass graf	
Atherosclerosis of unspecified type of bypass graft(s) of the extremities with gangrene, other extremity 170.369 Atherosclerosis of unspecified type of bypass graft(s) of the extremities with gangrene, unspecified extremity 170.391 Other atherosclerosis of unspecified type of bypass graft(s) of the extremities, iCD-10-CM Diagr right leg 170.392 Other atherosclerosis of unspecified type of bypass graft(s) of the extremities, lCD-10-CM Diagr left leg 170.393 Other atherosclerosis of unspecified type of bypass graft(s) of the extremities, bilateral legs 170.398 Other atherosclerosis of unspecified type of bypass graft(s) of the extremities, other extremity 170.399 Other atherosclerosis of unspecified type of bypass graft(s) of the extremities, other extremity 170.399 Other atherosclerosis of unspecified type of bypass graft(s) of the extremities, unspecified extremity 170.401 Unspecified atherosclerosis of autologous vein bypass graft(s) of the extremities, right leg 170.402 Unspecified atherosclerosis of autologous vein bypass graft(s) of the incomplete extremities, left leg 170.403 Unspecified atherosclerosis of autologous vein bypass graft(s) of the incomplete extremities, left leg 170.408 Unspecified atherosclerosis of autologous vein bypass graft(s) of the incomplete extremities, other extremity 170.409 Unspecified atherosclerosis of autologous vein bypass graft(s) of the incomplete extremities, other extremity 170.411 Atherosclerosis of autologous vein bypass graft(s) of the extremities with intermittent claudication, right leg 170.412 Atherosclerosis of autologous vein bypass graft(s) of the extremities with intermittent claudication, bilateral legs 170.413 Atherosclerosis of autologous vein bypass graft(s) of the extremities with intermittent claudication, other extremity 170.414 Atherosclerosis of autologous vein bypass graft(s) of the extremities with intermittent claudication, other extremity 170.415 Atherosclerosis of autologous vein bypass graft(s) of the extremities with intermittent	osis
I70.369	osis
170.391Other atherosclerosis of unspecified type of bypass graft(s) of the extremities, right legICD-10-CMDiagright leg170.392Other atherosclerosis of unspecified type of bypass graft(s) of the extremities, left legOther atherosclerosis of unspecified type of bypass graft(s) of the extremities, lcD-10-CMDiagright Diagright Dia	osis
I70.392Other atherosclerosis of unspecified type of bypass graft(s) of the extremities, lCD-10-CM pillage left legDiagral left legI70.393Other atherosclerosis of unspecified type of bypass graft(s) of the extremities, billateral legsICD-10-CM pillage pillateral legsI70.398Other atherosclerosis of unspecified type of bypass graft(s) of the extremities, other extremityICD-10-CM pillage points provided points provided pillage points provided points provided pillage points provided pillage points provided points provided points provided points pr	osis
bilateral legs Other atherosclerosis of unspecified type of bypass graft(s) of the extremities, ICD-10-CM Diagr other extremity Other atherosclerosis of unspecified type of bypass graft(s) of the extremities, ICD-10-CM Diagr unspecified extremity Unspecified atherosclerosis of autologous vein bypass graft(s) of the extremities, right leg I70.401 Unspecified atherosclerosis of autologous vein bypass graft(s) of the ECD-10-CM Diagr extremities, left leg I70.402 Unspecified atherosclerosis of autologous vein bypass graft(s) of the ECD-10-CM Diagr extremities, bilateral legs I70.403 Unspecified atherosclerosis of autologous vein bypass graft(s) of the ECD-10-CM Diagr extremities, bilateral legs I70.408 Unspecified atherosclerosis of autologous vein bypass graft(s) of the ECD-10-CM Diagr extremities, unspecified extremity I70.409 Unspecified atherosclerosis of autologous vein bypass graft(s) of the extremities with ECD-10-CM Diagr intermittent claudication, right leg I70.411 Atherosclerosis of autologous vein bypass graft(s) of the extremities with ECD-10-CM Diagr intermittent claudication, left leg I70.412 Atherosclerosis of autologous vein bypass graft(s) of the extremities with intermittent claudication, bilateral legs I70.418 Atherosclerosis of autologous vein bypass graft(s) of the extremities with intermittent claudication, other extremity I70.419 Atherosclerosis of autologous vein bypass graft(s) of the extremities with intermittent claudication, unspecified extremity I70.421 Atherosclerosis of autologous vein bypass graft(s) of the extremities with intermittent claudication, unspecified extremity I70.421 Atherosclerosis of autologous vein bypass graft(s) of the extremities with intermittent claudication, unspecified extremity I70.421 Atherosclerosis of autologous vein bypass graft(s) of the extremities with intermittent claudication, unspecified extremity	osis
other extremity Other atherosclerosis of unspecified type of bypass graft(s) of the extremities, unspecified extremity I70.401 Unspecified atherosclerosis of autologous vein bypass graft(s) of the extremities, right leg I70.402 Unspecified atherosclerosis of autologous vein bypass graft(s) of the extremities, left leg I70.403 Unspecified atherosclerosis of autologous vein bypass graft(s) of the extremities, bilateral legs I70.408 Unspecified atherosclerosis of autologous vein bypass graft(s) of the extremities, other extremity I70.409 Unspecified atherosclerosis of autologous vein bypass graft(s) of the ICD-10-CM Diagrextremities, unspecified extremity I70.411 Atherosclerosis of autologous vein bypass graft(s) of the extremities with intermittent claudication, right leg I70.412 Atherosclerosis of autologous vein bypass graft(s) of the extremities with intermittent claudication, bilateral legs I70.413 Atherosclerosis of autologous vein bypass graft(s) of the extremities with intermittent claudication, bilateral legs I70.418 Atherosclerosis of autologous vein bypass graft(s) of the extremities with intermittent claudication, other extremity I70.419 Atherosclerosis of autologous vein bypass graft(s) of the extremities with intermittent claudication, unspecified extremity I70.421 Atherosclerosis of autologous vein bypass graft(s) of the extremities with intermittent claudication, other extremity I70.421 Atherosclerosis of autologous vein bypass graft(s) of the extremities with intermittent claudication, unspecified extremity I70.421 Atherosclerosis of autologous vein bypass graft(s) of the extremities with intermittent claudication, unspecified extremity	osis
unspecified extremity Unspecified atherosclerosis of autologous vein bypass graft(s) of the extremities, right leg 170.402 Unspecified atherosclerosis of autologous vein bypass graft(s) of the extremities, left leg 170.403 Unspecified atherosclerosis of autologous vein bypass graft(s) of the extremities, bilateral legs 170.408 Unspecified atherosclerosis of autologous vein bypass graft(s) of the extremities, other extremity 170.409 Unspecified atherosclerosis of autologous vein bypass graft(s) of the extremities, unspecified extremity 170.411 Atherosclerosis of autologous vein bypass graft(s) of the extremities with intermittent claudication, right leg 170.412 Atherosclerosis of autologous vein bypass graft(s) of the extremities with intermittent claudication, left leg 170.413 Atherosclerosis of autologous vein bypass graft(s) of the extremities with intermittent claudication, bilateral legs 170.418 Atherosclerosis of autologous vein bypass graft(s) of the extremities with intermittent claudication, other extremity 170.419 Atherosclerosis of autologous vein bypass graft(s) of the extremities with intermittent claudication, unspecified extremity 170.421 Atherosclerosis of autologous vein bypass graft(s) of the extremities with intermittent claudication, other extremity 170.421 Atherosclerosis of autologous vein bypass graft(s) of the extremities with intermittent claudication, other extremity 170.421 Atherosclerosis of autologous vein bypass graft(s) of the extremities with intermittent claudication, unspecified extremity 170.421 Atherosclerosis of autologous vein bypass graft(s) of the extremities with intermittent claudication, unspecified extremity	osis
extremities, right leg 170.402 Unspecified atherosclerosis of autologous vein bypass graft(s) of the extremities, left leg 170.403 Unspecified atherosclerosis of autologous vein bypass graft(s) of the extremities, bilateral legs 170.408 Unspecified atherosclerosis of autologous vein bypass graft(s) of the extremities, other extremity 170.409 Unspecified atherosclerosis of autologous vein bypass graft(s) of the extremities, unspecified extremity 170.411 Atherosclerosis of autologous vein bypass graft(s) of the extremities with intermittent claudication, right leg 170.412 Atherosclerosis of autologous vein bypass graft(s) of the extremities with intermittent claudication, left leg 170.413 Atherosclerosis of autologous vein bypass graft(s) of the extremities with intermittent claudication, bilateral legs 170.418 Atherosclerosis of autologous vein bypass graft(s) of the extremities with intermittent claudication, other extremity 170.419 Atherosclerosis of autologous vein bypass graft(s) of the extremities with intermittent claudication, unspecified extremity 170.421 Atherosclerosis of autologous vein bypass graft(s) of the extremities with intermittent claudication, other extremity 170.421 Atherosclerosis of autologous vein bypass graft(s) of the extremities with intermittent claudication, unspecified extremity 170.421 Atherosclerosis of autologous vein bypass graft(s) of the extremities with rest intermittent claudication, unspecified extremity 170.421 Atherosclerosis of autologous vein bypass graft(s) of the extremities with rest intermittent claudication, unspecified extremity	osis
170.402 Unspecified atherosclerosis of autologous vein bypass graft(s) of the extremities, left leg 170.403 Unspecified atherosclerosis of autologous vein bypass graft(s) of the extremities, bilateral legs 170.408 Unspecified atherosclerosis of autologous vein bypass graft(s) of the extremities, other extremity 170.409 Unspecified atherosclerosis of autologous vein bypass graft(s) of the extremities, unspecified extremity 170.411 Atherosclerosis of autologous vein bypass graft(s) of the extremities with intermittent claudication, right leg 170.412 Atherosclerosis of autologous vein bypass graft(s) of the extremities with intermittent claudication, left leg 170.413 Atherosclerosis of autologous vein bypass graft(s) of the extremities with intermittent claudication, bilateral legs 170.418 Atherosclerosis of autologous vein bypass graft(s) of the extremities with intermittent claudication, other extremity 170.419 Atherosclerosis of autologous vein bypass graft(s) of the extremities with intermittent claudication, unspecified extremity 170.421 Atherosclerosis of autologous vein bypass graft(s) of the extremities with rest 1CD-10-CM Diagratic Diagratic Diagratic 1CD-10-CM Diagratic Diagratic Diagratic 170.419 Atherosclerosis of autologous vein bypass graft(s) of the extremities with intermittent claudication, unspecified extremity 170.421 Atherosclerosis of autologous vein bypass graft(s) of the extremities with rest 1CD-10-CM Diagratic 1CD-10-CM Diagra	osis
Unspecified atherosclerosis of autologous vein bypass graft(s) of the extremities, bilateral legs 170.408 Unspecified atherosclerosis of autologous vein bypass graft(s) of the extremities, other extremity 170.409 Unspecified atherosclerosis of autologous vein bypass graft(s) of the extremities, unspecified extremity 170.411 Atherosclerosis of autologous vein bypass graft(s) of the extremities with intermittent claudication, right leg 170.412 Atherosclerosis of autologous vein bypass graft(s) of the extremities with intermittent claudication, left leg 170.413 Atherosclerosis of autologous vein bypass graft(s) of the extremities with intermittent claudication, bilateral legs 170.418 Atherosclerosis of autologous vein bypass graft(s) of the extremities with intermittent claudication, other extremity 170.419 Atherosclerosis of autologous vein bypass graft(s) of the extremities with intermittent claudication, unspecified extremity 170.421 Atherosclerosis of autologous vein bypass graft(s) of the extremities with rest ICD-10-CM Diagraftic intermittent claudication, unspecified extremity 170.421 Atherosclerosis of autologous vein bypass graft(s) of the extremities with rest ICD-10-CM Diagraftic intermittent claudication, unspecified extremity	osis
Unspecified atherosclerosis of autologous vein bypass graft(s) of the extremities, other extremity Unspecified atherosclerosis of autologous vein bypass graft(s) of the extremities, unspecified extremity I70.411 Atherosclerosis of autologous vein bypass graft(s) of the extremities with intermittent claudication, right leg I70.412 Atherosclerosis of autologous vein bypass graft(s) of the extremities with intermittent claudication, left leg I70.413 Atherosclerosis of autologous vein bypass graft(s) of the extremities with intermittent claudication, bilateral legs I70.418 Atherosclerosis of autologous vein bypass graft(s) of the extremities with intermittent claudication, other extremity I70.419 Atherosclerosis of autologous vein bypass graft(s) of the extremities with intermittent claudication, unspecified extremity I70.421 Atherosclerosis of autologous vein bypass graft(s) of the extremities with rest ICD-10-CM Diagraftic intermittent claudication, unspecified extremity I70.421 Atherosclerosis of autologous vein bypass graft(s) of the extremities with rest ICD-10-CM Diagraftic intermittent claudication, unspecified extremity	osis
Unspecified atherosclerosis of autologous vein bypass graft(s) of the extremities, unspecified extremity I70.411 Atherosclerosis of autologous vein bypass graft(s) of the extremities with intermittent claudication, right leg I70.412 Atherosclerosis of autologous vein bypass graft(s) of the extremities with intermittent claudication, left leg I70.413 Atherosclerosis of autologous vein bypass graft(s) of the extremities with intermittent claudication, bilateral legs I70.418 Atherosclerosis of autologous vein bypass graft(s) of the extremities with intermittent claudication, other extremity I70.419 Atherosclerosis of autologous vein bypass graft(s) of the extremities with intermittent claudication, unspecified extremity I70.421 Atherosclerosis of autologous vein bypass graft(s) of the extremities with rest ICD-10-CM Diagraft intermittent claudication, unspecified extremity I70.421 Atherosclerosis of autologous vein bypass graft(s) of the extremities with rest ICD-10-CM Diagraft intermittent claudication, unspecified extremity	osis
Atherosclerosis of autologous vein bypass graft(s) of the extremities with intermittent claudication, right leg 170.412 Atherosclerosis of autologous vein bypass graft(s) of the extremities with intermittent claudication, left leg 170.413 Atherosclerosis of autologous vein bypass graft(s) of the extremities with intermittent claudication, bilateral legs 170.418 Atherosclerosis of autologous vein bypass graft(s) of the extremities with intermittent claudication, other extremity 170.419 Atherosclerosis of autologous vein bypass graft(s) of the extremities with intermittent claudication, unspecified extremity 170.421 Atherosclerosis of autologous vein bypass graft(s) of the extremities with rest ICD-10-CM Diagraft intermittent claudication, unspecified extremity 170.421 Atherosclerosis of autologous vein bypass graft(s) of the extremities with rest ICD-10-CM Diagraft intermittent claudication, unspecified extremity	osis
Atherosclerosis of autologous vein bypass graft(s) of the extremities with intermittent claudication, left leg 170.413 Atherosclerosis of autologous vein bypass graft(s) of the extremities with intermittent claudication, bilateral legs 170.418 Atherosclerosis of autologous vein bypass graft(s) of the extremities with intermittent claudication, other extremity 170.419 Atherosclerosis of autologous vein bypass graft(s) of the extremities with intermittent claudication, unspecified extremity 170.421 Atherosclerosis of autologous vein bypass graft(s) of the extremities with rest ICD-10-CM Diagrams.	osis
Atherosclerosis of autologous vein bypass graft(s) of the extremities with intermittent claudication, bilateral legs 170.418 Atherosclerosis of autologous vein bypass graft(s) of the extremities with intermittent claudication, other extremity 170.419 Atherosclerosis of autologous vein bypass graft(s) of the extremities with intermittent claudication, unspecified extremity 170.421 Atherosclerosis of autologous vein bypass graft(s) of the extremities with rest ICD-10-CM Diagrams.	osis
170.418 Atherosclerosis of autologous vein bypass graft(s) of the extremities with intermittent claudication, other extremity 170.419 Atherosclerosis of autologous vein bypass graft(s) of the extremities with intermittent claudication, unspecified extremity 170.421 Atherosclerosis of autologous vein bypass graft(s) of the extremities with rest ICD-10-CM Diagrams.	osis
 Atherosclerosis of autologous vein bypass graft(s) of the extremities with intermittent claudication, unspecified extremity Atherosclerosis of autologous vein bypass graft(s) of the extremities with rest ICD-10-CM Diagram 	osis
170.421 Atherosclerosis of autologous vein bypass graft(s) of the extremities with rest ICD-10-CM Diagram	osis
pain, right leg	osis
170.422 Atherosclerosis of autologous vein bypass graft(s) of the extremities with rest ICD-10-CM Diagrapain, left leg	osis
170.423 Atherosclerosis of autologous vein bypass graft(s) of the extremities with rest ICD-10-CM Diagrapain, bilateral legs	
170.428 Atherosclerosis of autologous vein bypass graft(s) of the extremities with rest ICD-10-CM Diagrapain, other extremity	osis

cder_mpl1r_wp176 Page 65 of 116



Appendix G. List of International Classification of Diseases, Ninth Revision, Clinical Modification (ICD-9-CM), International Classification of Diseases, Tenth Revision, Clinical Modification (ICD-10-CM), and Current Procedural Terminology, Fourth Edition (CPT-4) Codes Used to Define Baseline Characteristics in this Request

Code	Description	Code Type	Code Category
170.429	Atherosclerosis of autologous vein bypass graft(s) of the extremities with rest	ICD-10-CM	Diagnosis
	pain, unspecified extremity		
170.431	Atherosclerosis of autologous vein bypass graft(s) of the right leg with	ICD-10-CM	Diagnosis
	ulceration of thigh		
170.432	Atherosclerosis of autologous vein bypass graft(s) of the right leg with	ICD-10-CM	Diagnosis
	ulceration of calf		
170.433	Atherosclerosis of autologous vein bypass graft(s) of the right leg with	ICD-10-CM	Diagnosis
	ulceration of ankle		
170.434	Atherosclerosis of autologous vein bypass graft(s) of the right leg with	ICD-10-CM	Diagnosis
	ulceration of heel and midfoot		
170.435	Atherosclerosis of autologous vein bypass graft(s) of the right leg with	ICD-10-CM	Diagnosis
	ulceration of other part of foot		
170.438	Atherosclerosis of autologous vein bypass graft(s) of the right leg with	ICD-10-CM	Diagnosis
	ulceration of other part of lower leg		
170.439	Atherosclerosis of autologous vein bypass graft(s) of the right leg with	ICD-10-CM	Diagnosis
	ulceration of unspecified site		•
170.441	Atherosclerosis of autologous vein bypass graft(s) of the left leg with	ICD-10-CM	Diagnosis
	ulceration of thigh		•
170.442	Atherosclerosis of autologous vein bypass graft(s) of the left leg with	ICD-10-CM	Diagnosis
	ulceration of calf		J
170.443	Atherosclerosis of autologous vein bypass graft(s) of the left leg with	ICD-10-CM	Diagnosis
	ulceration of ankle		J
170.444	Atherosclerosis of autologous vein bypass graft(s) of the left leg with	ICD-10-CM	Diagnosis
	ulceration of heel and midfoot		
170.445	Atherosclerosis of autologous vein bypass graft(s) of the left leg with	ICD-10-CM	Diagnosis
	ulceration of other part of foot		- 10011011
170.448	Atherosclerosis of autologous vein bypass graft(s) of the left leg with	ICD-10-CM	Diagnosis
	ulceration of other part of lower leg		- 10011011
170.449	Atherosclerosis of autologous vein bypass graft(s) of the left leg with	ICD-10-CM	Diagnosis
	ulceration of unspecified site		- 10011011
170.45	Atherosclerosis of autologous vein bypass graft(s) of other extremity with	ICD-10-CM	Diagnosis
	ulceration	.02 20 0	2148.100.0
170.461	Atherosclerosis of autologous vein bypass graft(s) of the extremities with	ICD-10-CM	Diagnosis
7,01,101	gangrene, right leg	100 10 011	2106110313
170.462	Atherosclerosis of autologous vein bypass graft(s) of the extremities with	ICD-10-CM	Diagnosis
., 0. 102	gangrene, left leg	100 10 011	2106110313
170.463	Atherosclerosis of autologous vein bypass graft(s) of the extremities with	ICD-10-CM	Diagnosis
170.403	gangrene, bilateral legs	100 10 0111	Diagnosis
170.468	Atherosclerosis of autologous vein bypass graft(s) of the extremities with	ICD-10-CM	Diagnosis
170.400	gangrene, other extremity	ICD-10-CIVI	Diagnosis
170.469	Atherosclerosis of autologous vein bypass graft(s) of the extremities with	ICD-10-CM	Diagnosis
170.403	gangrene, unspecified extremity	ICD-TO-CIAI	Diagnosis
170.491	Other atherosclerosis of autologous vein bypass graft(s) of the extremities,	ICD-10-CM	Diagnosis
170.431	right leg	1CD-10-CIAI	Diagnosis
170.492	Other atherosclerosis of autologous vein bypass graft(s) of the extremities, left	ICD_10 CN4	Diagnosis
170.492		ICD-TO-CIAI	niagiiusis
	leg		

cder_mpl1r_wp176 Page 66 of 116



Appendix G. List of International Classification of Diseases, Ninth Revision, Clinical Modification (ICD-9-CM), International Classification of Diseases, Tenth Revision, Clinical Modification (ICD-10-CM), and Current Procedural Terminology, Fourth Edition (CPT-4) Codes Used to Define Baseline Characteristics in this Request

Code	Description	Code Type	Code Category
170.493	Other atherosclerosis of autologous vein bypass graft(s) of the extremities,	ICD-10-CM	Diagnosis
	bilateral legs		
170.498	Other atherosclerosis of autologous vein bypass graft(s) of the extremities,	ICD-10-CM	Diagnosis
	other extremity		
170.499	Other atherosclerosis of autologous vein bypass graft(s) of the extremities,	ICD-10-CM	Diagnosis
	unspecified extremity		
170.501	Unspecified atherosclerosis of nonautologous biological bypass graft(s) of the	ICD-10-CM	Diagnosis
	extremities, right leg		
170.502	Unspecified atherosclerosis of nonautologous biological bypass graft(s) of the	ICD-10-CM	Diagnosis
	extremities, left leg		
170.503	Unspecified atherosclerosis of nonautologous biological bypass graft(s) of the	ICD-10-CM	Diagnosis
	extremities, bilateral legs		
170.508	Unspecified atherosclerosis of nonautologous biological bypass graft(s) of the	ICD-10-CM	Diagnosis
	extremities, other extremity		
170.509	Unspecified atherosclerosis of nonautologous biological bypass graft(s) of the	ICD-10-CM	Diagnosis
170 544	extremities, unspecified extremity	100 10 011	5.
170.511	Atherosclerosis of nonautologous biological bypass graft(s) of the extremities	ICD-10-CM	Diagnosis
170 542	with intermittent claudication, right leg	100 10 014	Diamania
170.512	Atherosclerosis of nonautologous biological bypass graft(s) of the extremities	ICD-10-CM	Diagnosis
170 512	with intermittent claudication, left leg	ICD 10 CM	Diamania
170.513	Atherosclerosis of nonautologous biological bypass graft(s) of the extremities	ICD-10-CM	Diagnosis
170 510	with intermittent claudication, bilateral legs	ICD 10 CM	Diagnosis
170.518	Atherosclerosis of nonautologous biological bypass graft(s) of the extremities with intermittent claudication, other extremity	ICD-10-CM	Diagnosis
170.519	Atherosclerosis of nonautologous biological bypass graft(s) of the extremities	ICD-10-CM	Diagnosis
170.519	with intermittent claudication, unspecified extremity	ICD-10-CIVI	Diagnosis
170.521	Atherosclerosis of nonautologous biological bypass graft(s) of the extremities	ICD-10-CM	Diagnosis
170.321	with rest pain, right leg	ICD-10-CIVI	Diagnosis
170.522	Atherosclerosis of nonautologous biological bypass graft(s) of the extremities	ICD-10-CM	Diagnosis
170.522	with rest pain, left leg	ICD-10-CIVI	Diagnosis
170.523	Atherosclerosis of nonautologous biological bypass graft(s) of the extremities	ICD-10-CM	Diagnosis
170.525	with rest pain, bilateral legs	ICD TO CIVI	Diagnosis
170.528	Atherosclerosis of nonautologous biological bypass graft(s) of the extremities	ICD-10-CM	Diagnosis
170.520	with rest pain, other extremity	100 10 011	2106110313
170.529	Atherosclerosis of nonautologous biological bypass graft(s) of the extremities	ICD-10-CM	Diagnosis
	with rest pain, unspecified extremity		
170.531	Atherosclerosis of nonautologous biological bypass graft(s) of the right leg	ICD-10-CM	Diagnosis
	with ulceration of thigh		J
170.532	Atherosclerosis of nonautologous biological bypass graft(s) of the right leg	ICD-10-CM	Diagnosis
	with ulceration of calf		o .
170.533	Atherosclerosis of nonautologous biological bypass graft(s) of the right leg	ICD-10-CM	Diagnosis
	with ulceration of ankle		-
170.534	Atherosclerosis of nonautologous biological bypass graft(s) of the right leg	ICD-10-CM	Diagnosis
	with ulceration of heel and midfoot		-
170.535	Atherosclerosis of nonautologous biological bypass graft(s) of the right leg	ICD-10-CM	Diagnosis
	with ulceration of other part of foot		

cder_mpl1r_wp176 Page 67 of 116



Appendix G. List of International Classification of Diseases, Ninth Revision, Clinical Modification (ICD-9-CM), International Classification of Diseases, Tenth Revision, Clinical Modification (ICD-10-CM), and Current Procedural Terminology, Fourth Edition (CPT-4) Codes Used to Define Baseline Characteristics in this Request

Code	Description	Code Type	Code Category
170.538	Atherosclerosis of nonautologous biological bypass graft(s) of the right leg	ICD-10-CM	Diagnosis
	with ulceration of other part of lower leg		
170.539	Atherosclerosis of nonautologous biological bypass graft(s) of the right leg	ICD-10-CM	Diagnosis
	with ulceration of unspecified site		
170.541	Atherosclerosis of nonautologous biological bypass graft(s) of the left leg with	ICD-10-CM	Diagnosis
	ulceration of thigh		
170.542	Atherosclerosis of nonautologous biological bypass graft(s) of the left leg with	ICD-10-CM	Diagnosis
	ulceration of calf		
170.543	Atherosclerosis of nonautologous biological bypass graft(s) of the left leg with	ICD-10-CM	Diagnosis
	ulceration of ankle		
170.544	Atherosclerosis of nonautologous biological bypass graft(s) of the left leg with	ICD-10-CM	Diagnosis
	ulceration of heel and midfoot		
170.545	Atherosclerosis of nonautologous biological bypass graft(s) of the left leg with	ICD-10-CM	Diagnosis
	ulceration of other part of foot		
170.548	Atherosclerosis of nonautologous biological bypass graft(s) of the left leg with	ICD-10-CM	Diagnosis
	ulceration of other part of lower leg		
170.549	Atherosclerosis of nonautologous biological bypass graft(s) of the left leg with	ICD-10-CM	Diagnosis
	ulceration of unspecified site		
170.55	Atherosclerosis of nonautologous biological bypass graft(s) of other extremity	ICD-10-CM	Diagnosis
	with ulceration		
170.561	Atherosclerosis of nonautologous biological bypass graft(s) of the extremities	ICD-10-CM	Diagnosis
	with gangrene, right leg		
170.562	Atherosclerosis of nonautologous biological bypass graft(s) of the extremities	ICD-10-CM	Diagnosis
	with gangrene, left leg		_
170.563	Atherosclerosis of nonautologous biological bypass graft(s) of the extremities	ICD-10-CM	Diagnosis
	with gangrene, bilateral legs		
170.568	Atherosclerosis of nonautologous biological bypass graft(s) of the extremities	ICD-10-CM	Diagnosis
	with gangrene, other extremity		
170.569	Atherosclerosis of nonautologous biological bypass graft(s) of the extremities	ICD-10-CM	Diagnosis
	with gangrene, unspecified extremity		
170.591	Other atherosclerosis of nonautologous biological bypass graft(s) of the	ICD-10-CM	Diagnosis
	extremities, right leg		
170.592	Other atherosclerosis of nonautologous biological bypass graft(s) of the	ICD-10-CM	Diagnosis
	extremities, left leg		•
170.593	Other atherosclerosis of nonautologous biological bypass graft(s) of the	ICD-10-CM	Diagnosis
	extremities, bilateral legs		•
170.598	Other atherosclerosis of nonautologous biological bypass graft(s) of the	ICD-10-CM	Diagnosis
	extremities, other extremity		J
170.599	Other atherosclerosis of nonautologous biological bypass graft(s) of the	ICD-10-CM	Diagnosis
	extremities, unspecified extremity		J
170.601	Unspecified atherosclerosis of nonbiological bypass graft(s) of the extremities,	ICD-10-CM	Diagnosis
	right leg		.0
170.602	Unspecified atherosclerosis of nonbiological bypass graft(s) of the extremities,	ICD-10-CM	Diagnosis
-	left leg		5
170.603	Unspecified atherosclerosis of nonbiological bypass graft(s) of the extremities,	ICD-10-CM	Diagnosis
	bilateral legs		
	wildter at 1egs		

cder_mpl1r_wp176 Page 68 of 116



Appendix G. List of International Classification of Diseases, Ninth Revision, Clinical Modification (ICD-9-CM), International Classification of Diseases, Tenth Revision, Clinical Modification (ICD-10-CM), and Current Procedural Terminology, Fourth Edition (CPT-4) Codes Used to Define Baseline Characteristics in this Request

Code	Description	Code Type	Code Category
170.608	Unspecified atherosclerosis of nonbiological bypass graft(s) of the extremities,	ICD-10-CM	Diagnosis
	other extremity		
170.609	Unspecified atherosclerosis of nonbiological bypass graft(s) of the extremities,	ICD-10-CM	Diagnosis
	unspecified extremity		
170.611	Atherosclerosis of nonbiological bypass graft(s) of the extremities with	ICD-10-CM	Diagnosis
	intermittent claudication, right leg		
170.612	Atherosclerosis of nonbiological bypass graft(s) of the extremities with	ICD-10-CM	Diagnosis
	intermittent claudication, left leg		
170.613	Atherosclerosis of nonbiological bypass graft(s) of the extremities with	ICD-10-CM	Diagnosis
	intermittent claudication, bilateral legs		
170.618	Atherosclerosis of nonbiological bypass graft(s) of the extremities with	ICD-10-CM	Diagnosis
	intermittent claudication, other extremity		
170.619	Atherosclerosis of nonbiological bypass graft(s) of the extremities with	ICD-10-CM	Diagnosis
	intermittent claudication, unspecified extremity		
170.621	Atherosclerosis of nonbiological bypass graft(s) of the extremities with rest	ICD-10-CM	Diagnosis
	pain, right leg		
170.622	Atherosclerosis of nonbiological bypass graft(s) of the extremities with rest	ICD-10-CM	Diagnosis
	pain, left leg		
170.623	Atherosclerosis of nonbiological bypass graft(s) of the extremities with rest	ICD-10-CM	Diagnosis
	pain, bilateral legs		
170.628	Atherosclerosis of nonbiological bypass graft(s) of the extremities with rest	ICD-10-CM	Diagnosis
	pain, other extremity		
170.629	Atherosclerosis of nonbiological bypass graft(s) of the extremities with rest	ICD-10-CM	Diagnosis
	pain, unspecified extremity		
170.631	Atherosclerosis of nonbiological bypass graft(s) of the right leg with ulceration	ICD-10-CM	Diagnosis
	of thigh		
170.632	Atherosclerosis of nonbiological bypass graft(s) of the right leg with ulceration	ICD-10-CM	Diagnosis
	of calf		
170.633	Atherosclerosis of nonbiological bypass graft(s) of the right leg with ulceration	ICD-10-CM	Diagnosis
	of ankle		
170.634	Atherosclerosis of nonbiological bypass graft(s) of the right leg with ulceration	ICD-10-CM	Diagnosis
	of heel and midfoot		
170.635	Atherosclerosis of nonbiological bypass graft(s) of the right leg with ulceration	ICD-10-CM	Diagnosis
	of other part of foot		
170.638	Atherosclerosis of nonbiological bypass graft(s) of the right leg with ulceration	ICD-10-CM	Diagnosis
	of other part of lower leg		
170.639	Atherosclerosis of nonbiological bypass graft(s) of the right leg with ulceration	ICD-10-CM	Diagnosis
	of unspecified site		
170.641	Atherosclerosis of nonbiological bypass graft(s) of the left leg with ulceration	ICD-10-CM	Diagnosis
	of thigh		
170.642	Atherosclerosis of nonbiological bypass graft(s) of the left leg with ulceration	ICD-10-CM	Diagnosis
	of calf		
170.643	Atherosclerosis of nonbiological bypass graft(s) of the left leg with ulceration	ICD-10-CM	Diagnosis
	of ankle		
170.644	Atherosclerosis of nonbiological bypass graft(s) of the left leg with ulceration	ICD-10-CM	Diagnosis
	of heel and midfoot		

cder_mpl1r_wp176 Page 69 of 116



Appendix G. List of International Classification of Diseases, Ninth Revision, Clinical Modification (ICD-9-CM), International Classification of Diseases, Tenth Revision, Clinical Modification (ICD-10-CM), and Current Procedural Terminology, Fourth Edition (CPT-4) Codes Used to Define Baseline Characteristics in this Request

Code	Description	Code Type	Code Category
170.645	Atherosclerosis of nonbiological bypass graft(s) of the left leg with ulceration	ICD-10-CM	Diagnosis
	of other part of foot		
170.648	Atherosclerosis of nonbiological bypass graft(s) of the left leg with ulceration	ICD-10-CM	Diagnosis
	of other part of lower leg		
170.649	Atherosclerosis of nonbiological bypass graft(s) of the left leg with ulceration	ICD-10-CM	Diagnosis
	of unspecified site		
170.65	Atherosclerosis of nonbiological bypass graft(s) of other extremity with	ICD-10-CM	Diagnosis
	ulceration		
170.661	Atherosclerosis of nonbiological bypass graft(s) of the extremities with	ICD-10-CM	Diagnosis
	gangrene, right leg		
170.662	Atherosclerosis of nonbiological bypass graft(s) of the extremities with	ICD-10-CM	Diagnosis
	gangrene, left leg		
170.663	Atherosclerosis of nonbiological bypass graft(s) of the extremities with	ICD-10-CM	Diagnosis
	gangrene, bilateral legs		
170.668	Atherosclerosis of nonbiological bypass graft(s) of the extremities with	ICD-10-CM	Diagnosis
	gangrene, other extremity		
170.669	Atherosclerosis of nonbiological bypass graft(s) of the extremities with	ICD-10-CM	Diagnosis
	gangrene, unspecified extremity		
170.691	Other atherosclerosis of nonbiological bypass graft(s) of the extremities, right	ICD-10-CM	Diagnosis
	leg		
170.692	Other atherosclerosis of nonbiological bypass graft(s) of the extremities, left	ICD-10-CM	Diagnosis
	leg		
170.693	Other atherosclerosis of nonbiological bypass graft(s) of the extremities,	ICD-10-CM	Diagnosis
	bilateral legs		_
170.698	Other atherosclerosis of nonbiological bypass graft(s) of the extremities, other	ICD-10-CM	Diagnosis
	extremity		
170.699	Other atherosclerosis of nonbiological bypass graft(s) of the extremities,	ICD-10-CM	Diagnosis
	unspecified extremity		
170.701	Unspecified atherosclerosis of other type of bypass graft(s) of the extremities,	ICD-10-CM	Diagnosis
	right leg		
170.702	Unspecified atherosclerosis of other type of bypass graft(s) of the extremities,	ICD-10-CM	Diagnosis
	left leg		-
170.703	Unspecified atherosclerosis of other type of bypass graft(s) of the extremities,	ICD-10-CM	Diagnosis
	bilateral legs		-
170.708	Unspecified atherosclerosis of other type of bypass graft(s) of the extremities,	ICD-10-CM	Diagnosis
	other extremity		•
170.709	Unspecified atherosclerosis of other type of bypass graft(s) of the extremities,	ICD-10-CM	Diagnosis
	unspecified extremity		-
170.711	Atherosclerosis of other type of bypass graft(s) of the extremities with	ICD-10-CM	Diagnosis
_	intermittent claudication, right leg		G
170.712	Atherosclerosis of other type of bypass graft(s) of the extremities with	ICD-10-CM	Diagnosis
	intermittent claudication, left leg		
170.713	Atherosclerosis of other type of bypass graft(s) of the extremities with	ICD-10-CM	Diagnosis
10	intermittent claudication, bilateral legs		= .000010
170.718	Atherosclerosis of other type of bypass graft(s) of the extremities with	ICD-10-CM	Diagnosis
10	intermittent claudication, other extremity		= .000010

cder_mpl1r_wp176 Page 70 of 116



Appendix G. List of International Classification of Diseases, Ninth Revision, Clinical Modification (ICD-9-CM), International Classification of Diseases, Tenth Revision, Clinical Modification (ICD-10-CM), and Current Procedural Terminology, Fourth Edition (CPT-4) Codes Used to Define Baseline Characteristics in this Request

Code	Description	Code Type	Code Category
170.719	Atherosclerosis of other type of bypass graft(s) of the extremities with	ICD-10-CM	Diagnosis
	intermittent claudication, unspecified extremity		
170.721	Atherosclerosis of other type of bypass graft(s) of the extremities with rest	ICD-10-CM	Diagnosis
	pain, right leg		
170.722	Atherosclerosis of other type of bypass graft(s) of the extremities with rest	ICD-10-CM	Diagnosis
	pain, left leg		
170.723	Atherosclerosis of other type of bypass graft(s) of the extremities with rest	ICD-10-CM	Diagnosis
	pain, bilateral legs		
170.728	Atherosclerosis of other type of bypass graft(s) of the extremities with rest	ICD-10-CM	Diagnosis
	pain, other extremity		
170.729	Atherosclerosis of other type of bypass graft(s) of the extremities with rest	ICD-10-CM	Diagnosis
	pain, unspecified extremity		
170.731	Atherosclerosis of other type of bypass graft(s) of the right leg with ulceration	ICD-10-CM	Diagnosis
	of thigh		
170.732	Atherosclerosis of other type of bypass graft(s) of the right leg with ulceration	ICD-10-CM	Diagnosis
	of calf		
170.733	Atherosclerosis of other type of bypass graft(s) of the right leg with ulceration	ICD-10-CM	Diagnosis
	of ankle		
170.734	Atherosclerosis of other type of bypass graft(s) of the right leg with ulceration	ICD-10-CM	Diagnosis
	of heel and midfoot		
170.735	Atherosclerosis of other type of bypass graft(s) of the right leg with ulceration	ICD-10-CM	Diagnosis
	of other part of foot		
170.738	Atherosclerosis of other type of bypass graft(s) of the right leg with ulceration	ICD-10-CM	Diagnosis
	of other part of lower leg		
170.739	Atherosclerosis of other type of bypass graft(s) of the right leg with ulceration	ICD-10-CM	Diagnosis
	of unspecified site		
170.741	Atherosclerosis of other type of bypass graft(s) of the left leg with ulceration of	ICD-10-CM	Diagnosis
	thigh		
170.742	Atherosclerosis of other type of bypass graft(s) of the left leg with ulceration of	ICD-10-CM	Diagnosis
	calf		
170.743	Atherosclerosis of other type of bypass graft(s) of the left leg with ulceration of	ICD-10-CM	Diagnosis
	ankle		
170.744	Atherosclerosis of other type of bypass graft(s) of the left leg with ulceration of	ICD-10-CM	Diagnosis
	heel and midfoot		
170.745	Atherosclerosis of other type of bypass graft(s) of the left leg with ulceration of	ICD-10-CM	Diagnosis
	other part of foot		
170.748	Atherosclerosis of other type of bypass graft(s) of the left leg with ulceration of	ICD-10-CM	Diagnosis
	other part of lower leg		
170.749	Atherosclerosis of other type of bypass graft(s) of the left leg with ulceration of	ICD-10-CM	Diagnosis
	unspecified site		
170.75	Atherosclerosis of other type of bypass graft(s) of other extremity with	ICD-10-CM	Diagnosis
	ulceration		
170.761	Atherosclerosis of other type of bypass graft(s) of the extremities with	ICD-10-CM	Diagnosis
	gangrene, right leg		
170.762	gangrene, right leg Atherosclerosis of other type of bypass graft(s) of the extremities with	ICD-10-CM	Diagnosis

cder_mpl1r_wp176 Page 71 of 116



Appendix G. List of International Classification of Diseases, Ninth Revision, Clinical Modification (ICD-9-CM), International Classification of Diseases, Tenth Revision, Clinical Modification (ICD-10-CM), and Current Procedural Terminology, Fourth Edition (CPT-4) Codes Used to Define Baseline Characteristics in this Request

Code	Description	Code Type	Code Category
170.763	Atherosclerosis of other type of bypass graft(s) of the extremities with gangrene, bilateral legs	ICD-10-CM	Diagnosis
170.768	Atherosclerosis of other type of bypass graft(s) of the extremities with gangrene, other extremity	ICD-10-CM	Diagnosis
170.769	Atherosclerosis of other type of bypass graft(s) of the extremities with gangrene, unspecified extremity	ICD-10-CM	Diagnosis
170.791	Other atherosclerosis of other type of bypass graft(s) of the extremities, right leg	ICD-10-CM	Diagnosis
170.792	Other atherosclerosis of other type of bypass graft(s) of the extremities, left leg	ICD-10-CM	Diagnosis
170.793	Other atherosclerosis of other type of bypass graft(s) of the extremities, bilateral legs	ICD-10-CM	Diagnosis
170.798	Other atherosclerosis of other type of bypass graft(s) of the extremities, other extremity	ICD-10-CM	Diagnosis
170.799	Other atherosclerosis of other type of bypass graft(s) of the extremities, unspecified extremity	ICD-10-CM	Diagnosis
170.8	Atherosclerosis of other arteries	ICD-10-CM	Diagnosis
170.90	Unspecified atherosclerosis	ICD-10-CM	Diagnosis
170.91	Generalized atherosclerosis	ICD-10-CM	Diagnosis
170.92	Chronic total occlusion of artery of the extremities	ICD-10-CM	Diagnosis
197.0	Postcardiotomy syndrome	ICD-10-CM	Diagnosis
197.110	Postprocedural cardiac insufficiency following cardiac surgery	ICD-10-CM	Diagnosis
197.111	Postprocedural cardiac insufficiency following other surgery	ICD-10-CM	Diagnosis
197.120	Postprocedural cardiac arrest following cardiac surgery	ICD-10-CM	Diagnosis
197.121	Postprocedural cardiac arrest following other surgery	ICD-10-CM	Diagnosis
197.130	Postprocedural heart failure following cardiac surgery	ICD-10-CM	Diagnosis
197.131	Postprocedural heart failure following other surgery	ICD-10-CM	Diagnosis
197.190	Other postprocedural cardiac functional disturbances following cardiac surgery	ICD-10-CM	Diagnosis
197.191	Other postprocedural cardiac functional disturbances following other surgery	ICD-10-CM	Diagnosis
M32.11	Endocarditis in systemic lupus erythematosus	ICD-10-CM	Diagnosis
M32.12	Pericarditis in systemic lupus erythematosus	ICD-10-CM	Diagnosis
R00.1	Bradycardia, unspecified	ICD-10-CM	Diagnosis
T82.211A	Breakdown (mechanical) of coronary artery bypass graft, initial encounter	ICD-10-CM	Diagnosis
T82.212A	Displacement of coronary artery bypass graft, initial encounter	ICD-10-CM	Diagnosis
T82.213A	Leakage of coronary artery bypass graft, initial encounter	ICD-10-CM	Diagnosis
T82.218A	Other mechanical complication of coronary artery bypass graft, initial encounter	ICD-10-CM	Diagnosis
Z95.1	Presence of aortocoronary bypass graft	ICD-10-CM	Diagnosis
Z95.5	Presence of coronary angioplasty implant and graft	ICD-10-CM	Diagnosis
Z98.61	Coronary angioplasty status	ICD-10-CM	Diagnosis
	Corneal Abrasion		
918.1	Superficial injury of cornea	ICD-9-CM	Diagnosis
S05.00XA	Injury of conjunctiva and corneal abrasion without foreign body, unspecified eye, initial encounter	ICD-10-CM	Diagnosis
S05.01XA	Injury of conjunctiva and corneal abrasion without foreign body, right eye, initial encounter	ICD-10-CM	Diagnosis

cder_mpl1r_wp176 Page 72 of 116



Appendix G. List of International Classification of Diseases, Ninth Revision, Clinical Modification (ICD-9-CM), International Classification of Diseases, Tenth Revision, Clinical Modification (ICD-10-CM), and Current Procedural Terminology, Fourth Edition (CPT-4) Codes Used to Define Baseline Characteristics in this Request

Code	Description	Code Type	Code Category
S05.02XA	Injury of conjunctiva and corneal abrasion without foreign body, left eye,	ICD-10-CM	Diagnosis
	initial encounter		
006 E1	Corneal Graft Machanical complication due to corneal graft	ICD 0 CM	Diagnosis
996.51 T85.318A	Mechanical complication due to corneal graft Breakdown (mechanical) of other ocular prosthetic devices, implants and	ICD-9-CM	Diagnosis Diagnosis
103.310A	grafts, initial encounter	ICD-10-CM	Diagnosis
T85.328A	Displacement of other ocular prosthetic devices, implants and grafts, initial	ICD-10-CM	Diagnosis
105.5207	encounter	ICD TO CIVI	Diagnosis
T85.398A	Other mechanical complication of other ocular prosthetic devices, implants	ICD-10-CM	Diagnosis
	and grafts, initial encounter		3
T86.840	Corneal transplant rejection	ICD-10-CM	Diagnosis
T86.841	Corneal transplant failure	ICD-10-CM	Diagnosis
	Diabetes		
249.00	Secondary diabetes mellitus without mention of complication, not stated as	ICD-9-CM	Diagnosis
	uncontrolled, or unspecified		
249.01	Secondary diabetes mellitus without mention of complication, uncontrolled	ICD-9-CM	Diagnosis
249.10	Secondary diabetes mellitus with ketoacidosis, not stated as uncontrolled, or	ICD-9-CM	Diagnosis
240 11	unspecified	ICD O CM	Diamaria
249.11 249.20	Secondary diabetes mellitus with hyporosmolarity, not stated as uncontrolled	ICD-9-CM	Diagnosis
249.20	Secondary diabetes mellitus with hyperosmolarity, not stated as uncontrolled, or unspecified	ICD-9-CIVI	Diagnosis
249.21	Secondary diabetes mellitus with hyperosmolarity, uncontrolled	ICD-9-CM	Diagnosis
249.30	Secondary diabetes mellitus with other coma, not stated as uncontrolled, or unspecified	ICD-9-CM	Diagnosis
249.31	Secondary diabetes mellitus with other coma, uncontrolled	ICD-9-CM	Diagnosis
249.40	Secondary diabetes mellitus with renal manifestations, not stated as uncontrolled, or unspecified	ICD-9-CM	Diagnosis
249.41	Secondary diabetes mellitus with renal manifestations, uncontrolled	ICD-9-CM	Diagnosis
249.50	Secondary diabetes mellitus with ophthalmic manifestations, not stated as uncontrolled, or unspecified	ICD-9-CM	Diagnosis
249.51	Secondary diabetes mellitus with ophthalmic manifestations, uncontrolled	ICD-9-CM	Diagnosis
249.60	Secondary diabetes mellitus with neurological manifestations, not stated as uncontrolled, or unspecified	ICD-9-CM	Diagnosis
249.61	Secondary diabetes mellitus with neurological manifestations, uncontrolled	ICD-9-CM	Diagnosis
249.70	Secondary diabetes mellitus with peripheral circulatory disorders, not stated as uncontrolled, or unspecified	ICD-9-CM	Diagnosis
249.71	Secondary diabetes mellitus with peripheral circulatory disorders,	ICD-9-CM	Diagnosis
249.80	Secondary diabetes mellitus with other specified manifestations, not stated as	ICD-9-CM	Diagnosis
249.81	Secondary diabetes mellitus with other specified manifestations, uncontrolled	ICD-9-CM	Diagnosis
249.90	Secondary diabetes mellitus with unspecified complication, not stated as uncontrolled, or unspecified	ICD-9-CM	Diagnosis
249.91	Secondary diabetes mellitus with unspecified complication, uncontrolled	ICD-9-CM	Diagnosis
366.41	Diabetic cataract	ICD-9-CM	Diagnosis
E08.00	Diabetes mellitus due to underlying condition with hyperosmolarity without nonketotic hyperglycemic-hyperosmolar coma (NKHHC)	ICD-10-CM	Diagnosis
E08.01	Diabetes mellitus due to underlying condition with hyperosmolarity with coma	ICD-10-CM	Diagnosis

cder_mpl1r_wp176 Page 73 of 116



Appendix G. List of International Classification of Diseases, Ninth Revision, Clinical Modification (ICD-9-CM), International Classification of Diseases, Tenth Revision, Clinical Modification (ICD-10-CM), and Current Procedural Terminology, Fourth Edition (CPT-4) Codes Used to Define Baseline Characteristics in this Request

Code	Description	Code Type	Code Category
E08.10	Diabetes mellitus due to underlying condition with ketoacidosis without coma	ICD-10-CM	Diagnosis
E08.11	Diabetes mellitus due to underlying condition with ketoacidosis with coma	ICD-10-CM	Diagnosis
E08.21	Diabetes mellitus due to underlying condition with diabetic nephropathy	ICD-10-CM	Diagnosis
E08.22	Diabetes mellitus due to underlying condition with diabetic chronic kidney disease	ICD-10-CM	Diagnosis
E08.29	Diabetes mellitus due to underlying condition with other diabetic kidney complication	ICD-10-CM	Diagnosis
E08.311	Diabetes mellitus due to underlying condition with unspecified diabetic retinopathy with macular edema	ICD-10-CM	Diagnosis
E08.319	Diabetes mellitus due to underlying condition with unspecified diabetic retinopathy without macular edema	ICD-10-CM	Diagnosis
E08.3211	Diabetes mellitus due to underlying condition with mild nonproliferative diabetic retinopathy with macular edema, right eye	ICD-10-CM	Diagnosis
E08.3212	Diabetes mellitus due to underlying condition with mild nonproliferative diabetic retinopathy with macular edema, left eye	ICD-10-CM	Diagnosis
E08.3213	Diabetes mellitus due to underlying condition with mild nonproliferative diabetic retinopathy with macular edema, bilateral	ICD-10-CM	Diagnosis
E08.3219	Diabetes mellitus due to underlying condition with mild nonproliferative diabetic retinopathy with macular edema, unspecified eye	ICD-10-CM	Diagnosis
E08.3291	Diabetes mellitus due to underlying condition with mild nonproliferative diabetic retinopathy without macular edema, right eye	ICD-10-CM	Diagnosis
E08.3292	Diabetes mellitus due to underlying condition with mild nonproliferative diabetic retinopathy without macular edema, left eye	ICD-10-CM	Diagnosis
E08.3293	Diabetes mellitus due to underlying condition with mild nonproliferative diabetic retinopathy without macular edema, bilateral	ICD-10-CM	Diagnosis
E08.3299	Diabetes mellitus due to underlying condition with mild nonproliferative diabetic retinopathy without macular edema, unspecified eye	ICD-10-CM	Diagnosis
E08.3311	Diabetes mellitus due to underlying condition with moderate nonproliferative diabetic retinopathy with macular edema, right eye	ICD-10-CM	Diagnosis
E08.3312	Diabetes mellitus due to underlying condition with moderate nonproliferative diabetic retinopathy with macular edema, left eye	ICD-10-CM	Diagnosis
E08.3313	Diabetes mellitus due to underlying condition with moderate nonproliferative diabetic retinopathy with macular edema, bilateral	ICD-10-CM	Diagnosis
E08.3319	Diabetes mellitus due to underlying condition with moderate nonproliferative diabetic retinopathy with macular edema, unspecified eye	ICD-10-CM	Diagnosis
E08.3391	Diabetes mellitus due to underlying condition with moderate nonproliferative diabetic retinopathy without macular edema, right eye	ICD-10-CM	Diagnosis
E08.3392	Diabetes mellitus due to underlying condition with moderate nonproliferative diabetic retinopathy without macular edema, left eye	ICD-10-CM	Diagnosis
E08.3393	Diabetes mellitus due to underlying condition with moderate nonproliferative diabetic retinopathy without macular edema, bilateral	ICD-10-CM	Diagnosis
E08.3399	Diabetes mellitus due to underlying condition with moderate nonproliferative diabetic retinopathy without macular edema, unspecified eye	ICD-10-CM	Diagnosis
E08.3411	Diabetes mellitus due to underlying condition with severe nonproliferative diabetic retinopathy with macular edema, right eye	ICD-10-CM	Diagnosis

cder_mpl1r_wp176 Page 74 of 116



Appendix G. List of International Classification of Diseases, Ninth Revision, Clinical Modification (ICD-9-CM), International Classification of Diseases, Tenth Revision, Clinical Modification (ICD-10-CM), and Current Procedural Terminology, Fourth Edition (CPT-4) Codes Used to Define Baseline Characteristics in this Request

Code	Description	Code Type	Code Category
E08.3412	Diabetes mellitus due to underlying condition with severe nonproliferative	ICD-10-CM	Diagnosis
	diabetic retinopathy with macular edema, left eye		
E08.3413	Diabetes mellitus due to underlying condition with severe nonproliferative	ICD-10-CM	Diagnosis
	diabetic retinopathy with macular edema, bilateral		
E08.3419	Diabetes mellitus due to underlying condition with severe nonproliferative	ICD-10-CM	Diagnosis
	diabetic retinopathy with macular edema, unspecified eye		
E08.3491	Diabetes mellitus due to underlying condition with severe nonproliferative	ICD-10-CM	Diagnosis
	diabetic retinopathy without macular edema, right eye		
E08.3492	Diabetes mellitus due to underlying condition with severe nonproliferative	ICD-10-CM	Diagnosis
	diabetic retinopathy without macular edema, left eye		
E08.3493	Diabetes mellitus due to underlying condition with severe nonproliferative	ICD-10-CM	Diagnosis
	diabetic retinopathy without macular edema, bilateral		
E08.3499	Diabetes mellitus due to underlying condition with severe nonproliferative	ICD-10-CM	Diagnosis
	diabetic retinopathy without macular edema, unspecified eye		
E08.3511	Diabetes mellitus due to underlying condition with proliferative diabetic	ICD-10-CM	Diagnosis
	retinopathy with macular edema, right eye		
E08.3512	Diabetes mellitus due to underlying condition with proliferative diabetic	ICD-10-CM	Diagnosis
	retinopathy with macular edema, left eye		
E08.3513	Diabetes mellitus due to underlying condition with proliferative diabetic	ICD-10-CM	Diagnosis
	retinopathy with macular edema, bilateral		
E08.3519	Diabetes mellitus due to underlying condition with proliferative diabetic	ICD-10-CM	Diagnosis
	retinopathy with macular edema, unspecified eye		
E08.3521	Diabetes mellitus due to underlying condition with proliferative diabetic	ICD-10-CM	Diagnosis
	retinopathy with traction retinal detachment involving the macula, right eye		
E08.3522	Diabetes mellitus due to underlying condition with proliferative diabetic	ICD-10-CM	Diagnosis
	retinopathy with traction retinal detachment involving the macula, left eye		
E08.3523	Diabetes mellitus due to underlying condition with proliferative diabetic	ICD-10-CM	Diagnosis
	retinopathy with traction retinal detachment involving the macula, bilateral		
E08.3529	Diabetes mellitus due to underlying condition with proliferative diabetic	ICD-10-CM	Diagnosis
	retinopathy with traction retinal detachment involving the macula, unspecified		
	eye		
E08.3531	Diabetes mellitus due to underlying condition with proliferative diabetic	ICD-10-CM	Diagnosis
	retinopathy with traction retinal detachment not involving the macula, right		
	eye		
E08.3532	Diabetes mellitus due to underlying condition with proliferative diabetic	ICD-10-CM	Diagnosis
	retinopathy with traction retinal detachment not involving the macula, left eye		
E08.3533	Diabetes mellitus due to underlying condition with proliferative diabetic	ICD-10-CM	Diagnosis
	retinopathy with traction retinal detachment not involving the macula,		
	bilateral		
E08.3539	Diabetes mellitus due to underlying condition with proliferative diabetic	ICD-10-CM	Diagnosis
	retinopathy with traction retinal detachment not involving the macula,		
	unspecified eye		
E08.3541	Diabetes mellitus due to underlying condition with proliferative diabetic	ICD-10-CM	Diagnosis
	retinopathy with combined traction retinal detachment and rhegmatogenous		
	retinal detachment, right eye		

cder_mpl1r_wp176 Page 75 of 116



Appendix G. List of International Classification of Diseases, Ninth Revision, Clinical Modification (ICD-9-CM), International Classification of Diseases, Tenth Revision, Clinical Modification (ICD-10-CM), and Current Procedural Terminology, Fourth Edition (CPT-4) Codes Used to Define Baseline Characteristics in this Request

Code	Description	Code Type	Code Category
E08.3542	Diabetes mellitus due to underlying condition with proliferative diabetic	ICD-10-CM	Diagnosis
	retinopathy with combined traction retinal detachment and rhegmatogenous		
	retinal detachment, left eye		
E08.3543	Diabetes mellitus due to underlying condition with proliferative diabetic	ICD-10-CM	Diagnosis
	retinopathy with combined traction retinal detachment and rhegmatogenous		
	retinal detachment, bilateral		
E08.3549	Diabetes mellitus due to underlying condition with proliferative diabetic	ICD-10-CM	Diagnosis
	retinopathy with combined traction retinal detachment and rhegmatogenous		
	retinal detachment, unspecified eye		
E08.3551	Diabetes mellitus due to underlying condition with stable proliferative diabetic	ICD-10-CM	Diagnosis
	retinopathy, right eye		
E08.3552	Diabetes mellitus due to underlying condition with stable proliferative diabetic	ICD-10-CM	Diagnosis
	retinopathy, left eye		
E08.3553	Diabetes mellitus due to underlying condition with stable proliferative diabetic	ICD-10-CM	Diagnosis
	retinopathy, bilateral		
E08.3559	Diabetes mellitus due to underlying condition with stable proliferative diabetic	ICD-10-CM	Diagnosis
500 2504	retinopathy, unspecified eye	100 40 604	5
E08.3591	Diabetes mellitus due to underlying condition with proliferative diabetic	ICD-10-CM	Diagnosis
F00 2F02	retinopathy without macular edema, right eye	ICD 40 CM	Diamania
E08.3592	Diabetes mellitus due to underlying condition with proliferative diabetic	ICD-10-CM	Diagnosis
EU0 3EU3	retinopathy without macular edema, left eye	ICD 10 CM	Diagnosis
E08.3593	Diabetes mellitus due to underlying condition with proliferative diabetic retinopathy without macular edema, bilateral	ICD-10-CM	Diagnosis
E08.3599	Diabetes mellitus due to underlying condition with proliferative diabetic	ICD-10-CM	Diagnosis
LU0.3333	retinopathy without macular edema, unspecified eye	ICD-10-CIVI	Diagnosis
E08.36	Diabetes mellitus due to underlying condition with diabetic cataract	ICD-10-CM	Diagnosis
E08.37X1	Diabetes mellitus due to underlying condition with diabetic macular edema,	ICD-10-CM	Diagnosis
L00.577.1	resolved following treatment, right eye	ICD TO CIVI	Diagnosis
E08.37X2	Diabetes mellitus due to underlying condition with diabetic macular edema,	ICD-10-CM	Diagnosis
200.077.2	resolved following treatment, left eye	105 10 0111	5146116313
E08.37X3	Diabetes mellitus due to underlying condition with diabetic macular edema,	ICD-10-CM	Diagnosis
	resolved following treatment, bilateral		- 128.100.10
E08.37X9	Diabetes mellitus due to underlying condition with diabetic macular edema,	ICD-10-CM	Diagnosis
	resolved following treatment, unspecified eye		J
E08.39	Diabetes mellitus due to underlying condition with other diabetic ophthalmic	ICD-10-CM	Diagnosis
	complication		
E08.40	Diabetes mellitus due to underlying condition with diabetic neuropathy,	ICD-10-CM	Diagnosis
	unspecified		
E08.41	Diabetes mellitus due to underlying condition with diabetic mononeuropathy	ICD-10-CM	Diagnosis
E08.42	Diabetes mellitus due to underlying condition with diabetic polyneuropathy	ICD-10-CM	Diagnosis
E08.43	Diabetes mellitus due to underlying condition with diabetic autonomic	ICD-10-CM	Diagnosis
	(poly)neuropathy		
E08.44	Diabetes mellitus due to underlying condition with diabetic amyotrophy	ICD-10-CM	Diagnosis
E08.49	Diabetes mellitus due to underlying condition with other diabetic neurological	ICD-10-CM	Diagnosis
	complication		

cder_mpl1r_wp176 Page 76 of 116



Appendix G. List of International Classification of Diseases, Ninth Revision, Clinical Modification (ICD-9-CM), International Classification of Diseases, Tenth Revision, Clinical Modification (ICD-10-CM), and Current Procedural Terminology, Fourth Edition (CPT-4) Codes Used to Define Baseline Characteristics in this Request

Code	Description	Code Type	Code Category
E08.51	Diabetes mellitus due to underlying condition with diabetic peripheral	ICD-10-CM	Diagnosis
	angiopathy without gangrene		
E08.52	Diabetes mellitus due to underlying condition with diabetic peripheral	ICD-10-CM	Diagnosis
	angiopathy with gangrene		
E08.59	Diabetes mellitus due to underlying condition with other circulatory	ICD-10-CM	Diagnosis
	complications		
E08.610	Diabetes mellitus due to underlying condition with diabetic neuropathic	ICD-10-CM	Diagnosis
	arthropathy		
E08.618	Diabetes mellitus due to underlying condition with other diabetic arthropathy	ICD-10-CM	Diagnosis
E08.620	Diabetes mellitus due to underlying condition with diabetic dermatitis	ICD-10-CM	Diagnosis
E08.621	Diabetes mellitus due to underlying condition with foot ulcer	ICD-10-CM	Diagnosis
E08.622	Diabetes mellitus due to underlying condition with other skin ulcer	ICD-10-CM	Diagnosis
E08.628	Diabetes mellitus due to underlying condition with other skin complications	ICD-10-CM	Diagnosis
E08.630	Diabetes mellitus due to underlying condition with periodontal disease	ICD-10-CM	Diagnosis
E08.638	Diabetes mellitus due to underlying condition with other oral complications	ICD-10-CM	Diagnosis
E08.641	Diabetes mellitus due to underlying condition with hypoglycemia with coma	ICD-10-CM	Diagnosis
E08.649	Diabetes mellitus due to underlying condition with hypoglycemia without	ICD-10-CM	Diagnosis
	coma		
E08.65	Diabetes mellitus due to underlying condition with hyperglycemia	ICD-10-CM	Diagnosis
E08.69	Diabetes mellitus due to underlying condition with other specified	ICD-10-CM	Diagnosis
	complication		
E08.8	Diabetes mellitus due to underlying condition with unspecified complications	ICD-10-CM	Diagnosis
E08.9	Diabetes mellitus due to underlying condition without complications	ICD-10-CM	Diagnosis
E09.00	Drug or chemical induced diabetes mellitus with hyperosmolarity without	ICD-10-CM	Diagnosis
	nonketotic hyperglycemic-hyperosmolar coma (NKHHC)		
E09.01	Drug or chemical induced diabetes mellitus with hyperosmolarity with coma	ICD-10-CM	Diagnosis
E09.10	Drug or chemical induced diabetes mellitus with ketoacidosis without coma	ICD-10-CM	Diagnosis
E09.11	Drug or chemical induced diabetes mellitus with ketoacidosis with coma	ICD-10-CM	Diagnosis
E09.21	Drug or chemical induced diabetes mellitus with diabetic nephropathy	ICD-10-CM	Diagnosis
E09.22	Drug or chemical induced diabetes mellitus with diabetic chronic kidney	ICD-10-CM	Diagnosis
	disease		
E09.29	Drug or chemical induced diabetes mellitus with other diabetic kidney	ICD-10-CM	Diagnosis
	complication		•
E09.311	Drug or chemical induced diabetes mellitus with unspecified diabetic	ICD-10-CM	Diagnosis
	retinopathy with macular edema		J
E09.319	Drug or chemical induced diabetes mellitus with unspecified diabetic	ICD-10-CM	Diagnosis
	retinopathy without macular edema		J
E09.3211	Drug or chemical induced diabetes mellitus with mild nonproliferative diabetic	ICD-10-CM	Diagnosis
	retinopathy with macular edema, right eye		- 128.15
E09.3212	Drug or chemical induced diabetes mellitus with mild nonproliferative diabetic	ICD-10-CM	Diagnosis
200.0222	retinopathy with macular edema, left eye	.02 20 0	2108.100.0
E09.3213	Drug or chemical induced diabetes mellitus with mild nonproliferative diabetic	ICD-10-CM	Diagnosis
_05.5215	retinopathy with macular edema, bilateral	.55 10 0111	2145116313
E09.3219	Drug or chemical induced diabetes mellitus with mild nonproliferative diabetic	ICD-10-CM	Diagnosis
_05.5215	retinopathy with macular edema, unspecified eye	.55 10 0111	- 105110313
	realized by with indealar eachia, unspecified cyc		

cder_mpl1r_wp176 Page 77 of 116



Appendix G. List of International Classification of Diseases, Ninth Revision, Clinical Modification (ICD-9-CM), International Classification of Diseases, Tenth Revision, Clinical Modification (ICD-10-CM), and Current Procedural Terminology, Fourth Edition (CPT-4) Codes Used to Define Baseline Characteristics in this Request

Code	Description	Code Type	Code Category
E09.3291	Drug or chemical induced diabetes mellitus with mild nonproliferative diabetic		Diagnosis
	retinopathy without macular edema, right eye		.0
E09.3292	Drug or chemical induced diabetes mellitus with mild nonproliferative diabetic	ICD-10-CM	Diagnosis
	retinopathy without macular edema, left eye	.02 20 0	2.0000.0
E09.3293	Drug or chemical induced diabetes mellitus with mild nonproliferative diabetic	ICD-10-CM	Diagnosis
203.3233	retinopathy without macular edema, bilateral	100 10 0141	Diagnosis
E09.3299	Drug or chemical induced diabetes mellitus with mild nonproliferative diabetic	ICD-10-CM	Diagnosis
L03.3233	retinopathy without macular edema, unspecified eye	ICD-10-CIVI	Diagnosis
E09.3311	Drug or chemical induced diabetes mellitus with moderate nonproliferative	ICD-10-CM	Diagnosis
609.3311	diabetic retinopathy with macular edema, right eye	ICD-10-CIVI	Diagnosis
F00 2212		ICD 10 CM	Diagnosis
E09.3312	Drug or chemical induced diabetes mellitus with moderate nonproliferative	ICD-10-CM	Diagnosis
F00 2242	diabetic retinopathy with macular edema, left eye	ICD 40 CN4	Diagnasia
E09.3313	Drug or chemical induced diabetes mellitus with moderate nonproliferative	ICD-10-CM	Diagnosis
500 0040	diabetic retinopathy with macular edema, bilateral	100 10 011	
E09.3319	Drug or chemical induced diabetes mellitus with moderate nonproliferative	ICD-10-CM	Diagnosis
	diabetic retinopathy with macular edema, unspecified eye		
E09.3391	Drug or chemical induced diabetes mellitus with moderate nonproliferative	ICD-10-CM	Diagnosis
	diabetic retinopathy without macular edema, right eye		
E09.3392	Drug or chemical induced diabetes mellitus with moderate nonproliferative	ICD-10-CM	Diagnosis
	diabetic retinopathy without macular edema, left eye		
E09.3393	Drug or chemical induced diabetes mellitus with moderate nonproliferative	ICD-10-CM	Diagnosis
	diabetic retinopathy without macular edema, bilateral		
E09.3399	Drug or chemical induced diabetes mellitus with moderate nonproliferative	ICD-10-CM	Diagnosis
	diabetic retinopathy without macular edema, unspecified eye		
E09.3411	Drug or chemical induced diabetes mellitus with severe nonproliferative	ICD-10-CM	Diagnosis
	diabetic retinopathy with macular edema, right eye		
E09.3412	Drug or chemical induced diabetes mellitus with severe nonproliferative	ICD-10-CM	Diagnosis
	diabetic retinopathy with macular edema, left eye		
E09.3413	Drug or chemical induced diabetes mellitus with severe nonproliferative	ICD-10-CM	Diagnosis
	diabetic retinopathy with macular edema, bilateral		
E09.3419	Drug or chemical induced diabetes mellitus with severe nonproliferative	ICD-10-CM	Diagnosis
	diabetic retinopathy with macular edema, unspecified eye		
E09.3491	Drug or chemical induced diabetes mellitus with severe nonproliferative	ICD-10-CM	Diagnosis
	diabetic retinopathy without macular edema, right eye		
E09.3492	Drug or chemical induced diabetes mellitus with severe nonproliferative	ICD-10-CM	Diagnosis
	diabetic retinopathy without macular edema, left eye		
E09.3493	Drug or chemical induced diabetes mellitus with severe nonproliferative	ICD-10-CM	Diagnosis
	diabetic retinopathy without macular edema, bilateral		
E09.3499	Drug or chemical induced diabetes mellitus with severe nonproliferative	ICD-10-CM	Diagnosis
	diabetic retinopathy without macular edema, unspecified eye		
E09.3511	Drug or chemical induced diabetes mellitus with proliferative diabetic	ICD-10-CM	Diagnosis
	retinopathy with macular edema, right eye		
E09.3512	Drug or chemical induced diabetes mellitus with proliferative diabetic	ICD-10-CM	Diagnosis
	retinopathy with macular edema, left eye		_
E09.3513	Drug or chemical induced diabetes mellitus with proliferative diabetic	ICD-10-CM	Diagnosis
	retinopathy with macular edema, bilateral		_

cder_mpl1r_wp176 Page 78 of 116



Appendix G. List of International Classification of Diseases, Ninth Revision, Clinical Modification (ICD-9-CM), International Classification of Diseases, Tenth Revision, Clinical Modification (ICD-10-CM), and Current Procedural Terminology, Fourth Edition (CPT-4) Codes Used to Define Baseline Characteristics in this Request

Code	Description	Code Type	Code Category
E09.3519	Drug or chemical induced diabetes mellitus with proliferative diabetic	ICD-10-CM	Diagnosis
	retinopathy with macular edema, unspecified eye		
E09.3521	Drug or chemical induced diabetes mellitus with proliferative diabetic	ICD-10-CM	Diagnosis
	retinopathy with traction retinal detachment involving the macula, right eye		
E09.3522	Drug or chemical induced diabetes mellitus with proliferative diabetic	ICD-10-CM	Diagnosis
	retinopathy with traction retinal detachment involving the macula, left eye		
E09.3523	Drug or chemical induced diabetes mellitus with proliferative diabetic	ICD-10-CM	Diagnosis
	retinopathy with traction retinal detachment involving the macula, bilateral		
E09.3529	Drug or chemical induced diabetes mellitus with proliferative diabetic	ICD-10-CM	Diagnosis
	retinopathy with traction retinal detachment involving the macula, unspecified eye		
E09.3531	Drug or chemical induced diabetes mellitus with proliferative diabetic	ICD-10-CM	Diagnosis
	retinopathy with traction retinal detachment not involving the macula, right eye		
E09.3532	Drug or chemical induced diabetes mellitus with proliferative diabetic	ICD-10-CM	Diagnosis
	retinopathy with traction retinal detachment not involving the macula, left eye		•
E09.3533	Drug or chemical induced diabetes mellitus with proliferative diabetic	ICD-10-CM	Diagnosis
	retinopathy with traction retinal detachment not involving the macula, bilateral		-
E09.3539	Drug or chemical induced diabetes mellitus with proliferative diabetic	ICD-10-CM	Diagnosis
	retinopathy with traction retinal detachment not involving the macula, unspecified eye		
E09.3541	Drug or chemical induced diabetes mellitus with proliferative diabetic	ICD-10-CM	Diagnosis
	retinopathy with combined traction retinal detachment and rhegmatogenous retinal detachment, right eye		
E09.3542	Drug or chemical induced diabetes mellitus with proliferative diabetic	ICD-10-CM	Diagnosis
	retinopathy with combined traction retinal detachment and rhegmatogenous retinal detachment, left eye		
E09.3543	Drug or chemical induced diabetes mellitus with proliferative diabetic	ICD-10-CM	Diagnosis
	retinopathy with combined traction retinal detachment and rhegmatogenous retinal detachment, bilateral		
E09.3549	Drug or chemical induced diabetes mellitus with proliferative diabetic	ICD-10-CM	Diagnosis
	retinopathy with combined traction retinal detachment and rhegmatogenous retinal detachment, unspecified eye		
E09.3551	Drug or chemical induced diabetes mellitus with stable proliferative diabetic	ICD-10-CM	Diagnosis
	retinopathy, right eye		J
E09.3552	Drug or chemical induced diabetes mellitus with stable proliferative diabetic	ICD-10-CM	Diagnosis
	retinopathy, left eye		J
E09.3553	Drug or chemical induced diabetes mellitus with stable proliferative diabetic	ICD-10-CM	Diagnosis
	retinopathy, bilateral		Ü
E09.3559	Drug or chemical induced diabetes mellitus with stable proliferative diabetic	ICD-10-CM	Diagnosis
	retinopathy, unspecified eye	-	J
E09.3591	Drug or chemical induced diabetes mellitus with proliferative diabetic	ICD-10-CM	Diagnosis
	retinopathy without macular edema, right eye		J

cder_mpl1r_wp176 Page 79 of 116



Appendix G. List of International Classification of Diseases, Ninth Revision, Clinical Modification (ICD-9-CM), International Classification of Diseases, Tenth Revision, Clinical Modification (ICD-10-CM), and Current Procedural Terminology, Fourth Edition (CPT-4) Codes Used to Define Baseline Characteristics in this Request

E09.3592 Drug or chemical induced diabetes mellitus with proliferative diabetic retinopathy without macular edema, left eye	Code	Description	Code Type	Code Category
E09.3593 Drug or chemical induced diabetes mellitus with proliferative diabetic retinopathy without macular edema, bilateral rough or themical induced diabetes mellitus with proliferative diabetic (ICD-10-CM Diagnosis retinopathy without macular edema, unspecified eye (ICD-10-CM Diagnosis Drug or chemical induced diabetes mellitus with diabetic cataract (ICD-10-CM Diagnosis Possay Porug or chemical induced diabetes mellitus with diabetic macular edema, resolved following treatment, right eye (ICD-10-CM Diagnosis Possay Porug or chemical induced diabetes mellitus with diabetic macular edema, resolved following treatment, left eye (ICD-10-CM Diagnosis Porug or chemical induced diabetes mellitus with diabetic macular edema, resolved following treatment, bilateral (ICD-10-CM Diagnosis Porug or chemical induced diabetes mellitus with diabetic macular edema, resolved following treatment, bilateral (ICD-10-CM Diagnosis Porug or chemical induced diabetes mellitus with diabetic macular edema, resolved following treatment, unspecified eye (ICD-10-CM Diagnosis Porug or chemical induced diabetes mellitus with other diabetic ophthalmic COD-10-CM Diagnosis with diabetic neuropathy, unspecified (ICD-10-CM Diagnosis With diabetic neuropathy, unspecified (ICD-10-CM Diagnosis With diabetic neuropathy, unspecified (ICD-10-CM Diagnosis With diabetic neuropathy) (ICD-10-CM Diagnosis With diabetic autonomic (poly)neuropathy (ICD-10-CM Diagnosis Porug or chemical induced diabetes mellitus with neurological complications With diabetic autonomic (ICD-10-CM Diagnosis Porug or chemical induced diabetes mellitus with diabetic peripheral Augiliary (ICD-10-CM Diagnosis Porug	E09.3592	-	ICD-10-CM	Diagnosis
February				
E09.3599 Drug or chemical induced diabetes mellitus with proliferative diabetic retinopathy without macular edema, unspecified eye E09.36 Drug or chemical induced diabetes mellitus with diabetic cataract ICD-10-CM Diagnosis resolved following treatment, right eye E09.37X1 Drug or chemical induced diabetes mellitus with diabetic macular edema, resolved following treatment, right eye E09.37X2 Drug or chemical induced diabetes mellitus with diabetic macular edema, resolved following treatment, left eye E09.37X3 Drug or chemical induced diabetes mellitus with diabetic macular edema, resolved following treatment, bilateral E09.37X9 Drug or chemical induced diabetes mellitus with diabetic macular edema, resolved following treatment, unspecified eye E09.39 Drug or chemical induced diabetes mellitus with other diabetic ophthalmic complication E09.40 Drug or chemical induced diabetes mellitus with neurological complications with diabetic neuropathy, unspecified E09.41 Drug or chemical induced diabetes mellitus with neurological complications with diabetic neuropathy, unspecified E09.42 Drug or chemical induced diabetes mellitus with neurological complications with diabetic mononeuropathy E09.43 Drug or chemical induced diabetes mellitus with neurological complications with diabetic polyneuropathy E09.44 Drug or chemical induced diabetes mellitus with neurological complications with diabetic autonomic (poly)neuropathy E09.49 Drug or chemical induced diabetes mellitus with neurological complications with diabetic autonomic (poly)neuropathy E09.49 Drug or chemical induced diabetes mellitus with neurological complications with diabetic autonomic (poly)neuropathy E09.49 Drug or chemical induced diabetes mellitus with neurological complications with diabetic manytorophy E09.51 Drug or chemical induced diabetes mellitus with diabetic peripheral angiopathy with diabetic manytorophy E09.52 Drug or chemical induced diabetes mellitus with diabetic peripheral angiopathy with gangerne E09.52 Drug or chemical induced	E09.3593	-	ICD-10-CM	Diagnosis
retinopathy without macular edema, unspecified eye E09.36 Drug or chemical induced diabetes mellitus with diabetic cataract E09.37X1 Drug or chemical induced diabetes mellitus with diabetic macular edema, resolved following treatment, right eye E09.37X2 Drug or chemical induced diabetes mellitus with diabetic macular edema, resolved following treatment, left eye E09.37X3 Drug or chemical induced diabetes mellitus with diabetic macular edema, resolved following treatment, left eye E09.37X3 Drug or chemical induced diabetes mellitus with diabetic macular edema, resolved following treatment, bilateral E09.37X9 Drug or chemical induced diabetes mellitus with diabetic macular edema, resolved following treatment, unspecified eye E09.37X9 Drug or chemical induced diabetes mellitus with other diabetic ophthalmic complication prug or chemical induced diabetes mellitus with neurological complications with diabetic neuropathy, unspecified E09.40 Drug or chemical induced diabetes mellitus with neurological complications with diabetic mononeuropathy E09.42 Drug or chemical induced diabetes mellitus with neurological complications with diabetic mononeuropathy E09.43 Drug or chemical induced diabetes mellitus with neurological complications with diabetic polyneuropathy E09.44 Drug or chemical induced diabetes mellitus with neurological complications with diabetic autonomic (poly)neuropathy E09.45 Drug or chemical induced diabetes mellitus with neurological complications with diabetic autonomic (poly)neuropathy E09.46 Drug or chemical induced diabetes mellitus with neurological complications with diabetic amyotrophy E09.47 Drug or chemical induced diabetes mellitus with neurological complications with diabetic neuropathy with diabetic neuropathy and provide diabetes mellitus with neurological complications with diabetic neuropathy with other diabetic neuropathic angiopathy without gangrene E09.51 Drug or chemical induced diabetes mellitus with other circulatory complications angiopathy with gangrene E09.52 Drug	500 2500		100 40 614	5
E09.36 Drug or chemical induced diabetes mellitus with diabetic cataract ICD-10-CM Diagnosis E09.37X1 Drug or chemical induced diabetes mellitus with diabetic macular edema, resolved following treatment, right eye ICD-10-CM Diagnosis E09.37X2 Drug or chemical induced diabetes mellitus with diabetic macular edema, resolved following treatment, left eye ICD-10-CM Diagnosis resolved following treatment, left eye E09.37X3 Drug or chemical induced diabetes mellitus with diabetic macular edema, resolved following treatment, unspecified eye ICD-10-CM Diagnosis resolved following treatment, unspecified eye E09.39 Drug or chemical induced diabetes mellitus with other diabetic ophthalmic complication with diabetic meropathy, unspecified ICD-10-CM Diagnosis E09.40 Drug or chemical induced diabetes mellitus with neurological complications with diabetic neuropathy, unspecified ICD-10-CM Diagnosis E09.41 Drug or chemical induced diabetes mellitus with neurological complications with diabetic autonomic (poly)neuropathy ICD-10-CM Diagnosis E09.42 Drug or chemical induced diabetes mellitus with neurological complications with diabetic autonomic (poly)neuropathy ICD-10-CM Diagnosis E09.43 Drug or chemical induced diabetes mellitus with neurological complications with diabetic autonomic (poly)neuropathy	E09.3599	-	ICD-10-CM	Diagnosis
E09.37X1 Drug or chemical induced diabetes mellitus with diabetic macular edema, resolved following treatment, right eye E09.37X2 Drug or chemical induced diabetes mellitus with diabetic macular edema, resolved following treatment, left eye E09.37X3 Drug or chemical induced diabetes mellitus with diabetic macular edema, resolved following treatment, left eye E09.37X9 Drug or chemical induced diabetes mellitus with diabetic macular edema, resolved following treatment, bilateral E09.37X9 Drug or chemical induced diabetes mellitus with diabetic macular edema, resolved following treatment, unspecified eye E09.39 Drug or chemical induced diabetes mellitus with other diabetic ophthalmic complication complication E09.40 Drug or chemical induced diabetes mellitus with neurological complications with diabetic neuropathy, unspecified eye E09.41 Drug or chemical induced diabetes mellitus with neurological complications with diabetic mononeuropathy E09.42 Drug or chemical induced diabetes mellitus with neurological complications with diabetic polyneuropathy E09.43 Drug or chemical induced diabetes mellitus with neurological complications with diabetic polyneuropathy E09.44 Drug or chemical induced diabetes mellitus with neurological complications with diabetic autonomic (poly)neuropathy E09.49 Drug or chemical induced diabetes mellitus with neurological complications with diabetic amyotrophy E09.49 Drug or chemical induced diabetes mellitus with neurological complications with other diabetic amyotrophy E09.49 Drug or chemical induced diabetes mellitus with neurological complications with other diabetic amyotrophy E09.50 Drug or chemical induced diabetes mellitus with neurological complications with other diabetic neurological complication E09.51 Drug or chemical induced diabetes mellitus with other circulatory complications with other diabetic neurological complications E09.52 Drug or chemical induced diabetes mellitus with other circulatory complications angiopathy with gangrene E09.52 Drug or chemical induced diabetes me	EU0 36		ICD-10-CM	Diagnosis
resolved following treatment, right eye E09.37X2 Drug or chemical induced diabetes mellitus with diabetic macular edema, resolved following treatment, left eye E09.37X3 Drug or chemical induced diabetes mellitus with diabetic macular edema, resolved following treatment, bilateral E09.37X9 Drug or chemical induced diabetes mellitus with diabetic macular edema, resolved following treatment, unspecified eye E09.39 Drug or chemical induced diabetes mellitus with other diabetic ophthalmic complication programment induced diabetes mellitus with other diabetic ophthalmic complication programment induced diabetes mellitus with neurological complications with diabetic neuropathy, unspecified E09.40 Drug or chemical induced diabetes mellitus with neurological complications with diabetic mononeuropathy E09.41 Drug or chemical induced diabetes mellitus with neurological complications with diabetic mononeuropathy E09.42 Drug or chemical induced diabetes mellitus with neurological complications with diabetic autonomic (poly)neuropathy E09.43 Drug or chemical induced diabetes mellitus with neurological complications with diabetic autonomic (poly)neuropathy E09.44 Drug or chemical induced diabetes mellitus with neurological complications with diabetic autonomic (poly)neuropathy E09.49 Drug or chemical induced diabetes mellitus with neurological complications with diabetic amyotrophy E09.49 Drug or chemical induced diabetes mellitus with neurological complications with other diabetic neurological complications or complications with other diabetic neurologi				
resolved following treatment, left eye E09.37X3 Drug or chemical induced diabetes mellitus with diabetic macular edema, resolved following treatment, bilateral E09.37X9 Drug or chemical induced diabetes mellitus with diabetic macular edema, resolved following treatment, unspecified eye E09.39 Drug or chemical induced diabetes mellitus with other diabetic ophthalmic complication E09.40 Drug or chemical induced diabetes mellitus with neurological complications with diabetic neuropathy, unspecified E09.41 Drug or chemical induced diabetes mellitus with neurological complications with diabetic mononeuropathy in the properties of the	L03.37XI	_	ICD-10-CIVI	Diagnosis
E09.37X3 Drug or chemical induced diabetes mellitus with diabetic macular edema, resolved following treatment, bilateral ICD-10-CM Diagnosis E09.37X9 Drug or chemical induced diabetes mellitus with diabetic macular edema, resolved following treatment, unspecified eye ICD-10-CM Diagnosis E09.39 Drug or chemical induced diabetes mellitus with other diabetic ophthalmic complications ICD-10-CM Diagnosis E09.40 Drug or chemical induced diabetes mellitus with neurological complications with diabetic neuropathy, unspecified ICD-10-CM Diagnosis E09.41 Drug or chemical induced diabetes mellitus with neurological complications with diabetic mononeuropathy ICD-10-CM Diagnosis E09.42 Drug or chemical induced diabetes mellitus with neurological complications with diabetic polyneuropathy ICD-10-CM Diagnosis E09.43 Drug or chemical induced diabetes mellitus with neurological complications with diabetic amyotrophy ICD-10-CM Diagnosis E09.44 Drug or chemical induced diabetes mellitus with neurological complications with diabetic amyotrophy ICD-10-CM Diagnosis E09.49 Drug or chemical induced diabetes mellitus with neurological complications ICD-10-CM Diagnosis E09.51 Drug or chemical induced diabetes mellitus with diabeti	E09.37X2	Drug or chemical induced diabetes mellitus with diabetic macular edema,	ICD-10-CM	Diagnosis
Fesolved following treatment, bilateral				
E09.37X9 Drug or chemical induced diabetes mellitus with diabetic macular edema, resolved following treatment, unspecified eye ICD-10-CM Diagnosis E09.39 Drug or chemical induced diabetes mellitus with other diabetic ophthalmic complication ICD-10-CM Diagnosis E09.40 Drug or chemical induced diabetes mellitus with neurological complications with diabetic neuropathy, unspecified ICD-10-CM Diagnosis E09.41 Drug or chemical induced diabetes mellitus with neurological complications with diabetic mononeuropathy ICD-10-CM Diagnosis E09.42 Drug or chemical induced diabetes mellitus with neurological complications with diabetic polyneuropathy ICD-10-CM Diagnosis E09.43 Drug or chemical induced diabetes mellitus with neurological complications with diabetic amyotrophy ICD-10-CM Diagnosis E09.44 Drug or chemical induced diabetes mellitus with neurological complications with other diabetic neurological complication ICD-10-CM Diagnosis E09.49 Drug or chemical induced diabetes mellitus with diabetic peripheral angiopathy without gangrene ICD-10-CM Diagnosis E09.51 Drug or chemical induced diabetes mellitus with diabetic peripheral angiopathy with gangrene ICD-10-CM Diagnosis E09.59 Drug or chemical induced diabetes m	E09.37X3		ICD-10-CM	Diagnosis
Fesolved following treatment, unspecified eye				
E09.39 Drug or chemical induced diabetes mellitus with other diabetic ophthalmic complication ICD-10-CM Diagnosis Diagnosis E09.40 Drug or chemical induced diabetes mellitus with neurological complications with diabetic neuropathy, unspecified ICD-10-CM Diagnosis E09.41 Drug or chemical induced diabetes mellitus with neurological complications with diabetic mononeuropathy ICD-10-CM Diagnosis E09.42 Drug or chemical induced diabetes mellitus with neurological complications with diabetic polyneuropathy ICD-10-CM Diagnosis E09.43 Drug or chemical induced diabetes mellitus with neurological complications with diabetic autonomic (poly)neuropathy ICD-10-CM Diagnosis E09.44 Drug or chemical induced diabetes mellitus with neurological complications with diabetic amyotrophy ICD-10-CM Diagnosis E09.49 Drug or chemical induced diabetes mellitus with diabetic peripheral angiopathy without gangrene ICD-10-CM Diagnosis E09.51 Drug or chemical induced diabetes mellitus with diabetic peripheral angiopathy with gangrene ICD-10-CM Diagnosis E09.52 Drug or chemical induced diabetes mellitus with other circulatory complications ICD-10-CM Diagnosis E09.610 Drug or chemical induced diabetes mellitus with other diabetic arthro	E09.37X9		ICD-10-CM	Diagnosis
E09.40 Complication E09.41 Drug or chemical induced diabetes mellitus with neurological complications with diabetic neuropathy, unspecified ICD-10-CM Diagnosis Diagnosis E09.41 Drug or chemical induced diabetes mellitus with neurological complications with diabetic mononeuropathy ICD-10-CM Diagnosis E09.42 Drug or chemical induced diabetes mellitus with neurological complications with diabetic polyneuropathy ICD-10-CM Diagnosis E09.43 Drug or chemical induced diabetes mellitus with neurological complications with diabetic autonomic (poly)neuropathy ICD-10-CM Diagnosis E09.44 Drug or chemical induced diabetes mellitus with neurological complications with diabetic amyotrophy ICD-10-CM Diagnosis E09.49 Drug or chemical induced diabetes mellitus with neurological complications with other diabetic neurological complication ICD-10-CM Diagnosis E09.51 Drug or chemical induced diabetes mellitus with diabetic peripheral angiopathy without gangrene ICD-10-CM Diagnosis E09.52 Drug or chemical induced diabetes mellitus with other circulatory complications ICD-10-CM Diagnosis E09.59 Drug or chemical induced diabetes mellitus with other diabetic neuropathic arthropathy ICD-10-CM Diagnosis	F00 20		ICD 10 CM	Diagnosis
E09.40 Drug or chemical induced diabetes mellitus with neurological complications with diabetic neuropathy, unspecified ICD-10-CM Diagnosis Diagnosis Diagnosis With diabetic meuropathy Diagnosis Prug or chemical induced diabetes mellitus with neurological complications with diabetic mononeuropathy ICD-10-CM Diagnosis Diagnosis Diagnosis Diagnosis Diagnosis Diagnosis Diagnosis Prug or chemical induced diabetes mellitus with neurological complications with diabetic autonomic (poly)neuropathy ICD-10-CM Diagnosis Diagnosis Diagnosis Diagnosis Diagnosis Diagnosis Diagnosis Prug or chemical induced diabetes mellitus with neurological complications with diabetic amyotrophy ICD-10-CM Diagnosis Diagn	EU9.39		ICD-10-CIVI	Diagnosis
E09.41 Drug or chemical induced diabetes mellitus with neurological complications with diabetic mononeuropathy ICD-10-CM Diagnosis E09.42 Drug or chemical induced diabetes mellitus with neurological complications with diabetic polyneuropathy ICD-10-CM Diagnosis E09.43 Drug or chemical induced diabetes mellitus with neurological complications with diabetic autonomic (poly)neuropathy ICD-10-CM Diagnosis E09.44 Drug or chemical induced diabetes mellitus with neurological complications with diabetic amyotrophy ICD-10-CM Diagnosis E09.49 Drug or chemical induced diabetes mellitus with neurological complications with other diabetic neurological complication ICD-10-CM Diagnosis E09.51 Drug or chemical induced diabetes mellitus with diabetic peripheral angiopathy without gangrene ICD-10-CM Diagnosis E09.52 Drug or chemical induced diabetes mellitus with other circulatory complications ICD-10-CM Diagnosis E09.59 Drug or chemical induced diabetes mellitus with diabetic neuropathic arthropathy ICD-10-CM Diagnosis E09.610 Drug or chemical induced diabetes mellitus with other diabetic arthropathy ICD-10-CM Diagnosis E09.620 Drug or chemical induced diabetes mellitus with other skin ulcer ICD-10-CM Diagnosis E09.622 <td>E09.40</td> <td>•</td> <td>ICD-10-CM</td> <td>Diagnosis</td>	E09.40	•	ICD-10-CM	Diagnosis
with diabetic mononeuropathy E09.42 Drug or chemical induced diabetes mellitus with neurological complications with diabetic polyneuropathy E09.43 Drug or chemical induced diabetes mellitus with neurological complications with diabetic autonomic (poly)neuropathy E09.44 Drug or chemical induced diabetes mellitus with neurological complications with diabetic autonomic (poly)neuropathy E09.44 Drug or chemical induced diabetes mellitus with neurological complications with diabetic amyotrophy E09.49 Drug or chemical induced diabetes mellitus with neurological complications with other diabetic neurological complication E09.51 Drug or chemical induced diabetes mellitus with diabetic peripheral angiopathy without gangrene E09.52 Drug or chemical induced diabetes mellitus with diabetic peripheral angiopathy with gangrene E09.59 Drug or chemical induced diabetes mellitus with other circulatory complications E09.610 Drug or chemical induced diabetes mellitus with diabetic neuropathic arthropathy E09.620 Drug or chemical induced diabetes mellitus with other diabetic arthropathy E09.621 Drug or chemical induced diabetes mellitus with other diabetic dermatitis (CD-10-CM Diagnosis Drug or chemical induced diabetes mellitus with foot ulcer (CD-10-CM Diagnosis Drug or chemical induced diabetes mellitus with other skin ulcer (CD-10-CM Diagnosis Drug or chemical induced diabetes mellitus with other skin ulcer (CD-10-CM Diagnosis Drug or chemical induced diabetes mellitus with other skin complications (CD-10-CM Diagnosis Drug or chemical induced diabetes mellitus with other skin complications (CD-10-CM Diagnosis CD-10-CM Diagnos		with diabetic neuropathy, unspecified		
E09.42 Drug or chemical induced diabetes mellitus with neurological complications with diabetic polyneuropathy ICD-10-CM Diagnosis E09.43 Drug or chemical induced diabetes mellitus with neurological complications with diabetic autonomic (poly)neuropathy ICD-10-CM Diagnosis E09.44 Drug or chemical induced diabetes mellitus with neurological complications with diabetic amyotrophy ICD-10-CM Diagnosis E09.49 Drug or chemical induced diabetes mellitus with neurological complications with other diabetic neurological complication ICD-10-CM Diagnosis E09.51 Drug or chemical induced diabetes mellitus with diabetic peripheral angiopathy without gangrene ICD-10-CM Diagnosis E09.52 Drug or chemical induced diabetes mellitus with other circulatory complications ICD-10-CM Diagnosis E09.59 Drug or chemical induced diabetes mellitus with diabetic neuropathic arthropathy ICD-10-CM Diagnosis E09.610 Drug or chemical induced diabetes mellitus with other diabetic arthropathy ICD-10-CM Diagnosis E09.620 Drug or chemical induced diabetes mellitus with other diabetic dermatitis ICD-10-CM Diagnosis E09.621 Drug or chemical induced diabetes mellitus with other skin ulcer ICD-10-CM Diagnosis	E09.41	Drug or chemical induced diabetes mellitus with neurological complications	ICD-10-CM	Diagnosis
with diabetic polyneuropathy E09.43 Drug or chemical induced diabetes mellitus with neurological complications with diabetic autonomic (poly)neuropathy E09.44 Drug or chemical induced diabetes mellitus with neurological complications with diabetic amyotrophy E09.49 Drug or chemical induced diabetes mellitus with neurological complications with other diabetic neurological complication E09.51 Drug or chemical induced diabetes mellitus with diabetic peripheral angiopathy without gangrene E09.52 Drug or chemical induced diabetes mellitus with diabetic peripheral angiopathy with gangrene E09.59 Drug or chemical induced diabetes mellitus with other circulatory complications E09.610 Drug or chemical induced diabetes mellitus with diabetic neuropathic arthropathy E09.620 Drug or chemical induced diabetes mellitus with other diabetic arthropathy E09.621 Drug or chemical induced diabetes mellitus with diabetic dermatitis (CD-10-CM Diagnosis 209.621 Drug or chemical induced diabetes mellitus with other diabetic arthropathy E09.622 Drug or chemical induced diabetes mellitus with other diabetic arthropathy E09.623 Drug or chemical induced diabetes mellitus with other diabetic dermatitis (CD-10-CM Diagnosis 209.622 Drug or chemical induced diabetes mellitus with other skin ulcer (CD-10-CM Diagnosis 209.632 Drug or chemical induced diabetes mellitus with other skin complications (CD-10-CM Diagnosis 209.638 Drug or chemical induced diabetes mellitus with other skin complications (CD-10-CM Diagnosis 209.638 Drug or chemical induced diabetes mellitus with other oral complications (CD-10-CM Diagnosis 209.638 Drug or chemical induced diabetes mellitus with other oral complications (CD-10-CM Diagnosis 209.638 Drug or chemical induced diabetes mellitus with other oral complications (CD-10-CM Diagnosis 209.638 Drug or chemical induced diabetes mellitus with other oral complications (CD-10-CM Diagnosis 209.638 Drug or chemical induced diabetes mellitus with other oral complications (CD-10-CM Diagnosis 209.639 Drug or chemic				
E09.43 Drug or chemical induced diabetes mellitus with neurological complications with diabetic autonomic (poly)neuropathy E09.44 Drug or chemical induced diabetes mellitus with neurological complications with diabetic amyotrophy E09.49 Drug or chemical induced diabetes mellitus with neurological complications with other diabetic neurological complication E09.51 Drug or chemical induced diabetes mellitus with diabetic peripheral angiopathy without gangrene E09.52 Drug or chemical induced diabetes mellitus with diabetic peripheral angiopathy with gangrene E09.59 Drug or chemical induced diabetes mellitus with other circulatory complications E09.610 Drug or chemical induced diabetes mellitus with diabetic neuropathic arthropathy E09.620 Drug or chemical induced diabetes mellitus with other diabetic arthropathy E09.621 Drug or chemical induced diabetes mellitus with diabetic dermatitis (CD-10-CM Diagnosis 209.621 Drug or chemical induced diabetes mellitus with other diabetic arthropathy E09.622 Drug or chemical induced diabetes mellitus with other diabetic arthropathy E09.623 Drug or chemical induced diabetes mellitus with other diabetic arthropathy E09.634 Drug or chemical induced diabetes mellitus with other skin ulcer (CD-10-CM Diagnosis 209.632 Drug or chemical induced diabetes mellitus with other skin ulcer (CD-10-CM Diagnosis 209.633 Drug or chemical induced diabetes mellitus with other skin complications (CD-10-CM Diagnosis 209.634 Drug or chemical induced diabetes mellitus with other oral complications (CD-10-CM Diagnosis 209.638 Drug or chemical induced diabetes mellitus with other oral complications (CD-10-CM Diagnosis 209.634 Drug or chemical induced diabetes mellitus with other oral complications (CD-10-CM Diagnosis 209.634 Drug or chemical induced diabetes mellitus with other oral complications (CD-10-CM Diagnosis 209.638 Drug or chemical induced diabetes mellitus with other oral complications (CD-10-CM Diagnosis 209.634 Drug or chemical induced diabetes mellitus with other oral complicatio	E09.42		ICD-10-CM	Diagnosis
with diabetic autonomic (poly)neuropathy E09.44 Drug or chemical induced diabetes mellitus with neurological complications with diabetic amyotrophy E09.49 Drug or chemical induced diabetes mellitus with neurological complications with other diabetic neurological complication E09.51 Drug or chemical induced diabetes mellitus with diabetic peripheral angiopathy without gangrene E09.52 Drug or chemical induced diabetes mellitus with diabetic peripheral angiopathy with gangrene E09.59 Drug or chemical induced diabetes mellitus with other circulatory complications E09.610 Drug or chemical induced diabetes mellitus with diabetic neuropathic arthropathy E09.620 Drug or chemical induced diabetes mellitus with other diabetic arthropathy E09.621 Drug or chemical induced diabetes mellitus with diabetic dermatitis E09.622 Drug or chemical induced diabetes mellitus with diabetic dermatitis E09.623 Drug or chemical induced diabetes mellitus with other skin ulcer E09.630 Drug or chemical induced diabetes mellitus with other skin ulcer E09.630 Drug or chemical induced diabetes mellitus with other skin complications E09.631 Drug or chemical induced diabetes mellitus with other skin complications E09.632 Drug or chemical induced diabetes mellitus with other skin complications E09.633 Drug or chemical induced diabetes mellitus with other oral complications E09.641 Drug or chemical induced diabetes mellitus with other oral complications E09.641 Drug or chemical induced diabetes mellitus with other oral complications E00.641 Drug or chemical induced diabetes mellitus with other oral complications E00.641 Drug or chemical induced diabetes mellitus with other oral complications E00.641 Drug or chemical induced diabetes mellitus with other oral complications E00.641 Drug or chemical induced diabetes mellitus with other oral complications E00.642 Drug or chemical induced diabetes mellitus with other oral complications E00.643 Drug or chemical induced diabetes mellitus with other oral complications	E00 43		100 40 614	5
E09.44Drug or chemical induced diabetes mellitus with neurological complications with diabetic amyotrophyICD-10-CMDiagnosisE09.49Drug or chemical induced diabetes mellitus with neurological complications with other diabetic neurological complicationICD-10-CMDiagnosisE09.51Drug or chemical induced diabetes mellitus with diabetic peripheral angiopathy without gangreneICD-10-CMDiagnosisE09.52Drug or chemical induced diabetes mellitus with diabetic peripheral angiopathy with gangreneICD-10-CMDiagnosisE09.59Drug or chemical induced diabetes mellitus with other circulatory complicationsICD-10-CMDiagnosisE09.610Drug or chemical induced diabetes mellitus with diabetic neuropathic arthropathyICD-10-CMDiagnosisE09.620Drug or chemical induced diabetes mellitus with other diabetic arthropathyICD-10-CMDiagnosisE09.621Drug or chemical induced diabetes mellitus with diabetic dermatitisICD-10-CMDiagnosisE09.622Drug or chemical induced diabetes mellitus with other skin ulcerICD-10-CMDiagnosisE09.628Drug or chemical induced diabetes mellitus with other skin complicationsICD-10-CMDiagnosisE09.630Drug or chemical induced diabetes mellitus with other oral complicationsICD-10-CMDiagnosisE09.638Drug or chemical induced diabetes mellitus with other oral complicationsICD-10-CMDiagnosisE09.641Drug or chemical induced diabetes mellitus with other oral complicationsICD-10-CMDiagnosis	E09.43		ICD-10-CIVI	Diagnosis
with diabetic amyotrophy E09.49 Drug or chemical induced diabetes mellitus with neurological complications with other diabetic neurological complication E09.51 Drug or chemical induced diabetes mellitus with diabetic peripheral angiopathy without gangrene E09.52 Drug or chemical induced diabetes mellitus with diabetic peripheral angiopathy with gangrene E09.59 Drug or chemical induced diabetes mellitus with other circulatory angiopathy with gangrene E09.610 Drug or chemical induced diabetes mellitus with other circulatory complications E09.618 Drug or chemical induced diabetes mellitus with other diabetic arthropathy E09.620 Drug or chemical induced diabetes mellitus with diabetic dermatitis in ICD-10-CM Diagnosis in ICD-10-CM Diagnosis E09.621 Drug or chemical induced diabetes mellitus with other diabetic dermatitis in ICD-10-CM Diagnosis E09.622 Drug or chemical induced diabetes mellitus with other skin ulcer in ICD-10-CM Diagnosis E09.628 Drug or chemical induced diabetes mellitus with other skin complications in ICD-10-CM Diagnosis E09.630 Drug or chemical induced diabetes mellitus with other skin complications in ICD-10-CM Diagnosis E09.638 Drug or chemical induced diabetes mellitus with other oral complications in ICD-10-CM Diagnosis E09.639 Drug or chemical induced diabetes mellitus with other oral complications in ICD-10-CM Diagnosis E09.641 Drug or chemical induced diabetes mellitus with other oral complications in ICD-10-CM Diagnosis E09.641 Drug or chemical induced diabetes mellitus with other oral complications in ICD-10-CM Diagnosis	F09 44		ICD-10-CM	Diagnosis
E09.49 Drug or chemical induced diabetes mellitus with neurological complications with other diabetic neurological complication E09.51 Drug or chemical induced diabetes mellitus with diabetic peripheral angiopathy without gangrene E09.52 Drug or chemical induced diabetes mellitus with diabetic peripheral angiopathy with gangrene E09.59 Drug or chemical induced diabetes mellitus with other circulatory angiopathy with gangrene E09.60 Drug or chemical induced diabetes mellitus with other circulatory complications E09.610 Drug or chemical induced diabetes mellitus with diabetic neuropathic arthropathy E09.618 Drug or chemical induced diabetes mellitus with other diabetic arthropathy E09.620 Drug or chemical induced diabetes mellitus with diabetic dermatitis E09.621 Drug or chemical induced diabetes mellitus with foot ulcer E09.622 Drug or chemical induced diabetes mellitus with other skin ulcer E09.628 Drug or chemical induced diabetes mellitus with other skin ulcer E09.630 Drug or chemical induced diabetes mellitus with other skin complications E09.631 Drug or chemical induced diabetes mellitus with other skin complications E09.632 Drug or chemical induced diabetes mellitus with other skin complications E09.633 Drug or chemical induced diabetes mellitus with other oral complications E09.644 Drug or chemical induced diabetes mellitus with hypoglycemia with coma EDD-10-CM Diagnosis E09.641 Drug or chemical induced diabetes mellitus with other oral complications EDD-10-CM Diagnosis	L03.44	-	ICD TO CIVI	Diagnosis
with other diabetic neurological complication E09.51 Drug or chemical induced diabetes mellitus with diabetic peripheral angiopathy without gangrene E09.52 Drug or chemical induced diabetes mellitus with diabetic peripheral angiopathy with gangrene E09.59 Drug or chemical induced diabetes mellitus with other circulatory complications E09.610 Drug or chemical induced diabetes mellitus with diabetic neuropathic arthropathy E09.618 Drug or chemical induced diabetes mellitus with other diabetic arthropathy E09.620 Drug or chemical induced diabetes mellitus with diabetic dermatitis ICD-10-CM Diagnosis E09.621 Drug or chemical induced diabetes mellitus with foot ulcer ICD-10-CM Diagnosis E09.622 Drug or chemical induced diabetes mellitus with other skin ulcer ICD-10-CM Diagnosis E09.630 Drug or chemical induced diabetes mellitus with other skin complications ICD-10-CM Diagnosis E09.630 Drug or chemical induced diabetes mellitus with other skin complications ICD-10-CM Diagnosis E09.638 Drug or chemical induced diabetes mellitus with other oral complications ICD-10-CM Diagnosis E09.631 Drug or chemical induced diabetes mellitus with other oral complications ICD-10-CM Diagnosis E09.632 Drug or chemical induced diabetes mellitus with other oral complications ICD-10-CM Diagnosis E09.634 Drug or chemical induced diabetes mellitus with other oral complications ICD-10-CM Diagnosis	E09.49		ICD-10-CM	Diagnosis
angiopathy without gangrene E09.52 Drug or chemical induced diabetes mellitus with diabetic peripheral angiopathy with gangrene E09.59 Drug or chemical induced diabetes mellitus with other circulatory complications E09.610 Drug or chemical induced diabetes mellitus with diabetic neuropathic arthropathy E09.618 Drug or chemical induced diabetes mellitus with other diabetic arthropathy E09.620 Drug or chemical induced diabetes mellitus with diabetic dermatitis ICD-10-CM Diagnosis E09.621 Drug or chemical induced diabetes mellitus with foot ulcer ICD-10-CM Diagnosis E09.622 Drug or chemical induced diabetes mellitus with other skin ulcer ICD-10-CM Diagnosis E09.628 Drug or chemical induced diabetes mellitus with other skin complications ICD-10-CM Diagnosis E09.630 Drug or chemical induced diabetes mellitus with periodontal disease ICD-10-CM Diagnosis E09.638 Drug or chemical induced diabetes mellitus with other oral complications ICD-10-CM Diagnosis E09.641 Drug or chemical induced diabetes mellitus with other oral complications ICD-10-CM Diagnosis E09.641 Drug or chemical induced diabetes mellitus with other oral complications ICD-10-CM Diagnosis E09.641 Drug or chemical induced diabetes mellitus with other oral complications ICD-10-CM Diagnosis		-		3
E09.52 Drug or chemical induced diabetes mellitus with diabetic peripheral angiopathy with gangrene E09.59 Drug or chemical induced diabetes mellitus with other circulatory complications E09.610 Drug or chemical induced diabetes mellitus with diabetic neuropathic arthropathy E09.618 Drug or chemical induced diabetes mellitus with other diabetic arthropathy E09.620 Drug or chemical induced diabetes mellitus with diabetic dermatitis E09.621 Drug or chemical induced diabetes mellitus with foot ulcer E09.622 Drug or chemical induced diabetes mellitus with other skin ulcer E09.628 Drug or chemical induced diabetes mellitus with other skin complications E09.630 Drug or chemical induced diabetes mellitus with other skin complications E09.630 Drug or chemical induced diabetes mellitus with periodontal disease E09.631 Drug or chemical induced diabetes mellitus with other oral complications E09.632 Drug or chemical induced diabetes mellitus with other oral complications E09.633 Drug or chemical induced diabetes mellitus with other oral complications E09.641 Drug or chemical induced diabetes mellitus with other oral complications E09.641 Drug or chemical induced diabetes mellitus with other oral complications E09.641 Drug or chemical induced diabetes mellitus with other oral complications E09.641 Drug or chemical induced diabetes mellitus with other oral complications E09.653 Drug or chemical induced diabetes mellitus with other oral complications E09.654 Drug or chemical induced diabetes mellitus with other oral complications	E09.51	Drug or chemical induced diabetes mellitus with diabetic peripheral	ICD-10-CM	Diagnosis
E09.59 Drug or chemical induced diabetes mellitus with other circulatory complications E09.610 Drug or chemical induced diabetes mellitus with diabetic neuropathic arthropathy E09.618 Drug or chemical induced diabetes mellitus with other diabetic arthropathy E09.620 Drug or chemical induced diabetes mellitus with diabetic dermatitis E09.621 Drug or chemical induced diabetes mellitus with foot ulcer E09.622 Drug or chemical induced diabetes mellitus with other skin ulcer E09.628 Drug or chemical induced diabetes mellitus with other skin complications E09.630 Drug or chemical induced diabetes mellitus with other skin complications E09.630 Drug or chemical induced diabetes mellitus with other oral complications E09.631 Drug or chemical induced diabetes mellitus with other oral complications E09.632 Drug or chemical induced diabetes mellitus with other oral complications E09.633 Drug or chemical induced diabetes mellitus with other oral complications E09.644 Drug or chemical induced diabetes mellitus with hypoglycemia with coma E00.645 Drug or chemical induced diabetes mellitus with hypoglycemia with coma E00.646 Drug or chemical induced diabetes mellitus with hypoglycemia with coma E00.646 Drug or chemical induced diabetes mellitus with hypoglycemia with coma		angiopathy without gangrene		
E09.59 Drug or chemical induced diabetes mellitus with other circulatory complications E09.610 Drug or chemical induced diabetes mellitus with diabetic neuropathic arthropathy E09.618 Drug or chemical induced diabetes mellitus with other diabetic arthropathy E09.620 Drug or chemical induced diabetes mellitus with diabetic dermatitis E09.621 Drug or chemical induced diabetes mellitus with foot ulcer E09.622 Drug or chemical induced diabetes mellitus with other skin ulcer E09.628 Drug or chemical induced diabetes mellitus with other skin complications E09.630 Drug or chemical induced diabetes mellitus with other skin complications E09.630 Drug or chemical induced diabetes mellitus with other oral complications E09.631 Drug or chemical induced diabetes mellitus with other oral complications E09.632 Drug or chemical induced diabetes mellitus with other oral complications E09.633 Drug or chemical induced diabetes mellitus with other oral complications E09.641 Drug or chemical induced diabetes mellitus with hypoglycemia with coma ICD-10-CM Diagnosis E09.641 Drug or chemical induced diabetes mellitus with other oral complications ICD-10-CM Diagnosis	E09.52	Drug or chemical induced diabetes mellitus with diabetic peripheral	ICD-10-CM	Diagnosis
E09.610 Drug or chemical induced diabetes mellitus with diabetic neuropathic arthropathy E09.618 Drug or chemical induced diabetes mellitus with other diabetic arthropathy E09.620 Drug or chemical induced diabetes mellitus with diabetic dermatitis E09.621 Drug or chemical induced diabetes mellitus with foot ulcer E09.622 Drug or chemical induced diabetes mellitus with other skin ulcer E09.628 Drug or chemical induced diabetes mellitus with other skin complications E09.630 Drug or chemical induced diabetes mellitus with other skin complications E09.638 Drug or chemical induced diabetes mellitus with other oral complications E09.641 Drug or chemical induced diabetes mellitus with other oral complications E09.641 Drug or chemical induced diabetes mellitus with hypoglycemia with coma ICD-10-CM Diagnosis ICD-10-CM Diagnosis ICD-10-CM Diagnosis				
Drug or chemical induced diabetes mellitus with diabetic neuropathic arthropathy E09.618 Drug or chemical induced diabetes mellitus with other diabetic arthropathy E09.620 Drug or chemical induced diabetes mellitus with diabetic dermatitis E09.621 Drug or chemical induced diabetes mellitus with foot ulcer E09.622 Drug or chemical induced diabetes mellitus with other skin ulcer E09.628 Drug or chemical induced diabetes mellitus with other skin complications E09.630 Drug or chemical induced diabetes mellitus with other skin complications E09.638 Drug or chemical induced diabetes mellitus with other oral complications E09.641 Drug or chemical induced diabetes mellitus with hypoglycemia with coma ICD-10-CM Diagnosis ICD-10-CM Diagnosis ICD-10-CM Diagnosis ICD-10-CM Diagnosis	E09.59	-	ICD-10-CM	Diagnosis
arthropathy E09.618 Drug or chemical induced diabetes mellitus with other diabetic arthropathy E09.620 Drug or chemical induced diabetes mellitus with diabetic dermatitis E09.621 Drug or chemical induced diabetes mellitus with foot ulcer E09.622 Drug or chemical induced diabetes mellitus with other skin ulcer E09.623 Drug or chemical induced diabetes mellitus with other skin ulcer E09.624 Drug or chemical induced diabetes mellitus with other skin complications E09.635 Drug or chemical induced diabetes mellitus with periodontal disease E09.636 Drug or chemical induced diabetes mellitus with other oral complications E09.637 Drug or chemical induced diabetes mellitus with other oral complications E09.638 Drug or chemical induced diabetes mellitus with hypoglycemia with coma ICD-10-CM Diagnosis E09.641 Drug or chemical induced diabetes mellitus with hypoglycemia with coma ICD-10-CM Diagnosis		•		
Drug or chemical induced diabetes mellitus with other diabetic arthropathy Drug or chemical induced diabetes mellitus with diabetic dermatitis Drug or chemical induced diabetes mellitus with foot ulcer Drug or chemical induced diabetes mellitus with other skin ulcer Drug or chemical induced diabetes mellitus with other skin ulcer Drug or chemical induced diabetes mellitus with other skin complications Drug or chemical induced diabetes mellitus with other skin complications Drug or chemical induced diabetes mellitus with periodontal disease Drug or chemical induced diabetes mellitus with other oral complications Drug or chemical induced diabetes mellitus with other oral complications Drug or chemical induced diabetes mellitus with hypoglycemia with coma ICD-10-CM Diagnosis Diagnosis Drug or chemical induced diabetes mellitus with other oral complications ICD-10-CM Diagnosis Diagnosis	E09.610	- ·	ICD-10-CM	Diagnosis
E09.620Drug or chemical induced diabetes mellitus with diabetic dermatitisICD-10-CMDiagnosisE09.621Drug or chemical induced diabetes mellitus with foot ulcerICD-10-CMDiagnosisE09.622Drug or chemical induced diabetes mellitus with other skin ulcerICD-10-CMDiagnosisE09.628Drug or chemical induced diabetes mellitus with other skin complicationsICD-10-CMDiagnosisE09.630Drug or chemical induced diabetes mellitus with periodontal diseaseICD-10-CMDiagnosisE09.638Drug or chemical induced diabetes mellitus with other oral complicationsICD-10-CMDiagnosisE09.641Drug or chemical induced diabetes mellitus with hypoglycemia with comaICD-10-CMDiagnosis	F09 618		ICD-10-CM	Diagnosis
E09.621Drug or chemical induced diabetes mellitus with foot ulcerICD-10-CMDiagnosisE09.622Drug or chemical induced diabetes mellitus with other skin ulcerICD-10-CMDiagnosisE09.628Drug or chemical induced diabetes mellitus with other skin complicationsICD-10-CMDiagnosisE09.630Drug or chemical induced diabetes mellitus with periodontal diseaseICD-10-CMDiagnosisE09.638Drug or chemical induced diabetes mellitus with other oral complicationsICD-10-CMDiagnosisE09.641Drug or chemical induced diabetes mellitus with hypoglycemia with comaICD-10-CMDiagnosis				
E09.622Drug or chemical induced diabetes mellitus with other skin ulcerICD-10-CMDiagnosisE09.628Drug or chemical induced diabetes mellitus with other skin complicationsICD-10-CMDiagnosisE09.630Drug or chemical induced diabetes mellitus with periodontal diseaseICD-10-CMDiagnosisE09.638Drug or chemical induced diabetes mellitus with other oral complicationsICD-10-CMDiagnosisE09.641Drug or chemical induced diabetes mellitus with hypoglycemia with comaICD-10-CMDiagnosis				
E09.630 Drug or chemical induced diabetes mellitus with periodontal disease ICD-10-CM Diagnosis E09.638 Drug or chemical induced diabetes mellitus with other oral complications ICD-10-CM Diagnosis E09.641 Drug or chemical induced diabetes mellitus with hypoglycemia with coma ICD-10-CM Diagnosis	E09.622		ICD-10-CM	
E09.638 Drug or chemical induced diabetes mellitus with other oral complications ICD-10-CM Diagnosis E09.641 Drug or chemical induced diabetes mellitus with hypoglycemia with coma ICD-10-CM Diagnosis	E09.628		ICD-10-CM	Diagnosis
E09.641 Drug or chemical induced diabetes mellitus with hypoglycemia with coma ICD-10-CM Diagnosis	E09.630	Drug or chemical induced diabetes mellitus with periodontal disease	ICD-10-CM	Diagnosis
E09.649 Drug or chemical induced diabetes mellitus with hypoglycemia without coma ICD-10-CM Diagnosis				
	E09.649	Drug or chemical induced diabetes mellitus with hypoglycemia without coma	ICD-10-CM	Diagnosis

cder_mpl1r_wp176 Page 80 of 116



Appendix G. List of International Classification of Diseases, Ninth Revision, Clinical Modification (ICD-9-CM), International Classification of Diseases, Tenth Revision, Clinical Modification (ICD-10-CM), and Current Procedural Terminology, Fourth Edition (CPT-4) Codes Used to Define Baseline Characteristics in this Request

Code	Description	Code Type	Code Category
E09.65	Drug or chemical induced diabetes mellitus with hyperglycemia	ICD-10-CM	Diagnosis
E09.69	Drug or chemical induced diabetes mellitus with other specified complication	ICD-10-CM	Diagnosis
E09.8	Drug or chemical induced diabetes mellitus with unspecified complications	ICD-10-CM	Diagnosis
E09.9	Drug or chemical induced diabetes mellitus without complications	ICD-10-CM	Diagnosis
E10.36	Type 1 diabetes mellitus with diabetic cataract	ICD-10-CM	Diagnosis
E11.36	Type 2 diabetes mellitus with diabetic cataract	ICD-10-CM	Diagnosis
E13.00	Other specified diabetes mellitus with hyperosmolarity without nonketotic hyperglycemic-hyperosmolar coma (NKHHC)	ICD-10-CM	Diagnosis
E13.01	Other specified diabetes mellitus with hyperosmolarity with coma	ICD-10-CM	Diagnosis
E13.10	Other specified diabetes mellitus with ketoacidosis without coma	ICD-10-CM	Diagnosis
E13.11	Other specified diabetes mellitus with ketoacidosis with coma	ICD-10-CM	Diagnosis
E13.21	Other specified diabetes mellitus with diabetic nephropathy	ICD-10-CM	Diagnosis
E13.22	Other specified diabetes mellitus with diabetic chronic kidney disease	ICD-10-CM	Diagnosis
E13.29	Other specified diabetes mellitus with other diabetic kidney complication	ICD-10-CM	Diagnosis
E13.311	Other specified diabetes mellitus with unspecified diabetic retinopathy with macular edema	ICD-10-CM	Diagnosis
E13.319	Other specified diabetes mellitus with unspecified diabetic retinopathy without macular edema	ICD-10-CM	Diagnosis
E13.3211	Other specified diabetes mellitus with mild nonproliferative diabetic retinopathy with macular edema, right eye	ICD-10-CM	Diagnosis
E13.3212	Other specified diabetes mellitus with mild nonproliferative diabetic retinopathy with macular edema, left eye	ICD-10-CM	Diagnosis
E13.3213	Other specified diabetes mellitus with mild nonproliferative diabetic retinopathy with macular edema, bilateral	ICD-10-CM	Diagnosis
E13.3219	Other specified diabetes mellitus with mild nonproliferative diabetic retinopathy with macular edema, unspecified eye	ICD-10-CM	Diagnosis
E13.3291	Other specified diabetes mellitus with mild nonproliferative diabetic retinopathy without macular edema, right eye	ICD-10-CM	Diagnosis
E13.3292	Other specified diabetes mellitus with mild nonproliferative diabetic retinopathy without macular edema, left eye	ICD-10-CM	Diagnosis
E13.3293	Other specified diabetes mellitus with mild nonproliferative diabetic retinopathy without macular edema, bilateral	ICD-10-CM	Diagnosis
E13.3299	Other specified diabetes mellitus with mild nonproliferative diabetic retinopathy without macular edema, unspecified eye	ICD-10-CM	Diagnosis
E13.3311	Other specified diabetes mellitus with moderate nonproliferative diabetic retinopathy with macular edema, right eye	ICD-10-CM	Diagnosis
E13.3312	Other specified diabetes mellitus with moderate nonproliferative diabetic retinopathy with macular edema, left eye	ICD-10-CM	Diagnosis
E13.3313	Other specified diabetes mellitus with moderate nonproliferative diabetic retinopathy with macular edema, bilateral	ICD-10-CM	Diagnosis
E13.3319	Other specified diabetes mellitus with moderate nonproliferative diabetic retinopathy with macular edema, unspecified eye	ICD-10-CM	Diagnosis
E13.3391	Other specified diabetes mellitus with moderate nonproliferative diabetic retinopathy without macular edema, right eye	ICD-10-CM	Diagnosis
E13.3392	Other specified diabetes mellitus with moderate nonproliferative diabetic retinopathy without macular edema, left eye	ICD-10-CM	Diagnosis

cder_mpl1r_wp176 Page 81 of 116



Appendix G. List of International Classification of Diseases, Ninth Revision, Clinical Modification (ICD-9-CM), International Classification of Diseases, Tenth Revision, Clinical Modification (ICD-10-CM), and Current Procedural Terminology, Fourth Edition (CPT-4) Codes Used to Define Baseline Characteristics in this Request

E13.3393 Other specified diabetes mellitus with moderate nonproliferative diabetic retinopathy without macular edema, bilateral E13.3399 Other specified diabetes mellitus with moderate nonproliferative diabetic retinopathy without macular edema, unspecified eye E13.3411 Other specified diabetes mellitus with severe nonproliferative diabetic retinopathy with macular edema, right eye E13.3412 Other specified diabetes mellitus with severe nonproliferative diabetic retinopathy with macular edema, left eye E13.3413 Other specified diabetes mellitus with severe nonproliferative diabetic retinopathy with macular edema, left eye E13.3419 Other specified diabetes mellitus with severe nonproliferative diabetic retinopathy with macular edema, bilateral E13.3419 Other specified diabetes mellitus with severe nonproliferative diabetic retinopathy with macular edema, unspecified eye E13.3492 Other specified diabetes mellitus with severe nonproliferative diabetic retinopathy without macular edema, right eye E13.3492 Other specified diabetes mellitus with severe nonproliferative diabetic retinopathy without macular edema, left eye E13.3493 Other specified diabetes mellitus with severe nonproliferative diabetic retinopathy without macular edema, left eye E13.3493 Other specified diabetes mellitus with severe nonproliferative diabetic retinopathy without macular edema, unspecified eye E13.3510 Other specified diabetes mellitus with severe nonproliferative diabetic retinopathy with macular edema, right eye E13.3511 Other specified diabetes mellitus with proliferative diabetic retinopathy with macular edema, right eye E13.3512 Other specified diabetes mellitus with proliferative diabetic retinopathy with macular edema, pright eye E13.3513 Other specified diabetes mellitus with proliferative diabetic retinopathy with macular edema, unspecified eye E13.3513 Other specified diabetes mellitus with proliferative diabetic retinopathy with traction retinal detachment involving the macula, right eye E13.3521 Other specified diabetes mellit	Code	Description	Code Type	Code Category
E13.3399 Other specified diabetes mellitus with moderate nonproliferative diabetic retinopathy without macular edema, unspecified eye E13.3411 Other specified diabetes mellitus with severe nonproliferative diabetic retinopathy with macular edema, light eye E13.3412 Other specified diabetes mellitus with severe nonproliferative diabetic retinopathy with macular edema, left eye E13.3413 Other specified diabetes mellitus with severe nonproliferative diabetic retinopathy with macular edema, left eye E13.3419 Other specified diabetes mellitus with severe nonproliferative diabetic retinopathy with macular edema, unspecified eye E13.3491 Other specified diabetes mellitus with severe nonproliferative diabetic retinopathy with macular edema, unspecified eye E13.3492 Other specified diabetes mellitus with severe nonproliferative diabetic retinopathy without macular edema, left eye E13.3493 Other specified diabetes mellitus with severe nonproliferative diabetic retinopathy without macular edema, left eye E13.3493 Other specified diabetes mellitus with severe nonproliferative diabetic retinopathy without macular edema, left eye E13.3499 Other specified diabetes mellitus with severe nonproliferative diabetic retinopathy without macular edema, unspecified eye E13.3511 Other specified diabetes mellitus with proliferative diabetic retinopathy with macular edema, right eye E13.3512 Other specified diabetes mellitus with proliferative diabetic retinopathy with macular edema, left eye E13.3513 Other specified diabetes mellitus with proliferative diabetic retinopathy with macular edema, left eye E13.3513 Other specified diabetes mellitus with proliferative diabetic retinopathy with macular edema, unspecified eye E13.3513 Other specified diabetes mellitus with proliferative diabetic retinopathy with macular edema, unspecified eye E13.3520 Other specified diabetes mellitus with proliferative diabetic retinopathy with traction retinal detachment involving the macula, light eye E13.3521 Other specified diabetes mellitu	E13.3393	Other specified diabetes mellitus with moderate nonproliferative diabetic	ICD-10-CM	Diagnosis
retinopathy without macular edema, unspecified eye E13.3411 Other specified diabetes mellitus with severe nonproliferative diabetic retinopathy with macular edema, right eye E13.3412 Other specified diabetes mellitus with severe nonproliferative diabetic retinopathy with macular edema, left eye E13.3413 Other specified diabetes mellitus with severe nonproliferative diabetic retinopathy with macular edema, bilateral E13.3419 Other specified diabetes mellitus with severe nonproliferative diabetic retinopathy with macular edema, unspecified eye E13.3491 Other specified diabetes mellitus with severe nonproliferative diabetic retinopathy with macular edema, unspecified eye E13.3492 Other specified diabetes mellitus with severe nonproliferative diabetic retinopathy without macular edema, left eye E13.3493 Other specified diabetes mellitus with severe nonproliferative diabetic retinopathy without macular edema, left eye E13.3499 Other specified diabetes mellitus with severe nonproliferative diabetic retinopathy without macular edema, left eye E13.3499 Other specified diabetes mellitus with severe nonproliferative diabetic retinopathy without macular edema, unspecified eye E13.3512 Other specified diabetes mellitus with proliferative diabetic retinopathy with macular edema, right eye E13.3513 Other specified diabetes mellitus with proliferative diabetic retinopathy with macular edema, left eye E13.3514 Other specified diabetes mellitus with proliferative diabetic retinopathy with macular edema, left eye E13.3515 Other specified diabetes mellitus with proliferative diabetic retinopathy with macular edema, left eye E13.3516 Other specified diabetes mellitus with proliferative diabetic retinopathy with macular edema, unspecified eye E13.3517 Other specified diabetes mellitus with proliferative diabetic retinopathy with macular edema, unspecified eye E13.3519 Other specified diabetes mellitus with proliferative diabetic retinopathy with macular edema, unspecified eye E13.3520 Other specified diabetes melli		retinopathy without macular edema, bilateral		
E13.3412 Other specified diabetes mellitus with severe nonproliferative diabetic retinopathy with macular edema, right eye E13.3412 Other specified diabetes mellitus with severe nonproliferative diabetic retinopathy with macular edema, left eye E13.3413 Other specified diabetes mellitus with severe nonproliferative diabetic retinopathy with macular edema, bilateral Other specified diabetes mellitus with severe nonproliferative diabetic retinopathy with macular edema, bilateral Other specified diabetes mellitus with severe nonproliferative diabetic retinopathy with macular edema, unspecified eye E13.3491 Other specified diabetes mellitus with severe nonproliferative diabetic retinopathy without macular edema, left eye E13.3492 Other specified diabetes mellitus with severe nonproliferative diabetic retinopathy without macular edema, left eye E13.3493 Other specified diabetes mellitus with severe nonproliferative diabetic retinopathy without macular edema, left eye E13.3493 Other specified diabetes mellitus with severe nonproliferative diabetic retinopathy without macular edema, nispecified eye E13.3510 Other specified diabetes mellitus with proliferative diabetic retinopathy with macular edema, nispecified eye E13.3511 Other specified diabetes mellitus with proliferative diabetic retinopathy with macular edema, left eye E13.3512 Other specified diabetes mellitus with proliferative diabetic retinopathy with macular edema, lilateral E13.3513 Other specified diabetes mellitus with proliferative diabetic retinopathy with macular edema, pilateral E13.3514 Other specified diabetes mellitus with proliferative diabetic retinopathy with macular edema, unspecified eye E13.3515 Other specified diabetes mellitus with proliferative diabetic retinopathy with traction retinal detachment involving the macula, right eye E13.3521 Other specified diabetes mellitus with proliferative diabetic retinopathy with traction retinal detachment involving the macula, pilateral E13.3522 Other specified diabetes mellitus with proliferative dia	E13.3399	Other specified diabetes mellitus with moderate nonproliferative diabetic	ICD-10-CM	Diagnosis
retinopathy with macular edema, right eye E13.3412 Other specified diabetes mellitus with severe nonproliferative diabetic retinopathy with macular edema, left eye E13.3413 Other specified diabetes mellitus with severe nonproliferative diabetic retinopathy with macular edema, bilateral E13.3419 Other specified diabetes mellitus with severe nonproliferative diabetic retinopathy with macular edema, unspecified eye E13.3491 Other specified diabetes mellitus with severe nonproliferative diabetic retinopathy without macular edema, right eye E13.3492 Other specified diabetes mellitus with severe nonproliferative diabetic retinopathy without macular edema, left eye E13.3493 Other specified diabetes mellitus with severe nonproliferative diabetic retinopathy without macular edema, left eye E13.3493 Other specified diabetes mellitus with severe nonproliferative diabetic retinopathy without macular edema, left eye E13.3499 Other specified diabetes mellitus with severe nonproliferative diabetic retinopathy without macular edema, unspecified eye E13.3512 Other specified diabetes mellitus with proliferative diabetic retinopathy with macular edema, right eye E13.3513 Other specified diabetes mellitus with proliferative diabetic retinopathy with macular edema, left eye E13.3514 Other specified diabetes mellitus with proliferative diabetic retinopathy with macular edema, left eye E13.3515 Other specified diabetes mellitus with proliferative diabetic retinopathy with macular edema, left eye E13.3516 Other specified diabetes mellitus with proliferative diabetic retinopathy with macular edema, unspecified eye E13.3517 Other specified diabetes mellitus with proliferative diabetic retinopathy with macular edema, unspecified eye E13.3529 Other specified diabetes mellitus with proliferative diabetic retinopathy with traction retinal detachment involving the macula, night eye E13.3521 Other specified diabetes mellitus with proliferative diabetic retinopathy with prolemative diabetic retinopathy with prolemative diabetic		retinopathy without macular edema, unspecified eye		
E13.3412 Other specified diabetes mellitus with severe nonproliferative diabetic retinopathy with macular edema, left eye E13.3413 Other specified diabetes mellitus with severe nonproliferative diabetic retinopathy with macular edema, bilateral E13.3419 Other specified diabetes mellitus with severe nonproliferative diabetic retinopathy with macular edema, unspecified eye E13.3491 Other specified diabetes mellitus with severe nonproliferative diabetic retinopathy with macular edema, right eye E13.3492 Other specified diabetes mellitus with severe nonproliferative diabetic retinopathy without macular edema, left eye E13.3493 Other specified diabetes mellitus with severe nonproliferative diabetic retinopathy without macular edema, left eye E13.3494 Other specified diabetes mellitus with severe nonproliferative diabetic retinopathy without macular edema, bilateral E13.3499 Other specified diabetes mellitus with severe nonproliferative diabetic retinopathy without macular edema, unspecified eye E13.3511 Other specified diabetes mellitus with proliferative diabetic retinopathy with macular edema, unspecified eye E13.3512 Other specified diabetes mellitus with proliferative diabetic retinopathy with macular edema, left eye E13.3513 Other specified diabetes mellitus with proliferative diabetic retinopathy with macular edema, left eye E13.3514 Other specified diabetes mellitus with proliferative diabetic retinopathy with macular edema, left eye E13.3515 Other specified diabetes mellitus with proliferative diabetic retinopathy with macular edema, unspecified eye E13.3516 Other specified diabetes mellitus with proliferative diabetic retinopathy with macular edema, unspecified eye E13.3517 Other specified diabetes mellitus with proliferative diabetic retinopathy with macular edema, unspecified eye E13.3520 Other specified diabetes mellitus with proliferative diabetic retinopathy with macular retinal detachment involving the macula, left eye E13.3521 Other specified diabetes mellitus with proliferative diabe	E13.3411	Other specified diabetes mellitus with severe nonproliferative diabetic	ICD-10-CM	Diagnosis
retinopathy with macular edema, left eye E13.3413 Other specified diabetes mellitus with severe nonproliferative diabetic retinopathy with macular edema, bilateral E13.3419 Other specified diabetes mellitus with severe nonproliferative diabetic retinopathy with macular edema, unspecified eye E13.3491 Other specified diabetes mellitus with severe nonproliferative diabetic retinopathy without macular edema, right eye E13.3492 Other specified diabetes mellitus with severe nonproliferative diabetic retinopathy without macular edema, left eye E13.3493 Other specified diabetes mellitus with severe nonproliferative diabetic retinopathy without macular edema, left eye E13.3499 Other specified diabetes mellitus with severe nonproliferative diabetic retinopathy without macular edema, bilateral E13.3510 Other specified diabetes mellitus with severe nonproliferative diabetic retinopathy without macular edema, unspecified eye E13.3511 Other specified diabetes mellitus with proliferative diabetic retinopathy with macular edema, inspecified eye E13.3512 Other specified diabetes mellitus with proliferative diabetic retinopathy with macular edema, left eye E13.3513 Other specified diabetes mellitus with proliferative diabetic retinopathy with macular edema, left eye E13.3519 Other specified diabetes mellitus with proliferative diabetic retinopathy with macular edema, unspecified eye E13.3510 Other specified diabetes mellitus with proliferative diabetic retinopathy with macular edema, unspecified eye E13.3512 Other specified diabetes mellitus with proliferative diabetic retinopathy with macular edema, unspecified eye E13.3520 Other specified diabetes mellitus with proliferative diabetic retinopathy with macular retinal detachment involving the macula, right eye E13.3521 Other specified diabetes mellitus with proliferative diabetic retinopathy with macular retinal detachment involving the macula, right eye E13.3522 Other specified diabetes mellitus with proliferative diabetic retinopathy with macular retinal detac		retinopathy with macular edema, right eye		
E13.3413 Other specified diabetes mellitus with severe nonproliferative diabetic retinopathy with macular edema, bilateral Other specified diabetes mellitus with severe nonproliferative diabetic retinopathy with macular edema, unspecified eye (E13.3491) Other specified diabetes mellitus with severe nonproliferative diabetic retinopathy without macular edema, right eye (E13.3492) Other specified diabetes mellitus with severe nonproliferative diabetic retinopathy without macular edema, right eye (E13.3492) Other specified diabetes mellitus with severe nonproliferative diabetic retinopathy without macular edema, left eye (E13.3493) Other specified diabetes mellitus with severe nonproliferative diabetic retinopathy without macular edema, lalateral (E13.3494) Other specified diabetes mellitus with severe nonproliferative diabetic retinopathy without macular edema, unspecified eye (E13.3512) Other specified diabetes mellitus with proliferative diabetic retinopathy with (ED-10-CM) Diagnosis macular edema, right eye (E13.3512) Other specified diabetes mellitus with proliferative diabetic retinopathy with (ED-10-CM) Diagnosis macular edema, left eye (E13.3513) Other specified diabetes mellitus with proliferative diabetic retinopathy with (ED-10-CM) Diagnosis macular edema, bilateral (E13.3513) Other specified diabetes mellitus with proliferative diabetic retinopathy with (ED-10-CM) Diagnosis macular edema, unspecified eye (E13.3513) Other specified diabetes mellitus with proliferative diabetic retinopathy with (ED-10-CM) Diagnosis traction retinal detachment involving the macula, right eye (E13.3522) Other specified diabetes mellitus with proliferative diabetic retinopathy with (ED-10-CM) Diagnosis traction retinal detachment involving the macula, light eye (E13.3523) Other specified diabetes mellitus with proliferative diabetic retinopathy with (ED-10-CM) Diagnosis traction retinal detachment involving the macula, unspecified eye (E13.3532) Other specified diabetes mellitus with proliferative diabetic retinopathy with	E13.3412	·	ICD-10-CM	Diagnosis
E13.3419 Other specified diabetes mellitus with severe nonproliferative diabetic retinopathy with macular edema, unspecified eye E13.3492 Other specified diabetes mellitus with severe nonproliferative diabetic retinopathy without macular edema, right eye E13.3492 Other specified diabetes mellitus with severe nonproliferative diabetic retinopathy without macular edema, right eye E13.3493 Other specified diabetes mellitus with severe nonproliferative diabetic retinopathy without macular edema, left eye E13.3493 Other specified diabetes mellitus with severe nonproliferative diabetic retinopathy without macular edema, left eye E13.3493 Other specified diabetes mellitus with severe nonproliferative diabetic retinopathy without macular edema, unspecified eye E13.3511 Other specified diabetes mellitus with proliferative diabetic retinopathy with macular edema, inght eye E13.3512 Other specified diabetes mellitus with proliferative diabetic retinopathy with macular edema, left eye E13.3513 Other specified diabetes mellitus with proliferative diabetic retinopathy with macular edema, left eye E13.3514 Other specified diabetes mellitus with proliferative diabetic retinopathy with macular edema, unspecified eye E13.3515 Other specified diabetes mellitus with proliferative diabetic retinopathy with macular edema, unspecified eye E13.3516 Other specified diabetes mellitus with proliferative diabetic retinopathy with macular edema, unspecified eye E13.3521 Other specified diabetes mellitus with proliferative diabetic retinopathy with traction retinal detachment involving the macula, right eye E13.3522 Other specified diabetes mellitus with proliferative diabetic retinopathy with traction retinal detachment involving the macula, bilateral E13.3523 Other specified diabetes mellitus with proliferative diabetic retinopathy with traction retinal detachment not involving the macula, pight eye E13.3531 Other specified diabetes mellitus with proliferative diabetic retinopathy with traction retinal detachment not involv				
E13.3419 Other specified diabetes mellitus with severe nonproliferative diabetic retinopathy with macular edema, unspecified eye E13.3491 Other specified diabetes mellitus with severe nonproliferative diabetic retinopathy without macular edema, right eye E13.3492 Other specified diabetes mellitus with severe nonproliferative diabetic retinopathy without macular edema, left eye E13.3493 Other specified diabetes mellitus with severe nonproliferative diabetic retinopathy without macular edema, left eye E13.3499 Other specified diabetes mellitus with severe nonproliferative diabetic retinopathy without macular edema, bilateral E13.3511 Other specified diabetes mellitus with severe nonproliferative diabetic retinopathy with without macular edema, unspecified eye E13.3512 Other specified diabetes mellitus with proliferative diabetic retinopathy with macular edema, right eye E13.3513 Other specified diabetes mellitus with proliferative diabetic retinopathy with macular edema, left eye E13.3519 Other specified diabetes mellitus with proliferative diabetic retinopathy with macular edema, bilateral E13.3519 Other specified diabetes mellitus with proliferative diabetic retinopathy with macular edema, unspecified eye E13.3510 Other specified diabetes mellitus with proliferative diabetic retinopathy with macular edema, unspecified eye E13.3511 Other specified diabetes mellitus with proliferative diabetic retinopathy with macular edema, unspecified eye E13.3520 Other specified diabetes mellitus with proliferative diabetic retinopathy with traction retinal detachment involving the macula, left eye E13.3521 Other specified diabetes mellitus with proliferative diabetic retinopathy with traction retinal detachment involving the macula, unspecified eye E13.3522 Other specified diabetes mellitus with proliferative diabetic retinopathy with traction retinal detachment involving the macula, left eye E13.3532 Other specified diabetes mellitus with proliferative diabetic retinopathy with traction retinal detachment not involving the m	E13.3413	·	ICD-10-CM	Diagnosis
retinopathy with macular edema, unspecified eye E13.3491 Other specified diabetes mellitus with severe nonproliferative diabetic retinopathy without macular edema, right eye E13.3492 Other specified diabetes mellitus with severe nonproliferative diabetic retinopathy without macular edema, left eye E13.3493 Other specified diabetes mellitus with severe nonproliferative diabetic retinopathy without macular edema, left eye E13.3499 Other specified diabetes mellitus with severe nonproliferative diabetic retinopathy without macular edema, bilateral E13.3511 Other specified diabetes mellitus with severe nonproliferative diabetic retinopathy without macular edema, unspecified eye E13.3512 Other specified diabetes mellitus with proliferative diabetic retinopathy with macular edema, right eye E13.3513 Other specified diabetes mellitus with proliferative diabetic retinopathy with macular edema, left eye E13.3513 Other specified diabetes mellitus with proliferative diabetic retinopathy with macular edema, left eye E13.3519 Other specified diabetes mellitus with proliferative diabetic retinopathy with macular edema, unspecified eye E13.3521 Other specified diabetes mellitus with proliferative diabetic retinopathy with macular edema, unspecified eye E13.3522 Other specified diabetes mellitus with proliferative diabetic retinopathy with macular edema, unspecified eye E13.3523 Other specified diabetes mellitus with proliferative diabetic retinopathy with macular edema, unspecified eye E13.3529 Other specified diabetes mellitus with proliferative diabetic retinopathy with macular retinal detachment involving the macula, left eye E13.3530 Other specified diabetes mellitus with proliferative diabetic retinopathy with macular retinal detachment involving the macula, bilateral E13.3531 Other specified diabetes mellitus with proliferative diabetic retinopathy with macular retinal detachment involving the macula, left eye E13.3532 Other specified diabetes mellitus with proliferative diabetic retinopathy with macular				
E13.3491 Other specified diabetes mellitus with severe nonproliferative diabetic retinopathy without macular edema, right eye E13.3492 Other specified diabetes mellitus with severe nonproliferative diabetic retinopathy without macular edema, left eye E13.3493 Other specified diabetes mellitus with severe nonproliferative diabetic retinopathy without macular edema, bilateral E13.3499 Other specified diabetes mellitus with severe nonproliferative diabetic retinopathy without macular edema, unspecified eye E13.3511 Other specified diabetes mellitus with proliferative diabetic retinopathy with macular edema, unspecified eye E13.3512 Other specified diabetes mellitus with proliferative diabetic retinopathy with macular edema, right eye E13.3513 Other specified diabetes mellitus with proliferative diabetic retinopathy with macular edema, bilateral E13.3513 Other specified diabetes mellitus with proliferative diabetic retinopathy with macular edema, bilateral E13.3519 Other specified diabetes mellitus with proliferative diabetic retinopathy with macular edema, unspecified eye E13.3521 Other specified diabetes mellitus with proliferative diabetic retinopathy with macular edema, unspecified eye E13.3522 Other specified diabetes mellitus with proliferative diabetic retinopathy with traction retinal detachment involving the macula, left eye E13.3523 Other specified diabetes mellitus with proliferative diabetic retinopathy with traction retinal detachment involving the macula, left eye E13.3529 Other specified diabetes mellitus with proliferative diabetic retinopathy with traction retinal detachment involving the macula, left eye E13.3531 Other specified diabetes mellitus with proliferative diabetic retinopathy with traction retinal detachment mot involving the macula, left eye E13.3532 Other specified diabetes mellitus with proliferative diabetic retinopathy with traction retinal detachment not involving the macula, left eye E13.3533 Other specified diabetes mellitus with proliferative diabetic retinopathy	E13.3419	·	ICD-10-CM	Diagnosis
retinopathy without macular edema, right eye E13.3492 Other specified diabetes mellitus with severe nonproliferative diabetic retinopathy without macular edema, left eye E13.3493 Other specified diabetes mellitus with severe nonproliferative diabetic retinopathy without macular edema, bilateral E13.3499 Other specified diabetes mellitus with severe nonproliferative diabetic retinopathy without macular edema, unspecified eye E13.3511 Other specified diabetes mellitus with proliferative diabetic retinopathy with macular edema, unspecified eye E13.3512 Other specified diabetes mellitus with proliferative diabetic retinopathy with macular edema, right eye E13.3513 Other specified diabetes mellitus with proliferative diabetic retinopathy with macular edema, left eye E13.3519 Other specified diabetes mellitus with proliferative diabetic retinopathy with macular edema, bilateral E13.3519 Other specified diabetes mellitus with proliferative diabetic retinopathy with macular edema, unspecified eye E13.3521 Other specified diabetes mellitus with proliferative diabetic retinopathy with macular edema, unspecified eye E13.3522 Other specified diabetes mellitus with proliferative diabetic retinopathy with traction retinal detachment involving the macula, right eye E13.3523 Other specified diabetes mellitus with proliferative diabetic retinopathy with traction retinal detachment involving the macula, left eye E13.3529 Other specified diabetes mellitus with proliferative diabetic retinopathy with traction retinal detachment involving the macula, left eye E13.3531 Other specified diabetes mellitus with proliferative diabetic retinopathy with traction retinal detachment involving the macula, unspecified eye E13.3532 Other specified diabetes mellitus with proliferative diabetic retinopathy with traction retinal detachment not involving the macula, left eye E13.3533 Other specified diabetes mellitus with proliferative diabetic retinopathy with traction retinal detachment not involving the macula, left eye E13.3533				
E13.3492 Other specified diabetes mellitus with severe nonproliferative diabetic retinopathy without macular edema, left eye E13.3493 Other specified diabetes mellitus with severe nonproliferative diabetic retinopathy without macular edema, bilateral E13.3499 Other specified diabetes mellitus with severe nonproliferative diabetic retinopathy without macular edema, unspecified eye E13.3511 Other specified diabetes mellitus with proliferative diabetic retinopathy with macular edema, right eye E13.3512 Other specified diabetes mellitus with proliferative diabetic retinopathy with macular edema, left eye E13.3513 Other specified diabetes mellitus with proliferative diabetic retinopathy with macular edema, left eye E13.3514 Other specified diabetes mellitus with proliferative diabetic retinopathy with macular edema, bilateral E13.3515 Other specified diabetes mellitus with proliferative diabetic retinopathy with macular edema, unspecified eye E13.3516 Other specified diabetes mellitus with proliferative diabetic retinopathy with traction retinal detachment involving the macula, right eye E13.3521 Other specified diabetes mellitus with proliferative diabetic retinopathy with traction retinal detachment involving the macula, left eye E13.3522 Other specified diabetes mellitus with proliferative diabetic retinopathy with traction retinal detachment involving the macula, bilateral E13.3523 Other specified diabetes mellitus with proliferative diabetic retinopathy with traction retinal detachment involving the macula, unspecified eye E13.3531 Other specified diabetes mellitus with proliferative diabetic retinopathy with traction retinal detachment not involving the macula, right eye E13.3532 Other specified diabetes mellitus with proliferative diabetic retinopathy with traction retinal detachment not involving the macula, left eye E13.3533 Other specified diabetes mellitus with proliferative diabetic retinopathy with traction retinal detachment not involving the macula, left eye E13.3533 Other specified diabetes mellitus	E13.3491		ICD-10-CM	Diagnosis
retinopathy without macular edema, left eye E13.3493 Other specified diabetes mellitus with severe nonproliferative diabetic retinopathy without macular edema, bilateral E13.3499 Other specified diabetes mellitus with severe nonproliferative diabetic retinopathy without macular edema, unspecified eye E13.3511 Other specified diabetes mellitus with proliferative diabetic retinopathy with macular edema, right eye E13.3512 Other specified diabetes mellitus with proliferative diabetic retinopathy with macular edema, left eye E13.3513 Other specified diabetes mellitus with proliferative diabetic retinopathy with macular edema, left eye E13.3519 Other specified diabetes mellitus with proliferative diabetic retinopathy with macular edema, bilateral E13.3519 Other specified diabetes mellitus with proliferative diabetic retinopathy with macular edema, unspecified eye E13.3521 Other specified diabetes mellitus with proliferative diabetic retinopathy with traction retinal detachment involving the macula, right eye E13.3522 Other specified diabetes mellitus with proliferative diabetic retinopathy with traction retinal detachment involving the macula, left eye E13.3523 Other specified diabetes mellitus with proliferative diabetic retinopathy with traction retinal detachment involving the macula, bilateral E13.3529 Other specified diabetes mellitus with proliferative diabetic retinopathy with traction retinal detachment involving the macula, bilateral E13.3531 Other specified diabetes mellitus with proliferative diabetic retinopathy with traction retinal detachment not involving the macula, right eye E13.3532 Other specified diabetes mellitus with proliferative diabetic retinopathy with traction retinal detachment not involving the macula, pilateral E13.3533 Other specified diabetes mellitus with proliferative diabetic retinopathy with traction retinal detachment not involving the macula, left eye E13.3533 Other specified diabetes mellitus with proliferative diabetic retinopathy with traction retinal detachmen				
E13.3493 Other specified diabetes mellitus with severe nonproliferative diabetic retinopathy without macular edema, bilateral E13.3499 Other specified diabetes mellitus with severe nonproliferative diabetic retinopathy with out macular edema, unspecified eye E13.3511 Other specified diabetes mellitus with proliferative diabetic retinopathy with macular edema, right eye E13.3512 Other specified diabetes mellitus with proliferative diabetic retinopathy with macular edema, left eye E13.3513 Other specified diabetes mellitus with proliferative diabetic retinopathy with macular edema, bilateral E13.3519 Other specified diabetes mellitus with proliferative diabetic retinopathy with macular edema, bilateral E13.3521 Other specified diabetes mellitus with proliferative diabetic retinopathy with macular edema, unspecified eye E13.3522 Other specified diabetes mellitus with proliferative diabetic retinopathy with traction retinal detachment involving the macula, right eye E13.3523 Other specified diabetes mellitus with proliferative diabetic retinopathy with traction retinal detachment involving the macula, left eye E13.3523 Other specified diabetes mellitus with proliferative diabetic retinopathy with traction retinal detachment involving the macula, bilateral E13.3529 Other specified diabetes mellitus with proliferative diabetic retinopathy with traction retinal detachment involving the macula, unspecified eye E13.3531 Other specified diabetes mellitus with proliferative diabetic retinopathy with traction retinal detachment involving the macula, unspecified eye E13.3532 Other specified diabetes mellitus with proliferative diabetic retinopathy with traction retinal detachment not involving the macula, right eye E13.3533 Other specified diabetes mellitus with proliferative diabetic retinopathy with traction retinal detachment not involving the macula, left eye E13.3533 Other specified diabetes mellitus with proliferative diabetic retinopathy with traction retinal detachment not involving the macula, bilateral E13.3539 Ot	E13.3492	·	ICD-10-CM	Diagnosis
retinopathy without macular edema, bilateral E13.3499 Other specified diabetes mellitus with severe nonproliferative diabetic retinopathy without macular edema, unspecified eye E13.3511 Other specified diabetes mellitus with proliferative diabetic retinopathy with macular edema, right eye E13.3512 Other specified diabetes mellitus with proliferative diabetic retinopathy with macular edema, left eye E13.3513 Other specified diabetes mellitus with proliferative diabetic retinopathy with macular edema, left eye E13.3519 Other specified diabetes mellitus with proliferative diabetic retinopathy with macular edema, bilateral E13.3510 Other specified diabetes mellitus with proliferative diabetic retinopathy with macular edema, unspecified eye E13.3521 Other specified diabetes mellitus with proliferative diabetic retinopathy with macular edema, unspecified eye E13.3522 Other specified diabetes mellitus with proliferative diabetic retinopathy with traction retinal detachment involving the macula, right eye E13.3523 Other specified diabetes mellitus with proliferative diabetic retinopathy with traction retinal detachment involving the macula, left eye E13.3529 Other specified diabetes mellitus with proliferative diabetic retinopathy with traction retinal detachment involving the macula, unspecified eye E13.3531 Other specified diabetes mellitus with proliferative diabetic retinopathy with traction retinal detachment involving the macula, unspecified eye E13.3532 Other specified diabetes mellitus with proliferative diabetic retinopathy with traction retinal detachment not involving the macula, right eye E13.3533 Other specified diabetes mellitus with proliferative diabetic retinopathy with traction retinal detachment not involving the macula, left eye E13.3539 Other specified diabetes mellitus with proliferative diabetic retinopathy with ICD-10-CM Diagnosis traction retinal detachment not involving the macula, left eye E13.3539 Other specified diabetes mellitus with proliferative diabetic retinopathy with I				
E13.3499 Other specified diabetes mellitus with severe nonproliferative diabetic retinopathy without macular edema, unspecified eye E13.3511 Other specified diabetes mellitus with proliferative diabetic retinopathy with ICD-10-CM Diagnosis macular edema, right eye E13.3512 Other specified diabetes mellitus with proliferative diabetic retinopathy with macular edema, left eye E13.3513 Other specified diabetes mellitus with proliferative diabetic retinopathy with macular edema, bilateral E13.3519 Other specified diabetes mellitus with proliferative diabetic retinopathy with macular edema, unspecified eye E13.3521 Other specified diabetes mellitus with proliferative diabetic retinopathy with macular edema, unspecified eye E13.3522 Other specified diabetes mellitus with proliferative diabetic retinopathy with traction retinal detachment involving the macula, right eye E13.3523 Other specified diabetes mellitus with proliferative diabetic retinopathy with traction retinal detachment involving the macula, left eye E13.3529 Other specified diabetes mellitus with proliferative diabetic retinopathy with traction retinal detachment involving the macula, bilateral E13.3529 Other specified diabetes mellitus with proliferative diabetic retinopathy with traction retinal detachment involving the macula, unspecified eye E13.3531 Other specified diabetes mellitus with proliferative diabetic retinopathy with traction retinal detachment not involving the macula, right eye E13.3532 Other specified diabetes mellitus with proliferative diabetic retinopathy with traction retinal detachment not involving the macula, left eye E13.3533 Other specified diabetes mellitus with proliferative diabetic retinopathy with traction retinal detachment not involving the macula, left eye E13.3539 Other specified diabetes mellitus with proliferative diabetic retinopathy with ICD-10-CM Diagnosis traction retinal detachment not involving the macula, left eye	E13.3493	·	ICD-10-CM	Diagnosis
retinopathy without macular edema, unspecified eye E13.3511 Other specified diabetes mellitus with proliferative diabetic retinopathy with macular edema, right eye E13.3512 Other specified diabetes mellitus with proliferative diabetic retinopathy with macular edema, left eye E13.3513 Other specified diabetes mellitus with proliferative diabetic retinopathy with macular edema, bilateral E13.3519 Other specified diabetes mellitus with proliferative diabetic retinopathy with macular edema, unspecified eye E13.3521 Other specified diabetes mellitus with proliferative diabetic retinopathy with macular edema, unspecified eye E13.3522 Other specified diabetes mellitus with proliferative diabetic retinopathy with macular retinal detachment involving the macula, right eye E13.3523 Other specified diabetes mellitus with proliferative diabetic retinopathy with macular retinal detachment involving the macula, left eye E13.3523 Other specified diabetes mellitus with proliferative diabetic retinopathy with macular retinal detachment involving the macula, bilateral E13.3529 Other specified diabetes mellitus with proliferative diabetic retinopathy with macular retinal detachment involving the macula, unspecified eye E13.3531 Other specified diabetes mellitus with proliferative diabetic retinopathy with macular retinal detachment involving the macular retinopathy with macular retinopathy with macular retinal detachment involving the macular retinopathy with macular retinal detachment involving the macular retinopathy with macular retinopathy with macular retinopathy with proliferative diabetic retinopathy with macular retinal detachment involving the macular retinopathy with macular retinopathy				
E13.3511 Other specified diabetes mellitus with proliferative diabetic retinopathy with macular edema, right eye E13.3512 Other specified diabetes mellitus with proliferative diabetic retinopathy with macular edema, left eye E13.3513 Other specified diabetes mellitus with proliferative diabetic retinopathy with macular edema, bilateral E13.3519 Other specified diabetes mellitus with proliferative diabetic retinopathy with macular edema, unspecified eye E13.3521 Other specified diabetes mellitus with proliferative diabetic retinopathy with traction retinal detachment involving the macula, right eye E13.3522 Other specified diabetes mellitus with proliferative diabetic retinopathy with traction retinal detachment involving the macula, left eye E13.3523 Other specified diabetes mellitus with proliferative diabetic retinopathy with traction retinal detachment involving the macula, left eye E13.3529 Other specified diabetes mellitus with proliferative diabetic retinopathy with traction retinal detachment involving the macula, unspecified eye E13.3529 Other specified diabetes mellitus with proliferative diabetic retinopathy with traction retinal detachment involving the macula, unspecified eye E13.3531 Other specified diabetes mellitus with proliferative diabetic retinopathy with traction retinal detachment not involving the macula, right eye E13.3532 Other specified diabetes mellitus with proliferative diabetic retinopathy with traction retinal detachment not involving the macula, left eye E13.3533 Other specified diabetes mellitus with proliferative diabetic retinopathy with traction retinal detachment not involving the macula, left eye E13.3533 Other specified diabetes mellitus with proliferative diabetic retinopathy with traction retinal detachment not involving the macula, left eye E13.3539 Other specified diabetes mellitus with proliferative diabetic retinopathy with traction retinal detachment not involving the macula, bilateral	E13.3499	·	ICD-10-CM	Diagnosis
macular edema, right eye E13.3512 Other specified diabetes mellitus with proliferative diabetic retinopathy with macular edema, left eye E13.3513 Other specified diabetes mellitus with proliferative diabetic retinopathy with macular edema, bilateral E13.3519 Other specified diabetes mellitus with proliferative diabetic retinopathy with macular edema, unspecified eye E13.3521 Other specified diabetes mellitus with proliferative diabetic retinopathy with traction retinal detachment involving the macula, right eye E13.3522 Other specified diabetes mellitus with proliferative diabetic retinopathy with traction retinal detachment involving the macula, left eye E13.3523 Other specified diabetes mellitus with proliferative diabetic retinopathy with traction retinal detachment involving the macula, left eye E13.3529 Other specified diabetes mellitus with proliferative diabetic retinopathy with traction retinal detachment involving the macula, unspecified eye E13.3531 Other specified diabetes mellitus with proliferative diabetic retinopathy with traction retinal detachment involving the macula, unspecified eye E13.3532 Other specified diabetes mellitus with proliferative diabetic retinopathy with traction retinal detachment not involving the macula, right eye E13.3533 Other specified diabetes mellitus with proliferative diabetic retinopathy with traction retinal detachment not involving the macula, left eye E13.3533 Other specified diabetes mellitus with proliferative diabetic retinopathy with traction retinal detachment not involving the macula, left eye E13.3539 Other specified diabetes mellitus with proliferative diabetic retinopathy with traction retinal detachment not involving the macula, bilateral E13.3539 Other specified diabetes mellitus with proliferative diabetic retinopathy with traction retinal detachment not involving the macula, bilateral				
E13.3512 Other specified diabetes mellitus with proliferative diabetic retinopathy with macular edema, left eye E13.3513 Other specified diabetes mellitus with proliferative diabetic retinopathy with macular edema, bilateral E13.3519 Other specified diabetes mellitus with proliferative diabetic retinopathy with macular edema, unspecified eye E13.3521 Other specified diabetes mellitus with proliferative diabetic retinopathy with traction retinal detachment involving the macula, right eye E13.3522 Other specified diabetes mellitus with proliferative diabetic retinopathy with traction retinal detachment involving the macula, left eye E13.3523 Other specified diabetes mellitus with proliferative diabetic retinopathy with traction retinal detachment involving the macula, left eye E13.3529 Other specified diabetes mellitus with proliferative diabetic retinopathy with traction retinal detachment involving the macula, bilateral E13.3531 Other specified diabetes mellitus with proliferative diabetic retinopathy with traction retinal detachment involving the macula, unspecified eye E13.3531 Other specified diabetes mellitus with proliferative diabetic retinopathy with traction retinal detachment not involving the macula, right eye E13.3532 Other specified diabetes mellitus with proliferative diabetic retinopathy with traction retinal detachment not involving the macula, left eye E13.3533 Other specified diabetes mellitus with proliferative diabetic retinopathy with traction retinal detachment not involving the macula, left eye E13.3533 Other specified diabetes mellitus with proliferative diabetic retinopathy with traction retinal detachment not involving the macula, bilateral E13.3539 Other specified diabetes mellitus with proliferative diabetic retinopathy with traction retinal detachment not involving the macula, bilateral E13.3539 Other specified diabetes mellitus with proliferative diabetic retinopathy with traction retinal detachment not involving the macula, bilateral	E13.3511		ICD-10-CM	Diagnosis
macular edema, left eye E13.3513 Other specified diabetes mellitus with proliferative diabetic retinopathy with macular edema, bilateral E13.3519 Other specified diabetes mellitus with proliferative diabetic retinopathy with macular edema, unspecified eye E13.3521 Other specified diabetes mellitus with proliferative diabetic retinopathy with traction retinal detachment involving the macula, right eye E13.3522 Other specified diabetes mellitus with proliferative diabetic retinopathy with traction retinal detachment involving the macula, left eye E13.3523 Other specified diabetes mellitus with proliferative diabetic retinopathy with traction retinal detachment involving the macula, bilateral E13.3529 Other specified diabetes mellitus with proliferative diabetic retinopathy with traction retinal detachment involving the macula, unspecified eye E13.3531 Other specified diabetes mellitus with proliferative diabetic retinopathy with traction retinal detachment not involving the macula, right eye E13.3532 Other specified diabetes mellitus with proliferative diabetic retinopathy with traction retinal detachment not involving the macula, right eye E13.3533 Other specified diabetes mellitus with proliferative diabetic retinopathy with traction retinal detachment not involving the macula, left eye E13.3533 Other specified diabetes mellitus with proliferative diabetic retinopathy with traction retinal detachment not involving the macula, left eye E13.3539 Other specified diabetes mellitus with proliferative diabetic retinopathy with traction retinal detachment not involving the macula, left eye E13.3539 Other specified diabetes mellitus with proliferative diabetic retinopathy with traction retinal detachment not involving the macula, left eye E13.3539 Other specified diabetes mellitus with proliferative diabetic retinopathy with traction retinal detachment not involving the macula, left eye	540 0 5 40		105 10 011	5
E13.3513 Other specified diabetes mellitus with proliferative diabetic retinopathy with macular edema, bilateral E13.3519 Other specified diabetes mellitus with proliferative diabetic retinopathy with macular edema, unspecified eye E13.3521 Other specified diabetes mellitus with proliferative diabetic retinopathy with traction retinal detachment involving the macula, right eye E13.3522 Other specified diabetes mellitus with proliferative diabetic retinopathy with traction retinal detachment involving the macula, left eye E13.3523 Other specified diabetes mellitus with proliferative diabetic retinopathy with traction retinal detachment involving the macula, left eye E13.3529 Other specified diabetes mellitus with proliferative diabetic retinopathy with traction retinal detachment involving the macula, unspecified eye E13.3531 Other specified diabetes mellitus with proliferative diabetic retinopathy with traction retinal detachment not involving the macula, right eye E13.3532 Other specified diabetes mellitus with proliferative diabetic retinopathy with traction retinal detachment not involving the macula, right eye E13.3533 Other specified diabetes mellitus with proliferative diabetic retinopathy with traction retinal detachment not involving the macula, left eye E13.3533 Other specified diabetes mellitus with proliferative diabetic retinopathy with traction retinal detachment not involving the macula, left eye E13.3539 Other specified diabetes mellitus with proliferative diabetic retinopathy with traction retinal detachment not involving the macula, bilateral E13.3539 Other specified diabetes mellitus with proliferative diabetic retinopathy with traction retinal detachment not involving the macula, bilateral	E13.3512		ICD-10-CM	Diagnosis
macular edema, bilateral E13.3519 Other specified diabetes mellitus with proliferative diabetic retinopathy with macular edema, unspecified eye E13.3521 Other specified diabetes mellitus with proliferative diabetic retinopathy with traction retinal detachment involving the macula, right eye E13.3522 Other specified diabetes mellitus with proliferative diabetic retinopathy with traction retinal detachment involving the macula, left eye E13.3523 Other specified diabetes mellitus with proliferative diabetic retinopathy with traction retinal detachment involving the macula, left eye E13.3529 Other specified diabetes mellitus with proliferative diabetic retinopathy with traction retinal detachment involving the macula, unspecified eye E13.3531 Other specified diabetes mellitus with proliferative diabetic retinopathy with traction retinal detachment not involving the macula, right eye E13.3532 Other specified diabetes mellitus with proliferative diabetic retinopathy with traction retinal detachment not involving the macula, right eye E13.3533 Other specified diabetes mellitus with proliferative diabetic retinopathy with traction retinal detachment not involving the macula, left eye E13.3533 Other specified diabetes mellitus with proliferative diabetic retinopathy with traction retinal detachment not involving the macula, left eye E13.3539 Other specified diabetes mellitus with proliferative diabetic retinopathy with traction retinal detachment not involving the macula, bilateral E13.3539 Other specified diabetes mellitus with proliferative diabetic retinopathy with traction retinal detachment not involving the macula, bilateral	E42 2E42	·	100 40 604	Diamonia
E13.3519 Other specified diabetes mellitus with proliferative diabetic retinopathy with macular edema, unspecified eye E13.3521 Other specified diabetes mellitus with proliferative diabetic retinopathy with traction retinal detachment involving the macula, right eye E13.3522 Other specified diabetes mellitus with proliferative diabetic retinopathy with traction retinal detachment involving the macula, left eye E13.3523 Other specified diabetes mellitus with proliferative diabetic retinopathy with traction retinal detachment involving the macula, bilateral E13.3529 Other specified diabetes mellitus with proliferative diabetic retinopathy with traction retinal detachment involving the macula, unspecified eye E13.3531 Other specified diabetes mellitus with proliferative diabetic retinopathy with traction retinal detachment not involving the macula, right eye E13.3532 Other specified diabetes mellitus with proliferative diabetic retinopathy with traction retinal detachment not involving the macula, left eye E13.3533 Other specified diabetes mellitus with proliferative diabetic retinopathy with traction retinal detachment not involving the macula, left eye E13.3533 Other specified diabetes mellitus with proliferative diabetic retinopathy with traction retinal detachment not involving the macula, bilateral E13.3539 Other specified diabetes mellitus with proliferative diabetic retinopathy with ICD-10-CM Diagnosis	E13.3513		ICD-10-CIVI	Diagnosis
macular edema, unspecified eye E13.3521 Other specified diabetes mellitus with proliferative diabetic retinopathy with traction retinal detachment involving the macula, right eye E13.3522 Other specified diabetes mellitus with proliferative diabetic retinopathy with traction retinal detachment involving the macula, left eye E13.3523 Other specified diabetes mellitus with proliferative diabetic retinopathy with traction retinal detachment involving the macula, bilateral E13.3529 Other specified diabetes mellitus with proliferative diabetic retinopathy with traction retinal detachment involving the macula, unspecified eye E13.3531 Other specified diabetes mellitus with proliferative diabetic retinopathy with traction retinal detachment not involving the macula, right eye E13.3532 Other specified diabetes mellitus with proliferative diabetic retinopathy with traction retinal detachment not involving the macula, left eye E13.3533 Other specified diabetes mellitus with proliferative diabetic retinopathy with traction retinal detachment not involving the macula, left eye E13.3533 Other specified diabetes mellitus with proliferative diabetic retinopathy with traction retinal detachment not involving the macula, bilateral E13.3539 Other specified diabetes mellitus with proliferative diabetic retinopathy with traction retinal detachment not involving the macula, bilateral	F12 2F10		ICD 10 CM	Diagnosis
E13.3521 Other specified diabetes mellitus with proliferative diabetic retinopathy with traction retinal detachment involving the macula, right eye E13.3522 Other specified diabetes mellitus with proliferative diabetic retinopathy with traction retinal detachment involving the macula, left eye E13.3523 Other specified diabetes mellitus with proliferative diabetic retinopathy with traction retinal detachment involving the macula, bilateral E13.3529 Other specified diabetes mellitus with proliferative diabetic retinopathy with traction retinal detachment involving the macula, unspecified eye E13.3531 Other specified diabetes mellitus with proliferative diabetic retinopathy with traction retinal detachment not involving the macula, right eye E13.3532 Other specified diabetes mellitus with proliferative diabetic retinopathy with traction retinal detachment not involving the macula, left eye E13.3533 Other specified diabetes mellitus with proliferative diabetic retinopathy with traction retinal detachment not involving the macula, left eye E13.3533 Other specified diabetes mellitus with proliferative diabetic retinopathy with traction retinal detachment not involving the macula, bilateral E13.3539 Other specified diabetes mellitus with proliferative diabetic retinopathy with ICD-10-CM Diagnosis	E13.3319		ICD-10-CIVI	Diagnosis
traction retinal detachment involving the macula, right eye E13.3522 Other specified diabetes mellitus with proliferative diabetic retinopathy with traction retinal detachment involving the macula, left eye E13.3523 Other specified diabetes mellitus with proliferative diabetic retinopathy with traction retinal detachment involving the macula, bilateral E13.3529 Other specified diabetes mellitus with proliferative diabetic retinopathy with traction retinal detachment involving the macula, unspecified eye E13.3531 Other specified diabetes mellitus with proliferative diabetic retinopathy with traction retinal detachment not involving the macula, right eye E13.3532 Other specified diabetes mellitus with proliferative diabetic retinopathy with traction retinal detachment not involving the macula, left eye E13.3533 Other specified diabetes mellitus with proliferative diabetic retinopathy with traction retinal detachment not involving the macula, left eye E13.3539 Other specified diabetes mellitus with proliferative diabetic retinopathy with traction retinal detachment not involving the macula, bilateral E13.3539 Other specified diabetes mellitus with proliferative diabetic retinopathy with ICD-10-CM Diagnosis	F12 2521		ICD-10-CM	Diagnosis
E13.3522 Other specified diabetes mellitus with proliferative diabetic retinopathy with traction retinal detachment involving the macula, left eye E13.3523 Other specified diabetes mellitus with proliferative diabetic retinopathy with traction retinal detachment involving the macula, bilateral E13.3529 Other specified diabetes mellitus with proliferative diabetic retinopathy with traction retinal detachment involving the macula, unspecified eye E13.3531 Other specified diabetes mellitus with proliferative diabetic retinopathy with traction retinal detachment not involving the macula, right eye E13.3532 Other specified diabetes mellitus with proliferative diabetic retinopathy with traction retinal detachment not involving the macula, left eye E13.3533 Other specified diabetes mellitus with proliferative diabetic retinopathy with traction retinal detachment not involving the macula, bilateral E13.3539 Other specified diabetes mellitus with proliferative diabetic retinopathy with ICD-10-CM Diagnosis Taction retinal detachment not involving the macula, bilateral E13.3539 Other specified diabetes mellitus with proliferative diabetic retinopathy with ICD-10-CM Diagnosis	L13.3321		ICD-10-CIVI	Diagnosis
traction retinal detachment involving the macula, left eye E13.3523 Other specified diabetes mellitus with proliferative diabetic retinopathy with traction retinal detachment involving the macula, bilateral E13.3529 Other specified diabetes mellitus with proliferative diabetic retinopathy with traction retinal detachment involving the macula, unspecified eye E13.3531 Other specified diabetes mellitus with proliferative diabetic retinopathy with traction retinal detachment not involving the macula, right eye E13.3532 Other specified diabetes mellitus with proliferative diabetic retinopathy with traction retinal detachment not involving the macula, left eye E13.3533 Other specified diabetes mellitus with proliferative diabetic retinopathy with traction retinal detachment not involving the macula, bilateral E13.3539 Other specified diabetes mellitus with proliferative diabetic retinopathy with ICD-10-CM Diagnosis Taction retinal detachment not involving the macula, bilateral E13.3539 Other specified diabetes mellitus with proliferative diabetic retinopathy with ICD-10-CM Diagnosis	F13 3522		ICD-10-CM	Diagnosis
E13.3523 Other specified diabetes mellitus with proliferative diabetic retinopathy with traction retinal detachment involving the macula, bilateral E13.3529 Other specified diabetes mellitus with proliferative diabetic retinopathy with traction retinal detachment involving the macula, unspecified eye E13.3531 Other specified diabetes mellitus with proliferative diabetic retinopathy with traction retinal detachment not involving the macula, right eye E13.3532 Other specified diabetes mellitus with proliferative diabetic retinopathy with traction retinal detachment not involving the macula, left eye E13.3533 Other specified diabetes mellitus with proliferative diabetic retinopathy with traction retinal detachment not involving the macula, bilateral E13.3539 Other specified diabetes mellitus with proliferative diabetic retinopathy with ICD-10-CM Diagnosis	L13.3322		ICD-10-CIVI	Diagnosis
traction retinal detachment involving the macula, bilateral E13.3529 Other specified diabetes mellitus with proliferative diabetic retinopathy with traction retinal detachment involving the macula, unspecified eye E13.3531 Other specified diabetes mellitus with proliferative diabetic retinopathy with traction retinal detachment not involving the macula, right eye E13.3532 Other specified diabetes mellitus with proliferative diabetic retinopathy with traction retinal detachment not involving the macula, left eye E13.3533 Other specified diabetes mellitus with proliferative diabetic retinopathy with traction retinal detachment not involving the macula, bilateral E13.3539 Other specified diabetes mellitus with proliferative diabetic retinopathy with ICD-10-CM Diagnosis	F13 3523		ICD-10-CM	Diagnosis
E13.3529 Other specified diabetes mellitus with proliferative diabetic retinopathy with traction retinal detachment involving the macula, unspecified eye E13.3531 Other specified diabetes mellitus with proliferative diabetic retinopathy with traction retinal detachment not involving the macula, right eye E13.3532 Other specified diabetes mellitus with proliferative diabetic retinopathy with traction retinal detachment not involving the macula, left eye E13.3533 Other specified diabetes mellitus with proliferative diabetic retinopathy with traction retinal detachment not involving the macula, bilateral E13.3539 Other specified diabetes mellitus with proliferative diabetic retinopathy with ICD-10-CM Diagnosis	L13.3323		100 10 0111	Diagnosis
traction retinal detachment involving the macula, unspecified eye E13.3531 Other specified diabetes mellitus with proliferative diabetic retinopathy with traction retinal detachment not involving the macula, right eye E13.3532 Other specified diabetes mellitus with proliferative diabetic retinopathy with traction retinal detachment not involving the macula, left eye E13.3533 Other specified diabetes mellitus with proliferative diabetic retinopathy with traction retinal detachment not involving the macula, bilateral E13.3539 Other specified diabetes mellitus with proliferative diabetic retinopathy with ICD-10-CM Diagnosis	F13 3529		ICD-10-CM	Diagnosis
E13.3531 Other specified diabetes mellitus with proliferative diabetic retinopathy with traction retinal detachment not involving the macula, right eye E13.3532 Other specified diabetes mellitus with proliferative diabetic retinopathy with traction retinal detachment not involving the macula, left eye E13.3533 Other specified diabetes mellitus with proliferative diabetic retinopathy with traction retinal detachment not involving the macula, bilateral E13.3539 Other specified diabetes mellitus with proliferative diabetic retinopathy with ICD-10-CM Diagnosis	L13.33 L 3		105 10 0111	2106110313
traction retinal detachment not involving the macula, right eye E13.3532 Other specified diabetes mellitus with proliferative diabetic retinopathy with traction retinal detachment not involving the macula, left eye E13.3533 Other specified diabetes mellitus with proliferative diabetic retinopathy with traction retinal detachment not involving the macula, bilateral E13.3539 Other specified diabetes mellitus with proliferative diabetic retinopathy with ICD-10-CM Diagnosis	F13.3531		ICD-10-CM	Diagnosis
E13.3532 Other specified diabetes mellitus with proliferative diabetic retinopathy with traction retinal detachment not involving the macula, left eye E13.3533 Other specified diabetes mellitus with proliferative diabetic retinopathy with traction retinal detachment not involving the macula, bilateral E13.3539 Other specified diabetes mellitus with proliferative diabetic retinopathy with ICD-10-CM Diagnosis			.02 20 0	2148.16616
traction retinal detachment not involving the macula, left eye E13.3533 Other specified diabetes mellitus with proliferative diabetic retinopathy with traction retinal detachment not involving the macula, bilateral E13.3539 Other specified diabetes mellitus with proliferative diabetic retinopathy with ICD-10-CM Diagnosis	E13.3532		ICD-10-CM	Diagnosis
E13.3533 Other specified diabetes mellitus with proliferative diabetic retinopathy with ICD-10-CM Diagnosis traction retinal detachment not involving the macula, bilateral E13.3539 Other specified diabetes mellitus with proliferative diabetic retinopathy with ICD-10-CM Diagnosis				- 100
traction retinal detachment not involving the macula, bilateral E13.3539 Other specified diabetes mellitus with proliferative diabetic retinopathy with ICD-10-CM Diagnosis	E13.3533		ICD-10-CM	Diagnosis
E13.3539 Other specified diabetes mellitus with proliferative diabetic retinopathy with ICD-10-CM Diagnosis				5 · ·
	E13.3539		ICD-10-CM	Diagnosis
		traction retinal detachment not involving the macula, unspecified eye		S

cder_mpl1r_wp176 Page 82 of 116



Appendix G. List of International Classification of Diseases, Ninth Revision, Clinical Modification (ICD-9-CM), International Classification of Diseases, Tenth Revision, Clinical Modification (ICD-10-CM), and Current Procedural Terminology, Fourth Edition (CPT-4) Codes Used to Define Baseline Characteristics in this Request

Code	Description	Code Type	Code Category
E13.3541	Other specified diabetes mellitus with proliferative diabetic retinopathy with	ICD-10-CM	Diagnosis
	combined traction retinal detachment and rhegmatogenous retinal		
	detachment, right eye		
E13.3542	Other specified diabetes mellitus with proliferative diabetic retinopathy with	ICD-10-CM	Diagnosis
	combined traction retinal detachment and rhegmatogenous retinal		
	detachment, left eye		
E13.3543	Other specified diabetes mellitus with proliferative diabetic retinopathy with	ICD-10-CM	Diagnosis
	combined traction retinal detachment and rhegmatogenous retinal		
	detachment, bilateral		
E13.3549	Other specified diabetes mellitus with proliferative diabetic retinopathy with	ICD-10-CM	Diagnosis
	combined traction retinal detachment and rhegmatogenous retinal		
	detachment, unspecified eye		
E13.3551	Other specified diabetes mellitus with stable proliferative diabetic retinopathy,	ICD-10-CM	Diagnosis
	right eye		
E13.3552	Other specified diabetes mellitus with stable proliferative diabetic retinopathy,	ICD-10-CM	Diagnosis
	left eye		
E13.3553	Other specified diabetes mellitus with stable proliferative diabetic retinopathy,	ICD-10-CM	Diagnosis
	bilateral		
E13.3559	Other specified diabetes mellitus with stable proliferative diabetic retinopathy,	ICD-10-CM	Diagnosis
	unspecified eye		
E13.3591	Other specified diabetes mellitus with proliferative diabetic retinopathy	ICD-10-CM	Diagnosis
	without macular edema, right eye		
E13.3592	Other specified diabetes mellitus with proliferative diabetic retinopathy	ICD-10-CM	Diagnosis
	without macular edema, left eye		
E13.3593	Other specified diabetes mellitus with proliferative diabetic retinopathy	ICD-10-CM	Diagnosis
	without macular edema, bilateral		
E13.3599	Other specified diabetes mellitus with proliferative diabetic retinopathy	ICD-10-CM	Diagnosis
	without macular edema, unspecified eye		
E13.36	Other specified diabetes mellitus with diabetic cataract	ICD-10-CM	Diagnosis
E13.37X1	Other specified diabetes mellitus with diabetic macular edema, resolved	ICD-10-CM	Diagnosis
	following treatment, right eye		
E13.37X2	Other specified diabetes mellitus with diabetic macular edema, resolved	ICD-10-CM	Diagnosis
540 0 3 1/0	following treatment, left eye	100 10 011	5.
E13.37X3	Other specified diabetes mellitus with diabetic macular edema, resolved	ICD-10-CM	Diagnosis
E42.27V0	following treatment, bilateral	100 40 614	5
E13.37X9	Other specified diabetes mellitus with diabetic macular edema, resolved	ICD-10-CM	Diagnosis
E42.20	following treatment, unspecified eye	100 40 614	5
E13.39	Other specified diabetes mellitus with other diabetic ophthalmic complication	ICD-10-CM	Diagnosis
E13.40	Other specified diabetes mellitus with diabetic neuropathy, unspecified	ICD-10-CM	Diagnosis
E13.41	Other specified diabetes mellitus with diabetic mononeuropathy	ICD-10-CM	Diagnosis
E13.42	Other specified diabetes mellitus with diabetic polyneuropathy	ICD-10-CM	Diagnosis
E13.43	Other specified diabetes mellitus with diabetic autonomic (poly)neuropathy	ICD-10-CM	Diagnosis
E13.44	Other specified diabetes mellitus with diabetic amyotrophy Other specified diabetes mellitus with other diabetic poursionisal complication	ICD-10-CM	Diagnosis
E13.49	Other specified diabetes mellitus with other diabetic neurological complication		Diagnosis
E13.51	Other specified diabetes mellitus with diabetic peripheral angiopathy without	ICD-TO-CINI	Diagnosis
	gangrene		

cder_mpl1r_wp176 Page 83 of 116



Appendix G. List of International Classification of Diseases, Ninth Revision, Clinical Modification (ICD-9-CM), International Classification of Diseases, Tenth Revision, Clinical Modification (ICD-10-CM), and Current Procedural Terminology, Fourth Edition (CPT-4) Codes Used to Define Baseline Characteristics in this Request

Code	Description	Code Type	Code Category
E13.52	Other specified diabetes mellitus with diabetic peripheral angiopathy with	ICD-10-CM	Diagnosis
	gangrene		
E13.59	Other specified diabetes mellitus with other circulatory complications	ICD-10-CM	Diagnosis
E13.610	Other specified diabetes mellitus with diabetic neuropathic arthropathy	ICD-10-CM	Diagnosis
E13.618	Other specified diabetes mellitus with other diabetic arthropathy	ICD-10-CM	Diagnosis
E13.620	Other specified diabetes mellitus with diabetic dermatitis	ICD-10-CM	Diagnosis
E13.621	Other specified diabetes mellitus with foot ulcer	ICD-10-CM	Diagnosis
E13.622	Other specified diabetes mellitus with other skin ulcer	ICD-10-CM	Diagnosis
E13.628	Other specified diabetes mellitus with other skin complications	ICD-10-CM	Diagnosis
E13.630	Other specified diabetes mellitus with periodontal disease	ICD-10-CM	Diagnosis
E13.638	Other specified diabetes mellitus with other oral complications	ICD-10-CM	Diagnosis
E13.641	Other specified diabetes mellitus with hypoglycemia with coma	ICD-10-CM	Diagnosis
E13.649	Other specified diabetes mellitus with hypoglycemia without coma	ICD-10-CM	Diagnosis
E13.65	Other specified diabetes mellitus with hyperglycemia	ICD-10-CM	Diagnosis
E13.69	Other specified diabetes mellitus with other specified complication	ICD-10-CM	Diagnosis
E13.8	Other specified diabetes mellitus with unspecified complications	ICD-10-CM	Diagnosis
E13.9	Other specified diabetes mellitus without complications	ICD-10-CM	Diagnosis
250	Diabetes mellitus	ICD-10-CM	Diagnosis
250.0	Diabetes mellitus without mention of complication	ICD-10-CM	Diagnosis
250.00	Diabetes mellitus without mention of complication, type II or unspecified type,	ICD-10-CM	Diagnosis
	not stated as uncontrolled		
250.01	Diabetes mellitus without mention of complication, type I [juvenile type], not	ICD-10-CM	Diagnosis
	stated as uncontrolled		
250.02	Diabetes mellitus without mention of complication, type II or unspecified type,	ICD-10-CM	Diagnosis
250.02	uncontrolled	100 40 604	5
250.03	Diabetes mellitus without mention of complication, type I [juvenile type], uncontrolled	ICD-10-CM	Diagnosis
250.1	Diabetes with ketoacidosis	ICD-10-CM	Diagnosis
250.10	Diabetes with ketoacidosis, type II or unspecified type, not stated as	ICD-10-CM	Diagnosis
	uncontrolled		•
250.11	Diabetes with ketoacidosis, type I [juvenile type], not stated as uncontrolled	ICD-10-CM	Diagnosis
250.12	Diabetes with ketoacidosis, type II or unspecified type, uncontrolled	ICD-10-CM	Diagnosis
250.13	Diabetes with ketoacidosis, type I [juvenile type], uncontrolled	ICD-10-CM	Diagnosis
250.2	Diabetes with hyperosmolarity	ICD-10-CM	Diagnosis
250.20	Diabetes with hyperosmolarity, type II or unspecified type, not stated as	ICD-10-CM	Diagnosis
250.21	uncontrolled Diabetes with hyperosmolarity, type I [juvenile type], not stated as	ICD-10-CM	Diagnosis
	uncontrolled		S
250.22	Diabetes with hyperosmolarity, type II or unspecified type, uncontrolled	ICD-10-CM	Diagnosis
250.23	Diabetes with hyperosmolarity, type I [juvenile type], uncontrolled	ICD-10-CM	Diagnosis
250.3	Diabetes with other coma	ICD-10-CM	Diagnosis
250.30	Diabetes with other coma, type II or unspecified type, not stated as	ICD-10-CM	Diagnosis
	uncontrolled		
250.31	Diabetes with other coma, type I [juvenile type], not stated as uncontrolled	ICD-10-CM	Diagnosis
250.32	Diabetes with other coma, type II or unspecified type, uncontrolled	ICD-10-CM	Diagnosis
250.33	Diabetes with other coma, type I [juvenile type], uncontrolled	ICD-10-CM	Diagnosis

cder_mpl1r_wp176 Page 84 of 116



Appendix G. List of International Classification of Diseases, Ninth Revision, Clinical Modification (ICD-9-CM), International Classification of Diseases, Tenth Revision, Clinical Modification (ICD-10-CM), and Current Procedural Terminology, Fourth Edition (CPT-4) Codes Used to Define Baseline Characteristics in this Request

Code	Description	Code Type	Code Category
250.4	Diabetes with renal manifestations	ICD-10-CM	Diagnosis
250.40	Diabetes with renal manifestations, type II or unspecified type, not stated as uncontrolled	ICD-10-CM	Diagnosis
250.41	Diabetes with renal manifestations, type I [juvenile type], not stated as uncontrolled	ICD-10-CM	Diagnosis
250.42	Diabetes with renal manifestations, type II or unspecified type, uncontrolled	ICD-10-CM	Diagnosis
250.43	Diabetes with renal manifestations, type I [juvenile type], uncontrolled	ICD-10-CM	Diagnosis
250.5	Diabetes with ophthalmic manifestations	ICD-10-CM	Diagnosis
250.50	Diabetes with ophthalmic manifestations, type II or unspecified type, not stated as uncontrolled	ICD-10-CM	Diagnosis
250.51	Diabetes with ophthalmic manifestations, type I [juvenile type], not stated as uncontrolled	ICD-10-CM	Diagnosis
250.52	Diabetes with ophthalmic manifestations, type II or unspecified type, uncontrolled	ICD-10-CM	Diagnosis
250.53	Diabetes with ophthalmic manifestations, type I [juvenile type], uncontrolled	ICD-10-CM	Diagnosis
250.6	Diabetes with neurological manifestations	ICD-10-CM	Diagnosis
250.60	Diabetes with neurological manifestations, type II or unspecified type, not stated as uncontrolled	ICD-10-CM	Diagnosis
250.61	Diabetes with neurological manifestations, type I [juvenile type], not stated as uncontrolled	ICD-10-CM	Diagnosis
250.62	Diabetes with neurological manifestations, type II or unspecified type, uncontrolled	ICD-10-CM	Diagnosis
250.63	Diabetes with neurological manifestations, type I [juvenile type], uncontrolled	ICD-10-CM	Diagnosis
250.7	Diabetes with peripheral circulatory disorders	ICD-10-CM	Diagnosis
250.70	Diabetes with peripheral circulatory disorders, type II or unspecified type, not stated as uncontrolled	ICD-10-CM	Diagnosis
250.71	Diabetes with peripheral circulatory disorders, type I [juvenile type], not stated as uncontrolled	I ICD-10-CM	Diagnosis
250.72	Diabetes with peripheral circulatory disorders, type II or unspecified type, uncontrolled	ICD-10-CM	Diagnosis
250.73	Diabetes with peripheral circulatory disorders, type I [juvenile type], uncontrolled	ICD-10-CM	Diagnosis
250.8	Diabetes with other specified manifestations	ICD-10-CM	Diagnosis
250.80	Diabetes with other specified manifestations, type II or unspecified type, not stated as uncontrolled	ICD-10-CM	Diagnosis
250.81	Diabetes with other specified manifestations, type I [juvenile type], not stated as uncontrolled	ICD-10-CM	Diagnosis
250.82	Diabetes with other specified manifestations, type II or unspecified type, uncontrolled	ICD-10-CM	Diagnosis
250.83	Diabetes with other specified manifestations, type I [juvenile type], uncontrolled	ICD-10-CM	Diagnosis
250.9	Diabetes with unspecified complication	ICD-10-CM	Diagnosis
250.90	Diabetes with unspecified complication, type II or unspecified type, not stated as uncontrolled	ICD-10-CM	Diagnosis
250.91	Diabetes with unspecified complication, type I [juvenile type], not stated as uncontrolled	ICD-10-CM	Diagnosis

cder_mpl1r_wp176 Page 85 of 116



Appendix G. List of International Classification of Diseases, Ninth Revision, Clinical Modification (ICD-9-CM), International Classification of Diseases, Tenth Revision, Clinical Modification (ICD-10-CM), and Current Procedural Terminology, Fourth Edition (CPT-4) Codes Used to Define Baseline Characteristics in this Request

Diabetes with unspecified complication, type II or unspecified type, uncontrolled uncontrolled uncontrolled uncontrolled 250.93 Diabetes with unspecified complication, type I (juvenile type), uncontrolled ICD-10-CM Diagnosis 1610.11 Type 1 diabetes mellitus with ketoacidosis with coma ICD-10-CM Diagnosis 1610.11 Type 1 diabetes mellitus with ketoacidosis with coma ICD-10-CM Diagnosis 1610.21 Type I diabetes mellitus with diabetic chronic kidney disease ICD-10-CM Diagnosis 1610.22 Type 1 diabetes mellitus with diabetic diadetic retinopathy with macular edema edema edema IType 1 diabetes mellitus with unspecified diabetic retinopathy with macular edema IType 1 diabetes mellitus with unspecified diabetic retinopathy with macular edema IType 1 diabetes mellitus with unspecified diabetic retinopathy with macular edema IType 1 diabetes mellitus with unspecified diabetic retinopathy with macular edema IType 1 diabetes mellitus with mild nonproliferative diabetic retinopathy with macular edema, right eye IType 1 diabetes mellitus with mild nonproliferative diabetic retinopathy with macular edema, left eye IType 1 diabetes mellitus with mild nonproliferative diabetic retinopathy with macular edema, left eye IType 1 diabetes mellitus with mild nonproliferative diabetic retinopathy with macular edema, unspecified eye IType 1 diabetes mellitus with mild nonproliferative diabetic retinopathy with macular edema, right eye IType 1 diabetes mellitus with mild nonproliferative diabetic retinopathy with macular edema, right eye IType 1 diabetes mellitus with mild nonproliferative diabetic retinopathy without macular edema, left eye IType 1 diabetes mellitus with mild nonproliferative diabetic retinopathy without macular edema, left eye IType 1 diabetes mellitus with mild nonproliferative diabetic retinopathy without macular edema, left eye IType 1 diabetes mellitus with mild nonproliferative diabetic retinopathy without macular edema, left eye IType 1 diabetes mellitus with moderate nonproliferative diabetic retinopathy with mac	Code	Description	Code Type	Code Category
250.93 Diabetes with unspecified complication, type I [juvenile type], uncontrolled ICD-10-CM Diagnosis ICD-10-TM ICD-10-TM Diagnosis	250.92	Diabetes with unspecified complication, type II or unspecified type,	ICD-10-CM	Diagnosis
E10.10 Type 1 diabetes mellitus with ketoacidosis without coma (CD-10-CM Diagnosis CD-10-10-CM Diagnosis CD-10-CM Diagnosis CD-10-		uncontrolled		
E10.10 Type 1 diabetes mellitus with ketoacidosis without coma (CD-10-CM Diagnosis CD-10-10-CM Diagnosis CD-10-CM Diagnosis CD-10-	250.93	Diabetes with unspecified complication, type I [juvenile type], uncontrolled	ICD-10-CM	Diagnosis
E10.21 Type 1 diabetes mellitus with ketoacidosis with coma (CD-10-CM Diagnosis Type 1 diabetes mellitus with diabetic chronic kidney disease (CD-10-CM Diagnosis Type 1 diabetes mellitus with diabetic chronic kidney disease (CD-10-CM Diagnosis Type 1 diabetes mellitus with other diabetic kidney complication (CD-10-CM Diagnosis edema Pype 1 diabetes mellitus with unspecified diabetic retinopathy with macular edema Pype 1 diabetes mellitus with unspecified diabetic retinopathy without macular edema Pype 1 diabetes mellitus with mild nonproliferative diabetic retinopathy with mild CD-10-CM Diagnosis macular edema, right eye (CD-10-CM Diagnosis macular edema, left eye (CD-10-CM Diagnosis macular edema, unspecified eye (CD-10-CM Diagnosis without macular edema, right eye (CD-10-CM Diagnosis without macular edema, left eye (CD-10-CM Diagnosis with macular edema, left eye (CD-10-CM Diagnosis with macular edema, left eye (CD-10-CM Diagnosis without macular edema, left eye (CD-10-CM Diagnosis without macular edema, left eye (CD-10-CM Diagnosis without macular edema, left eye (CD-10-CM Diagnosis withou	E10.10		ICD-10-CM	
E10.21 Type 1 diabetes mellitus with diabetic nephropathy E10.22 Type 1 diabetes mellitus with diabetic chronic kidney disease E10.29 Type 1 diabetes mellitus with other diabetic kidney complication E10.311 Type 1 diabetes mellitus with unspecified diabetic retinopathy with macular edema E10.311 Type 1 diabetes mellitus with unspecified diabetic retinopathy without E10.312 Type 1 diabetes mellitus with unspecified diabetic retinopathy without E10.3131 Type 1 diabetes mellitus with mild nonproliferative diabetic retinopathy with macular edema, right eye E10.3212 Type 1 diabetes mellitus with mild nonproliferative diabetic retinopathy with macular edema, left eye E10.3213 Type 1 diabetes mellitus with mild nonproliferative diabetic retinopathy with macular edema, bilateral E10.3219 Type 1 diabetes mellitus with mild nonproliferative diabetic retinopathy with macular edema, unspecified eye E10.3291 Type 1 diabetes mellitus with mild nonproliferative diabetic retinopathy with macular edema, unspecified eye E10.3292 Type 1 diabetes mellitus with mild nonproliferative diabetic retinopathy with without macular edema, left eye E10.3293 Type 1 diabetes mellitus with mild nonproliferative diabetic retinopathy without macular edema, left eye E10.3294 Type 1 diabetes mellitus with mild nonproliferative diabetic retinopathy without macular edema, left eye E10.3295 Type 1 diabetes mellitus with mild nonproliferative diabetic retinopathy without macular edema, left eye E10.3310 Type 1 diabetes mellitus with moderate nonproliferative diabetic retinopathy with macular edema, left eye E10.3311 Type 1 diabetes mellitus with moderate nonproliferative diabetic retinopathy with macular edema, unspecified eye E10.3311 Type 1 diabetes mellitus with moderate nonproliferative diabetic retinopathy with macular edema, left eye E10.3312 Type 1 diabetes mellitus with moderate nonproliferative diabetic retinopathy with macular edema, left eye E10.3313 Type 1 diabetes mellitus with moderate nonproliferative diabetic retinopathy with macular e	E10.11	Type 1 diabetes mellitus with ketoacidosis with coma	ICD-10-CM	
E10.22 Type 1 diabetes mellitus with other diabetic kidney disease E10.23 Type 1 diabetes mellitus with other diabetic kidney complication [CD-10-CM Diagnosis CD-10-CM Diagnosis edema	E10.21		ICD-10-CM	=
E10.311 Type 1 diabetes mellitus with unspecified diabetic retinopathy with macular edema E10.319 Type 1 diabetes mellitus with unspecified diabetic retinopathy without macular edema E10.3211 Type 1 diabetes mellitus with mild nonproliferative diabetic retinopathy with moderate nonproliferative diabetic retinopathy macular dema, bilateral E10.3291 Type 1 diabetes mellitus with mild nonproliferative diabetic retinopathy macular edema, unspecified eye E10.3292 Type 1 diabetes mellitus with mild nonproliferative diabetic retinopathy mithout macular edema, left eye E10.3293 Type 1 diabetes mellitus with mild nonproliferative diabetic retinopathy mithout macular edema, left eye E10.3294 Type 1 diabetes mellitus with mild nonproliferative diabetic retinopathy mithout macular edema, left eye E10.3315 Type 1 diabetes mellitus with mild nonproliferative diabetic retinopathy mithout macular edema, unspecified eye E10.3316 Type 1 diabetes mellitus with moderate nonproliferative diabetic retinopathy mithout macular edema, unspecified eye E10.3317 Type 1 diabetes mellitus with moderate nonproliferative diabetic retinopathy mithout macular edema, left eye E10.3318 Type 1 diabetes mellitus with moderate nonproliferative diabetic retinopathy mithout macular edema, left eye E10.3319 Type 1 diabetes mellitus with moderate nonproliferative diabetic retinopathy mithout macular edema, unspecified eye E10.3310 Type 1 diabetes mellitus with moderate nonproliferative diabetic retinopathy mithout macular edema, unspecified eye E10.3310 Type 1 diabetes mellitus with moderate nonproliferative diabetic retinopathy mit	E10.22	Type 1 diabetes mellitus with diabetic chronic kidney disease	ICD-10-CM	Diagnosis
E10.311 Type 1 diabetes mellitus with unspecified diabetic retinopathy with macular edema E10.319 Type 1 diabetes mellitus with mild nonproliferative diabetic retinopathy with macular edema, left eye E10.3211 Type 1 diabetes mellitus with mild nonproliferative diabetic retinopathy with macular edema, left eye E10.3212 Type 1 diabetes mellitus with mild nonproliferative diabetic retinopathy with macular edema, left eye E10.3213 Type 1 diabetes mellitus with mild nonproliferative diabetic retinopathy with macular edema, bilateral E10.3219 Type 1 diabetes mellitus with mild nonproliferative diabetic retinopathy with macular edema, bilateral E10.3291 Type 1 diabetes mellitus with mild nonproliferative diabetic retinopathy with macular edema, unspecified eye E10.3292 Type 1 diabetes mellitus with mild nonproliferative diabetic retinopathy without macular edema, left eye E10.3293 Type 1 diabetes mellitus with mild nonproliferative diabetic retinopathy without macular edema, left eye E10.3294 Type 1 diabetes mellitus with mild nonproliferative diabetic retinopathy without macular edema, left eye E10.3295 Type 1 diabetes mellitus with mild nonproliferative diabetic retinopathy without macular edema, left eye E10.3310 Type 1 diabetes mellitus with moderate nonproliferative diabetic retinopathy without macular edema, unspecified eye E10.3311 Type 1 diabetes mellitus with moderate nonproliferative diabetic retinopathy with macular edema, left eye E10.3312 Type 1 diabetes mellitus with moderate nonproliferative diabetic retinopathy with macular edema, left eye E10.3313 Type 1 diabetes mellitus with moderate nonproliferative diabetic retinopathy with macular edema, left eye E10.3310 Type 1 diabetes mellitus with moderate nonproliferative diabetic retinopathy with macular edema, unspecified eye E10.3311 Type 1 diabetes mellitus with moderate nonproliferative diabetic retinopathy with macular edema, left eye E10.3312 Type 1 diabetes mellitus with moderate nonproliferative diabetic retinopathy with moderate ed	E10.29	Type 1 diabetes mellitus with other diabetic kidney complication	ICD-10-CM	Diagnosis
E10.319 Type 1 diabetes mellitus with unspecified diabetic retinopathy without macular edema E10.3211 Type 1 diabetes mellitus with mild nonproliferative diabetic retinopathy with ICD-10-CM Diagnosis macular edema, right eye E10.3212 Type 1 diabetes mellitus with mild nonproliferative diabetic retinopathy with ICD-10-CM Diagnosis macular edema, left eye E10.3213 Type 1 diabetes mellitus with mild nonproliferative diabetic retinopathy with ICD-10-CM Diagnosis macular edema, bilateral E10.3219 Type 1 diabetes mellitus with mild nonproliferative diabetic retinopathy with ICD-10-CM Diagnosis macular edema, unspecified eye E10.3291 Type 1 diabetes mellitus with mild nonproliferative diabetic retinopathy in ICD-10-CM Diagnosis without macular edema, right eye E10.3292 Type 1 diabetes mellitus with mild nonproliferative diabetic retinopathy without macular edema, left eye E10.3293 Type 1 diabetes mellitus with mild nonproliferative diabetic retinopathy without macular edema, left eye E10.3294 Type 1 diabetes mellitus with mild nonproliferative diabetic retinopathy without macular edema, bilateral E10.3295 Type 1 diabetes mellitus with mild nonproliferative diabetic retinopathy without macular edema, unspecified eye E10.3311 Type 1 diabetes mellitus with moderate nonproliferative diabetic retinopathy with mucular edema, unspecified eye E10.3312 Type 1 diabetes mellitus with moderate nonproliferative diabetic retinopathy ICD-10-CM Diagnosis with macular edema, left eye E10.3313 Type 1 diabetes mellitus with moderate nonproliferative diabetic retinopathy ICD-10-CM Diagnosis with macular edema, unspecified eye E10.3319 Type 1 diabetes mellitus with moderate nonproliferative diabetic retinopathy ICD-10-CM Diagnosis with macular edema, unspecified eye E10.3391 Type 1 diabetes mellitus with moderate nonproliferative diabetic retinopathy ICD-10-CM Diagnosis without macular edema, unspecified eye E10.3392 Type 1 diabetes mellitus with moderate nonproliferative diabetic retinopathy ICD-10-CM Diagnosis without macular edema, lef	E10.311		ICD-10-CM	
E10.3211 Type 1 diabetes mellitus with mild nonproliferative diabetic retinopathy mild mild mild mild mild nonproliferative diabetic retinopathy mild mild mild mild mild mild mild mild		edema		
E10.3211 Type 1 diabetes mellitus with mild nonproliferative diabetic retinopathy with nCD-10-CM Diagnosis macular edema, right eye E10.3213 Type 1 diabetes mellitus with mild nonproliferative diabetic retinopathy with nCD-10-CM Diagnosis macular edema, left eye E10.3213 Type 1 diabetes mellitus with mild nonproliferative diabetic retinopathy with nCD-10-CM Diagnosis macular edema, bilateral E10.3219 Type 1 diabetes mellitus with mild nonproliferative diabetic retinopathy with nCD-10-CM Diagnosis macular edema, unspecified eye E10.3291 Type 1 diabetes mellitus with mild nonproliferative diabetic retinopathy ncD-10-CM Diagnosis without macular edema, right eye E10.3292 Type 1 diabetes mellitus with mild nonproliferative diabetic retinopathy ncD-10-CM Diagnosis without macular edema, left eye E10.3293 Type 1 diabetes mellitus with mild nonproliferative diabetic retinopathy ncD-10-CM Diagnosis without macular edema, bilateral E10.3293 Type 1 diabetes mellitus with mild nonproliferative diabetic retinopathy ncD-10-CM Diagnosis without macular edema, unspecified eye E10.3311 Type 1 diabetes mellitus with moderate nonproliferative diabetic retinopathy ncD-10-CM Diagnosis with macular edema, right eye E10.3312 Type 1 diabetes mellitus with moderate nonproliferative diabetic retinopathy ncD-10-CM Diagnosis with macular edema, bilateral E10.3313 Type 1 diabetes mellitus with moderate nonproliferative diabetic retinopathy ncD-10-CM Diagnosis with macular edema, unspecified eye E10.3319 Type 1 diabetes mellitus with moderate nonproliferative diabetic retinopathy ncD-10-CM Diagnosis with macular edema, night eye E10.3391 Type 1 diabetes mellitus with moderate nonproliferative diabetic retinopathy ncD-10-CM Diagnosis without macular edema, longer edema ncpnopaliferative diabetic retinopathy ncD-10-CM Diagnosis without macular edema, left eye E10.3392 Type 1 diabetes mellitus with moderate nonproliferative diabetic retinopathy ncD-10-CM Diagnosis without macular edema, lollateral E10.3393 Type 1 diabetes mellitus with modera	E10.319	Type 1 diabetes mellitus with unspecified diabetic retinopathy without	ICD-10-CM	Diagnosis
macular edema, right eye F10.3212 Type 1 diabetes mellitus with mild nonproliferative diabetic retinopathy with macular edema, left eye F10.3213 Type 1 diabetes mellitus with mild nonproliferative diabetic retinopathy with macular edema, bilateral F10.3219 Type 1 diabetes mellitus with mild nonproliferative diabetic retinopathy with macular edema, unspecified eye F10.3291 Type 1 diabetes mellitus with mild nonproliferative diabetic retinopathy with mild pagnosis without macular edema, right eye F10.3292 Type 1 diabetes mellitus with mild nonproliferative diabetic retinopathy without macular edema, left eye F10.3293 Type 1 diabetes mellitus with mild nonproliferative diabetic retinopathy without macular edema, left eye F10.3294 Type 1 diabetes mellitus with mild nonproliferative diabetic retinopathy without macular edema, bilateral F10.3295 Type 1 diabetes mellitus with mild nonproliferative diabetic retinopathy without macular edema, unspecified eye F10.3311 Type 1 diabetes mellitus with moderate nonproliferative diabetic retinopathy with mucular edema, right eye F10.3312 Type 1 diabetes mellitus with moderate nonproliferative diabetic retinopathy with macular edema, left eye F10.3313 Type 1 diabetes mellitus with moderate nonproliferative diabetic retinopathy with macular edema, left eye F10.3319 Type 1 diabetes mellitus with moderate nonproliferative diabetic retinopathy with macular edema, left eye F10.3310 Type 1 diabetes mellitus with moderate nonproliferative diabetic retinopathy with macular edema, unspecified eye F10.3391 Type 1 diabetes mellitus with moderate nonproliferative diabetic retinopathy with macular edema, right eye F10.3392 Type 1 diabetes mellitus with moderate nonproliferative diabetic retinopathy without macular edema, left eye F10.3393 Type 1 diabetes mellitus with moderate nonproliferative diabetic retinopathy without macular edema, left eye F10.3393 Type 1 diabetes mellitus with moderate nonproliferative diabetic retinopathy without macular edema, unspecified eye F10.		macular edema		
macular edema, right eye E10.3212 Type 1 diabetes mellitus with mild nonproliferative diabetic retinopathy with ICD-10-CM Diagnosis macular edema, left eye E10.3213 Type 1 diabetes mellitus with mild nonproliferative diabetic retinopathy with ICD-10-CM Diagnosis macular edema, bilateral E10.3219 Type 1 diabetes mellitus with mild nonproliferative diabetic retinopathy with ICD-10-CM Diagnosis macular edema, unspecified eye E10.3291 Type 1 diabetes mellitus with mild nonproliferative diabetic retinopathy with ICD-10-CM Diagnosis without macular edema, right eye E10.3292 Type 1 diabetes mellitus with mild nonproliferative diabetic retinopathy without macular edema, left eye E10.3293 Type 1 diabetes mellitus with mild nonproliferative diabetic retinopathy without macular edema, bilateral E10.3293 Type 1 diabetes mellitus with mild nonproliferative diabetic retinopathy without macular edema, bilateral E10.3311 Type 1 diabetes mellitus with moderate nonproliferative diabetic retinopathy with mucular edema, right eye E10.3312 Type 1 diabetes mellitus with moderate nonproliferative diabetic retinopathy with macular edema, right eye E10.3313 Type 1 diabetes mellitus with moderate nonproliferative diabetic retinopathy with macular edema, left eye E10.3313 Type 1 diabetes mellitus with moderate nonproliferative diabetic retinopathy with macular edema, left eye E10.3319 Type 1 diabetes mellitus with moderate nonproliferative diabetic retinopathy with macular edema, unspecified eye E10.3391 Type 1 diabetes mellitus with moderate nonproliferative diabetic retinopathy with moderate edema, right eye E10.3392 Type 1 diabetes mellitus with moderate nonproliferative diabetic retinopathy with moderate edema, right eye E10.3393 Type 1 diabetes mellitus with moderate nonproliferative diabetic retinopathy without macular edema, left eye E10.3393 Type 1 diabetes mellitus with moderate nonproliferative diabetic retinopathy without macular edema, left eye E10.3393 Type 1 diabetes mellitus with moderate nonproliferative	E10.3211	Type 1 diabetes mellitus with mild nonproliferative diabetic retinopathy with	ICD-10-CM	Diagnosis
macular edema, left eye F10.3213 Type 1 diabetes mellitus with mild nonproliferative diabetic retinopathy with macular edema, bilateral F10.3219 Type 1 diabetes mellitus with mild nonproliferative diabetic retinopathy with macular edema, unspecified eye F10.3291 Type 1 diabetes mellitus with mild nonproliferative diabetic retinopathy with without macular edema, right eye F10.3292 Type 1 diabetes mellitus with mild nonproliferative diabetic retinopathy without macular edema, left eye F10.3293 Type 1 diabetes mellitus with mild nonproliferative diabetic retinopathy without macular edema, left eye F10.3293 Type 1 diabetes mellitus with mild nonproliferative diabetic retinopathy without macular edema, bilateral F10.3293 Type 1 diabetes mellitus with mild nonproliferative diabetic retinopathy without macular edema, unspecified eye F10.3311 Type 1 diabetes mellitus with moderate nonproliferative diabetic retinopathy with macular edema, right eye F10.3312 Type 1 diabetes mellitus with moderate nonproliferative diabetic retinopathy with macular edema, left eye F10.3313 Type 1 diabetes mellitus with moderate nonproliferative diabetic retinopathy with macular edema, left eye F10.3319 Type 1 diabetes mellitus with moderate nonproliferative diabetic retinopathy with macular edema, left eye F10.3311 Type 1 diabetes mellitus with moderate nonproliferative diabetic retinopathy with macular edema, unspecified eye F10.3311 Type 1 diabetes mellitus with moderate nonproliferative diabetic retinopathy with macular edema, unspecified eye F10.3311 Type 1 diabetes mellitus with moderate nonproliferative diabetic retinopathy with macular edema, left eye F10.3312 Type 1 diabetes mellitus with moderate nonproliferative diabetic retinopathy with macular edema, left eye F10.3313 Type 1 diabetes mellitus with moderate nonproliferative diabetic retinopathy with macular edema, left eye F10.3313 Type 1 diabetes mellitus with moderate nonproliferative diabetic retinopathy with macular edema, left eye F10.3311 Type 1 diabetes		macular edema, right eye		
E10.3213 Type 1 diabetes mellitus with mild nonproliferative diabetic retinopathy with macular edema, bilateral E10.3219 Type 1 diabetes mellitus with mild nonproliferative diabetic retinopathy with macular edema, unspecified eye E10.3291 Type 1 diabetes mellitus with mild nonproliferative diabetic retinopathy without macular edema, right eye E10.3292 Type 1 diabetes mellitus with mild nonproliferative diabetic retinopathy without macular edema, left eye E10.3293 Type 1 diabetes mellitus with mild nonproliferative diabetic retinopathy without macular edema, left eye E10.3299 Type 1 diabetes mellitus with mild nonproliferative diabetic retinopathy without macular edema, bilateral E10.3299 Type 1 diabetes mellitus with mild nonproliferative diabetic retinopathy without macular edema, unspecified eye E10.3311 Type 1 diabetes mellitus with moderate nonproliferative diabetic retinopathy with macular edema, left eye E10.3312 Type 1 diabetes mellitus with moderate nonproliferative diabetic retinopathy with macular edema, left eye E10.3313 Type 1 diabetes mellitus with moderate nonproliferative diabetic retinopathy with macular edema, bilateral E10.3319 Type 1 diabetes mellitus with moderate nonproliferative diabetic retinopathy with macular edema, unspecified eye E10.3391 Type 1 diabetes mellitus with moderate nonproliferative diabetic retinopathy with macular edema, right eye E10.3392 Type 1 diabetes mellitus with moderate nonproliferative diabetic retinopathy without macular edema, left eye E10.3393 Type 1 diabetes mellitus with moderate nonproliferative diabetic retinopathy without macular edema, left eye E10.3393 Type 1 diabetes mellitus with moderate nonproliferative diabetic retinopathy without macular edema, left eye E10.3393 Type 1 diabetes mellitus with moderate nonproliferative diabetic retinopathy without macular edema, unspecified eye E10.3393 Type 1 diabetes mellitus with moderate nonproliferative diabetic retinopathy without macular edema, unspecified eye E10.3391 Type 1 diabetes mellitus with moderate n	E10.3212	Type 1 diabetes mellitus with mild nonproliferative diabetic retinopathy with	ICD-10-CM	Diagnosis
macular edema, bilateral E10.3219 Type 1 diabetes mellitus with mild nonproliferative diabetic retinopathy with ICD-10-CM Diagnosis macular edema, unspecified eye E10.3291 Type 1 diabetes mellitus with mild nonproliferative diabetic retinopathy without macular edema, right eye E10.3292 Type 1 diabetes mellitus with mild nonproliferative diabetic retinopathy without macular edema, left eye E10.3293 Type 1 diabetes mellitus with mild nonproliferative diabetic retinopathy without macular edema, bilateral E10.3299 Type 1 diabetes mellitus with mild nonproliferative diabetic retinopathy without macular edema, unspecified eye E10.3311 Type 1 diabetes mellitus with moderate nonproliferative diabetic retinopathy with macular edema, right eye E10.3312 Type 1 diabetes mellitus with moderate nonproliferative diabetic retinopathy with macular edema, left eye E10.3313 Type 1 diabetes mellitus with moderate nonproliferative diabetic retinopathy with macular edema, left eye E10.3319 Type 1 diabetes mellitus with moderate nonproliferative diabetic retinopathy with macular edema, bilateral E10.3319 Type 1 diabetes mellitus with moderate nonproliferative diabetic retinopathy with macular edema, unspecified eye E10.3391 Type 1 diabetes mellitus with moderate nonproliferative diabetic retinopathy with macular edema, unspecified eye E10.3392 Type 1 diabetes mellitus with moderate nonproliferative diabetic retinopathy without macular edema, left eye E10.3393 Type 1 diabetes mellitus with moderate nonproliferative diabetic retinopathy without macular edema, left eye E10.3393 Type 1 diabetes mellitus with moderate nonproliferative diabetic retinopathy without macular edema, left eye E10.3393 Type 1 diabetes mellitus with moderate nonproliferative diabetic retinopathy without macular edema, left eye E10.3393 Type 1 diabetes mellitus with moderate nonproliferative diabetic retinopathy without macular edema, left eye E10.3394 Type 1 diabetes mellitus with moderate nonproliferative diabetic retinopathy without macular ede		macular edema, left eye		
E10.3219 Type 1 diabetes mellitus with mild nonproliferative diabetic retinopathy with moderate nonproliferative diabetic retinopathy moderate nonproliferative diabet	E10.3213	Type 1 diabetes mellitus with mild nonproliferative diabetic retinopathy with	ICD-10-CM	Diagnosis
macular edema, unspecified eye E10.3291 Type 1 diabetes mellitus with mild nonproliferative diabetic retinopathy without macular edema, right eye E10.3292 Type 1 diabetes mellitus with mild nonproliferative diabetic retinopathy without macular edema, left eye E10.3293 Type 1 diabetes mellitus with mild nonproliferative diabetic retinopathy without macular edema, bilateral E10.3299 Type 1 diabetes mellitus with mild nonproliferative diabetic retinopathy without macular edema, unspecified eye E10.3311 Type 1 diabetes mellitus with moderate nonproliferative diabetic retinopathy with macular edema, unspecified eye E10.3312 Type 1 diabetes mellitus with moderate nonproliferative diabetic retinopathy with macular edema, left eye E10.3313 Type 1 diabetes mellitus with moderate nonproliferative diabetic retinopathy with macular edema, left eye E10.3313 Type 1 diabetes mellitus with moderate nonproliferative diabetic retinopathy with macular edema, bilateral E10.3319 Type 1 diabetes mellitus with moderate nonproliferative diabetic retinopathy with macular edema, unspecified eye E10.3391 Type 1 diabetes mellitus with moderate nonproliferative diabetic retinopathy with moderate moderate nonproliferative diabetic retinopathy with moderate edema, right eye E10.3392 Type 1 diabetes mellitus with moderate nonproliferative diabetic retinopathy without macular edema, left eye E10.3393 Type 1 diabetes mellitus with moderate nonproliferative diabetic retinopathy without macular edema, left eye E10.3393 Type 1 diabetes mellitus with moderate nonproliferative diabetic retinopathy without macular edema, left eye E10.3393 Type 1 diabetes mellitus with moderate nonproliferative diabetic retinopathy without macular edema, left eye E10.3399 Type 1 diabetes mellitus with moderate nonproliferative diabetic retinopathy without macular edema, bilateral E10.3399 Type 1 diabetes mellitus with moderate nonproliferative diabetic retinopathy lCD-10-CM Diagnosis without macular edema, unspecified eye E10.3411 Type 1 diabetes mell		macular edema, bilateral		
E10.3291 Type 1 diabetes mellitus with mild nonproliferative diabetic retinopathy without macular edema, right eye E10.3292 Type 1 diabetes mellitus with mild nonproliferative diabetic retinopathy without macular edema, left eye E10.3293 Type 1 diabetes mellitus with mild nonproliferative diabetic retinopathy without macular edema, bilateral E10.3299 Type 1 diabetes mellitus with mild nonproliferative diabetic retinopathy without macular edema, unspecified eye E10.3311 Type 1 diabetes mellitus with moderate nonproliferative diabetic retinopathy with macular edema, right eye E10.3312 Type 1 diabetes mellitus with moderate nonproliferative diabetic retinopathy with macular edema, left eye E10.3313 Type 1 diabetes mellitus with moderate nonproliferative diabetic retinopathy with macular edema, left eye E10.3319 Type 1 diabetes mellitus with moderate nonproliferative diabetic retinopathy with macular edema, bilateral E10.3319 Type 1 diabetes mellitus with moderate nonproliferative diabetic retinopathy with macular edema, unspecified eye E10.3391 Type 1 diabetes mellitus with moderate nonproliferative diabetic retinopathy with macular edema, right eye E10.3392 Type 1 diabetes mellitus with moderate nonproliferative diabetic retinopathy without macular edema, left eye E10.3393 Type 1 diabetes mellitus with moderate nonproliferative diabetic retinopathy without macular edema, left eye E10.3393 Type 1 diabetes mellitus with moderate nonproliferative diabetic retinopathy without macular edema, left eye E10.3393 Type 1 diabetes mellitus with moderate nonproliferative diabetic retinopathy without macular edema, left eye E10.3393 Type 1 diabetes mellitus with moderate nonproliferative diabetic retinopathy without macular edema, bilateral E10.3394 Type 1 diabetes mellitus with moderate nonproliferative diabetic retinopathy without macular edema, bilateral E10.3411 Type 1 diabetes mellitus with severe nonproliferative diabetic retinopathy without macular edema, unspecified eye	E10.3219	Type 1 diabetes mellitus with mild nonproliferative diabetic retinopathy with	ICD-10-CM	Diagnosis
without macular edema, right eye E10.3292 Type 1 diabetes mellitus with mild nonproliferative diabetic retinopathy without macular edema, left eye E10.3293 Type 1 diabetes mellitus with mild nonproliferative diabetic retinopathy without macular edema, bilateral E10.3299 Type 1 diabetes mellitus with mild nonproliferative diabetic retinopathy without macular edema, unspecified eye E10.3311 Type 1 diabetes mellitus with moderate nonproliferative diabetic retinopathy with macular edema, right eye E10.3312 Type 1 diabetes mellitus with moderate nonproliferative diabetic retinopathy with macular edema, left eye E10.3313 Type 1 diabetes mellitus with moderate nonproliferative diabetic retinopathy with macular edema, bilateral E10.3319 Type 1 diabetes mellitus with moderate nonproliferative diabetic retinopathy with macular edema, unspecified eye E10.3391 Type 1 diabetes mellitus with moderate nonproliferative diabetic retinopathy with macular edema, unspecified eye E10.3392 Type 1 diabetes mellitus with moderate nonproliferative diabetic retinopathy without macular edema, right eye E10.3393 Type 1 diabetes mellitus with moderate nonproliferative diabetic retinopathy without macular edema, left eye E10.3393 Type 1 diabetes mellitus with moderate nonproliferative diabetic retinopathy without macular edema, bilateral E10.3399 Type 1 diabetes mellitus with moderate nonproliferative diabetic retinopathy without macular edema, bilateral E10.3390 Type 1 diabetes mellitus with moderate nonproliferative diabetic retinopathy without macular edema, bilateral E10.3390 Type 1 diabetes mellitus with moderate nonproliferative diabetic retinopathy without macular edema, unspecified eye E10.3391 Type 1 diabetes mellitus with moderate nonproliferative diabetic retinopathy without macular edema, bilateral E10.3391 Type 1 diabetes mellitus with moderate nonproliferative diabetic retinopathy without macular edema, bilateral		macular edema, unspecified eye		
E10.3292 Type 1 diabetes mellitus with mild nonproliferative diabetic retinopathy without macular edema, left eye E10.3293 Type 1 diabetes mellitus with mild nonproliferative diabetic retinopathy without macular edema, bilateral E10.3299 Type 1 diabetes mellitus with mild nonproliferative diabetic retinopathy without macular edema, unspecified eye E10.3311 Type 1 diabetes mellitus with moderate nonproliferative diabetic retinopathy with macular edema, right eye E10.3312 Type 1 diabetes mellitus with moderate nonproliferative diabetic retinopathy with macular edema, left eye E10.3313 Type 1 diabetes mellitus with moderate nonproliferative diabetic retinopathy with macular edema, bilateral E10.3319 Type 1 diabetes mellitus with moderate nonproliferative diabetic retinopathy with macular edema, unspecified eye E10.3391 Type 1 diabetes mellitus with moderate nonproliferative diabetic retinopathy with macular edema, unspecified eye E10.3392 Type 1 diabetes mellitus with moderate nonproliferative diabetic retinopathy without macular edema, left eye E10.3393 Type 1 diabetes mellitus with moderate nonproliferative diabetic retinopathy without macular edema, left eye E10.3393 Type 1 diabetes mellitus with moderate nonproliferative diabetic retinopathy without macular edema, left eye E10.3393 Type 1 diabetes mellitus with moderate nonproliferative diabetic retinopathy without macular edema, bilateral E10.3399 Type 1 diabetes mellitus with moderate nonproliferative diabetic retinopathy without macular edema, bilateral E10.3391 Type 1 diabetes mellitus with moderate nonproliferative diabetic retinopathy without macular edema, bilateral E10.3391 Type 1 diabetes mellitus with moderate nonproliferative diabetic retinopathy without macular edema, bilateral E10.3393 Type 1 diabetes mellitus with moderate nonproliferative diabetic retinopathy without macular edema, bilateral E10.3391 Type 1 diabetes mellitus with moderate nonproliferative diabetic retinopathy without macular edema, bilateral	E10.3291	Type 1 diabetes mellitus with mild nonproliferative diabetic retinopathy	ICD-10-CM	Diagnosis
without macular edema, left eye E10.3293 Type 1 diabetes mellitus with mild nonproliferative diabetic retinopathy without macular edema, bilateral E10.3299 Type 1 diabetes mellitus with mild nonproliferative diabetic retinopathy without macular edema, unspecified eye E10.3311 Type 1 diabetes mellitus with moderate nonproliferative diabetic retinopathy with macular edema, right eye E10.3312 Type 1 diabetes mellitus with moderate nonproliferative diabetic retinopathy with macular edema, left eye E10.3313 Type 1 diabetes mellitus with moderate nonproliferative diabetic retinopathy with macular edema, bilateral E10.3319 Type 1 diabetes mellitus with moderate nonproliferative diabetic retinopathy with macular edema, bilateral E10.3391 Type 1 diabetes mellitus with moderate nonproliferative diabetic retinopathy with macular edema, unspecified eye E10.3392 Type 1 diabetes mellitus with moderate nonproliferative diabetic retinopathy without macular edema, right eye E10.3393 Type 1 diabetes mellitus with moderate nonproliferative diabetic retinopathy without macular edema, left eye E10.3393 Type 1 diabetes mellitus with moderate nonproliferative diabetic retinopathy without macular edema, left eye E10.3393 Type 1 diabetes mellitus with moderate nonproliferative diabetic retinopathy without macular edema, bilateral E10.3399 Type 1 diabetes mellitus with moderate nonproliferative diabetic retinopathy without macular edema, bilateral E10.3391 Type 1 diabetes mellitus with moderate nonproliferative diabetic retinopathy without macular edema, bilateral E10.3391 Type 1 diabetes mellitus with moderate nonproliferative diabetic retinopathy without macular edema, bilateral E10.3392 Type 1 diabetes mellitus with moderate nonproliferative diabetic retinopathy without macular edema, bilateral E10.3393 Type 1 diabetes mellitus with moderate nonproliferative diabetic retinopathy without macular edema, bilateral		without macular edema, right eye		
E10.3293 Type 1 diabetes mellitus with mild nonproliferative diabetic retinopathy without macular edema, bilateral E10.3299 Type 1 diabetes mellitus with mild nonproliferative diabetic retinopathy without macular edema, unspecified eye E10.3311 Type 1 diabetes mellitus with moderate nonproliferative diabetic retinopathy with macular edema, right eye E10.3312 Type 1 diabetes mellitus with moderate nonproliferative diabetic retinopathy with macular edema, left eye E10.3313 Type 1 diabetes mellitus with moderate nonproliferative diabetic retinopathy with macular edema, bilateral E10.3319 Type 1 diabetes mellitus with moderate nonproliferative diabetic retinopathy with macular edema, unspecified eye E10.3391 Type 1 diabetes mellitus with moderate nonproliferative diabetic retinopathy with macular edema, unspecified eye E10.3392 Type 1 diabetes mellitus with moderate nonproliferative diabetic retinopathy without macular edema, left eye E10.3393 Type 1 diabetes mellitus with moderate nonproliferative diabetic retinopathy without macular edema, left eye E10.3393 Type 1 diabetes mellitus with moderate nonproliferative diabetic retinopathy without macular edema, left eye E10.3399 Type 1 diabetes mellitus with moderate nonproliferative diabetic retinopathy without macular edema, bilateral E10.3399 Type 1 diabetes mellitus with moderate nonproliferative diabetic retinopathy without macular edema, bilateral E10.3390 Type 1 diabetes mellitus with moderate nonproliferative diabetic retinopathy without macular edema, unspecified eye E10.3411 Type 1 diabetes mellitus with severe nonproliferative diabetic retinopathy without macular edema, bilateral	E10.3292	Type 1 diabetes mellitus with mild nonproliferative diabetic retinopathy	ICD-10-CM	Diagnosis
without macular edema, bilateral E10.3299 Type 1 diabetes mellitus with mild nonproliferative diabetic retinopathy without macular edema, unspecified eye E10.3311 Type 1 diabetes mellitus with moderate nonproliferative diabetic retinopathy with macular edema, right eye E10.3312 Type 1 diabetes mellitus with moderate nonproliferative diabetic retinopathy with macular edema, left eye E10.3313 Type 1 diabetes mellitus with moderate nonproliferative diabetic retinopathy with macular edema, bilateral E10.3319 Type 1 diabetes mellitus with moderate nonproliferative diabetic retinopathy with macular edema, unspecified eye E10.3391 Type 1 diabetes mellitus with moderate nonproliferative diabetic retinopathy with macular edema, unspecified eye E10.3392 Type 1 diabetes mellitus with moderate nonproliferative diabetic retinopathy without macular edema, right eye E10.3393 Type 1 diabetes mellitus with moderate nonproliferative diabetic retinopathy without macular edema, left eye E10.3393 Type 1 diabetes mellitus with moderate nonproliferative diabetic retinopathy lCD-10-CM Diagnosis without macular edema, bilateral E10.3399 Type 1 diabetes mellitus with moderate nonproliferative diabetic retinopathy lCD-10-CM Diagnosis without macular edema, bilateral E10.3391 Type 1 diabetes mellitus with moderate nonproliferative diabetic retinopathy lCD-10-CM Diagnosis without macular edema, unspecified eye E10.3391 Type 1 diabetes mellitus with moderate nonproliferative diabetic retinopathy lCD-10-CM Diagnosis without macular edema, unspecified eye E10.3411 Type 1 diabetes mellitus with severe nonproliferative diabetic retinopathy lCD-10-CM Diagnosis		without macular edema, left eye		
E10.3299 Type 1 diabetes mellitus with mild nonproliferative diabetic retinopathy without macular edema, unspecified eye E10.3311 Type 1 diabetes mellitus with moderate nonproliferative diabetic retinopathy with macular edema, right eye E10.3312 Type 1 diabetes mellitus with moderate nonproliferative diabetic retinopathy with macular edema, left eye E10.3313 Type 1 diabetes mellitus with moderate nonproliferative diabetic retinopathy with macular edema, bilateral E10.3319 Type 1 diabetes mellitus with moderate nonproliferative diabetic retinopathy with macular edema, unspecified eye E10.3391 Type 1 diabetes mellitus with moderate nonproliferative diabetic retinopathy without macular edema, right eye E10.3392 Type 1 diabetes mellitus with moderate nonproliferative diabetic retinopathy without macular edema, left eye E10.3393 Type 1 diabetes mellitus with moderate nonproliferative diabetic retinopathy without macular edema, left eye E10.3399 Type 1 diabetes mellitus with moderate nonproliferative diabetic retinopathy without macular edema, bilateral E10.3391 Type 1 diabetes mellitus with moderate nonproliferative diabetic retinopathy without macular edema, unspecified eye E10.3393 Type 1 diabetes mellitus with moderate nonproliferative diabetic retinopathy without macular edema, unspecified eye E10.3391 Type 1 diabetes mellitus with moderate nonproliferative diabetic retinopathy without macular edema, unspecified eye E10.3411 Type 1 diabetes mellitus with severe nonproliferative diabetic retinopathy lCD-10-CM Diagnosis	E10.3293	Type 1 diabetes mellitus with mild nonproliferative diabetic retinopathy	ICD-10-CM	Diagnosis
without macular edema, unspecified eye E10.3311 Type 1 diabetes mellitus with moderate nonproliferative diabetic retinopathy with macular edema, right eye E10.3312 Type 1 diabetes mellitus with moderate nonproliferative diabetic retinopathy with macular edema, left eye E10.3313 Type 1 diabetes mellitus with moderate nonproliferative diabetic retinopathy with macular edema, bilateral E10.3319 Type 1 diabetes mellitus with moderate nonproliferative diabetic retinopathy with macular edema, unspecified eye E10.3391 Type 1 diabetes mellitus with moderate nonproliferative diabetic retinopathy without macular edema, right eye E10.3392 Type 1 diabetes mellitus with moderate nonproliferative diabetic retinopathy without macular edema, left eye E10.3393 Type 1 diabetes mellitus with moderate nonproliferative diabetic retinopathy without macular edema, left eye E10.3399 Type 1 diabetes mellitus with moderate nonproliferative diabetic retinopathy without macular edema, bilateral E10.3399 Type 1 diabetes mellitus with moderate nonproliferative diabetic retinopathy without macular edema, unspecified eye E10.3411 Type 1 diabetes mellitus with severe nonproliferative diabetic retinopathy lCD-10-CM Diagnosis without macular edema, unspecified eye		without macular edema, bilateral		
E10.3311 Type 1 diabetes mellitus with moderate nonproliferative diabetic retinopathy with macular edema, right eye E10.3312 Type 1 diabetes mellitus with moderate nonproliferative diabetic retinopathy with macular edema, left eye E10.3313 Type 1 diabetes mellitus with moderate nonproliferative diabetic retinopathy with macular edema, bilateral E10.3319 Type 1 diabetes mellitus with moderate nonproliferative diabetic retinopathy with macular edema, unspecified eye E10.3391 Type 1 diabetes mellitus with moderate nonproliferative diabetic retinopathy without macular edema, right eye E10.3392 Type 1 diabetes mellitus with moderate nonproliferative diabetic retinopathy without macular edema, left eye E10.3393 Type 1 diabetes mellitus with moderate nonproliferative diabetic retinopathy without macular edema, bilateral E10.3399 Type 1 diabetes mellitus with moderate nonproliferative diabetic retinopathy without macular edema, unspecified eye E10.3411 Type 1 diabetes mellitus with severe nonproliferative diabetic retinopathy without macular edema, unspecified eye E10.3411 Type 1 diabetes mellitus with severe nonproliferative diabetic retinopathy lCD-10-CM Diagnosis	E10.3299	Type 1 diabetes mellitus with mild nonproliferative diabetic retinopathy	ICD-10-CM	Diagnosis
with macular edema, right eye E10.3312 Type 1 diabetes mellitus with moderate nonproliferative diabetic retinopathy with macular edema, left eye E10.3313 Type 1 diabetes mellitus with moderate nonproliferative diabetic retinopathy with macular edema, bilateral E10.3319 Type 1 diabetes mellitus with moderate nonproliferative diabetic retinopathy with macular edema, unspecified eye E10.3391 Type 1 diabetes mellitus with moderate nonproliferative diabetic retinopathy without macular edema, right eye E10.3392 Type 1 diabetes mellitus with moderate nonproliferative diabetic retinopathy without macular edema, left eye E10.3393 Type 1 diabetes mellitus with moderate nonproliferative diabetic retinopathy without macular edema, left eye E10.3399 Type 1 diabetes mellitus with moderate nonproliferative diabetic retinopathy lCD-10-CM Diagnosis without macular edema, bilateral E10.3391 Type 1 diabetes mellitus with moderate nonproliferative diabetic retinopathy lCD-10-CM Diagnosis without macular edema, unspecified eye E10.3411 Type 1 diabetes mellitus with severe nonproliferative diabetic retinopathy lCD-10-CM Diagnosis		without macular edema, unspecified eye		
E10.3312 Type 1 diabetes mellitus with moderate nonproliferative diabetic retinopathy with macular edema, left eye E10.3313 Type 1 diabetes mellitus with moderate nonproliferative diabetic retinopathy with macular edema, bilateral E10.3319 Type 1 diabetes mellitus with moderate nonproliferative diabetic retinopathy with macular edema, unspecified eye E10.3391 Type 1 diabetes mellitus with moderate nonproliferative diabetic retinopathy without macular edema, right eye E10.3392 Type 1 diabetes mellitus with moderate nonproliferative diabetic retinopathy without macular edema, left eye E10.3393 Type 1 diabetes mellitus with moderate nonproliferative diabetic retinopathy without macular edema, bilateral E10.3399 Type 1 diabetes mellitus with moderate nonproliferative diabetic retinopathy without macular edema, bilateral E10.3391 Type 1 diabetes mellitus with moderate nonproliferative diabetic retinopathy without macular edema, bilateral E10.3393 Type 1 diabetes mellitus with moderate nonproliferative diabetic retinopathy without macular edema, unspecified eye E10.3411 Type 1 diabetes mellitus with severe nonproliferative diabetic retinopathy ICD-10-CM Diagnosis	E10.3311	Type 1 diabetes mellitus with moderate nonproliferative diabetic retinopathy	ICD-10-CM	Diagnosis
with macular edema, left eye E10.3313 Type 1 diabetes mellitus with moderate nonproliferative diabetic retinopathy with macular edema, bilateral E10.3319 Type 1 diabetes mellitus with moderate nonproliferative diabetic retinopathy with macular edema, unspecified eye E10.3391 Type 1 diabetes mellitus with moderate nonproliferative diabetic retinopathy without macular edema, right eye E10.3392 Type 1 diabetes mellitus with moderate nonproliferative diabetic retinopathy without macular edema, left eye E10.3393 Type 1 diabetes mellitus with moderate nonproliferative diabetic retinopathy without macular edema, bilateral E10.3399 Type 1 diabetes mellitus with moderate nonproliferative diabetic retinopathy without macular edema, unspecified eye E10.3411 Type 1 diabetes mellitus with severe nonproliferative diabetic retinopathy lCD-10-CM Diagnosis Diagnosis Diagnosis Diagnosis		with macular edema, right eye		
E10.3313 Type 1 diabetes mellitus with moderate nonproliferative diabetic retinopathy with macular edema, bilateral E10.3319 Type 1 diabetes mellitus with moderate nonproliferative diabetic retinopathy with macular edema, unspecified eye E10.3391 Type 1 diabetes mellitus with moderate nonproliferative diabetic retinopathy without macular edema, right eye E10.3392 Type 1 diabetes mellitus with moderate nonproliferative diabetic retinopathy without macular edema, left eye E10.3393 Type 1 diabetes mellitus with moderate nonproliferative diabetic retinopathy without macular edema, bilateral E10.3399 Type 1 diabetes mellitus with moderate nonproliferative diabetic retinopathy without macular edema, unspecified eye E10.3411 Type 1 diabetes mellitus with severe nonproliferative diabetic retinopathy ICD-10-CM Diagnosis Diagnosis Diagnosis Diagnosis Diagnosis	E10.3312	Type 1 diabetes mellitus with moderate nonproliferative diabetic retinopathy	ICD-10-CM	Diagnosis
with macular edema, bilateral E10.3319 Type 1 diabetes mellitus with moderate nonproliferative diabetic retinopathy with macular edema, unspecified eye E10.3391 Type 1 diabetes mellitus with moderate nonproliferative diabetic retinopathy without macular edema, right eye E10.3392 Type 1 diabetes mellitus with moderate nonproliferative diabetic retinopathy without macular edema, left eye E10.3393 Type 1 diabetes mellitus with moderate nonproliferative diabetic retinopathy without macular edema, bilateral E10.3399 Type 1 diabetes mellitus with moderate nonproliferative diabetic retinopathy without macular edema, bilateral E10.3391 Type 1 diabetes mellitus with moderate nonproliferative diabetic retinopathy without macular edema, unspecified eye E10.3411 Type 1 diabetes mellitus with severe nonproliferative diabetic retinopathy ICD-10-CM Diagnosis		with macular edema, left eye		
E10.3319 Type 1 diabetes mellitus with moderate nonproliferative diabetic retinopathy with macular edema, unspecified eye E10.3391 Type 1 diabetes mellitus with moderate nonproliferative diabetic retinopathy without macular edema, right eye E10.3392 Type 1 diabetes mellitus with moderate nonproliferative diabetic retinopathy without macular edema, left eye E10.3393 Type 1 diabetes mellitus with moderate nonproliferative diabetic retinopathy without macular edema, bilateral E10.3399 Type 1 diabetes mellitus with moderate nonproliferative diabetic retinopathy without macular edema, unspecified eye E10.3411 Type 1 diabetes mellitus with severe nonproliferative diabetic retinopathy lCD-10-CM Diagnosis Diagnosis without macular edema, unspecified eye E10.3411 Type 1 diabetes mellitus with severe nonproliferative diabetic retinopathy lCD-10-CM Diagnosis	E10.3313	Type 1 diabetes mellitus with moderate nonproliferative diabetic retinopathy	ICD-10-CM	Diagnosis
with macular edema, unspecified eye E10.3391 Type 1 diabetes mellitus with moderate nonproliferative diabetic retinopathy without macular edema, right eye E10.3392 Type 1 diabetes mellitus with moderate nonproliferative diabetic retinopathy without macular edema, left eye E10.3393 Type 1 diabetes mellitus with moderate nonproliferative diabetic retinopathy without macular edema, bilateral E10.3399 Type 1 diabetes mellitus with moderate nonproliferative diabetic retinopathy without macular edema, unspecified eye E10.3411 Type 1 diabetes mellitus with severe nonproliferative diabetic retinopathy ICD-10-CM Diagnosis without macular edema, unspecified eye				
E10.3391 Type 1 diabetes mellitus with moderate nonproliferative diabetic retinopathy without macular edema, right eye E10.3392 Type 1 diabetes mellitus with moderate nonproliferative diabetic retinopathy without macular edema, left eye E10.3393 Type 1 diabetes mellitus with moderate nonproliferative diabetic retinopathy without macular edema, bilateral E10.3399 Type 1 diabetes mellitus with moderate nonproliferative diabetic retinopathy without macular edema, unspecified eye E10.3411 Type 1 diabetes mellitus with severe nonproliferative diabetic retinopathy lCD-10-CM Diagnosis	E10.3319	Type 1 diabetes mellitus with moderate nonproliferative diabetic retinopathy	ICD-10-CM	Diagnosis
without macular edema, right eye E10.3392 Type 1 diabetes mellitus with moderate nonproliferative diabetic retinopathy without macular edema, left eye E10.3393 Type 1 diabetes mellitus with moderate nonproliferative diabetic retinopathy without macular edema, bilateral E10.3399 Type 1 diabetes mellitus with moderate nonproliferative diabetic retinopathy without macular edema, unspecified eye E10.3411 Type 1 diabetes mellitus with severe nonproliferative diabetic retinopathy ICD-10-CM Diagnosis		with macular edema, unspecified eye		
E10.3392 Type 1 diabetes mellitus with moderate nonproliferative diabetic retinopathy without macular edema, left eye E10.3393 Type 1 diabetes mellitus with moderate nonproliferative diabetic retinopathy without macular edema, bilateral E10.3399 Type 1 diabetes mellitus with moderate nonproliferative diabetic retinopathy without macular edema, unspecified eye E10.3411 Type 1 diabetes mellitus with severe nonproliferative diabetic retinopathy ICD-10-CM Diagnosis	E10.3391	Type 1 diabetes mellitus with moderate nonproliferative diabetic retinopathy	ICD-10-CM	Diagnosis
without macular edema, left eye E10.3393 Type 1 diabetes mellitus with moderate nonproliferative diabetic retinopathy without macular edema, bilateral E10.3399 Type 1 diabetes mellitus with moderate nonproliferative diabetic retinopathy without macular edema, unspecified eye E10.3411 Type 1 diabetes mellitus with severe nonproliferative diabetic retinopathy ICD-10-CM Diagnosis		without macular edema, right eye		
E10.3393 Type 1 diabetes mellitus with moderate nonproliferative diabetic retinopathy without macular edema, bilateral E10.3399 Type 1 diabetes mellitus with moderate nonproliferative diabetic retinopathy ICD-10-CM Diagnosis without macular edema, unspecified eye E10.3411 Type 1 diabetes mellitus with severe nonproliferative diabetic retinopathy ICD-10-CM Diagnosis	E10.3392	Type 1 diabetes mellitus with moderate nonproliferative diabetic retinopathy	ICD-10-CM	Diagnosis
without macular edema, bilateral E10.3399 Type 1 diabetes mellitus with moderate nonproliferative diabetic retinopathy ICD-10-CM Diagnosis without macular edema, unspecified eye E10.3411 Type 1 diabetes mellitus with severe nonproliferative diabetic retinopathy ICD-10-CM Diagnosis		without macular edema, left eye		
E10.3399 Type 1 diabetes mellitus with moderate nonproliferative diabetic retinopathy ICD-10-CM Diagnosis without macular edema, unspecified eye E10.3411 Type 1 diabetes mellitus with severe nonproliferative diabetic retinopathy ICD-10-CM Diagnosis	E10.3393	Type 1 diabetes mellitus with moderate nonproliferative diabetic retinopathy	ICD-10-CM	Diagnosis
without macular edema, unspecified eye E10.3411 Type 1 diabetes mellitus with severe nonproliferative diabetic retinopathy ICD-10-CM Diagnosis		without macular edema, bilateral		
E10.3411 Type 1 diabetes mellitus with severe nonproliferative diabetic retinopathy ICD-10-CM Diagnosis	E10.3399		ICD-10-CM	Diagnosis
with macular edema, right eye	E10.3411		ICD-10-CM	Diagnosis
		with macular edema, right eye		

cder_mpl1r_wp176 Page 86 of 116



Appendix G. List of International Classification of Diseases, Ninth Revision, Clinical Modification (ICD-9-CM), International Classification of Diseases, Tenth Revision, Clinical Modification (ICD-10-CM), and Current Procedural Terminology, Fourth Edition (CPT-4) Codes Used to Define Baseline Characteristics in this Request

Code	Description	Code Type	Code Category
E10.3412	Type 1 diabetes mellitus with severe nonproliferative diabetic retinopathy	ICD-10-CM	Diagnosis
	with macular edema, left eye		
E10.3413	Type 1 diabetes mellitus with severe nonproliferative diabetic retinopathy	ICD-10-CM	Diagnosis
	with macular edema, bilateral		
E10.3419	Type 1 diabetes mellitus with severe nonproliferative diabetic retinopathy	ICD-10-CM	Diagnosis
E40 2404	with macular edema, unspecified eye	100 40 614	D: :
E10.3491	Type 1 diabetes mellitus with severe nonproliferative diabetic retinopathy	ICD-10-CM	Diagnosis
F10 2402	without macular edema, right eye	ICD 10 CM	Diagnosis
E10.3492	Type 1 diabetes mellitus with severe nonproliferative diabetic retinopathy without macular edema, left eye	ICD-10-CM	Diagnosis
E10.3493	Type 1 diabetes mellitus with severe nonproliferative diabetic retinopathy	ICD-10-CM	Diagnosis
L10.3433	without macular edema, bilateral	ICD-10-CIVI	Diagnosis
E10.3499	Type 1 diabetes mellitus with severe nonproliferative diabetic retinopathy	ICD-10-CM	Diagnosis
L10.5455	without macular edema, unspecified eye	ICD TO CIVI	Diagnosis
E10.3511	Type 1 diabetes mellitus with proliferative diabetic retinopathy with macular	ICD-10-CM	Diagnosis
	edema, right eye		- 100
E10.3512	Type 1 diabetes mellitus with proliferative diabetic retinopathy with macular	ICD-10-CM	Diagnosis
	edema, left eye		•
E10.3513	Type 1 diabetes mellitus with proliferative diabetic retinopathy with macular	ICD-10-CM	Diagnosis
	edema, bilateral		
E10.3519	Type 1 diabetes mellitus with proliferative diabetic retinopathy with macular	ICD-10-CM	Diagnosis
	edema, unspecified eye		
E10.3521	Type 1 diabetes mellitus with proliferative diabetic retinopathy with traction	ICD-10-CM	Diagnosis
	retinal detachment involving the macula, right eye		
E10.3522	Type 1 diabetes mellitus with proliferative diabetic retinopathy with traction	ICD-10-CM	Diagnosis
	retinal detachment involving the macula, left eye		
E10.3523	Type 1 diabetes mellitus with proliferative diabetic retinopathy with traction	ICD-10-CM	Diagnosis
540 0 50 0	retinal detachment involving the macula, bilateral	100 10 011	
E10.3529	Type 1 diabetes mellitus with proliferative diabetic retinopathy with traction	ICD-10-CM	Diagnosis
F10 2F21	retinal detachment involving the macula, unspecified eye	ICD 10 CM	Diamonia
E10.3531	Type 1 diabetes mellitus with proliferative diabetic retinopathy with traction retinal detachment not involving the macula, right eye	ICD-10-CM	Diagnosis
E10.3532	Type 1 diabetes mellitus with proliferative diabetic retinopathy with traction	ICD-10-CM	Diagnosis
L10.3332	retinal detachment not involving the macula, left eye	ICD-10-CIVI	Diagnosis
E10.3533	Type 1 diabetes mellitus with proliferative diabetic retinopathy with traction	ICD-10-CM	Diagnosis
L10.5555	retinal detachment not involving the macula, bilateral	TCD IO CIVI	Diagnosis
E10.3539	Type 1 diabetes mellitus with proliferative diabetic retinopathy with traction	ICD-10-CM	Diagnosis
	retinal detachment not involving the macula, unspecified eye		- 100
E10.3541	Type 1 diabetes mellitus with proliferative diabetic retinopathy with combined	ICD-10-CM	Diagnosis
	traction retinal detachment and rhegmatogenous retinal detachment, right		Ü
E10.3542	Type 1 diabetes mellitus with proliferative diabetic retinopathy with combined	ICD-10-CM	Diagnosis
	traction retinal detachment and rhegmatogenous retinal detachment, left eye		
E10.3543	Type 1 diabetes mellitus with proliferative diabetic retinopathy with combined	ICD-10-CM	Diagnosis
	traction retinal detachment and rhegmatogenous retinal detachment, bilateral		
E10.3549	Type 1 diabetes mellitus with proliferative diabetic retinopathy with combined	ICD-10-CM	Diagnosis
	traction retinal detachment and rhegmatogenous retinal detachment,		

cder_mpl1r_wp176 Page 87 of 116



Appendix G. List of International Classification of Diseases, Ninth Revision, Clinical Modification (ICD-9-CM), International Classification of Diseases, Tenth Revision, Clinical Modification (ICD-10-CM), and Current Procedural Terminology, Fourth Edition (CPT-4) Codes Used to Define Baseline Characteristics in this Request

Code	Description	Code Type	Code Category
E10.3551	Type 1 diabetes mellitus with stable proliferative diabetic retinopathy, right	ICD-10-CM	Diagnosis
	eye		
E10.3552	Type 1 diabetes mellitus with stable proliferative diabetic retinopathy, left eye	ICD-10-CM	Diagnosis
E10.3553	Type 1 diabetes mellitus with stable proliferative diabetic retinopathy,	ICD-10-CM	Diagnosis
	bilateral		
E10.3559	Type 1 diabetes mellitus with stable proliferative diabetic retinopathy,	ICD-10-CM	Diagnosis
	unspecified eye		
E10.3591	Type 1 diabetes mellitus with proliferative diabetic retinopathy without	ICD-10-CM	Diagnosis
	macular edema, right eye		
E10.3592	Type 1 diabetes mellitus with proliferative diabetic retinopathy without	ICD-10-CM	Diagnosis
540.0500	macular edema, left eye	100 10 011	5
E10.3593	Type 1 diabetes mellitus with proliferative diabetic retinopathy without	ICD-10-CM	Diagnosis
F10 2F00	macular edema, bilateral	ICD 10 CM	Diagnosis
E10.3599	Type 1 diabetes mellitus with proliferative diabetic retinopathy without macular edema, unspecified eye	ICD-10-CM	Diagnosis
E10.36	Type 1 diabetes mellitus with diabetic cataract	ICD-10-CM	Diagnosis
E10.37X1	Type 1 diabetes mellitus with diabetic macular edema, resolved following	ICD-10-CIVI	Diagnosis
L10.57X1	treatment, right eye	ICD-10-CIVI	Diagnosis
E10.37X2	Type 1 diabetes mellitus with diabetic macular edema, resolved following	ICD-10-CM	Diagnosis
210.577.2	treatment, left eye	100 10 0111	2106110313
E10.37X3	Type 1 diabetes mellitus with diabetic macular edema, resolved following	ICD-10-CM	Diagnosis
	treatment, bilateral		.0
E10.37X9	Type 1 diabetes mellitus with diabetic macular edema, resolved following	ICD-10-CM	Diagnosis
	treatment, unspecified eye		_
E10.39	Type 1 diabetes mellitus with other diabetic ophthalmic complication	ICD-10-CM	Diagnosis
E10.40	Type 1 diabetes mellitus with diabetic neuropathy, unspecified	ICD-10-CM	Diagnosis
E10.41	Type 1 diabetes mellitus with diabetic mononeuropathy	ICD-10-CM	Diagnosis
E10.42	Type 1 diabetes mellitus with diabetic polyneuropathy	ICD-10-CM	Diagnosis
E10.43	Type 1 diabetes mellitus with diabetic autonomic (poly)neuropathy	ICD-10-CM	Diagnosis
E10.44	Type 1 diabetes mellitus with diabetic amyotrophy	ICD-10-CM	Diagnosis
E10.49	Type 1 diabetes mellitus with other diabetic neurological complication	ICD-10-CM	Diagnosis
E10.51	Type 1 diabetes mellitus with diabetic peripheral angiopathy without gangrene	ICD-10-CM	Diagnosis
E10.52	Type 1 diabetes mellitus with diabetic peripheral angiopathy with gangrene	ICD-10-CM	Diagnosis
E10.59	Type 1 diabetes mellitus with other circulatory complications	ICD-10-CM	Diagnosis
E10.610	Type 1 diabetes mellitus with diabetic neuropathic arthropathy	ICD-10-CM	Diagnosis
E10.618	Type 1 diabetes mellitus with other diabetic arthropathy	ICD-10-CM	Diagnosis
E10.620	Type 1 diabetes mellitus with diabetic dermatitis	ICD-10-CM	Diagnosis
E10.621	Type 1 diabetes mellitus with foot ulcer	ICD-10-CM	Diagnosis
E10.622	Type 1 diabetes mellitus with other skin ulcer	ICD-10-CM	Diagnosis
E10.628	Type 1 diabetes mellitus with other skin complications	ICD-10-CM	Diagnosis
E10.630	Type 1 diabetes mellitus with periodontal disease	ICD-10-CM	Diagnosis
E10.638	Type 1 diabetes mellitus with other oral complications	ICD-10-CM	Diagnosis
E10.641	Type 1 diabetes mellitus with hypoglycemia with coma	ICD-10-CM	Diagnosis
E10.649	Type 1 diabetes mellitus with hypoglycemia without coma	ICD-10-CM	Diagnosis
E10.65	Type 1 diabetes mellitus with hyperglycemia	ICD-10-CM	Diagnosis
E10.69	Type 1 diabetes mellitus with other specified complication	ICD-10-CM	Diagnosis

cder_mpl1r_wp176 Page 88 of 116



Appendix G. List of International Classification of Diseases, Ninth Revision, Clinical Modification (ICD-9-CM), International Classification of Diseases, Tenth Revision, Clinical Modification (ICD-10-CM), and Current Procedural Terminology, Fourth Edition (CPT-4) Codes Used to Define Baseline Characteristics in this Request

Code	Description	Code Type	Code Category
E10.8	Type 1 diabetes mellitus with unspecified complications	ICD-10-CM	Diagnosis
E10.9	Type 1 diabetes mellitus without complications	ICD-10-CM	Diagnosis
E11.00	Type 2 diabetes mellitus with hyperosmolarity without nonketotic	ICD-10-CM	Diagnosis
	hyperglycemic-hyperosmolar coma (NKHHC)		
E11.01	Type 2 diabetes mellitus with hyperosmolarity with coma	ICD-10-CM	Diagnosis
E11.10	Type 2 diabetes mellitus with ketoacidosis without coma	ICD-10-CM	Diagnosis
E11.11	Type 2 diabetes mellitus with ketoacidosis with coma	ICD-10-CM	Diagnosis
E11.21	Type 2 diabetes mellitus with diabetic nephropathy	ICD-10-CM	Diagnosis
E11.22	Type 2 diabetes mellitus with diabetic chronic kidney disease	ICD-10-CM	Diagnosis
E11.29	Type 2 diabetes mellitus with other diabetic kidney complication	ICD-10-CM	Diagnosis
E11.311	Type 2 diabetes mellitus with unspecified diabetic retinopathy with macular edema	ICD-10-CM	Diagnosis
E11.319	Type 2 diabetes mellitus with unspecified diabetic retinopathy without macular edema	ICD-10-CM	Diagnosis
E11.3211	Type 2 diabetes mellitus with mild nonproliferative diabetic retinopathy with macular edema, right eye	ICD-10-CM	Diagnosis
E11.3212	Type 2 diabetes mellitus with mild nonproliferative diabetic retinopathy with macular edema, left eye	ICD-10-CM	Diagnosis
E11.3213	Type 2 diabetes mellitus with mild nonproliferative diabetic retinopathy with macular edema, bilateral	ICD-10-CM	Diagnosis
E11.3219	Type 2 diabetes mellitus with mild nonproliferative diabetic retinopathy with macular edema, unspecified eye	ICD-10-CM	Diagnosis
E11.3291	Type 2 diabetes mellitus with mild nonproliferative diabetic retinopathy without macular edema, right eye	ICD-10-CM	Diagnosis
E11.3292	Type 2 diabetes mellitus with mild nonproliferative diabetic retinopathy without macular edema, left eye	ICD-10-CM	Diagnosis
E11.3293	Type 2 diabetes mellitus with mild nonproliferative diabetic retinopathy without macular edema, bilateral	ICD-10-CM	Diagnosis
E11.3299	Type 2 diabetes mellitus with mild nonproliferative diabetic retinopathy without macular edema, unspecified eye	ICD-10-CM	Diagnosis
E11.3311	Type 2 diabetes mellitus with moderate nonproliferative diabetic retinopathy with macular edema, right eye	ICD-10-CM	Diagnosis
E11.3312	Type 2 diabetes mellitus with moderate nonproliferative diabetic retinopathy with macular edema, left eye	ICD-10-CM	Diagnosis
E11.3313	Type 2 diabetes mellitus with moderate nonproliferative diabetic retinopathy with macular edema, bilateral	ICD-10-CM	Diagnosis
E11.3319	Type 2 diabetes mellitus with moderate nonproliferative diabetic retinopathy with macular edema, unspecified eye	ICD-10-CM	Diagnosis
E11.3391	Type 2 diabetes mellitus with moderate nonproliferative diabetic retinopathy without macular edema, right eye	ICD-10-CM	Diagnosis
E11.3392	Type 2 diabetes mellitus with moderate nonproliferative diabetic retinopathy without macular edema, left eye	ICD-10-CM	Diagnosis
E11.3393	Type 2 diabetes mellitus with moderate nonproliferative diabetic retinopathy without macular edema, bilateral	ICD-10-CM	Diagnosis
E11.3399	Type 2 diabetes mellitus with moderate nonproliferative diabetic retinopathy without macular edema, unspecified eye	ICD-10-CM	Diagnosis

cder_mpl1r_wp176 Page 89 of 116



Appendix G. List of International Classification of Diseases, Ninth Revision, Clinical Modification (ICD-9-CM), International Classification of Diseases, Tenth Revision, Clinical Modification (ICD-10-CM), and Current Procedural Terminology, Fourth Edition (CPT-4) Codes Used to Define Baseline Characteristics in this Request

Code	Description	Code Type	Code Category
E11.3411	Type 2 diabetes mellitus with severe nonproliferative diabetic retinopathy	ICD-10-CM	Diagnosis
	with macular edema, right eye		
E11.3412	Type 2 diabetes mellitus with severe nonproliferative diabetic retinopathy	ICD-10-CM	Diagnosis
	with macular edema, left eye		
E11.3413	Type 2 diabetes mellitus with severe nonproliferative diabetic retinopathy	ICD-10-CM	Diagnosis
	with macular edema, bilateral		
E11.3419	Type 2 diabetes mellitus with severe nonproliferative diabetic retinopathy	ICD-10-CM	Diagnosis
	with macular edema, unspecified eye		
E11.3491	Type 2 diabetes mellitus with severe nonproliferative diabetic retinopathy	ICD-10-CM	Diagnosis
	without macular edema, right eye		
E11.3492	Type 2 diabetes mellitus with severe nonproliferative diabetic retinopathy	ICD-10-CM	Diagnosis
	without macular edema, left eye		
E11.3493	Type 2 diabetes mellitus with severe nonproliferative diabetic retinopathy	ICD-10-CM	Diagnosis
	without macular edema, bilateral		
E11.3499	Type 2 diabetes mellitus with severe nonproliferative diabetic retinopathy	ICD-10-CM	Diagnosis
E44 2E44	without macular edema, unspecified eye	100 40 614	5
E11.3511	Type 2 diabetes mellitus with proliferative diabetic retinopathy with macular	ICD-10-CM	Diagnosis
F11 2F12	edema, right eye	ICD 10 CM	Diamonia
E11.3512	Type 2 diabetes mellitus with proliferative diabetic retinopathy with macular	ICD-10-CM	Diagnosis
E11.3513	edema, left eye Type 2 diabetes mellitus with proliferative diabetic retinopathy with macular	ICD-10-CM	Diagnosis
E11.3313	edema, bilateral	ICD-10-CIVI	Diagnosis
E11.3519	Type 2 diabetes mellitus with proliferative diabetic retinopathy with macular	ICD-10-CM	Diagnosis
L11.3313	edema, unspecified eye	ICD TO CIVI	Diagnosis
E11.3521	Type 2 diabetes mellitus with proliferative diabetic retinopathy with traction	ICD-10-CM	Diagnosis
	retinal detachment involving the macula, right eye	.02 20 0	2108.10010
E11.3522	Type 2 diabetes mellitus with proliferative diabetic retinopathy with traction	ICD-10-CM	Diagnosis
	retinal detachment involving the macula, left eye		J
E11.3523	Type 2 diabetes mellitus with proliferative diabetic retinopathy with traction	ICD-10-CM	Diagnosis
	retinal detachment involving the macula, bilateral		· ·
E11.3529	Type 2 diabetes mellitus with proliferative diabetic retinopathy with traction	ICD-10-CM	Diagnosis
	retinal detachment involving the macula, unspecified eye		
E11.3531	Type 2 diabetes mellitus with proliferative diabetic retinopathy with traction	ICD-10-CM	Diagnosis
	retinal detachment not involving the macula, right eye		
E11.3532	Type 2 diabetes mellitus with proliferative diabetic retinopathy with traction	ICD-10-CM	Diagnosis
	retinal detachment not involving the macula, left eye		
E11.3533	Type 2 diabetes mellitus with proliferative diabetic retinopathy with traction	ICD-10-CM	Diagnosis
	retinal detachment not involving the macula, bilateral		
E11.3539	Type 2 diabetes mellitus with proliferative diabetic retinopathy with traction	ICD-10-CM	Diagnosis
	retinal detachment not involving the macula, unspecified eye		
E11.3541	Type 2 diabetes mellitus with proliferative diabetic retinopathy with combined	ICD-10-CM	Diagnosis
	traction retinal detachment and rhegmatogenous retinal detachment, right		
	eye		
E11.3542	Type 2 diabetes mellitus with proliferative diabetic retinopathy with combined	ICD-10-CM	Diagnosis
	traction retinal detachment and rhegmatogenous retinal detachment, left eye		

cder_mpl1r_wp176 Page 90 of 116



Appendix G. List of International Classification of Diseases, Ninth Revision, Clinical Modification (ICD-9-CM), International Classification of Diseases, Tenth Revision, Clinical Modification (ICD-10-CM), and Current Procedural Terminology, Fourth Edition (CPT-4) Codes Used to Define Baseline Characteristics in this Request

Code	Description	Code Type	Code Category
E11.3543	Type 2 diabetes mellitus with proliferative diabetic retinopathy with combined		Diagnosis
	traction retinal detachment and rhegmatogenous retinal detachment, bilateral		
E11.3549	Type 2 diabetes mellitus with proliferative diabetic retinopathy with combined	ICD-10-CM	Diagnosis
	traction retinal detachment and rhegmatogenous retinal detachment,		
	unspecified eye		
E11.3551	Type 2 diabetes mellitus with stable proliferative diabetic retinopathy, right	ICD-10-CM	Diagnosis
	eye		
E11.3552	Type 2 diabetes mellitus with stable proliferative diabetic retinopathy, left eye	ICD-10-CM	Diagnosis
E11.3553	Type 2 diabetes mellitus with stable proliferative diabetic retinopathy,	ICD-10-CM	Diagnosis
	bilateral		
E11.3559	Type 2 diabetes mellitus with stable proliferative diabetic retinopathy,	ICD-10-CM	Diagnosis
	unspecified eye		
E11.3591	Type 2 diabetes mellitus with proliferative diabetic retinopathy without	ICD-10-CM	Diagnosis
	macular edema, right eye		
E11.3592	Type 2 diabetes mellitus with proliferative diabetic retinopathy without	ICD-10-CM	Diagnosis
	macular edema, left eye		
E11.3593	Type 2 diabetes mellitus with proliferative diabetic retinopathy without	ICD-10-CM	Diagnosis
	macular edema, bilateral		
E11.3599	Type 2 diabetes mellitus with proliferative diabetic retinopathy without	ICD-10-CM	Diagnosis
	macular edema, unspecified eye		
E11.36	Type 2 diabetes mellitus with diabetic cataract	ICD-10-CM	Diagnosis
E11.37X1	Type 2 diabetes mellitus with diabetic macular edema, resolved following	ICD-10-CM	Diagnosis
	treatment, right eye		
E11.37X2	Type 2 diabetes mellitus with diabetic macular edema, resolved following	ICD-10-CM	Diagnosis
	treatment, left eye		
E11.37X3	Type 2 diabetes mellitus with diabetic macular edema, resolved following	ICD-10-CM	Diagnosis
	treatment, bilateral		
E11.37X9	Type 2 diabetes mellitus with diabetic macular edema, resolved following	ICD-10-CM	Diagnosis
	treatment, unspecified eye		
E11.39	Type 2 diabetes mellitus with other diabetic ophthalmic complication	ICD-10-CM	Diagnosis
E11.40	Type 2 diabetes mellitus with diabetic neuropathy, unspecified	ICD-10-CM	Diagnosis
E11.41	Type 2 diabetes mellitus with diabetic mononeuropathy	ICD-10-CM	Diagnosis
E11.42	Type 2 diabetes mellitus with diabetic polyneuropathy	ICD-10-CM	Diagnosis
E11.43	Type 2 diabetes mellitus with diabetic autonomic (poly)neuropathy	ICD-10-CM	Diagnosis
E11.44	Type 2 diabetes mellitus with diabetic amyotrophy	ICD-10-CM	Diagnosis
E11.49	Type 2 diabetes mellitus with other diabetic neurological complication	ICD-10-CM	Diagnosis
E11.51	Type 2 diabetes mellitus with diabetic peripheral angiopathy without gangrene		Diagnosis
E11.52	Type 2 diabetes mellitus with diabetic peripheral angiopathy with gangrene	ICD-10-CM	Diagnosis
E11.59	Type 2 diabetes mellitus with other circulatory complications	ICD-10-CM	Diagnosis
E11.610	Type 2 diabetes mellitus with diabetic neuropathic arthropathy	ICD-10-CM	Diagnosis
E11.618	Type 2 diabetes mellitus with other diabetic arthropathy	ICD-10-CM	Diagnosis
E11.620	Type 2 diabetes mellitus with diabetic dermatitis	ICD-10-CM	Diagnosis
E11.621	Type 2 diabetes mellitus with foot ulcer	ICD-10-CM	Diagnosis
E11.622	Type 2 diabetes mellitus with other skin ulcer	ICD-10-CM	Diagnosis
E11.628	Type 2 diabetes mellitus with other skin complications	ICD-10-CM	Diagnosis
E11.630	Type 2 diabetes mellitus with periodontal disease	ICD-10-CM	Diagnosis

cder_mpl1r_wp176 Page 91 of 116



Appendix G. List of International Classification of Diseases, Ninth Revision, Clinical Modification (ICD-9-CM), International Classification of Diseases, Tenth Revision, Clinical Modification (ICD-10-CM), and Current Procedural Terminology, Fourth Edition (CPT-4) Codes Used to Define Baseline Characteristics in this Request

Code	Description	Code Type	Code Category
E11.638	Type 2 diabetes mellitus with other oral complications	ICD-10-CM	Diagnosis
E11.641	Type 2 diabetes mellitus with hypoglycemia with coma	ICD-10-CM	Diagnosis
E11.649	Type 2 diabetes mellitus with hypoglycemia without coma	ICD-10-CM	Diagnosis
E11.65	Type 2 diabetes mellitus with hyperglycemia	ICD-10-CM	Diagnosis
E11.69	Type 2 diabetes mellitus with other specified complication	ICD-10-CM	Diagnosis
E11.8	Type 2 diabetes mellitus with unspecified complications	ICD-10-CM	Diagnosis
E11.9	Type 2 diabetes mellitus without complications	ICD-10-CM	Diagnosis
E13.00	Other specified diabetes mellitus with hyperosmolarity without nonketotic	ICD-10-CM	Diagnosis
	hyperglycemic-hyperosmolar coma (NKHHC)		
E13.01	Other specified diabetes mellitus with hyperosmolarity with coma	ICD-10-CM	Diagnosis
E13.10	Other specified diabetes mellitus with ketoacidosis without coma	ICD-10-CM	Diagnosis
E13.11	Other specified diabetes mellitus with ketoacidosis with coma	ICD-10-CM	Diagnosis
E13.21	Other specified diabetes mellitus with diabetic nephropathy	ICD-10-CM	Diagnosis
E13.22	Other specified diabetes mellitus with diabetic chronic kidney disease	ICD-10-CM	Diagnosis
E13.29	Other specified diabetes mellitus with other diabetic kidney complication	ICD-10-CM	Diagnosis
E13.311	Other specified diabetes mellitus with unspecified diabetic retinopathy with	ICD-10-CM	Diagnosis
	macular edema		•
E13.319	Other specified diabetes mellitus with unspecified diabetic retinopathy	ICD-10-CM	Diagnosis
E13.3211	Other specified diabetes mellitus with mild nonproliferative diabetic	ICD-10-CM	Diagnosis
E13.3212	Other specified diabetes mellitus with mild nonproliferative diabetic	ICD-10-CM	Diagnosis
	retinopathy with macular edema, left eye		J
E13.3213	Other specified diabetes mellitus with mild nonproliferative diabetic	ICD-10-CM	Diagnosis
E13.3219	Other specified diabetes mellitus with mild nonproliferative diabetic	ICD-10-CM	Diagnosis
E13.3291	Other specified diabetes mellitus with mild nonproliferative diabetic	ICD-10-CM	Diagnosis
	retinopathy without macular edema, right eye		•
E13.3292	Other specified diabetes mellitus with mild nonproliferative diabetic	ICD-10-CM	Diagnosis
E13.3293	Other specified diabetes mellitus with mild nonproliferative diabetic	ICD-10-CM	Diagnosis
E13.3299	Other specified diabetes mellitus with mild nonproliferative diabetic	ICD-10-CM	Diagnosis
	retinopathy without macular edema, unspecified eye		J
E13.3311	Other specified diabetes mellitus with moderate nonproliferative diabetic	ICD-10-CM	Diagnosis
	retinopathy with macular edema, right eye		J
E13.3312	Other specified diabetes mellitus with moderate nonproliferative diabetic	ICD-10-CM	Diagnosis
	retinopathy with macular edema, left eye		J
E13.3313	Other specified diabetes mellitus with moderate nonproliferative diabetic	ICD-10-CM	Diagnosis
	retinopathy with macular edema, bilateral		J
E13.3319	Other specified diabetes mellitus with moderate nonproliferative diabetic	ICD-10-CM	Diagnosis
	retinopathy with macular edema, unspecified eye		
E13.3391	Other specified diabetes mellitus with moderate nonproliferative diabetic	ICD-10-CM	Diagnosis
	retinopathy without macular edema, right eye		
E13.3392	Other specified diabetes mellitus with moderate nonproliferative diabetic	ICD-10-CM	Diagnosis
	retinopathy without macular edema, left eye		
E13.3393	Other specified diabetes mellitus with moderate nonproliferative diabetic	ICD-10-CM	Diagnosis
	retinopathy without macular edema, bilateral		
E13.3399	Other specified diabetes mellitus with moderate nonproliferative diabetic	ICD-10-CM	Diagnosis
	retinopathy without macular edema, unspecified eye		
	Tamapani, manada mada a dadina, anapedina aya		

cder_mpl1r_wp176 Page 92 of 116



Appendix G. List of International Classification of Diseases, Ninth Revision, Clinical Modification (ICD-9-CM), International Classification of Diseases, Tenth Revision, Clinical Modification (ICD-10-CM), and Current Procedural Terminology, Fourth Edition (CPT-4) Codes Used to Define Baseline Characteristics in this Request

Code	Description	Code Type	Code Category
E13.3411	Other specified diabetes mellitus with severe nonproliferative diabetic	ICD-10-CM	Diagnosis
	retinopathy with macular edema, right eye		
E13.3412	Other specified diabetes mellitus with severe nonproliferative diabetic	ICD-10-CM	Diagnosis
540 0440	retinopathy with macular edema, left eye	100 40 014	5
E13.3413	Other specified diabetes mellitus with severe nonproliferative diabetic	ICD-10-CM	Diagnosis
E13.3419	retinopathy with macular edema, bilateral Other specified diabetes mellitus with severe nonproliferative diabetic	ICD-10-CM	Diagnosis
L13.3419	retinopathy with macular edema, unspecified eye	ICD-10-CIVI	Diagnosis
E13.3491	Other specified diabetes mellitus with severe nonproliferative diabetic	ICD-10-CM	Diagnosis
220.0 .02	retinopathy without macular edema, right eye	.02 20 0	2.08.100.0
E13.3492	Other specified diabetes mellitus with severe nonproliferative diabetic	ICD-10-CM	Diagnosis
	retinopathy without macular edema, left eye		
E13.3493	Other specified diabetes mellitus with severe nonproliferative diabetic	ICD-10-CM	Diagnosis
	retinopathy without macular edema, bilateral		
E13.3499	Other specified diabetes mellitus with severe nonproliferative diabetic	ICD-10-CM	Diagnosis
	retinopathy without macular edema, unspecified eye		
E13.3511	Other specified diabetes mellitus with proliferative diabetic retinopathy with	ICD-10-CM	Diagnosis
F12 2F12	macular edema, right eye	ICD 10 CM	Diamasia
E13.3512	Other specified diabetes mellitus with proliferative diabetic retinopathy with macular edema, left eye	ICD-10-CM	Diagnosis
E13.3513	Other specified diabetes mellitus with proliferative diabetic retinopathy with	ICD-10-CM	Diagnosis
L13.3313	macular edema, bilateral	ICD TO CIVI	Diagnosis
E13.3519	Other specified diabetes mellitus with proliferative diabetic retinopathy with	ICD-10-CM	Diagnosis
	macular edema, unspecified eye		
E13.3521	Other specified diabetes mellitus with proliferative diabetic retinopathy with	ICD-10-CM	Diagnosis
	traction retinal detachment involving the macula, right eye		
E13.3522	Other specified diabetes mellitus with proliferative diabetic retinopathy with	ICD-10-CM	Diagnosis
	traction retinal detachment involving the macula, left eye		
E13.3523	Other specified diabetes mellitus with proliferative diabetic retinopathy with	ICD-10-CM	Diagnosis
F12 2F20	traction retinal detachment involving the macula, bilateral	ICD 10 CM	Diagnosis
E13.3529	Other specified diabetes mellitus with proliferative diabetic retinopathy with traction retinal detachment involving the macula, unspecified eye	ICD-10-CM	Diagnosis
E13.3531	Other specified diabetes mellitus with proliferative diabetic retinopathy with	ICD-10-CM	Diagnosis
L13.3331	traction retinal detachment not involving the macula, right eye	ICD TO CIVI	Diagnosis
E13.3532	Other specified diabetes mellitus with proliferative diabetic retinopathy with	ICD-10-CM	Diagnosis
	traction retinal detachment not involving the macula, left eye		J
E13.3533	Other specified diabetes mellitus with proliferative diabetic retinopathy with	ICD-10-CM	Diagnosis
	traction retinal detachment not involving the macula, bilateral		
E13.3539	Other specified diabetes mellitus with proliferative diabetic retinopathy with	ICD-10-CM	Diagnosis
	traction retinal detachment not involving the macula, unspecified eye		
E13.3541	Other specified diabetes mellitus with proliferative diabetic retinopathy with	ICD-10-CM	Diagnosis
	combined traction retinal detachment and rhegmatogenous retinal		
E12 2E42	detachment, right eye	ICD 10 CM	Diagnosis
E13.3542	Other specified diabetes mellitus with proliferative diabetic retinopathy with combined traction retinal detachment and rhegmatogenous retinal	ICD-10-CM	Diagnosis
	detachment, left eye		
	detailment, left cyc		

cder_mpl1r_wp176 Page 93 of 116



Appendix G. List of International Classification of Diseases, Ninth Revision, Clinical Modification (ICD-9-CM), International Classification of Diseases, Tenth Revision, Clinical Modification (ICD-10-CM), and Current Procedural Terminology, Fourth Edition (CPT-4) Codes Used to Define Baseline Characteristics in this Request

E13.3549 Other specified diabetes mellitus with proliferative diabetic retinopathy with a combined traction retinal detachment and rhegmatogenous retinal detachment, bilateral E13.3549 Other specified diabetes mellitus with proliferative diabetic retinopathy, ICD-10-CM Diagnosis combined traction retinal detachment and rhegmatogenous retinal detachment, unspecified eye E13.3551 Other specified diabetes mellitus with stable proliferative diabetic retinopathy, ICD-10-CM Diagnosis left eye E13.3552 Other specified diabetes mellitus with stable proliferative diabetic retinopathy, ICD-10-CM Diagnosis bilateral E13.3553 Other specified diabetes mellitus with stable proliferative diabetic retinopathy, ICD-10-CM Diagnosis bilateral E13.3559 Other specified diabetes mellitus with stable proliferative diabetic retinopathy, ICD-10-CM Diagnosis unspecified eye E13.3591 Other specified diabetes mellitus with proliferative diabetic retinopathy, ICD-10-CM Diagnosis without macular edema, left eye E13.3592 Other specified diabetes mellitus with proliferative diabetic retinopathy without macular edema, left eye E13.3593 Other specified diabetes mellitus with proliferative diabetic retinopathy Without macular edema, bilateral E13.3599 Other specified diabetes mellitus with proliferative diabetic retinopathy Without macular edema, bilateral E13.3590 Other specified diabetes mellitus with diabetic cataract ICD-10-CM Diagnosis without macular edema, unspecified eye E13.360 Other specified diabetes mellitus with diabetic macular edema, resolved following treatment, right eye E13.3772 Other specified diabetes mellitus with diabetic macular edema, resolved following treatment, left eye E13.3780 Other specified diabetes mellitus with diabetic macular edema, resolved following treatment, left eye E13.3790 Other specified diabetes mellitus with diabetic macular edema, resolved following treatment, left eye E13.3790 Other specified diabetes mellitus with diabetic macular edema, resolved following treatment, left eye E13.37	Code	Description	Code Type	Code Category
E13.3549 Other specified diabetes mellitus with proliferative diabetic retinopathy, ICD-10-CM Diagnosis combined traction retinal detachment and rhegmatogenous retinal detachment, unspecified eye E13.3551 Other specified diabetes mellitus with stable proliferative diabetic retinopathy, ICD-10-CM Diagnosis right eye E13.3552 Other specified diabetes mellitus with stable proliferative diabetic retinopathy, ICD-10-CM Diagnosis left eye E13.3553 Other specified diabetes mellitus with stable proliferative diabetic retinopathy, ICD-10-CM Diagnosis bilateral E13.3559 Other specified diabetes mellitus with stable proliferative diabetic retinopathy, ICD-10-CM Diagnosis unspecified eye E13.3551 Other specified diabetes mellitus with proliferative diabetic retinopathy, ICD-10-CM Diagnosis without macular edema, right eye E13.3592 Other specified diabetes mellitus with proliferative diabetic retinopathy ICD-10-CM Diagnosis without macular edema, left eye E13.3593 Other specified diabetes mellitus with proliferative diabetic retinopathy ICD-10-CM Diagnosis without macular edema, left eye E13.3593 Other specified diabetes mellitus with proliferative diabetic retinopathy ICD-10-CM Diagnosis without macular edema, left eye E13.3593 Other specified diabetes mellitus with diabetic cataract E13.3593 Other specified diabetes mellitus with diabetic cataract E13.3594 Other specified diabetes mellitus with diabetic cataract E13.3595 Other specified diabetes mellitus with diabetic macular edema, resolved ICD-10-CM Diagnosis following treatment, left eye E13.3712 Other specified diabetes mellitus with diabetic macular edema, resolved ICD-10-CM Diagnosis following treatment, left eye E13.372 Other specified diabetes mellitus with diabetic macular edema, resolved ICD-10-CM Diagnosis following treatment, left eye E13.373 Other specified diabetes mellitus with diabetic macular edema, resolved ICD-10-CM Diagnosis following treatment, left eye E13.374 Other specified diabetes mellitus with diabetic macular edema, resolved ICD-10-CM Diagnosis	E13.3543	Other specified diabetes mellitus with proliferative diabetic retinopathy with	ICD-10-CM	Diagnosis
E13.3549 Other specified diabetes mellitus with proliferative diabetic retinopathy with CD-10-CM Diagnosis right eye E13.3551 Other specified diabetes mellitus with stable proliferative diabetic retinopathy, ICD-10-CM Diagnosis right eye E13.3552 Other specified diabetes mellitus with stable proliferative diabetic retinopathy, ICD-10-CM Diagnosis left eye E13.3553 Other specified diabetes mellitus with stable proliferative diabetic retinopathy, ICD-10-CM Diagnosis bilateral E13.3559 Other specified diabetes mellitus with stable proliferative diabetic retinopathy, ICD-10-CM Diagnosis unspecified eye E13.3559 Other specified diabetes mellitus with proliferative diabetic retinopathy, ICD-10-CM Diagnosis without macular edema, right eye E13.3591 Other specified diabetes mellitus with proliferative diabetic retinopathy ICD-10-CM Diagnosis without macular edema, right eye E13.3592 Other specified diabetes mellitus with proliferative diabetic retinopathy ICD-10-CM Diagnosis without macular edema, pilateral E13.3593 Other specified diabetes mellitus with proliferative diabetic retinopathy ICD-10-CM Diagnosis without macular edema, pilateral E13.3593 Other specified diabetes mellitus with diabetic cataract ICD-10-CM Diagnosis without macular edema, unspecified eye E13.360 Other specified diabetes mellitus with diabetic macular edema, resolved ICD-10-CM Diagnosis following treatment, right eye E13.37X2 Other specified diabetes mellitus with diabetic macular edema, resolved ICD-10-CM Diagnosis following treatment, bilateral E13.37X3 Other specified diabetes mellitus with diabetic macular edema, resolved ICD-10-CM Diagnosis following treatment, bilateral E13.37X3 Other specified diabetes mellitus with diabetic macular edema, resolved ICD-10-CM Diagnosis Other specified diabetes mellitus with diabetic mononeuropathy ICD-10-CM Diagnosis Diagnosi				
combined traction retinal detachment and rhegmatogenous retinal detachment, unspecified eye E13.3551 Other specified diabetes mellitus with stable proliferative diabetic retinopathy, ICD-10-CM piagnosis right eye E13.3552 Other specified diabetes mellitus with stable proliferative diabetic retinopathy, ICD-10-CM piagnosis left eye E13.3553 Other specified diabetes mellitus with stable proliferative diabetic retinopathy, ICD-10-CM piagnosis bilateral E13.3559 Other specified diabetes mellitus with stable proliferative diabetic retinopathy, ICD-10-CM piagnosis unspecified diabetes mellitus with proliferative diabetic retinopathy, ICD-10-CM piagnosis without macular edema, right eye E13.3591 Other specified diabetes mellitus with proliferative diabetic retinopathy pixel pix				
detachment, unspecified eye E13.3551 Other specified diabetes mellitus with stable proliferative diabetic retinopathy, ICD-10-CM Diagnosis right eye E13.3552 Other specified diabetes mellitus with stable proliferative diabetic retinopathy, ICD-10-CM Diagnosis left eye E13.3553 Other specified diabetes mellitus with stable proliferative diabetic retinopathy, ICD-10-CM Diagnosis bilateral E13.3559 Other specified diabetes mellitus with stable proliferative diabetic retinopathy, ICD-10-CM Diagnosis unspecified eye E13.3591 Other specified diabetes mellitus with proliferative diabetic retinopathy, ICD-10-CM Diagnosis without macular edema, right eye E13.3592 Other specified diabetes mellitus with proliferative diabetic retinopathy without macular edema, left eye E13.3593 Other specified diabetes mellitus with proliferative diabetic retinopathy ICD-10-CM Diagnosis without macular edema, laft eye E13.3599 Other specified diabetes mellitus with proliferative diabetic retinopathy ICD-10-CM Diagnosis without macular edema, lafteral E13.3599 Other specified diabetes mellitus with proliferative diabetic retinopathy without macular edema, unspecified eye E13.3590 Other specified diabetes mellitus with diabetic cataract ICD-10-CM Diagnosis of the specified diabetes mellitus with diabetic macular edema, resolved ICD-10-CM Diagnosis following treatment, right eye E13.37X2 Other specified diabetes mellitus with diabetic macular edema, resolved ICD-10-CM Diagnosis following treatment, left eye E13.37X3 Other specified diabetes mellitus with diabetic macular edema, resolved ICD-10-CM Diagnosis following treatment, left eye E13.37X9 Other specified diabetes mellitus with diabetic macular edema, resolved ICD-10-CM Diagnosis Other specified diabetes mellitus with diabetic neuropathy, unspecified ICD-10-CM Diagnosis Diagnos	E13.3549		ICD-10-CM	Diagnosis
E13.3551 Other specified diabetes mellitus with stable proliferative diabetic retinopathy, ICD-10-CM Diagnosis right eye E13.3552 Other specified diabetes mellitus with stable proliferative diabetic retinopathy, ICD-10-CM Diagnosis left eye E13.3553 Other specified diabetes mellitus with stable proliferative diabetic retinopathy, ICD-10-CM Diagnosis bilateral Other specified diabetes mellitus with stable proliferative diabetic retinopathy, ICD-10-CM Diagnosis unspecified eye E13.3559 Other specified diabetes mellitus with proliferative diabetic retinopathy, ICD-10-CM Diagnosis without macular edema, right eye E13.3592 Other specified diabetes mellitus with proliferative diabetic retinopathy without macular edema, left eye E13.3593 Other specified diabetes mellitus with proliferative diabetic retinopathy without macular edema, bilateral E13.3593 Other specified diabetes mellitus with proliferative diabetic retinopathy without macular edema, bilateral E13.3594 Other specified diabetes mellitus with proliferative diabetic retinopathy without macular edema, bilateral E13.371 Other specified diabetes mellitus with diabetic macular edema, resolved (ICD-10-CM Diagnosis of ICD-10-CM Diagnosis Diagnosis of ICD-10-CM Diagnosis Diagnosis of ICD-10-CM Diagnosis Diagnosis Diagnosis of ICD-10-CM Diagnosis Diag				
E13.3552 Other specified diabetes mellitus with stable proliferative diabetic retinopathy, ICD-10-CM Diagnosis left eye E13.3553 Other specified diabetes mellitus with stable proliferative diabetic retinopathy, ICD-10-CM Diagnosis bilateral E13.3559 Other specified diabetes mellitus with stable proliferative diabetic retinopathy, ICD-10-CM Diagnosis unspecified eye E13.3591 Other specified diabetes mellitus with proliferative diabetic retinopathy, ICD-10-CM Diagnosis without macular edema, right eye E13.3592 Other specified diabetes mellitus with proliferative diabetic retinopathy without macular edema, left eye E13.3593 Other specified diabetes mellitus with proliferative diabetic retinopathy without macular edema, left eye E13.3594 Other specified diabetes mellitus with proliferative diabetic retinopathy without macular edema, left eye E13.3595 Other specified diabetes mellitus with proliferative diabetic retinopathy without macular edema, left eye E13.3596 Other specified diabetes mellitus with proliferative diabetic retinopathy without macular edema, unspecified eye E13.360 Other specified diabetes mellitus with diabetic cataract ICD-10-CM Diagnosis of the specified diabetes mellitus with diabetic macular edema, resolved ICD-10-CM Diagnosis following treatment, right eye E13.37X2 Other specified diabetes mellitus with diabetic macular edema, resolved ICD-10-CM Diagnosis following treatment, left eye E13.37X3 Other specified diabetes mellitus with diabetic macular edema, resolved ICD-10-CM Diagnosis following treatment, bilateral E13.37X9 Other specified diabetes mellitus with diabetic macular edema, resolved ICD-10-CM Diagnosis Other specified diabetes mellitus with diabetic macular edema, resolved ICD-10-CM Diagnosis E13.41 Other specified diabetes mellitus with diabetic merupathy ICD-10-CM Diagnosis E13.43 Other specified diabetes mellitus with diabetic neuropathy ICD-10-CM Diagnosis E13.44 Other specified diabetes mellitus with diabetic autonomic (polyneuropathy ICD-10-CM Diagnosis E13.44 Other specified				
E13.3552 Other specified diabetes mellitus with stable proliferative diabetic retinopathy, ICD-10-CM Diagnosis left eye E13.3553 Other specified diabetes mellitus with stable proliferative diabetic retinopathy, ICD-10-CM Diagnosis bilateral E13.3559 Other specified diabetes mellitus with stable proliferative diabetic retinopathy, ICD-10-CM Diagnosis unspecified eye E13.3591 Other specified diabetes mellitus with proliferative diabetic retinopathy Without macular edema, right eye E13.3592 Other specified diabetes mellitus with proliferative diabetic retinopathy Without macular edema, left eye E13.3593 Other specified diabetes mellitus with proliferative diabetic retinopathy Without macular edema, bilateral E13.3594 Other specified diabetes mellitus with proliferative diabetic retinopathy Without macular edema, bilateral E13.3595 Other specified diabetes mellitus with diabetic cataract ICD-10-CM Diagnosis Without macular edema, unspecified eye E13.360 Other specified diabetes mellitus with diabetic macular edema, resolved ICD-10-CM Diagnosis Following treatment, right eye E13.3772 Other specified diabetes mellitus with diabetic macular edema, resolved ICD-10-CM Diagnosis Following treatment, left eye E13.3789 Other specified diabetes mellitus with diabetic macular edema, resolved ICD-10-CM Diagnosis Following treatment, left eye E13.3790 Other specified diabetes mellitus with diabetic macular edema, resolved ICD-10-CM Diagnosis Following treatment, left eye ICD-1	E13.3551		ICD-10-CM	Diagnosis
left eye E13.3553 Other specified diabetes mellitus with stable proliferative diabetic retinopathy, ICD-10-CM biagnosis bilateral E13.3559 Other specified diabetes mellitus with stable proliferative diabetic retinopathy, ICD-10-CM biagnosis unspecified eye E13.3591 Other specified diabetes mellitus with proliferative diabetic retinopathy without macular edema, right eye E13.3592 Other specified diabetes mellitus with proliferative diabetic retinopathy without macular edema, left eye E13.3593 Other specified diabetes mellitus with proliferative diabetic retinopathy without macular edema, bilateral E13.3599 Other specified diabetes mellitus with proliferative diabetic retinopathy without macular edema, bilateral E13.3599 Other specified diabetes mellitus with diabetic cataract ICD-10-CM biagnosis without macular edema, unspecified eye E13.3710 Other specified diabetes mellitus with diabetic macular edema, resolved ICD-10-CM biagnosis following treatment, right eye E13.3772 Other specified diabetes mellitus with diabetic macular edema, resolved ICD-10-CM biagnosis following treatment, left eye E13.3773 Other specified diabetes mellitus with diabetic macular edema, resolved ICD-10-CM biagnosis following treatment, bilateral E13.3780 Other specified diabetes mellitus with diabetic macular edema, resolved ICD-10-CM biagnosis following treatment, bilateral E13.3790 Other specified diabetes mellitus with diabetic macular edema, resolved ICD-10-CM biagnosis bilateral CD-10-CM biagnosis following treatment, bilateral E13.3790 Other specified diabetes mellitus with diabetic macular edema, resolved ICD-10-CM biagnosis bilateral CD-10-CM biagnosis CD-10-CM	E13.3552		ICD-10-CM	Diagnosis
E13.3553 Other specified diabetes mellitus with stable proliferative diabetic retinopathy, ICD-10-CM Diagnosis bilateral E13.3559 Other specified diabetes mellitus with stable proliferative diabetic retinopathy, ICD-10-CM Diagnosis unspecified eye E13.3591 Other specified diabetes mellitus with proliferative diabetic retinopathy without macular edema, right eye E13.3592 Other specified diabetes mellitus with proliferative diabetic retinopathy without macular edema, left eye E13.3593 Other specified diabetes mellitus with proliferative diabetic retinopathy without macular edema, left eye E13.3594 Other specified diabetes mellitus with proliferative diabetic retinopathy without macular edema, bilateral without macular edema, unspecified eye E13.3595 Other specified diabetes mellitus with diabetic cataract ICD-10-CM Diagnosis without macular edema, unspecified eye E13.371 Other specified diabetes mellitus with diabetic macular edema, resolved following treatment, right eye E13.372 Other specified diabetes mellitus with diabetic macular edema, resolved following treatment, left eye E13.3730 Other specified diabetes mellitus with diabetic macular edema, resolved following treatment, left eye E13.3740 Other specified diabetes mellitus with diabetic macular edema, resolved following treatment, left eye E13.3750 Other specified diabetes mellitus with diabetic macular edema, resolved following treatment, left eye E13.3780 Other specified diabetes mellitus with diabetic macular edema, resolved following treatment, left eye E13.3790 Other specified diabetes mellitus with diabetic macular edema, resolved following treatment, left eye E13.3791 Other specified diabetes mellitus with diabetic macular edema, resolved following treatment, left eye E13.3792 Other specified diabetes mellitus with diabetic macular edema, resolved following treatment, left eye E13.3793 Other specified diabetes mellitus with diabetic macular edema, resolved following treatment, left eye E13.3794 Other specified diabetes mellitus wit				J
E13.3559 Other specified diabetes mellitus with stable proliferative diabetic retinopathy, ICD-10-CM Diagnosis unspecified eye E13.3591 Other specified diabetes mellitus with proliferative diabetic retinopathy without macular edema, right eye E13.3592 Other specified diabetes mellitus with proliferative diabetic retinopathy without macular edema, left eye E13.3593 Other specified diabetes mellitus with proliferative diabetic retinopathy without macular edema, bilateral without macular edema, bilateral of the specified diabetes mellitus with proliferative diabetic retinopathy without macular edema, unspecified eye Underspecified diabetes mellitus with diabetic cataract (ICD-10-CM Diagnosis without macular edema, unspecified eye E13.37X1 Other specified diabetes mellitus with diabetic macular edema, resolved (ICD-10-CM Diagnosis following treatment, right eye E13.37X2 Other specified diabetes mellitus with diabetic macular edema, resolved (ICD-10-CM Diagnosis following treatment, bilateral (ICD-10-CM Diagnosis following treatment) (ICD-10-CM Diagnosis (ICD-10-CM Diagnosis following treatment) (ICD-10-CM Diagnosis (ICD-10-CM Diagnosis following treatment) (ICD-10-CM Diagnosis (ICD-10-CM	E13.3553	Other specified diabetes mellitus with stable proliferative diabetic retinopathy,	ICD-10-CM	Diagnosis
E13.3591 Other specified diabetes mellitus with proliferative diabetic retinopathy without macular edema, right eye E13.3592 Other specified diabetes mellitus with proliferative diabetic retinopathy without macular edema, left eye E13.3593 Other specified diabetes mellitus with proliferative diabetic retinopathy without macular edema, left eye E13.3593 Other specified diabetes mellitus with proliferative diabetic retinopathy without macular edema, bilateral E13.3599 Other specified diabetes mellitus with proliferative diabetic retinopathy without macular edema, unspecified eye E13.36 Other specified diabetes mellitus with diabetic cataract ICD-10-CM Diagnosis without macular edema, unspecified eye E13.37X1 Other specified diabetes mellitus with diabetic macular edema, resolved ICD-10-CM Diagnosis following treatment, right eye E13.37X2 Other specified diabetes mellitus with diabetic macular edema, resolved ICD-10-CM Diagnosis following treatment, left eye E13.37X3 Other specified diabetes mellitus with diabetic macular edema, resolved ICD-10-CM Diagnosis following treatment, left eye E13.37X9 Other specified diabetes mellitus with diabetic macular edema, resolved ICD-10-CM Diagnosis following treatment, bilateral E13.39 Other specified diabetes mellitus with diabetic macular edema, resolved ICD-10-CM Diagnosis Other specified diabetes mellitus with diabetic mononeuropathy ICD-10-CM Diagnosis E13.41 Other specified diabetes mellitus with diabetic nononeuropathy ICD-10-CM Diagnosis E13.42 Other specified diabetes mellitus with diabetic autonomic (poly)neuropathy ICD-10-CM Diagnosis E13.44 Other specified diabetes mellitus with diabetic autonomic (poly)neuropathy ICD-10-CM Diagnosis E13.49 Other specified diabetes mellitus with diabetic neurological complication ICD-10-CM Diagnosis E13.49 Other specified diabetes mellitus with diabetic peripheral angiopathy with ICD-10-CM Diagnosis G13.51 Other specified diabetes mellitus with diabetic neurological complication ICD-10-CM Diagnosis G13.59 Other specified diabetes m		bilateral		
E13.3591 Other specified diabetes mellitus with proliferative diabetic retinopathy without macular edema, right eye E13.3592 Other specified diabetes mellitus with proliferative diabetic retinopathy without macular edema, left eye E13.3593 Other specified diabetes mellitus with proliferative diabetic retinopathy without macular edema, bilateral E13.3599 Other specified diabetes mellitus with proliferative diabetic retinopathy without macular edema, unspecified eye E13.36 Other specified diabetes mellitus with diabetic cataract ICD-10-CM Diagnosis without macular edema, unspecified eye E13.37X1 Other specified diabetes mellitus with diabetic macular edema, resolved ICD-10-CM Diagnosis following treatment, right eye E13.37X2 Other specified diabetes mellitus with diabetic macular edema, resolved ICD-10-CM Diagnosis following treatment, left eye E13.37X3 Other specified diabetes mellitus with diabetic macular edema, resolved ICD-10-CM Diagnosis following treatment, bilateral E13.37X9 Other specified diabetes mellitus with diabetic macular edema, resolved ICD-10-CM Diagnosis Other specified diabetes mellitus with diabetic neuropathy, unspecified ICD-10-CM Diagnosis ICD-10-CM Diagnosis Other specified diabetes mellitus with diabetic neuropathy, unspecified ICD-10-CM Diagnosis ICD-10	E13.3559	Other specified diabetes mellitus with stable proliferative diabetic retinopathy,	ICD-10-CM	Diagnosis
E13.3592 Other specified diabetes mellitus with proliferative diabetic retinopathy without macular edema, left eye E13.3593 Other specified diabetes mellitus with proliferative diabetic retinopathy without macular edema, bilateral E13.3599 Other specified diabetes mellitus with proliferative diabetic retinopathy without macular edema, unspecified eye E13.36 Other specified diabetes mellitus with diabetic cataract ICD-10-CM Diagnosis without macular edema, unspecified eye E13.37 Other specified diabetes mellitus with diabetic cataract ICD-10-CM Diagnosis following treatment, right eye E13.37X2 Other specified diabetes mellitus with diabetic macular edema, resolved ICD-10-CM Diagnosis following treatment, left eye E13.37X3 Other specified diabetes mellitus with diabetic macular edema, resolved ICD-10-CM Diagnosis following treatment, left eye E13.37X9 Other specified diabetes mellitus with diabetic macular edema, resolved ICD-10-CM Diagnosis following treatment, bilateral E13.37X9 Other specified diabetes mellitus with diabetic macular edema, resolved ICD-10-CM Diagnosis C13.39 Other specified diabetes mellitus with diabetic neuropathy, unspecified ICD-10-CM Diagnosis C13.40 Other specified diabetes mellitus with diabetic neuropathy, unspecified ICD-10-CM Diagnosis C13.40 Other specified diabetes mellitus with diabetic neuropathy, unspecified ICD-10-CM Diagnosis C13.40 Other specified diabetes mellitus with diabetic neuropathy ICD-10-CM Diagnosis C13.40 Other specified diabetes mellitus with diabetic autonomic (poly)neuropathy ICD-10-CM Diagnosis C13.44 Other specified diabetes mellitus with diabetic amyotrophy ICD-10-CM Diagnosis C13.44 Other specified diabetes mellitus with diabetic neuropathy without ICD-10-CM Diagnosis C13.44 Other specified diabetes mellitus with diabetic neuropathy without ICD-10-CM Diagnosis C13.44 Other specified diabetes mellitus with diabetic neuropathy without ICD-10-CM Diagnosis C13.44 Other specified diabetes mellitus with diabetic neuropathy C10-10-CM Diagnosis C13.44 Other		unspecified eye		
E13.3592 Other specified diabetes mellitus with proliferative diabetic retinopathy without macular edema, left eye E13.3593 Other specified diabetes mellitus with proliferative diabetic retinopathy without macular edema, bilateral E13.3599 Other specified diabetes mellitus with proliferative diabetic retinopathy without macular edema, unspecified eye E13.36 Other specified diabetes mellitus with diabetic cataract ICD-10-CM Diagnosis following treatment, right eye E13.3712 Other specified diabetes mellitus with diabetic macular edema, resolved following treatment, right eye E13.37X2 Other specified diabetes mellitus with diabetic macular edema, resolved following treatment, left eye E13.37X3 Other specified diabetes mellitus with diabetic macular edema, resolved following treatment, left eye E13.37Y3 Other specified diabetes mellitus with diabetic macular edema, resolved following treatment, bilateral E13.37Y9 Other specified diabetes mellitus with diabetic macular edema, resolved ICD-10-CM Diagnosis following treatment, bilateral E13.39 Other specified diabetes mellitus with diabetic macular edema, resolved ICD-10-CM Diagnosis G13.40 Other specified diabetes mellitus with diabetic neuropathy, unspecified ICD-10-CM Diagnosis G13.41 Other specified diabetes mellitus with diabetic neuropathy, unspecified ICD-10-CM Diagnosis G13.42 Other specified diabetes mellitus with diabetic neuropathy ICD-10-CM Diagnosis G13.43 Other specified diabetes mellitus with diabetic neuropathy ICD-10-CM Diagnosis G13.44 Other specified diabetes mellitus with diabetic amyotrophy ICD-10-CM Diagnosis G13.49 Other specified diabetes mellitus with diabetic neuropathy ICD-10-CM Diagnosis G13.49 Other specified diabetes mellitus with diabetic neuropathy Without ICD-10-CM Diagnosis G13.49 Other specified diabetes mellitus with diabetic neuropathy Without ICD-10-CM Diagnosis G13.49 Other specified diabetes mellitus with diabetic neuropathy Without ICD-10-CM Diagnosis G13.49 Other specified diabetes mellitus with other circulatory complication	E13.3591	Other specified diabetes mellitus with proliferative diabetic retinopathy	ICD-10-CM	Diagnosis
E13.3593 Other specified diabetes mellitus with diabetic macular edema, resolved following treatment, bilateral following treatment, bilateral leta.3597 Other specified diabetes mellitus with diabetic macular edema, resolved following treatment, left eye following treatment, left eye following treatment, left eye following treatment, right eye following treatment, right eye following treatment, right eye following treatment, left eye following treatment, left eye following treatment, left eye following treatment, left eye following treatment, bilateral following treatment, left eye E13.37X3		without macular edema, right eye		
E13.3593 Other specified diabetes mellitus with proliferative diabetic retinopathy without macular edema, bilateral E13.3599 Other specified diabetes mellitus with proliferative diabetic retinopathy without macular edema, unspecified eye E13.360 Other specified diabetes mellitus with diabetic cataract ICD-10-CM Diagnosis following treatment, right eye E13.37X1 Other specified diabetes mellitus with diabetic macular edema, resolved following treatment, right eye E13.37X2 Other specified diabetes mellitus with diabetic macular edema, resolved following treatment, left eye E13.37X3 Other specified diabetes mellitus with diabetic macular edema, resolved following treatment, bilateral E13.37X9 Other specified diabetes mellitus with diabetic macular edema, resolved following treatment, bilateral E13.37X9 Other specified diabetes mellitus with diabetic macular edema, resolved ICD-10-CM Diagnosis following treatment, bilateral E13.37X9 Other specified diabetes mellitus with diabetic macular edema, resolved ICD-10-CM Diagnosis ITJ-10-CM Diagnosis E13.40 Other specified diabetes mellitus with diabetic meuropathy inspecified ICD-10-CM Diagnosis ITJ-10-10-10-10-10-10-10-10-10-10-10-10-10-	E13.3592	Other specified diabetes mellitus with proliferative diabetic retinopathy	ICD-10-CM	Diagnosis
E13.3599 Other specified diabetes mellitus with diabetic retinopathy without macular edema, unspecified eye E13.36 Other specified diabetes mellitus with diabetic cataract ICD-10-CM Diagnosis of following treatment, right eye E13.37X2 Other specified diabetes mellitus with diabetic macular edema, resolved following treatment, right eye E13.37X3 Other specified diabetes mellitus with diabetic macular edema, resolved following treatment, left eye E13.37X3 Other specified diabetes mellitus with diabetic macular edema, resolved following treatment, left eye E13.37X9 Other specified diabetes mellitus with diabetic macular edema, resolved following treatment, bilateral E13.37X9 Other specified diabetes mellitus with diabetic macular edema, resolved following treatment, bilateral E13.39 Other specified diabetes mellitus with other diabetic ophthalmic complication following treatment, bilateral E13.40 Other specified diabetes mellitus with diabetic neuropathy, unspecified for Diagnosis following treatment, bilateral E13.41 Other specified diabetes mellitus with diabetic neuropathy, unspecified for Diagnosis following treatment, bilateral E13.42 Other specified diabetes mellitus with diabetic neuropathy in the properties of t		·		
E13.3599 Other specified diabetes mellitus with diabetic cataract ICD-10-CM Diagnosis without macular edema, unspecified eye E13.37X1 Other specified diabetes mellitus with diabetic cataract ICD-10-CM Diagnosis following treatment, right eye E13.37X2 Other specified diabetes mellitus with diabetic macular edema, resolved following treatment, left eye E13.37X3 Other specified diabetes mellitus with diabetic macular edema, resolved following treatment, left eye E13.37X3 Other specified diabetes mellitus with diabetic macular edema, resolved following treatment, bilateral E13.37X9 Other specified diabetes mellitus with diabetic macular edema, resolved following treatment, bilateral E13.39 Other specified diabetes mellitus with diabetic ophthalmic complication following treatment, bilateral E13.40 Other specified diabetes mellitus with diabetic neuropathy, unspecified for Diagnosis following treatment, with diabetic neuropathy, unspecified for Diagnosis following treatment, with diabetic macular edema, resolved for Diagnosis following treatment, bilateral E13.39 Other specified diabetes mellitus with diabetic neuropathy, unspecified for Diagnosis following treatment, bilateral E13.40 Other specified diabetes mellitus with diabetic macular edema, resolved for Diagnosis following treatment, bilateral E13.41 Other specified diabetes mellitus with diabetic neuropathy, unspecified for Diagnosis following treatment, bilateral E13.43 Other specified diabetes mellitus with diabetic neuropathy for Diagnosis following treatment, bilateral E13.44 Other specified diabetes mellitus with diabetic neuropathy for Diagnosis following treatment, bilateral for Diagnosis following treatment, bilateral for polyneuropathy for Diagnosis following treatment, bilateral for polyneuropathy for Diagnosis following treatment, bilateral following treatment, bilateral following treatment, plants following tr	E13.3593		ICD-10-CM	Diagnosis
E13.37X1 Other specified diabetes mellitus with diabetic macular edema, resolved following treatment, right eye E13.37X2 Other specified diabetes mellitus with diabetic macular edema, resolved following treatment, right eye E13.37X3 Other specified diabetes mellitus with diabetic macular edema, resolved following treatment, left eye E13.37X3 Other specified diabetes mellitus with diabetic macular edema, resolved following treatment, left eye E13.37X3 Other specified diabetes mellitus with diabetic macular edema, resolved following treatment, bilateral E13.37X9 Other specified diabetes mellitus with diabetic macular edema, resolved following treatment, bilateral E13.39 Other specified diabetes mellitus with other diabetic ophthalmic complication for Diagnosis following treatment diabetes mellitus with diabetic neuropathy, unspecified for Diagnosis following treatment diabetes mellitus with diabetic neuropathy, unspecified for Diagnosis following treatment diabetes mellitus with diabetic polyneuropathy for Diagnosis for Diagnosis for specified diabetes mellitus with diabetic polyneuropathy for Diagnosis for Diagnosis for Signature for Signature for Diagnosis for Signature for Signature for Diagnosis for Signature for Signatu				
E13.36 Other specified diabetes mellitus with diabetic cataract ICD-10-CM Diagnosis following treatment, right eye E13.37X2 Other specified diabetes mellitus with diabetic macular edema, resolved following treatment, left eye E13.37X3 Other specified diabetes mellitus with diabetic macular edema, resolved following treatment, left eye E13.37X3 Other specified diabetes mellitus with diabetic macular edema, resolved following treatment, bilateral E13.37X9 Other specified diabetes mellitus with diabetic macular edema, resolved following treatment, bilateral E13.37X9 Other specified diabetes mellitus with other diabetic ophthalmic complication following treatment, bilateral E13.34 Other specified diabetes mellitus with other diabetic ophthalmic complication following treatment, bilateral E13.40 Other specified diabetes mellitus with diabetic neuropathy, unspecified for Diagnosis E13.41 Other specified diabetes mellitus with diabetic mononeuropathy in ICD-10-CM Diagnosis E13.42 Other specified diabetes mellitus with diabetic polyneuropathy in ICD-10-CM Diagnosis E13.44 Other specified diabetes mellitus with diabetic autonomic (poly)neuropathy in ICD-10-CM Diagnosis E13.49 Other specified diabetes mellitus with diabetic neurological complication in ICD-10-CM Diagnosis E13.51 Other specified diabetes mellitus with diabetic neurological complication in ICD-10-CM Diagnosis gangrene E13.52 Other specified diabetes mellitus with diabetic peripheral angiopathy without gangrene E13.59 Other specified diabetes mellitus with diabetic peripheral angiopathy with ICD-10-CM Diagnosis E13.610 Other specified diabetes mellitus with other circulatory complications ICD-10-CM Diagnosis E13.610 Other specified diabetes mellitus with other circulatory complications ICD-10-CM Diagnosis E13.610 Other specified diabetes mellitus with diabetic neuropathic arthropathy ICD-10-CM Diagnosis E13.610 Other specified diabetes mellitus with other diabetic arthropathy ICD-10-CM Diagnosis E13.610 Other specified diabetes mellitus w	E13.3599		ICD-10-CM	Diagnosis
E13.37X1 Other specified diabetes mellitus with diabetic macular edema, resolved following treatment, right eye E13.37X2 Other specified diabetes mellitus with diabetic macular edema, resolved following treatment, left eye E13.37X3 Other specified diabetes mellitus with diabetic macular edema, resolved following treatment, bilateral E13.37X9 Other specified diabetes mellitus with diabetic macular edema, resolved following treatment, bilateral E13.37X9 Other specified diabetes mellitus with other diabetic ophthalmic complication (CD-10-CM Diagnosis C13.40 Other specified diabetes mellitus with other diabetic ophthalmic complication (CD-10-CM Diagnosis C13.41 Other specified diabetes mellitus with diabetic neuropathy, unspecified (CD-10-CM Diagnosis C13.42 Other specified diabetes mellitus with diabetic polyneuropathy (CD-10-CM Diagnosis C13.44 Other specified diabetes mellitus with diabetic autonomic (poly)neuropathy (CD-10-CM Diagnosis C13.44 Other specified diabetes mellitus with diabetic amyotrophy (CD-10-CM Diagnosis C13.49 Other specified diabetes mellitus with diabetic neurological complication (CD-10-CM Diagnosis C13.51 Other specified diabetes mellitus with diabetic peripheral angiopathy without gangrene E13.52 Other specified diabetes mellitus with diabetic peripheral angiopathy without gangrene E13.59 Other specified diabetes mellitus with other circulatory complications (CD-10-CM Diagnosis gangrene E13.610 Other specified diabetes mellitus with diabetic neuropathic arthropathy (CD-10-CM Diagnosis C13.618) Other specified diabetes mellitus with other circulatory complications (CD-10-CM Diagnosis C13.618) Other specified diabetes mellitus with other diabetic neuropathic arthropathy (CD-10-CM Diagnosis C13.618) Other specified diabetes mellitus with other diabetic arthropathy (CD-10-CM Diagnosis C13.618) Other specified diabetes mellitus with other diabetic arthropathy (CD-10-CM Diagnosis C13.618) Other specified diabetes mellitus with other diabetic arthropathy (CD-10-CM Diagnosis CD-10-CM Diagno				
following treatment, right eye E13.37X2 Other specified diabetes mellitus with diabetic macular edema, resolved following treatment, left eye E13.37X3 Other specified diabetes mellitus with diabetic macular edema, resolved following treatment, bilateral E13.37X9 Other specified diabetes mellitus with diabetic macular edema, resolved following treatment, bilateral E13.37X9 Other specified diabetes mellitus with other diabetic ophthalmic complication following treatment, bilateral E13.40 Other specified diabetes mellitus with diabetic neuropathy, unspecified following treatment, bilateral following treatment, bilateral E13.40 Other specified diabetes mellitus with diabetic neuropathy, unspecified following treatment, bilateral fol		·		=
E13.37X2 Other specified diabetes mellitus with diabetic macular edema, resolved following treatment, left eye E13.37X3 Other specified diabetes mellitus with diabetic macular edema, resolved following treatment, bilateral E13.37X9 Other specified diabetes mellitus with diabetic macular edema, resolved following treatment, bilateral E13.37X9 Other specified diabetes mellitus with diabetic macular edema, resolved following treatment, bilateral E13.39 Other specified diabetes mellitus with other diabetic ophthalmic complication following following treatment, bilateral E13.40 Other specified diabetes mellitus with diabetic neuropathy, unspecified following	E13.37X1		ICD-10-CM	Diagnosis
following treatment, left eye E13.37X3 Other specified diabetes mellitus with diabetic macular edema, resolved following treatment, bilateral E13.37X9 Other specified diabetes mellitus with diabetic macular edema, resolved ICD-10-CM Diagnosis E13.39 Other specified diabetes mellitus with other diabetic ophthalmic complication ICD-10-CM Diagnosis E13.40 Other specified diabetes mellitus with diabetic neuropathy, unspecified ICD-10-CM Diagnosis E13.41 Other specified diabetes mellitus with diabetic mononeuropathy ICD-10-CM Diagnosis E13.42 Other specified diabetes mellitus with diabetic polyneuropathy ICD-10-CM Diagnosis E13.43 Other specified diabetes mellitus with diabetic autonomic (poly)neuropathy ICD-10-CM Diagnosis E13.44 Other specified diabetes mellitus with diabetic amyotrophy ICD-10-CM Diagnosis E13.49 Other specified diabetes mellitus with other diabetic neurological complication ICD-10-CM Diagnosis E13.51 Other specified diabetes mellitus with diabetic peripheral angiopathy without ICD-10-CM Diagnosis gangrene E13.52 Other specified diabetes mellitus with other circulatory complications ICD-10-CM Diagnosis E13.610 Other specified diabetes mellitus with other circulatory complications ICD-10-CM Diagnosis E13.618 Other specified diabetes mellitus with other diabetic neuropathic arthropathy ICD-10-CM Diagnosis E13.620 Other specified diabetes mellitus with other diabetic arthropathy ICD-10-CM Diagnosis E13.620 Other specified diabetes mellitus with other diabetic arthropathy ICD-10-CM Diagnosis	F12 27V2		ICD 10 CM	Diamania
E13.37X3 Other specified diabetes mellitus with diabetic macular edema, resolved ICD-10-CM Diagnosis following treatment, bilateral E13.37X9 Other specified diabetes mellitus with diabetic macular edema, resolved ICD-10-CM Diagnosis ICD-39 Other specified diabetes mellitus with other diabetic ophthalmic complication ICD-10-CM Diagnosis ICD-10-	E13.3/X2		ICD-10-CIVI	Diagnosis
following treatment, bilateral E13.37X9 Other specified diabetes mellitus with diabetic macular edema, resolved ICD-10-CM Diagnosis E13.39 Other specified diabetes mellitus with other diabetic ophthalmic complication ICD-10-CM Diagnosis E13.40 Other specified diabetes mellitus with diabetic neuropathy, unspecified ICD-10-CM Diagnosis E13.41 Other specified diabetes mellitus with diabetic mononeuropathy ICD-10-CM Diagnosis E13.42 Other specified diabetes mellitus with diabetic polyneuropathy ICD-10-CM Diagnosis E13.43 Other specified diabetes mellitus with diabetic autonomic (poly)neuropathy ICD-10-CM Diagnosis E13.44 Other specified diabetes mellitus with diabetic amyotrophy ICD-10-CM Diagnosis E13.49 Other specified diabetes mellitus with other diabetic neurological complication ICD-10-CM Diagnosis E13.51 Other specified diabetes mellitus with diabetic peripheral angiopathy without ICD-10-CM Diagnosis gangrene E13.52 Other specified diabetes mellitus with diabetic peripheral angiopathy with ICD-10-CM Diagnosis E13.60 Other specified diabetes mellitus with other circulatory complications ICD-10-CM Diagnosis E13.618 Other specified diabetes mellitus with diabetic neuropathic arthropathy ICD-10-CM Diagnosis E13.620 Other specified diabetes mellitus with other diabetic arthropathy ICD-10-CM Diagnosis	F12 27V2		ICD-10-CM	Diagnosis
E13.39 Other specified diabetes mellitus with other diabetic ophthalmic complication ICD-10-CM Diagnosis E13.40 Other specified diabetes mellitus with diabetic neuropathy, unspecified ICD-10-CM Diagnosis E13.41 Other specified diabetes mellitus with diabetic mononeuropathy ICD-10-CM Diagnosis ICD-10-CM Di	L13.37X3		ICD-10-CIVI	Diagnosis
E13.39 Other specified diabetes mellitus with other diabetic ophthalmic complication ICD-10-CM Diagnosis E13.40 Other specified diabetes mellitus with diabetic neuropathy, unspecified ICD-10-CM Diagnosis E13.41 Other specified diabetes mellitus with diabetic mononeuropathy ICD-10-CM Diagnosis ICD-10-CM Di	E13.37X9	Other specified diabetes mellitus with diabetic macular edema, resolved	ICD-10-CM	Diagnosis
E13.41 Other specified diabetes mellitus with diabetic mononeuropathy ICD-10-CM Diagnosis E13.42 Other specified diabetes mellitus with diabetic polyneuropathy ICD-10-CM Diagnosis E13.43 Other specified diabetes mellitus with diabetic autonomic (poly)neuropathy ICD-10-CM Diagnosis E13.44 Other specified diabetes mellitus with diabetic amyotrophy ICD-10-CM Diagnosis E13.49 Other specified diabetes mellitus with other diabetic neurological complication ICD-10-CM Diagnosis E13.51 Other specified diabetes mellitus with diabetic peripheral angiopathy without gangrene E13.52 Other specified diabetes mellitus with diabetic peripheral angiopathy with ICD-10-CM Diagnosis gangrene E13.59 Other specified diabetes mellitus with other circulatory complications ICD-10-CM Diagnosis E13.610 Other specified diabetes mellitus with diabetic neuropathic arthropathy ICD-10-CM Diagnosis E13.618 Other specified diabetes mellitus with other diabetic arthropathy ICD-10-CM Diagnosis E13.620 Other specified diabetes mellitus with diabetic dermatitis ICD-10-CM Diagnosis	E13.39		ICD-10-CM	Diagnosis
E13.41 Other specified diabetes mellitus with diabetic mononeuropathy ICD-10-CM Diagnosis E13.42 Other specified diabetes mellitus with diabetic polyneuropathy ICD-10-CM Diagnosis E13.43 Other specified diabetes mellitus with diabetic autonomic (poly)neuropathy ICD-10-CM Diagnosis E13.44 Other specified diabetes mellitus with diabetic amyotrophy ICD-10-CM Diagnosis E13.49 Other specified diabetes mellitus with other diabetic neurological complication ICD-10-CM Diagnosis E13.51 Other specified diabetes mellitus with diabetic peripheral angiopathy without gangrene E13.52 Other specified diabetes mellitus with diabetic peripheral angiopathy with ICD-10-CM Diagnosis gangrene E13.59 Other specified diabetes mellitus with other circulatory complications ICD-10-CM Diagnosis E13.610 Other specified diabetes mellitus with diabetic neuropathic arthropathy ICD-10-CM Diagnosis E13.618 Other specified diabetes mellitus with other diabetic arthropathy ICD-10-CM Diagnosis E13.620 Other specified diabetes mellitus with diabetic dermatitis ICD-10-CM Diagnosis	E13.40	Other specified diabetes mellitus with diabetic neuropathy, unspecified	ICD-10-CM	Diagnosis
CD-10-CM Diagnosis E13.44 Other specified diabetes mellitus with diabetic autonomic (poly)neuropathy E13.44 Other specified diabetes mellitus with diabetic amyotrophy CD-10-CM Diagnosis E13.49 Other specified diabetes mellitus with other diabetic neurological complication CD-10-CM Diagnosis E13.51 Other specified diabetes mellitus with diabetic peripheral angiopathy without gangrene E13.52 Other specified diabetes mellitus with diabetic peripheral angiopathy with gangrene E13.59 Other specified diabetes mellitus with other circulatory complications E13.610 Other specified diabetes mellitus with diabetic neuropathic arthropathy CD-10-CM Diagnosis E13.618 Other specified diabetes mellitus with other diabetic arthropathy CD-10-CM Diagnosis E13.620 Other specified diabetes mellitus with diabetic dermatitis CD-10-CM Diagnosis	E13.41		ICD-10-CM	Diagnosis
E13.44 Other specified diabetes mellitus with diabetic amyotrophy ICD-10-CM Diagnosis E13.49 Other specified diabetes mellitus with other diabetic neurological complication ICD-10-CM Diagnosis E13.51 Other specified diabetes mellitus with diabetic peripheral angiopathy without gangrene E13.52 Other specified diabetes mellitus with diabetic peripheral angiopathy with ICD-10-CM Diagnosis gangrene E13.59 Other specified diabetes mellitus with other circulatory complications ICD-10-CM Diagnosis E13.610 Other specified diabetes mellitus with diabetic neuropathic arthropathy ICD-10-CM Diagnosis E13.618 Other specified diabetes mellitus with other diabetic arthropathy ICD-10-CM Diagnosis E13.620 Other specified diabetes mellitus with diabetic dermatitis ICD-10-CM Diagnosis	E13.42	Other specified diabetes mellitus with diabetic polyneuropathy	ICD-10-CM	Diagnosis
E13.49 Other specified diabetes mellitus with other diabetic neurological complication ICD-10-CM Diagnosis E13.51 Other specified diabetes mellitus with diabetic peripheral angiopathy without ICD-10-CM Diagnosis gangrene E13.52 Other specified diabetes mellitus with diabetic peripheral angiopathy with ICD-10-CM Diagnosis gangrene E13.59 Other specified diabetes mellitus with other circulatory complications ICD-10-CM Diagnosis E13.610 Other specified diabetes mellitus with diabetic neuropathic arthropathy ICD-10-CM Diagnosis E13.618 Other specified diabetes mellitus with other diabetic arthropathy ICD-10-CM Diagnosis E13.620 Other specified diabetes mellitus with diabetic dermatitis ICD-10-CM Diagnosis	E13.43	Other specified diabetes mellitus with diabetic autonomic (poly)neuropathy	ICD-10-CM	Diagnosis
E13.51 Other specified diabetes mellitus with diabetic peripheral angiopathy without gangrene E13.52 Other specified diabetes mellitus with diabetic peripheral angiopathy with gangrene E13.59 Other specified diabetes mellitus with other circulatory complications ICD-10-CM Diagnosis E13.610 Other specified diabetes mellitus with diabetic neuropathic arthropathy ICD-10-CM Diagnosis E13.618 Other specified diabetes mellitus with other diabetic arthropathy ICD-10-CM Diagnosis E13.620 Other specified diabetes mellitus with diabetic dermatitis ICD-10-CM Diagnosis	E13.44	Other specified diabetes mellitus with diabetic amyotrophy	ICD-10-CM	Diagnosis
gangrene E13.52 Other specified diabetes mellitus with diabetic peripheral angiopathy with gangrene E13.59 Other specified diabetes mellitus with other circulatory complications ICD-10-CM Diagnosis E13.610 Other specified diabetes mellitus with diabetic neuropathic arthropathy ICD-10-CM Diagnosis E13.618 Other specified diabetes mellitus with other diabetic arthropathy ICD-10-CM Diagnosis E13.620 Other specified diabetes mellitus with diabetic dermatitis ICD-10-CM Diagnosis	E13.49	Other specified diabetes mellitus with other diabetic neurological complication	ICD-10-CM	Diagnosis
E13.52 Other specified diabetes mellitus with diabetic peripheral angiopathy with gangrene E13.59 Other specified diabetes mellitus with other circulatory complications ICD-10-CM Diagnosis E13.610 Other specified diabetes mellitus with diabetic neuropathic arthropathy ICD-10-CM Diagnosis E13.618 Other specified diabetes mellitus with other diabetic arthropathy ICD-10-CM Diagnosis E13.620 Other specified diabetes mellitus with diabetic dermatitis ICD-10-CM Diagnosis	E13.51	Other specified diabetes mellitus with diabetic peripheral angiopathy without	ICD-10-CM	Diagnosis
gangrene E13.59 Other specified diabetes mellitus with other circulatory complications ICD-10-CM Diagnosis E13.610 Other specified diabetes mellitus with diabetic neuropathic arthropathy ICD-10-CM Diagnosis E13.618 Other specified diabetes mellitus with other diabetic arthropathy ICD-10-CM Diagnosis E13.620 Other specified diabetes mellitus with diabetic dermatitis ICD-10-CM Diagnosis		gangrene		
E13.59 Other specified diabetes mellitus with other circulatory complications ICD-10-CM Diagnosis E13.610 Other specified diabetes mellitus with diabetic neuropathic arthropathy ICD-10-CM Diagnosis E13.618 Other specified diabetes mellitus with other diabetic arthropathy ICD-10-CM Diagnosis E13.620 Other specified diabetes mellitus with diabetic dermatitis ICD-10-CM Diagnosis	E13.52		ICD-10-CM	Diagnosis
E13.610 Other specified diabetes mellitus with diabetic neuropathic arthropathy ICD-10-CM Diagnosis E13.618 Other specified diabetes mellitus with other diabetic arthropathy ICD-10-CM Diagnosis E13.620 Other specified diabetes mellitus with diabetic dermatitis ICD-10-CM Diagnosis	E13.59		ICD-10-CM	Diagnosis
E13.618 Other specified diabetes mellitus with other diabetic arthropathy ICD-10-CM Diagnosis E13.620 Other specified diabetes mellitus with diabetic dermatitis ICD-10-CM Diagnosis				=
E13.620 Other specified diabetes mellitus with diabetic dermatitis ICD-10-CM Diagnosis				=
				=
	E13.621	Other specified diabetes mellitus with foot ulcer		Diagnosis

cder_mpl1r_wp176 Page 94 of 116



Appendix G. List of International Classification of Diseases, Ninth Revision, Clinical Modification (ICD-9-CM), International Classification of Diseases, Tenth Revision, Clinical Modification (ICD-10-CM), and Current Procedural Terminology, Fourth Edition (CPT-4) Codes Used to Define Baseline Characteristics in this Request

Code	Description	Code Type	Code Category
E13.622	Other specified diabetes mellitus with other skin ulcer	ICD-10-CM	Diagnosis
E13.628	Other specified diabetes mellitus with other skin complications	ICD-10-CM	Diagnosis
E13.630	Other specified diabetes mellitus with periodontal disease	ICD-10-CM	Diagnosis
E13.638	Other specified diabetes mellitus with other oral complications	ICD-10-CM	Diagnosis
E13.641	Other specified diabetes mellitus with hypoglycemia with coma	ICD-10-CM	Diagnosis
E13.649	Other specified diabetes mellitus with hypoglycemia without coma	ICD-10-CM	Diagnosis
E13.65	Other specified diabetes mellitus with hyperglycemia	ICD-10-CM	Diagnosis
E13.69	Other specified diabetes mellitus with other specified complication	ICD-10-CM	Diagnosis
E13.8	Other specified diabetes mellitus with unspecified complications	ICD-10-CM	Diagnosis
210.0	Episcleritis Episcleritis	102 20 0	2.08.100.0
379.0	Scleritis and episcleritis	ICD-9-CM	Diagnosis
379.01	Episcleritis periodica fugax	ICD-9-CM	Diagnosis
379.02	Nodular episcleritis	ICD-9-CM	Diagnosis
379.09	Other scleritis and episcleritis	ICD-9-CM	Diagnosis
H15.091	Other scleritis, right eye	ICD-10-CM	Diagnosis
H15.092	Other scleritis, left eye	ICD-10-CM	Diagnosis
H15.093	Other scleritis, bilateral	ICD-10-CM	Diagnosis
H15.099	Other scleritis, unspecified eye	ICD-10-CM	Diagnosis
H15.111	Episcleritis periodica fugax, right eye	ICD-10-CM	Diagnosis
H15.112	Episcleritis periodica fugax, left eye	ICD-10-CM	Diagnosis
H15.113	Episcleritis periodica fugax, bilateral	ICD-10-CM	Diagnosis
H15.119	Episcleritis periodica fugax, unspecified eye	ICD-10-CM	Diagnosis
H15.121	Nodular episcleritis, right eye	ICD-10-CM	Diagnosis
H15.122	Nodular episcleritis, left eye	ICD-10-CM	Diagnosis
H15.123	Nodular episcleritis, bilateral	ICD-10-CM	Diagnosis
H15.129	Nodular episcleritis, unspecified eye	ICD-10-CM	Diagnosis
	Fuchs' Endothelial Dystrophy		
371.57	Endothelial corneal dystrophy	ICD-9-CM	Diagnosis
H18.51	Endothelial corneal dystrophy	ICD-10-CM	Diagnosis
264.24	Heterochromic Cyclitis	100.0.014	<u>.</u>
364.21	Fuchs' heterochromic cyclitis	ICD-9-CM	Diagnosis
H20.811	Fuchs' heterochromic cyclitis, right eye	ICD-10-CM	Diagnosis
H20.812	Fuchs' heterochromic cyclitis, left eye	ICD-10-CM	Diagnosis
H20.813	Fuchs' heterochromic cyclitis, bilateral	ICD-10-CM	Diagnosis
H20.819	Fuchs' heterochromic cyclitis, unspecified eye	ICD-10-CM	Diagnosis
054.42	Dendritic keratitis	ICD-9-CM	Diagnosis
054.42	Herpes simplex disciform keratitis	ICD-9-CM	Diagnosis
090.3	Syphilitic interstitial keratitis	ICD-9-CM	Diagnosis
090.3	Gonococcal keratitis	ICD-9-CM	Diagnosis
370	Keratitis	ICD-9-CM	Diagnosis
370.2	Superficial keratitis without conjunctivitis	ICD-9-CM	Diagnosis
370.20	Unspecified superficial keratitis	ICD-9-CM	Diagnosis
370.20	Punctate keratitis	ICD-9-CM	=
370.21	Macular keratitis	ICD-9-CM	Diagnosis
			Diagnosis
370.23	Filamentary keratitis	ICD-9-CM	Diagnosis

cder_mpl1r_wp176 Page 95 of 116



Appendix G. List of International Classification of Diseases, Ninth Revision, Clinical Modification (ICD-9-CM), International Classification of Diseases, Tenth Revision, Clinical Modification (ICD-10-CM), and Current Procedural Terminology, Fourth Edition (CPT-4) Codes Used to Define Baseline Characteristics in this Request

Code	Description	Code Type	Code Category
370.24	Photokeratitis	ICD-9-CM	Diagnosis
370.44	Keratitis or keratoconjunctivitis in exanthema	ICD-9-CM	Diagnosis
370.5	Interstitial and deep keratitis	ICD-9-CM	Diagnosis
370.50	Unspecified interstitial keratitis	ICD-9-CM	Diagnosis
370.52	Diffuse interstitial keratitis	ICD-9-CM	Diagnosis
370.54	Sclerosing keratitis	ICD-9-CM	Diagnosis
370.59	Other interstitial and deep keratitis	ICD-9-CM	Diagnosis
370.8	Other forms of keratitis	ICD-9-CM	Diagnosis
370.9	Unspecified keratitis	ICD-9-CM	Diagnosis
A18.52	Tuberculous keratitis	ICD-10-CM	Diagnosis
A50.31	Late congenital syphilitic interstitial keratitis	ICD-10-CM	Diagnosis
A54.33	Gonococcal keratitis	ICD-10-CM	Diagnosis
B00.52	Herpesviral keratitis	ICD-10-CM	Diagnosis
B60.13	Keratoconjunctivitis due to Acanthamoeba	ICD-10-CM	Diagnosis
H16.101	Unspecified superficial keratitis, right eye	ICD-10-CM	Diagnosis
H16.102	Unspecified superficial keratitis, left eye	ICD-10-CM	Diagnosis
H16.103	Unspecified superficial keratitis, bilateral	ICD-10-CM	Diagnosis
H16.109	Unspecified superficial keratitis, unspecified eye	ICD-10-CM	Diagnosis
H16.111	Macular keratitis, right eye	ICD-10-CM	Diagnosis
H16.112	Macular keratitis, left eye	ICD-10-CM	Diagnosis
H16.113	Macular keratitis, bilateral	ICD-10-CM	Diagnosis
H16.119	Macular keratitis, unspecified eye	ICD-10-CM	Diagnosis
H16.121	Filamentary keratitis, right eye	ICD-10-CM	Diagnosis
H16.122	Filamentary keratitis, left eye	ICD-10-CM	Diagnosis
H16.123	Filamentary keratitis, bilateral	ICD-10-CM	Diagnosis
H16.129	Filamentary keratitis, unspecified eye	ICD-10-CM	Diagnosis
H16.131	Photokeratitis, right eye	ICD-10-CM	Diagnosis
H16.132	Photokeratitis, left eye	ICD-10-CM	Diagnosis
H16.133	Photokeratitis, bilateral	ICD-10-CM	Diagnosis
H16.139	Photokeratitis, unspecified eye	ICD-10-CM	Diagnosis
H16.141	Punctate keratitis, right eye	ICD-10-CM	Diagnosis
H16.142	Punctate keratitis, left eye	ICD-10-CM	Diagnosis
H16.143	Punctate keratitis, bilateral	ICD-10-CM	Diagnosis
H16.149	Punctate keratitis, unspecified eye	ICD-10-CM	Diagnosis
H16.291	Other keratoconjunctivitis, right eye	ICD-10-CM	Diagnosis
H16.292	Other keratoconjunctivitis, left eye	ICD-10-CM	Diagnosis
H16.293	Other keratoconjunctivitis, bilateral	ICD-10-CM	Diagnosis
H16.299	Other keratoconjunctivitis, unspecified eye	ICD-10-CM	Diagnosis
H16.301	Unspecified interstitial keratitis, right eye	ICD-10-CM	Diagnosis
H16.302	Unspecified interstitial keratitis, left eye	ICD-10-CM	Diagnosis
H16.303	Unspecified interstitial keratitis, bilateral	ICD-10-CM	Diagnosis
H16.309	Unspecified interstitial keratitis, unspecified eye	ICD-10-CM	Diagnosis
H16.321	Diffuse interstitial keratitis, right eye	ICD-10-CM	Diagnosis
H16.322	Diffuse interstitial keratitis, left eye	ICD-10-CM	Diagnosis
H16.323	Diffuse interstitial keratitis, bilateral	ICD-10-CM	Diagnosis
H16.329	Diffuse interstitial keratitis, unspecified eye	ICD-10-CM	Diagnosis

cder_mpl1r_wp176 Page 96 of 116



Appendix G. List of International Classification of Diseases, Ninth Revision, Clinical Modification (ICD-9-CM), International Classification of Diseases, Tenth Revision, Clinical Modification (ICD-10-CM), and Current Procedural Terminology, Fourth Edition (CPT-4) Codes Used to Define Baseline Characteristics in this Request

Code	Description	Code Type	Code Category
H16.331	Sclerosing keratitis, right eye	ICD-10-CM	Diagnosis
H16.332	Sclerosing keratitis, left eye	ICD-10-CM	Diagnosis
H16.333	Sclerosing keratitis, bilateral	ICD-10-CM	Diagnosis
H16.339	Sclerosing keratitis, unspecified eye	ICD-10-CM	Diagnosis
H16.391	Other interstitial and deep keratitis, right eye	ICD-10-CM	Diagnosis
H16.392	Other interstitial and deep keratitis, left eye	ICD-10-CM	Diagnosis
H16.393	Other interstitial and deep keratitis, bilateral	ICD-10-CM	Diagnosis
H16.399	Other interstitial and deep keratitis, unspecified eye	ICD-10-CM	Diagnosis
H16.8	Other keratitis	ICD-10-CM	Diagnosis
H16.9	Unspecified keratitis	ICD-10-CM	Diagnosis
	Macular Degeneration		- U
362.50	Macular degeneration (senile) of retina, unspecified	ICD-9-CM	Diagnosis
362.51	Nonexudative senile macular degeneration of retina	ICD-9-CM	Diagnosis
362.52	Exudative senile macular degeneration of retina	ICD-9-CM	Diagnosis
362.53	Cystoid macular degeneration of retina	ICD-9-CM	Diagnosis
H35.30	Unspecified macular degeneration	ICD-10-CM	Diagnosis
H35.3110	Nonexudative age-related macular degeneration, right eye, stage unspecified	ICD-10-CM	Diagnosis
H35.3111	Nonexudative age-related macular degeneration, right eye, early dry stage	ICD-10-CM	Diagnosis
H35.3112	Nonexudative age-related macular degeneration, right eye, intermediate dry	ICD-10-CM	Diagnosis
	stage		
H35.3113	Nonexudative age-related macular degeneration, right eye, advanced atrophic	ICD-10-CM	Diagnosis
	without subfoveal involvement		.0
H35.3114	Nonexudative age-related macular degeneration, right eye, advanced atrophic	ICD-10-CM	Diagnosis
	with subfoveal involvement		
H35.3120	Nonexudative age-related macular degeneration, left eye, stage unspecified	ICD-10-CM	Diagnosis
H35.3121	Nonexudative age-related macular degeneration, left eye, early dry stage	ICD-10-CM	Diagnosis
H35.3122	Nonexudative age-related macular degeneration, left eye, intermediate dry	ICD-10-CM	Diagnosis
1133.3122	stage	ICD TO CIVI	Diagnosis
H35.3123	Nonexudative age-related macular degeneration, left eye, advanced atrophic	ICD-10-CM	Diagnosis
1133.3123	without subfoveal involvement	ICD-10-CIVI	Diagnosis
H35.3124		ICD 10 CM	Diagnosis
П33.3124	Nonexudative age-related macular degeneration, left eye, advanced atrophic with subfoveal involvement	ICD-10-CM	Diagnosis
1125 2120	Nonexudative age-related macular degeneration, bilateral, stage unspecified	ICD 10 CM	Diagnosis
H35.3130		ICD-10-CM	Diagnosis
H35.3131	Nonexudative age-related macular degeneration, bilateral, early dry stage	ICD-10-CM	Diagnosis
H35.3132	Nonexudative age-related macular degeneration, bilateral, intermediate dry	ICD-10-CM	Diagnosis
1125 2422	stage	ICD 40 CM	Diamonto
H35.3133	Nonexudative age-related macular degeneration, bilateral, advanced atrophic	ICD-10-CM	Diagnosis
	without subfoveal involvement	100 10 011	
H35.3134	Nonexudative age-related macular degeneration, bilateral, advanced atrophic	ICD-10-CM	Diagnosis
	with subfoveal involvement		
H35.3190	Nonexudative age-related macular degeneration, unspecified eye, stage	ICD-10-CM	Diagnosis
	unspecified		
H35.3191	Nonexudative age-related macular degeneration, unspecified eye, early dry	ICD-10-CM	Diagnosis
	stage		
H35.3192	Nonexudative age-related macular degeneration, unspecified eye,	ICD-10-CM	Diagnosis
	intermediate dry stage		

cder_mpl1r_wp176 Page 97 of 116



Appendix G. List of International Classification of Diseases, Ninth Revision, Clinical Modification (ICD-9-CM), International Classification of Diseases, Tenth Revision, Clinical Modification (ICD-10-CM), and Current Procedural Terminology, Fourth Edition (CPT-4) Codes Used to Define Baseline Characteristics in this Request

Code	Description	Code Type	Code Category
H35.3193	Nonexudative age-related macular degeneration, unspecified eye, advanced	ICD-10-CM	Diagnosis
	atrophic without subfoveal involvement		
H35.3194	Nonexudative age-related macular degeneration, unspecified eye, advanced	ICD-10-CM	Diagnosis
	atrophic with subfoveal involvement		
H35.3210	Exudative age-related macular degeneration, right eye, stage unspecified	ICD-10-CM	Diagnosis
H35.3211	Exudative age-related macular degeneration, right eye, with active choroidal neovascularization	ICD-10-CM	Diagnosis
H35.3212	Exudative age-related macular degeneration, right eye, with inactive choroidal neovascularization	ICD-10-CM	Diagnosis
H35.3213	Exudative age-related macular degeneration, right eye, with inactive scar	ICD-10-CM	Diagnosis
H35.3220	Exudative age-related macular degeneration, left eye, stage unspecified	ICD-10-CM	Diagnosis
H35.3221	Exudative age-related macular degeneration, left eye, with active choroidal neovascularization	ICD-10-CM	Diagnosis
H35.3222	Exudative age-related macular degeneration, left eye, with inactive choroidal neovascularization	ICD-10-CM	Diagnosis
H35.3223	Exudative age-related macular degeneration, left eye, with inactive scar	ICD-10-CM	Diagnosis
H35.3230	Exudative age-related macular degeneration, bilateral, stage unspecified	ICD-10-CM	Diagnosis
H35.3231	Exudative age-related macular degeneration, bilateral, with active choroidal	ICD-10-CM	Diagnosis
	neovascularization		
H35.3232	Exudative age-related macular degeneration, bilateral, with inactive choroidal neovascularization	ICD-10-CM	Diagnosis
H35.3233	Exudative age-related macular degeneration, bilateral, with inactive scar	ICD-10-CM	Diagnosis
H35.3290	Exudative age-related macular degeneration, unspecified eye, stage	ICD-10-CM	Diagnosis
	unspecified		J
H35.3291	Exudative age-related macular degeneration, unspecified eye, with active	ICD-10-CM	Diagnosis
	choroidal neovascularization		_
H35.3292	Exudative age-related macular degeneration, unspecified eye, with inactive	ICD-10-CM	Diagnosis
	choroidal neovascularization		
H35.3293	Exudative age-related macular degeneration, unspecified eye, with inactive	ICD-10-CM	Diagnosis
	scar		
H35.351	Cystoid macular degeneration, right eye	ICD-10-CM	Diagnosis
H35.352	Cystoid macular degeneration, left eye	ICD-10-CM	Diagnosis
H35.353	Cystoid macular degeneration, bilateral	ICD-10-CM	Diagnosis
H35.359	Cystoid macular degeneration, unspecified eye	ICD-10-CM	Diagnosis
	Retinitis Pigmentosa		
362.74	Pigmentary retinal dystrophy	ICD-9-CM	Diagnosis
H35.52	Pigmentary retinal dystrophy	ICD-10-CM	Diagnosis
	Subconjunctival Hemorrhage		
372.72	Conjunctival hemorrhage	ICD-9-CM	Diagnosis
H11.33	Conjunctival hemorrhage, bilateral	ICD-10-CM	Diagnosis
H11.30	Conjunctival hemorrhage, unspecified eye	ICD-10-CM	Diagnosis
H11.31	Conjunctival hemorrhage, right eye	ICD-10-CM	Diagnosis
H11.32	Conjunctival hemorrhage, left eye	ICD-10-CM	Diagnosis
	Uremia		
585.9	Chronic kidney disease, unspecified	ICD-9-CM	Diagnosis
586	Unspecified renal failure	ICD-9-CM	Diagnosis

cder_mpl1r_wp176 Page 98 of 116



Appendix G. List of International Classification of Diseases, Ninth Revision, Clinical Modification (ICD-9-CM), International Classification of Diseases, Tenth Revision, Clinical Modification (ICD-10-CM), and Current Procedural Terminology, Fourth Edition (CPT-4) Codes Used to Define Baseline Characteristics in this Request

Code	Description	Code Type	Code Category
N18.9	Chronic kidney disease, unspecified	ICD-10-CM	Diagnosis
N19	Unspecified kidney failure	ICD-10-CM	Diagnosis
	Uveitis/Iritis		
091.5	Early syphilis, uveitis due to secondary syphilis	ICD-9-CM	Diagnosis
091.50	Early syphilis, syphilitic uveitis, unspecified	ICD-9-CM	Diagnosis
360.11	Sympathetic uveitis	ICD-9-CM	Diagnosis
360.12	Panuveitis	ICD-9-CM	Diagnosis
053.22	Herpes zoster iridocyclitis	ICD-9-CM	Diagnosis
054.44	Herpes simplex iridocyclitis	ICD-9-CM	Diagnosis
091.52	Early syphilis, syphilitic iridocyclitis (secondary)	ICD-9-CM	Diagnosis
098.41	Gonococcal iridocyclitis	ICD-9-CM	Diagnosis
364.0	Acute and subacute iridocyclitis	ICD-9-CM	Diagnosis
364.00	Unspecified acute and subacute iridocyclitis	ICD-9-CM	Diagnosis
364.01	Primary iridocyclitis	ICD-9-CM	Diagnosis
364.02	Recurrent iridocyclitis	ICD-9-CM	Diagnosis
364.03	Secondary iridocyclitis, infectious	ICD-9-CM	Diagnosis
364.04	Secondary iridocyclitis, noninfectious	ICD-9-CM	Diagnosis
364.1	Chronic iridocyclitis	ICD-9-CM	Diagnosis
364.10	Unspecified chronic iridocyclitis	ICD-9-CM	Diagnosis
364.11	Chronic iridocyclitis in diseases classified elsewhere	ICD-9-CM	Diagnosis
364.2	Certain types of iridocyclitis	ICD-9-CM	Diagnosis
364.23	Lens-induced iridocyclitis	ICD-9-CM	Diagnosis
364.3	Unspecified iridocyclitis	ICD-9-CM	Diagnosis
A18.54	Tuberculous iridocyclitis	ICD-10-CM	Diagnosis
A51.43	Secondary syphilitic oculopathy	ICD-10-CM	Diagnosis
A54.32	Gonococcal iridocyclitis	ICD-10-CM	Diagnosis
B00.51	Herpesviral iridocyclitis	ICD-10-CM	Diagnosis
B02.32	Zoster iridocyclitis	ICD-10-CM	Diagnosis
H20.00	Unspecified acute and subacute iridocyclitis	ICD-10-CM	Diagnosis
H20.011	Primary iridocyclitis, right eye	ICD-10-CM	Diagnosis
H20.012	Primary iridocyclitis, left eye	ICD-10-CM	Diagnosis
H20.013	Primary iridocyclitis, bilateral	ICD-10-CM	Diagnosis
H20.019	Primary iridocyclitis, unspecified eye	ICD-10-CM	Diagnosis
H20.021	Recurrent acute iridocyclitis, right eye	ICD-10-CM	Diagnosis
H20.022	Recurrent acute iridocyclitis, left eye	ICD-10-CM	Diagnosis
H20.023	Recurrent acute iridocyclitis, bilateral	ICD-10-CM	Diagnosis
H20.029	Recurrent acute iridocyclitis, unspecified eye	ICD-10-CM	Diagnosis
H20.031	Secondary infectious iridocyclitis, right eye	ICD-10-CM	Diagnosis
H20.032	Secondary infectious iridocyclitis, left eye	ICD-10-CM	Diagnosis
H20.033	Secondary infectious iridocyclitis, bilateral	ICD-10-CM	Diagnosis
H20.039	Secondary infectious iridocyclitis, unspecified eye	ICD-10-CM	Diagnosis
H20.041	Secondary noninfectious iridocyclitis, right eye	ICD-10-CM	Diagnosis
H20.042	Secondary noninfectious iridocyclitis, left eye	ICD-10-CM	Diagnosis
H20.043	Secondary noninfectious iridocyclitis, bilateral	ICD-10-CM	Diagnosis
H20.049	Secondary noninfectious iridocyclitis, unspecified eye	ICD-10-CM	Diagnosis
H20.10	Chronic iridocyclitis, unspecified eye	ICD-10-CM	Diagnosis
	, ,		5

cder_mpl1r_wp176 Page 99 of 116



Appendix G. List of International Classification of Diseases, Ninth Revision, Clinical Modification (ICD-9-CM), International Classification of Diseases, Tenth Revision, Clinical Modification (ICD-10-CM), and Current Procedural Terminology, Fourth Edition (CPT-4) Codes Used to Define Baseline Characteristics in this Request

Code	Description	Code Type	Code Category
H20.11	Chronic iridocyclitis, right eye	ICD-10-CM	Diagnosis
H20.12	Chronic iridocyclitis, left eye	ICD-10-CM	Diagnosis
H20.13	Chronic iridocyclitis, bilateral	ICD-10-CM	Diagnosis
H20.20	Lens-induced iridocyclitis, unspecified eye	ICD-10-CM	Diagnosis
H20.21	Lens-induced iridocyclitis, right eye	ICD-10-CM	Diagnosis
H20.22	Lens-induced iridocyclitis, left eye	ICD-10-CM	Diagnosis
H20.23	Lens-induced iridocyclitis, bilateral	ICD-10-CM	Diagnosis
H20.9	Unspecified iridocyclitis	ICD-10-CM	Diagnosis
H44.111	Panuveitis, right eye	ICD-10-CM	Diagnosis
H44.112	Panuveitis, left eye	ICD-10-CM	Diagnosis
H44.113	Panuveitis, bilateral	ICD-10-CM	Diagnosis
H44.119	Panuveitis, unspecified eye	ICD-10-CM	Diagnosis
H44.131	Sympathetic uveitis, right eye	ICD-10-CM	Diagnosis
H44.132	Sympathetic uveitis, left eye	ICD-10-CM	Diagnosis
H44.133	Sympathetic uveitis, bilateral	ICD-10-CM	Diagnosis
H44.139	Sympathetic uveitis, unspecified eye	ICD-10-CM	Diagnosis
	Vasculitis		
362.18	Retinal vasculitis	ICD-9-CM	Diagnosis
H35.061	Retinal vasculitis, right eye	ICD-10-CM	Diagnosis
H35.062	Retinal vasculitis, left eye	ICD-10-CM	Diagnosis
H35.063	Retinal vasculitis, bilateral	ICD-10-CM	Diagnosis
H35.069	Retinal vasculitis, unspecified eye	ICD-10-CM	Diagnosis
	Sinus Surgery		
31260	MAX. SINUS ENDOSCOPY, DIAG. W/WO BIOPSY	CPT-4	Procedure
31263	MAXILLARY SINUS ENDOSCOPY,SURG;REMOV.FOR'N BODYS	CPT-4	Procedure
31265	MAXILLARY SINUS ENDOSCOPY,SURG;W/REMOVAL OF CYST	CPT-4	Procedure
31267	Nasal/sinus endoscopy, surgical, with maxillary antrostomy; with removal of	CPT-4	Procedure
	tissue from maxillary sinus		
31268	MAXILLARY SINUS ENDOSCOPY;SURG;REMOV.FUNGUS BALL	CPT-4	Procedure
31276	Nasal/sinus endoscopy, surgical, with frontal sinus exploration, including	CPT-4	Procedure
	removal of tissue from frontal sinus, when performed		
31285	SINUS ENDOSCOPY TWO OR MORE SINUSES UNILATERAL	CPT-4	Procedure
31287	Nasal/sinus endoscopy, surgical, with sphenoidotomy	CPT-4	Procedure
31288	Nasal/sinus endoscopy, surgical, with sphenoidotomy; with removal of tissue from the sphenoid sinus	CPT-4	Procedure
31290	Nasal/sinus endoscopy, surgical, with repair of cerebrospinal fluid leak; ethmoid region	CPT-4	Procedure
31291	Nasal/sinus endoscopy, surgical, with repair of cerebrospinal fluid leak; sphenoid region	CPT-4	Procedure
31292	Nasal/sinus endoscopy, surgical; with medial or inferior orbital wall decompression	CPT-4	Procedure
31293	Nasal/sinus endoscopy, surgical; with medial orbital wall and inferior orbital wall decompression	CPT-4	Procedure
31294	Nasal/sinus endoscopy, surgical; with optic nerve decompression	CPT-4	Procedure
31295	Nasal/sinus endoscopy, surgical; with optic herve decompression Nasal/sinus endoscopy, surgical; with dilation of maxillary sinus ostium (eg,	CPT-4	Procedure
31233	balloon dilation), transnasal or via canine fossa	3 1 1 →	Toccaure

cder_mpl1r_wp176 Page 100 of 116



Appendix G. List of International Classification of Diseases, Ninth Revision, Clinical Modification (ICD-9-CM), International Classification of Diseases, Tenth Revision, Clinical Modification (ICD-10-CM), and Current Procedural Terminology, Fourth Edition (CPT-4) Codes Used to Define Baseline Characteristics in this Request

Code	Description	Code Type	Code Category
31296	Nasal/sinus endoscopy, surgical; with dilation of frontal sinus ostium (eg, balloon dilation)	CPT-4	Procedure
31297	Nasal/sinus endoscopy, surgical; with dilation of sphenoid sinus ostium (eg, balloon dilation)	CPT-4	Procedure
31298	Nasal/sinus endoscopy, surgical; with dilation of frontal and sphenoid sinus ostia (eg, balloon dilation)	CPT-4	Procedure
31299	Unlisted procedure, accessory sinuses	CPT-4	Procedure
S2344	Nasal/sinus endoscopy, surgical; with enlargement of sinus ostium opening using inflatable device (i.e., balloon sinuplasty)	HCPCS	Procedure

cder_mpl1r_wp176 Page 101 of 116



Appendix H. List of Generic and Brand Names of Medical Products Used to Define Baseline Characteristics in this

Generic Name	Brand Name
	Oral Steroids
hydrocortisone	Cortef
methylprednisolone	Medrol
methylprednisolone	Medrol (Pak)
prednisone	Prednisone
dexamethasone	Dexamethasone Intensol
dexamethasone	Dexamethasone
prednisone	Prednisone Intensol
prednisolone	Prednisolone
dexamethasone	DexPak 10 day
dexamethasone	DexPak 13 Day
dexamethasone	DexPak 6 Day
hydrocortisone	Hydrocortisone
prednisolone sodium phosphate	Prednisolone Sodium Phosphate
cortisone acetate	Cortisone
methylprednisolone	Methylprednisolone
dexamethasone	HiDex
prednisolone	Millipred
prednisolone	Millipred DP
prednisolone sodium phosphate	Millipred
prednisolone sodium phosphate	Veripred 20
prednisolone	Prelone
dexamethasone	TaperDex
dexamethasone	ZoDex
deflazacort	Emflaza
prednisolone acetate	Flo-Pred
dexamethasone	Decadron
prednisolone sodium phosphate	Orapred ODT
prednisolone sodium phosphate	Pediapred
prednisone	Deltasone
dexamethasone	Dxevo
dexamethasone	ZonaCort
dexamethasone	LoCort
methylprednisolone	Methylpred DP
prednisone	Rayos
	Intranasal Steroids

intr	ana	asai	Ste	roi	as

azelastine HCI/fluticasone propionate Dymista

fluticasone propionate Fluticasone Propionate

mometasone furoate Nasonex

triamcinolone acetonide Triamcinolone Acetonide

triamcinolone acetonide Nasal Allergy

fluticasone propionate Flonase Allergy Relief

fluticasone propionate Children's Flonase Allergy RIf

fluticasone furoate Flonase Sensimist

fluticasone furoate Children's Flonase Sensimist

beclomethasone dipropionate Beconase AQ fluticasone propionate Flonase fluticasone furoate Veramyst

cder_mpl1r_wp176 Page 102 of 116



Appendix H. List of Generic and Brand Names of Medical Products Used to Define Baseline Characteristics in this

Generic Name	Brand Name
budesonide	Rhinocort Aqua
fluticasone propionate	ClariSpray
fluticasone propionate	24 Hour Allergy Relief
triamcinolone acetonide	24 Hour Nasal Allergy
budesonide	Rhinocort Allergy
budesonide	Budesonide
mometasone furoate	Mometasone
fluticasone propionate	Allergy Relief (fluticasone)
flunisolide	Flunisolide
fluticasone propionate	Childrens 24 Hr Allergy Relief
triamcinolone acetonide	Nasacort
triamcinolone acetonide	Children's Nasacort
ciclesonide	Omnaris
fluticasone propionate/sodium chloride/sodium bicarbonate	Ticanase
beclomethasone dipropionate	QNASL
ciclesonide	Zetonna
fluticasone propionate	Aller-Flo
fluticasone propionate/sodium chloride/sodium bicarbonate	Ticaspray
azelastine/fluticasone/sodium chloride/sodium bicarbonate	Ticalast
fluticasone propionate	Xhance

cder_mpl1r_wp176 Page 103 of 116



Appendix I. Specifications Defining Parameters for this Request

This post-hoc request executed the Cohort Identification and Descriptive Analysis (CIDA) module, version 8.0.3, to examine diminished visual acuity and nasal septal perforation in single and repeat mometasone sinus implant users with nasal polyposis in the Sentinel Distributed Database (SDD). This update to a previous request (cder mpl1r wp157) includes an updated mometasone sinus implant definition and additional sensitivity analyses of the incidence criteria.

Query Period: January 1, 2016 - September 30, 2019

Enrollment Requirement: 183 days **Enrollment Gap:** 45 days

Coverage Requirement: Medical and Drug Coverage

Age Groups: 18-24, 25-40, 41-64 and 65+ years

Results Stratified by: Age, Sex, Year

Exposure

				•		
Scenario	Index Exposure	Incidence With Respect to:	Washout Period	Intent to Treat	Cohort Definition	Censor Enrollment at Evidence of:
1	Propel: Single Implant (Combo: National Drug Code (NDC) + Procedure on Same Day)	Stent Procedures: Propel and Sinuva	183 days	365	All valid episodes; Only the first valid episode's incidence is assessed using washout criteria	Death, disenrollment, Data Partner (DP) end date, Sinuva stent, outcome
2	Sinuva: Single Implant	Stent Procedures: Propel and Sinuva	183 days	365	All valid episodes; Only the first valid episode's incidence is assessed using washout criteria	Death, disenrollment, DP end date, Propel Stent, outcome
3	Sinuva: Single Implant	Sinuva	183 days	365	All valid episodes; Only the first valid episode's incidence is assessed using washout criteria	Death, disenrollment, DP end date, Propel Stent, outcome
4	Propel: Repeat Implant (Nested Combo: Two Propel Combos within 183 Days)			365	All valid episodes; Only the first valid episode's incidence is assessed using washout criteria	Death, disenrollment, DP end date, Sinuva Stent, outcome
5	Sinuva: Repeat Implant (Combo: Prior Propel/Sinuva within 183 Days to Second Sinuva)			365	All valid episodes; Only the first valid episode's incidence is assessed using washout criteria	Death, disenrollment, DP end date, Propel Stent, outcome

cder_mpl1r_wp176 Page 104 of 116



Appendix I. Specifications Defining Parameters for this Request

	Exposure					
Scenario	Index Exposure	Incidence With Respect to:	Washout Period	Intent to Treat	Cohort Definition	Censor Enrollment at Evidence of:
6	Propel: Single Implant (Combo: NDC + Procedure on Same Day)	Stent Procedures: Propel and Sinuva	183 days	365	All valid episodes; Only the first valid episode's incidence is assessed using washout criteria	Death, disenrollment, DP end date, Sinuva Stent, outcome
7	Sinuva: Single Implant	Stent Procedures: Propel and Sinuva	183 days	365	All valid episodes; Only the first valid episode's incidence is assessed using washout criteria	Death, disenrollment, DP end date, Propel Stent, outcome
8	Sinuva: Single Implant	Sinuva	183 days	365	All valid episodes; Only the first valid episode's incidence is assessed using washout criteria	Death, disenrollment, DP end date, Propel Stent, outcome
9	Propel: Repeat Implant (Nested Combo: Two Propel Combos within 183 Days)			365	All valid episodes; Only the first valid episode's incidence is assessed using washout criteria	Death, disenrollment, DP end date, Sinuva Stent, outcome
10	Sinuva: Repeat Implant (Combo: Prior Propel/Sinuva within 183 Days to Second Sinuva)			365	All valid episodes; Only the first valid episode's incidence is assessed using washout criteria	Death, disenrollment, DP end date, Propel Stent, outcome
11	Propel: Single Implant (Combo: NDC + Procedure on Same Day)	Stent Procedures: Propel and Sinuva	183 days	365	All valid episodes; Only the first valid episode's incidence is assessed using washout criteria	Death, disenrollment, DP end date, Sinuva Stent outcome
12	Sinuva: Single Implant	Stent Procedures: Propel and Sinuva	183 days	365	All valid episodes; Only the first valid episode's incidence is assessed using washout criteria	Death, disenrollment, DP end date, Propel Stent, outcome
13	Sinuva: Single Implant	Sinuva	183 days	365	All valid episodes; Only the first valid episode's incidence is assessed using washout criteria	Death, disenrollment, DP end date, Propel Stent, outcome

cder_mpl1r_wp176 Page 105 of 116



Appendix I. Specifications Defining Parameters for this Request

	Exposure					
Scenario	Index Exposure	Incidence With Respect to:	Washout Period	Intent to Treat	Cohort Definition	Censor Enrollment at Evidence of:
14	Propel: Repeat Implant (Nested Combo: Two Propel Combos within 183 Days)			365	All valid episodes; Only the first valid episode's incidence is assessed using washout criteria	Death, disenrollment, DP end date, Sinuva Stent, outcome
15	Sinuva: Repeat Implant (Combo: Prior Propel/Sinuva within 183 Days to Second Sinuva)			365	All valid episodes; Only the first valid episode's incidence is assessed using washout criteria	Death, disenrollment, DP end date, Propel Stent, outcome

cder_mpl1r_wp176 Page 106 of 116



Appendix I. Specifications Defining Parameters for this Request

	Inclusion/Exclusion Criteria								
Scenario	Inclusion/Exclusion	Inclusion/Exclusion	Criteria	Evaluation Period Start (Days)	Evaluation Period End (Days)	Inclusion/Exclusion	Criteria	Evaluation Period Start (Days)	Evaluation Period End (Days)
1		Nasal polyp diagnosis	Inclusion	-183	-1	See Appendices E and F	Exclusion	-183	-1
2		Nasal polyp diagnosis	Inclusion	-183	-1	See Appendices E and F	Exclusion	-183	-1
3		Nasal polyp diagnosis	Inclusion	-183	-1	See Appendices E and F	Exclusion	-183	-1
4	Propel implant (See Appendix K)	Nasal polyp diagnosis	Inclusion	-183	-1	See Appendices E and F	Exclusion	-183	-1
5	Propel OR Sinuva implant (See Appendix K)	Nasal polyp diagnosis	Inclusion	-183	-1	See Appendices E and F	Exclusion	-183	-1
6		Nasal polyp diagnosis	Inclusion	-183	-1	See Appendices E and F	Exclusion	-183	-1
7		Nasal polyp diagnosis	Inclusion	-183	-1	See Appendices E and F	Exclusion	-183	-1
8		Nasal polyp diagnosis	Inclusion	-183	-1	See Appendices E and F	Exclusion	-183	-1
9	Propel implant (See Appendix K)	Nasal polyp diagnosis	Inclusion	-183	-1	See Appendices E and F	Exclusion	-183	-1
10	Propel OR Sinuva implant (See Appendix K)	Nasal polyp diagnosis	Inclusion	-183	-1	See Appendices E and F	Exclusion	-183	-1
11		Nasal polyp diagnosis	Inclusion	-183	-1	See Appendices E and F	Exclusion	-183	-1
12		Nasal polyp diagnosis	Inclusion	-183	-1	See Appendices E and F	Exclusion	-183	-1
13		Nasal polyp diagnosis	Inclusion	-183	-1	See Appendices E and F	Exclusion	-183	-1

cder_mpl1r_wp176 Page 107 of 116



Appendix I. Specifications Defining Parameters for this Request

	Inclusion/Exclusion Criteria								
Scenario	Inclusion/Exclusion	Inclusion/Exclusion	Criteria	Evaluation Period Start (Days)	Evaluation Period End (Days)	Inclusion/Exclusion	Criteria	Evaluation Period Start (Days)	Evaluation Period End (Days)
14	Propel implant (See Appendix K)	Nasal polyp diagnosis	Inclusion	-183	-1	See Appendices E and F	Exclusion	-183	-1
15	Propel OR Sinuva implant (See Appendix K)	Nasal polyp diagnosis	Inclusion	-183	-1	See Appendices E and F	Exclusion	-183	-1

cder_mpl1r_wp176 Page 108 of 116



Appendix I. Specifications Defining Parameters for this Request

			Baseline Characteristics					
Scenario	Outcome	Care Setting	Washout Period	Blackout Period	Baseline Characteristics	Care Setting		Evaluation Period End (Days)
1	Diminished Visual Acuity	Any	183 days	0	See Appendices G and H	Any	-183	-1
2	Diminished Visual Acuity	Any	183 days	0	See Appendices G and H	Any	-183	-1
3	Diminished Visual Acuity	Any	183 days	0	See Appendices G and H	Any	-183	-1
4	Diminished Visual Acuity	Any	183 days	0	See Appendices G and H	Any	-183	-1
5	Diminished Visual Acuity	Any	183 days	0	See Appendices G and H	Any	-183	-1
6	Nasal Septal Perforation (90 days between Diagnosis and Procedure)	Any	183 days	0	See Appendices G and H	Any	-183	-1
7	Nasal Septal Perforation (90 days between Diagnosis and Procedure)	Any	183 days	0	See Appendices G and H	Any	-183	-1
8	Nasal Septal Perforation (90 days between Diagnosis and Procedure)	Any	183 days	0	See Appendices G and H	Any	-183	-1
9	Nasal Septal Perforation (90 days between Diagnosis and Procedure)	Any	183 days	0	See Appendices G and H	Any	-183	-1
10	Nasal Septal Perforation (90 days between Diagnosis and Procedure)	Any	183 days	0	See Appendices G and H	Any	-183	-1

cder_mpl1r_wp176 Page 109 of 116



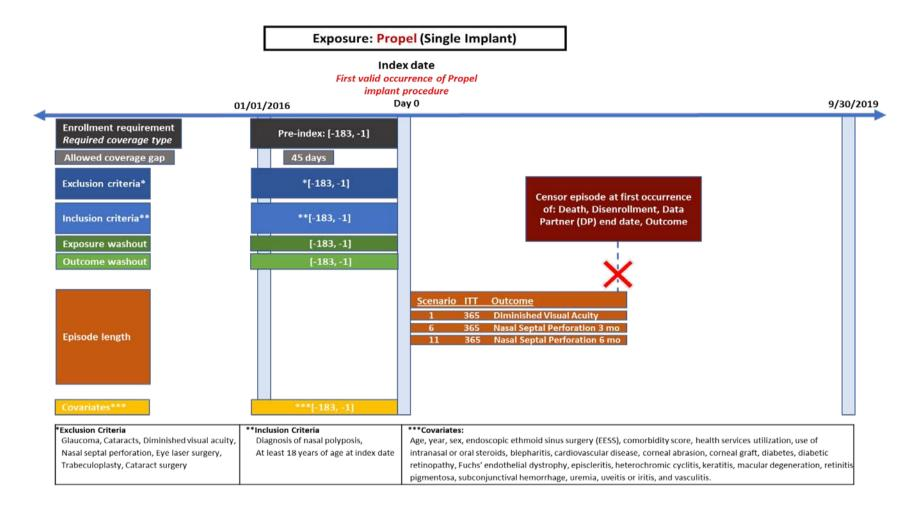
Appendix I. Specifications Defining Parameters for this Request

			Baseline Characteristics					
Scenario	Outcome	Care Setting	Washout Period	Blackout Period	Baseline Characteristics	Care Setting		Evaluation Period End (Days)
11	Nasal Septal Perforation (183 days between Diagnosis and Procedure)	Any	183 days	0	See Appendices G and H	Any	-183	-1
12	Nasal Septal Perforation (183 days between Diagnosis and Procedure)	Any	183 days	0	See Appendices G and H	Any	-183	-1
13	Nasal Septal Perforation (183 days between Diagnosis and Procedure)	Any	183 days	0	See Appendices G and H	Any	-183	-1
14	Nasal Septal Perforation (183 days between Diagnosis and Procedure)	Any	183 days	0	See Appendices G and H	Any	-183	-1
15	Nasal Septal Perforation (183 days between Diagnosis and Procedure)	Any	183 days	0	See Appendices G and H	Any	-183	-1

International Classification of Disease, Ninth Edition, Clinical Modiciation (ICD-9-CM), International Classification of Disease, Tenth Edition, Clinical Modification (ICD-10-CM), Healthcare Common Procedure Coding System (HCPCS), Current Procedural Terminology, Third Edition (CPT-3), and Current Procedural Terminology, Fourth Edition (CPT-4) codes are provided by Optum360. National Drug Codes (NDC) are checked against First Data Bank's "National Drug Data File (NDDF®) Plus."

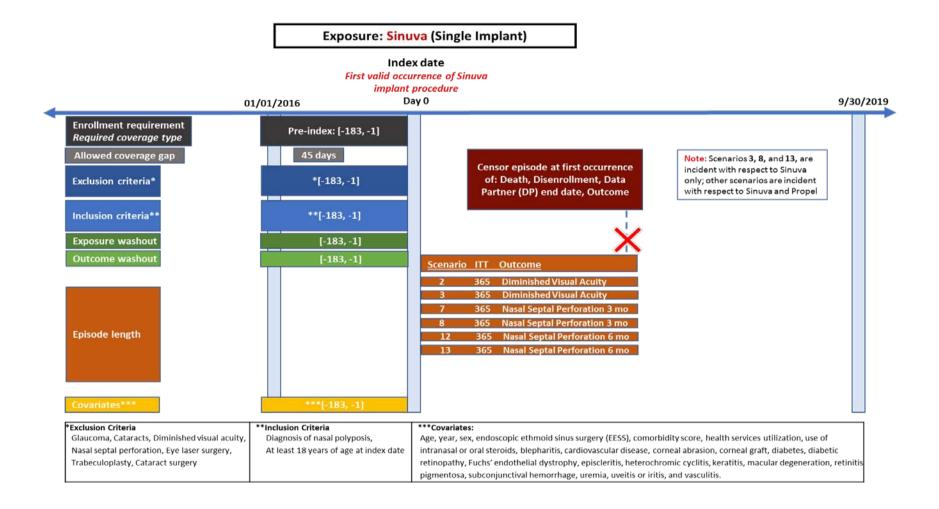
cder_mpl1r_wp176 Page 110 of 116





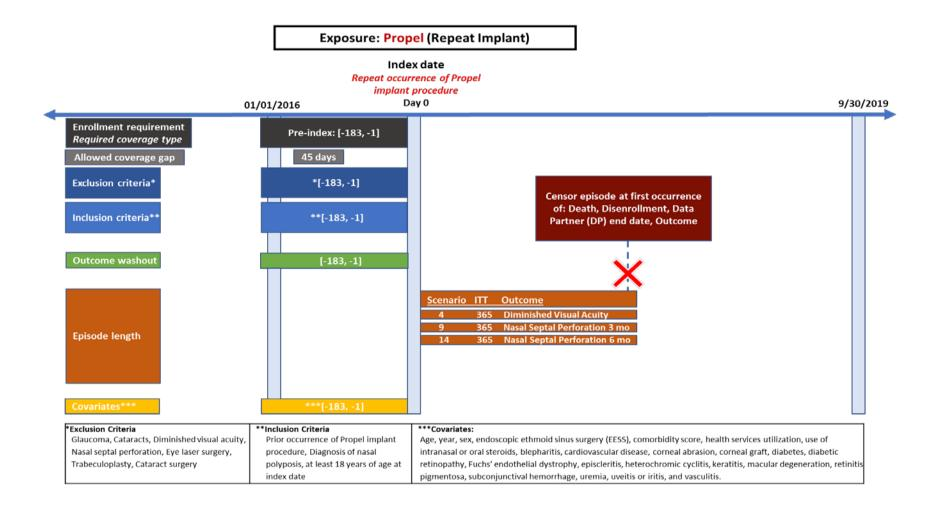
cder_mpl1r_wp176 Page 111 of 116





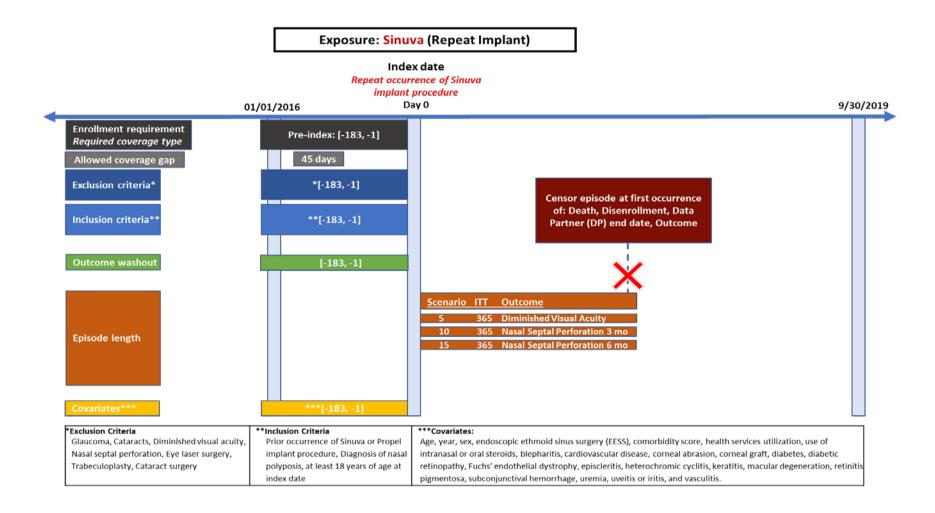
cder_mpl1r_wp176 Page 112 of 116





cder_mpl1r_wp176 Page 113 of 116

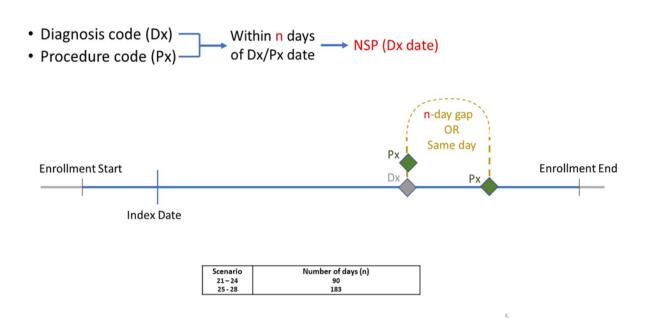




cder_mpl1r_wp176 Page 114 of 116

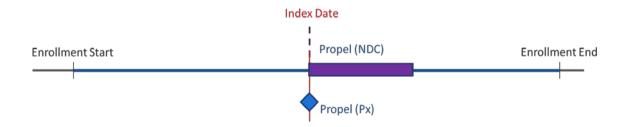


Nasal Septal Perforation (NSP): Dx and Px code combination



Combo: Single Propel

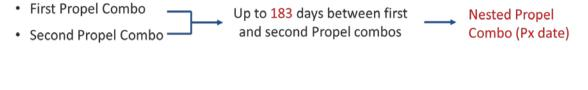


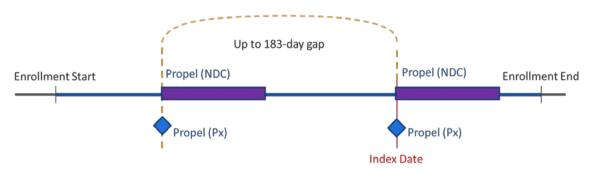


cder_mpl1r_wp176 Page 115 of 116

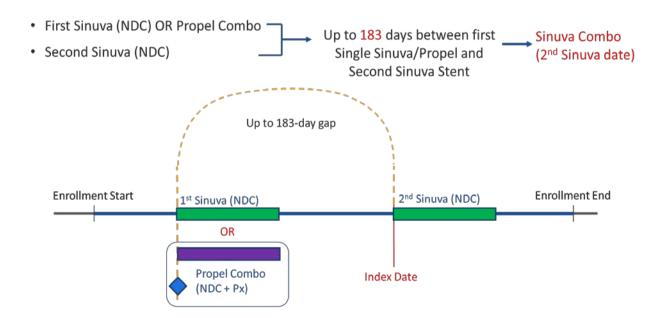


Nested Combo: Repeat Propel





Combo: Repeat Sinuva



cder_mpl1r_wp176 Page 116 of 116