

Utilization of Spironolactone in Patients with Reduced or Preserved Ejection Fraction Heart Failure

Sruthi Adimadhyam¹, Austin Cosgrove¹, Qoua Her¹, Jennifer G. Lyons¹, Dave Martin², Efe Eworuke³

¹Department of Population Medicine, Harvard Medical School and Harvard Pilgrim Health Care Institute, Boston MA; ²Statlog Econometrics, Quebec; ³U.S. Food and Drug Administration Center for Drug Evaluation and Research, Division of Epidemiology, Silver Spring MD.

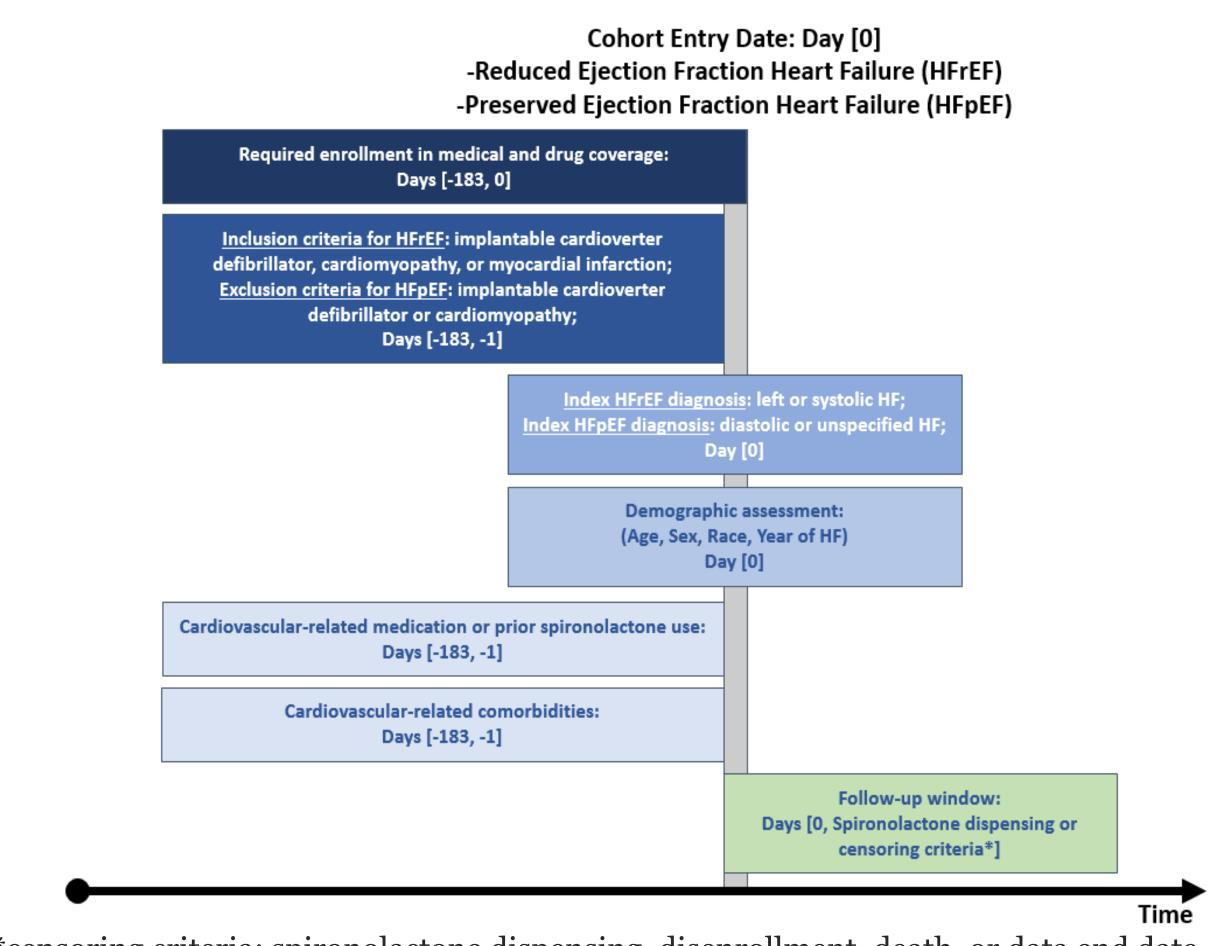
BACKGROUND

- Spironolactone is an aldosterone antagonist indicated for the management of heart failure with reduced ejection fraction (HFrEF).
- Consensus-based guidelines recommend the use of spironolactone in the management of heart failure with preserved ejection fraction (HFpEF) based on evidence from the Treatment of Preserved Cardiac Function Heart Failure with an Aldosterone Antagonist (TOPCAT) trial.
- Patients randomized to spironolactone in the TOPCAT trial had a lower incidence of heart failure related hospitalizations when compared to placebo (hazard ratio, 0.83; 95% CI, 0.69 to 0.99, P=0.04).
- Our objective was to characterize the real-world utilization of spironolactone in patients with HFrEF and HFpEF separately in the U.S. FDA Sentinel System.

METHODS

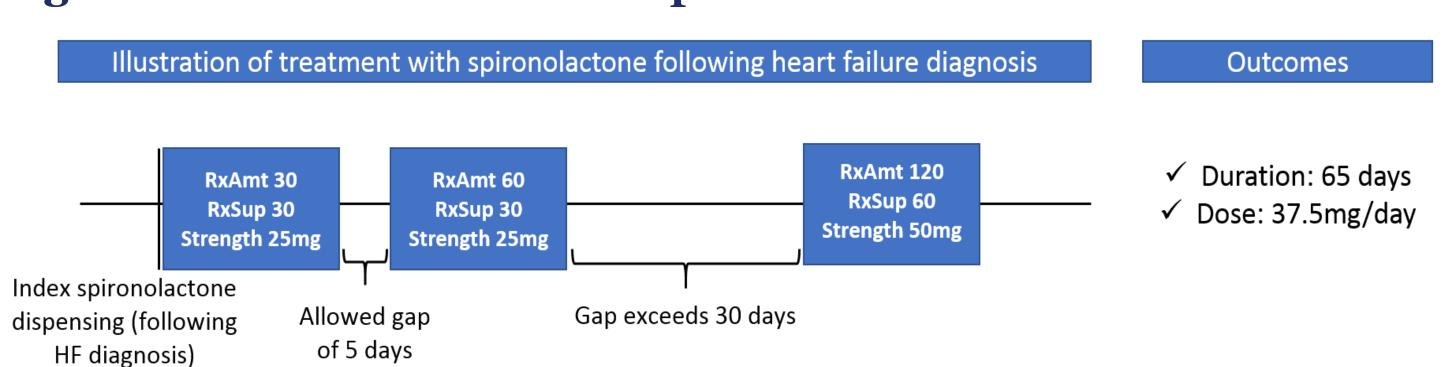
- Descriptive cohort study conducted using data from the FDA's Sentinel System.
 - Distributed network of 16 data partners in the U.S.: large national insurers, integrated delivery networks, a state Medicaid, 100% Medicare fee for service
- Cohort selection period: July 1, 2010 September 30, 2018
- Patients entered the cohort on a diagnosis of HFrEF or HFpEF and were followed until the earliest occurrence of a dispensing of spironolactone, disenrollment, death, or data end date.
- Definition of HFrEF:
 - Left or systolic heart failure on the index date with no evidence of diastolic or combined heart failure on the same date
 - Baseline history of cardiomyopathy or myocardial infarction or an implantable cardioverter defibrillator
- Definition of HFpEF:
 - Diastolic or unspecified (rheumatic or hypertensive) heart failure on the index date with no evidence of left, systolic, or combined heart failure on the same date
 - No baseline history of cardiomyopathy or an implantable cardioverter defibrillator
- Utilization of spironolactone (dose and duration) was characterized among those treated with spironolactone following their heart failure diagnosis.
- All analyses were conducted using the Sentinel Query Request Package, version 9.0.1.

Figure 1. Study Design Schematic



*censoring criteria: spironolactone dispensing, disenrollment, death, or data end date

Figure 2. Characterization of Spironolactone Use



DISCUSSION

- Lower initiation of spironolactone following HFpEF compared to HFrEF; but similar dosing and duration of the first continuous spironolactone episode.
- Plausible reasons for low use include limited evidence supporting effectiveness of spironolactone in HFpEF and the need for careful monitoring of potassium and renal function.
- This is the first study to characterize the use of spironolactone in a large, demographically and geographically diverse database in the U.S.
- Our findings must be interpreted with caution owing to the nature of administrative health claims and pharmacy dispensing data.

RESULTS

Table 1. Select Demographic and Clinical Characteristics of HFrEF and HFpEF Patients in the Sentinel System between July 2010 and September 2018

	HFrEF	HFpEF
Characteristic ¹	%/Std Dev	%/Std Dev
Number of unique patients	2,009,529	9,257,514
Demographics		
Mean Age	73.8±12.1	73.0±12.1
Age: 0-17	<0.1%	<0.1%
Age: 18-44	2.4%	3.0%
Age: 45-64	17.7%	18.2%
Age: 65+	79.9%	78.8%
Gender (Female)	42.2%	57.3%
Gender (Male)	57.8%	42.7%
Spironolactone use in the prior 183 days	5.7%	1.4%
History of cardiovascular-related medica		
Angiotensin-converting enzyme inhibitors	43.0%	33.7%
Beta blockers	71.3%	48.8%
Digoxin	12.0%	4.0%
Hydralazine	7.5%	4.2%
Loop diuretics	53.9%	27.9%
Mineralocorticoid receptor antagonists	0.8%	· ·
(eplerenone)		0.1%
Nitrates	20.9%	10.0%
Potassium-sparing diuretics	9.7%	4.8%
Thiazide diuretics	16.4%	25.6%
History of heart failure related comorbio	"	3
Atrial fibrillation or flutter	47.0%	20.9%
Diabetes mellitus	49.9%	40.7%
Hyperkalemia	12.0%	4.5%
Hyperlipidemia	72.6%	61.6%
Hypertension	88.7%	81.8%
Hypertensive nephropathy	32.5%	13.7%
Hypotension	18.1%	5.9%
Myocardial infarction	34.7%	3.6%
Nephropathy	54.4%	30.0%
Obesity	20.5%	15.9%
Other dysrhythmias	48.4%	19.0%
Renal disorders	40.4%	21.4%
Rheumatic heart disease	16.4%	4.9%
Valve disorders	20.7%	7.8%

¹All metrics are based on total number of episodes per group, except for sex and race which are based on total number of unique patients.

Figure 3. Spironolactone Initiation Following Diagnosis of Heart Failure

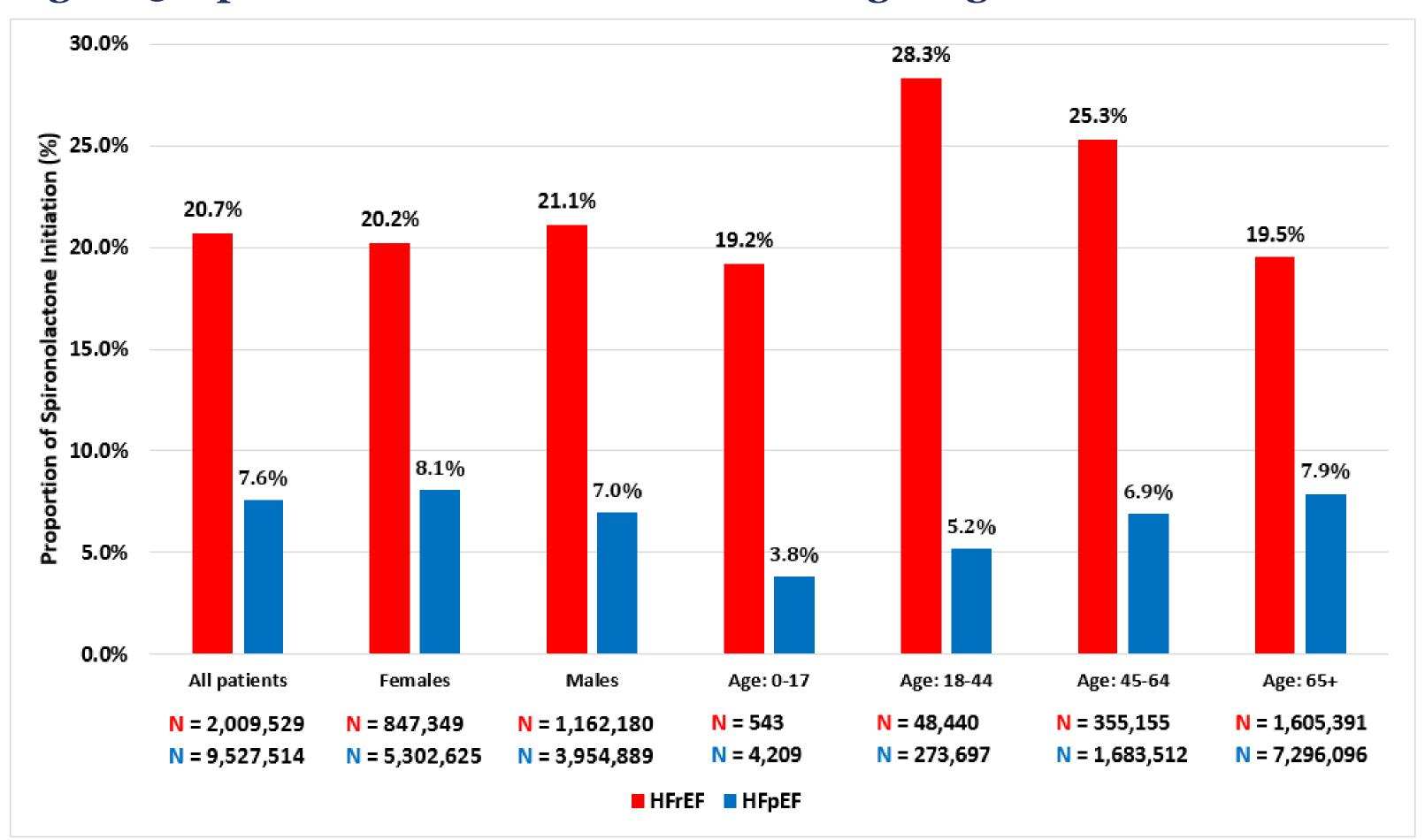


Table 2. Spironolactone Use Following Diagnosis of Heart Failure

Measures of Utilization	HFrEF	HFpEF
Median time to first spironolactone	90 (IQR: 19 – 385)	286 (IQR: 57 – 851)
dispensing following HF diagnosis		
(in days)		
Median duration of first continuous	120 (IQR: 44 – 321)	114 (IQR: 32 – 301)
spironolactone treatment episode		
(in days)		
Median average daily dose (mg per	25 (IQR: 25 – 25)	25 (IQR: 25 – 45)
day) in the first continuous		
spironolactone treatment episode		

ACKNOWLEDGEMENTS

- Many thanks are due to Data Partners who provided data used in the analysis.
- Authors have no conflicts of interests to disclose
- The opinions expressed in this poster are those of the authors and not necessarily of the U.S. FDA.
- This project was supported by contract HHSF223201400030I from the US Food and Drug Administration (FDA).

REFERENCES

Desai RJ, Lin KJ, Patorno E, et al. Development and Preliminary Validation of a Medicare Claims-Based Model to Predict Left Ventricular Ejection Fraction Class in Patients With Heart Failure. Circulation Cardiovascular quality and outcomes. 2018;11(12):e004700