

August 23 - 27

<mark>is</mark>pe

HALIFAX, NOVA SCOTIA, CANADA HALIFAX CONVENTION CENTRE

Introducing CoLab: The Evolution of US-Canada International Collaboration on Drug Safety and Effectiveness

David Moeny, MPH – Acting Deputy Director, Office of Pharmacovigilance and Epidemiology, U.S. Food and Drug Administration

Melissa Kampman, PhD – Manager, Data Analytics and Real-world Evidence Division, Health Canada

Judith Maro, PhD – Assistant Professor, Department of Population Medicine, Harvard Pilgrim Health Care Institute and Harvard Medical School

Tarry Ahuja, PhD – Director, Post-Market Drug Evaluation, Canadian Agency for Drugs and Technologies in Health

Kristian Filion, PhD – Associate Professor, McGill University



August 23 - 27

HALIFAX, NOVA SCOTIA, CANADA HALIFAX CONVENTION CENTRE

Disclosures

David Moeny, MPH

This presentation reflects the views of the author and should not be construed to represent U.S. FDA's views or policies. **Melissa Kampman, PhD**

This presentation reflects the views of the author and should not be construed to represent Health Canada's views or policies.

Judith Maro, PhD

Nothing to disclose.

Tarry Ahuja, PhD

This presentation reflects the views of the author and should not be construed to represent CADTH's views or policies.

Kristian Filion, PhD

Nothing to disclose.



Introducing CoLab: The Evolution of US-Canada International Collaboration on Drug Safety and Effectiveness

Food and Drug Administration Perspective

David Moeny, MPH, R.Ph Deputy Director, Office of Pharmacovigilance and Epidemiology August 25, 2023

Overview



- Quick Sentinel data overview
- Example collaboration: utilization study of valsartan nitrosamine impurities

This disclaimer will be provided in a joint disclaimer slide in the first presentation of the symposium

This presentation reflects the views of the author and should not be construed to represent FDA's views or policies.

US – Canada Examples of Collaboration



Original research

Impact of Nitrosamine Contamination Recalls on ADMINISTRATION ADDITION Angiotensin-Receptor-Blocker (ARB) Utilization in the US, UK, Canada, and Denmark

Eworuke E., Shinde M., Hou L., Paterson M., Jensen P., Maro JC., Rai A., Scarnecchia D., Dinci P., Woronow D., Ghosh RE., Welburn S., Pottegård A., Platt RW., Lee H., Bradley MC.

Center for Drug Evaluation and Research, Food and Drug Administration, Silver Spring, MD, USA; Department of Population Medicine, Harvard Medical School and Harvard Pilgrim Health Care Institute, Boston, MA, USA; Canadian Network for Observational Drug Effect Studies (CNODES), Montréal, QC, CA ; University of Southern Denmark, Odense, DK; Clinical Practice Research Datalink, Medicines and Healthcare Products Regulatory Agency, UK

Reproducing Protocol-Based Studies Using Parameterizable Tools—Comparison of Analytic Approaches Used by Two Medical Product Surveillance Networks

Ting-Ying Huang^{1,*}, Emily C. Welch¹, Mayura U. Shinde¹, Robert W. Platt², Kristian B. Filion^{2,3,4}, Laurent Azoulay^{2,3,5}, Judith C. Maro¹, Richard Platt¹ and Sengwee Toh¹

The US Sentinel System and the Canadian Network for Observational Drug Effect Studies (CNODES) are two medical product safety surveillance networks. Using Sentinel's preprogrammed, parameterizable analytic tools, we reproduced two protocol-based studies conducted by CNODES to assess the risks of acute pancreatitis and heart failure (HF) associated with the use of incretin-based drugs, compared with use of \geq 2 oral hypoglycemic agents. Results from the replication new-user cohort analyses aligned with those from the CNODES nested case-control studies. The adjusted hazard ratios were 0.95 (0.81–1.12; vs. 1.03 (0.87–1.22) in CNODES) for acute pancreatitis and 0.91 (0.84–1.00; vs. 0.82 (0.67–1.00) in CNODES) for HF among patients without HF history. The CNODES's common protocol approach allows studies tailored to specific safety questions, whereas the Sentinel's common data model plus pretested program approach enables more rapid analysis. Despite these differences, it is possible to obtain comparable results using both approaches.

Open access

BMJ Open Valsartan, Losartan and Irbesartan use in the USA, UK, Canada and Denmark after the nitrosamine recalls: a descriptive cohort study

> Efe Eworuke ⁽⁰⁾, ¹ Mayura Shinde, ² Laura Hou, ² Michael J Paterson, ³ Peter Bjødstrup Jensen, ⁴ Judith C Maro, ² Ashish Rai, ² Daniel Scarnecchia ⁽⁰⁾, ² Dinci Pennap, ¹ Daniel Woronow, ¹ Rebecca E Ghosh, ⁵ Stephen Welburn ⁽⁰⁾, ⁵ Anton Pottegard, ^{6,7} Robert W Platt, ² Hana Lee, ¹ Marie C Bradley ⁽⁰⁾

Sentinel Data Philosophy



Sentinel Common Data Model (SCDM) is designed to meet regulatory needs for analytic flexibility, transparency, and control

Flexible: Adapts to ever-changing priorities

• Predominantly claim-based, but allows electronic health record (EHR), registry, survey, and free-text data

Transparent: Distinct data types kept separate with minimal mapping

• Construction of medical concepts (e.g., outcome algorithms) from these elemental data is a project-specific design choice

Control: Data Partners work closely with Sentinel Operations Center when populating tables

• Appropriate use and interpretation of local data requires the Data Partners' local knowledge and data expertise

Sentinel Common Data Model

			Administ	rative Data						Mother-Infant Linkage Data	Auxili	ary Data
Enrollment	Demographic	Dispensing	Enco	ounter	Diagno	sis			Prescribing	Mother-Infant Linkage	Facility	Provider
Patient ID	Patient ID	Patient ID	Patie	ent ID	Patient	ID	Patient ID		Patient ID	Mother ID	Facility ID	Provider ID
Enrollment Start & End Dates	Birth Date	Provider ID		ter ID & ype	Encounter Type		Encounter ID & Type		Encounter ID	Mother Birth Date	Facility Location	Provider Specialty & Specialty Code Type
Medical Coverage	Sex	Dispensing Date	Service	e Date(s)	Provider	ID	Provider ID		Provider ID	Encounter ID & Type		
Drug Coverage	Postal Code	Rx	Facil	ity ID	Service Date(s)		Service Date(s)		Order Date	Mother Admission & Discharge Date		
Medical Record Availability	Race	Rx Code Type	E	itc.	Diagnosis & Type		Procedure Code & Type		Rx	Child ID		
	Etc.	Days Supply			Principal Dis Diagno		Etc.		Days Supply	Childbirth Date		
		Amount Dispensed							Rx Route of Delivery	Mother-Infant Match Method		
									Etc.	Etc.		
	Registry Data				Inpatient Data			Clinica	l Data	Patient-Reported Me	ed Measures (PRM) Data	
Death	Cause of Death	n State Vacci	ine*	Inpa Phan			patient nsfusion		Lab Result	Vital Signs	PRM Survey	PRM Survey Response
Patient ID	Patient ID	Patient II	D	Patie	nt ID	Pa	tient ID	Г	Patient ID	Patient ID	Measure ID	Patient ID
Death Date	Cause of Death	Vaccination	Date	Encour	ter ID	Enc	ounter ID	R	esult & Specimen	Measurement Date &	Survey ID	Encounter ID
									Collection Dates	Time		
Date Imputed Flag	Source	Admission [Date	Date 8			ansfusion istration ID		Collection Dates t Type, Immediacy & Location	Time Height & Weight	Question ID	Measure ID
Date Imputed Flag Source	Source	Admission I Vaccine Code a			k Time Drug Code	Admin Adminis & End	istration ID tration Start Date & Time	Tes Lo	t Type, Immediacy &	Height & Weight Diastolic & Systolic	Question ID Etc.	Measure ID Survey ID
			& Type	Date 8 National 0 (NI	k Time Drug Code	Admin Adminis & End Transfu	istration ID tration Start	Tes Lo Io	t Type, Immediacy & Location gical Observation Jentifiers Names d Codes (LOINC®)	Height & Weight Diastolic & Systolic BP		
Source	Confidence	Vaccine Code a	& Type	Date 8 National I (NI Rx	k Time Drug Code DC)	Admin Adminis & End Transfu	istration ID tration Start Date & Time ision Product	Tes Lo Io	t Type, Immediacy & Location gical Observation Jentifiers Names	Height & Weight Diastolic & Systolic		Survey ID
Source	Confidence	Vaccine Code a	& Type	Date 8 National I (NI Rx	k Time Drug Code DC) ID ute	Admin Adminis & End Transfu	istration ID tration Start Date & Time ision Product Code	Tes Lo Io	t Type, Immediacy & Location gical Observation Jentifiers Names d Codes (LOINC®)	Height & Weight Diastolic & Systolic BP		Survey ID Question ID

FDA

Following a Patient in the Sentinel Common Data Model



DEN	10GR	APHIC		
BIRTH_DATE	SEX	HISPANIC	RACE	ZIP
02/02/1984	F	Ν	5	32818
05/02/2006	Μ	Ν	5	32818
	BIRTH_DATE 02/02/1984	BIRTH_DATE SEX 02/02/1984 F	02/02/1984 F N	BIRTH_DATE SEX HISPANIC RACE 02/02/1984 F N 5

ENROLLMENT							
PATID	ENR_START	ENR_END	MEDCOV	DRUGCOV			
PatID1	7/1/2004	12/31/2018	Y	Y			
PatID2	6/1/2006	12/31/2018	Υ	γ			

	DISPENSING								
PATID	RXDATE	NDC	RXSUP	RXAIVIT					
PatID1	10/14/2005	00006074031	30	30					
PatID1	10/14/2005	00185094098	30	30					
PatID1	10/17/2005	00378015210	30	45					
PatID1	10/17/2005	54092039101	30	30					
PatID2	03/02/2016	54868056400	10	10					

		ENCOUNTER		
PATID	ENCOUNTERID	ADATE	DDATE	ENCTYPE
PatID1	EncID1	10/18/2005	10/20/2005	IP
PatID1	EncID2	05/02/2006	05/03/2006	IP
PatID2	EncID1	03/02/2016		AV

			DIAGNOS	IS			
PATID	ENCOUNTERID	ADATE	PROVIDER	ENCTYPE	DX	DX_CODETYPE	PDX
PatID1	EncID1	10/18/2005	Provider1	IP	296.2	9	Р
PatID1	EncID1	10/18/2005	Provider1	IP	300.02	9	S
PatID1	EncID2	5/2/2006	Provider1	IP	V30.00	9	Р
PatID2	EncID1	03/02/2016	Provider2	AV	H66.13	10	Х

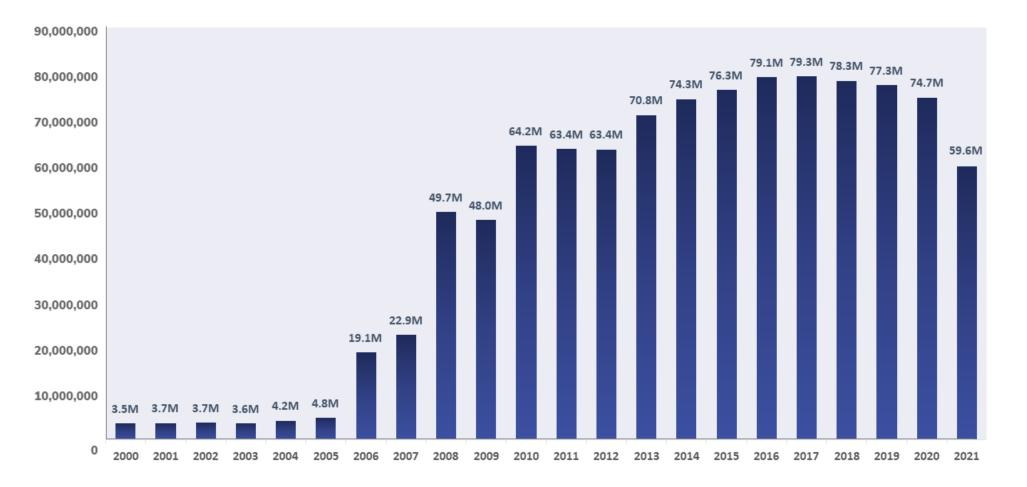
		PR	OCEDURE			
PATID	ENCOUNTERID	ADATE	PROVIDER	ENCTYPE	РХ	PX_CODETYPE
PatID1	EncID1	10/18/2005	Provider1	IP	84443	C4
PatID1	EncID2	05/02/2006	Provider1	IP	59400	C4
PatID2	EncID1	03/02/2016	Provider2	AV	99203	C4

			IV	IOTHER-INFANT L	INKAGE			
MPATID	ADATE	DDATE	CPATID	CBIRTH_DATE	CSEX	CENR_START	BIRTH_TYPE	MATCHMETHOD
PatID1	5/2/2006	5/3/2006	PatID2	5/2/2006	М	6/1/2006	1	SI

Bigger is Better!



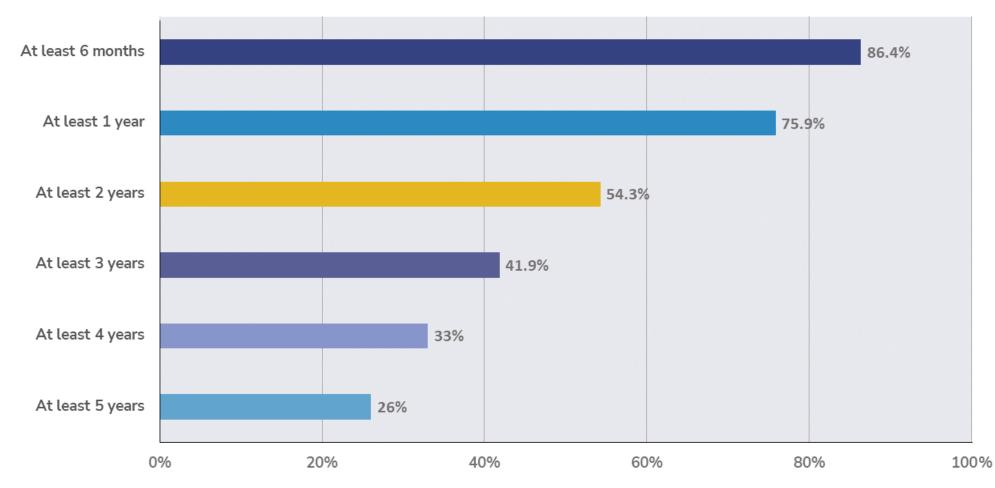
Member Enrollment in the Sentinel Distributed Database, by Year



Is it Always?



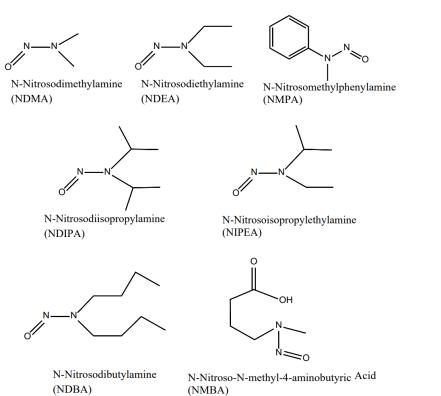
Distribution of Cumulative Enrollment of Members in the Sentinel Distributed Database



Nitrosamine Impurities in Valsartan



Figure 2. Chemical Structures of Seven Potential Nitrosamine Impurities in APIs and Drug Products



- In July 2018, the U.S. FDA and other international regulatory agencies issued a recall of valsartan, an angiotensin receptor blocker (ARBs) containing Nnitrosodimethylamine (NDMA) and Nnitrosodiethylamine (NDEA) impurities
- Subsequently, other ARBs including irbesartan and losartan were recalled in October and November 2018 in US and Jan-March 2019 in Canada
- Regulatory agencies emphasized in their communications that patients should not abruptly stop their medication.
- Despite timely dissemination of recall notices, little is known about the impact of recall and how patients and prescribers responded to the notices.

Exposure Definition



Valsartan ARBs With nitrosamine impurities **Generic without** nitrosamine impurities **Branded without** nitrosamine impurities Unclassified

Nitrosamine impurities product classifications Sentinel US

Generic valsartan without nitrosamine impurities

• NDC codes corresponding to each product that had NDMA/NDEA impurity detected

Non-Recalled Generic valsartan

- NDCs for products that had no NDMA/NDEA detected *Non-Recalled Branded valsartan*
- Included valsartan products from Novartis and Sandoz manufacturers with no NDMA/NDEA detected

Recalled valsartan / Recalled ARBs

Unclassified Valsartan included any remaining valsartan products

CNODES (Canada)

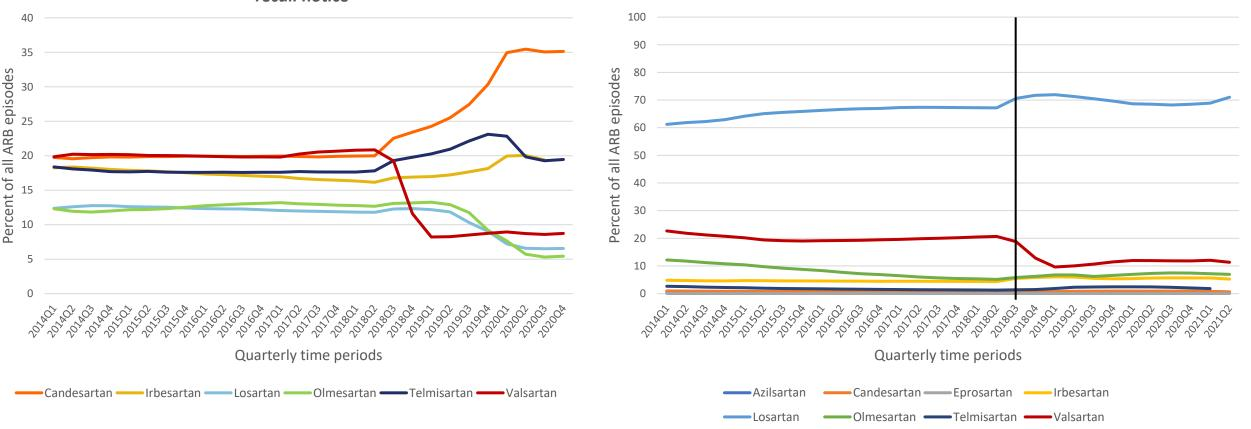
DIN codes for valsartan products with impurities, without impurities or recalled

Angiotensin Receptor Blocker Utilization Over Time

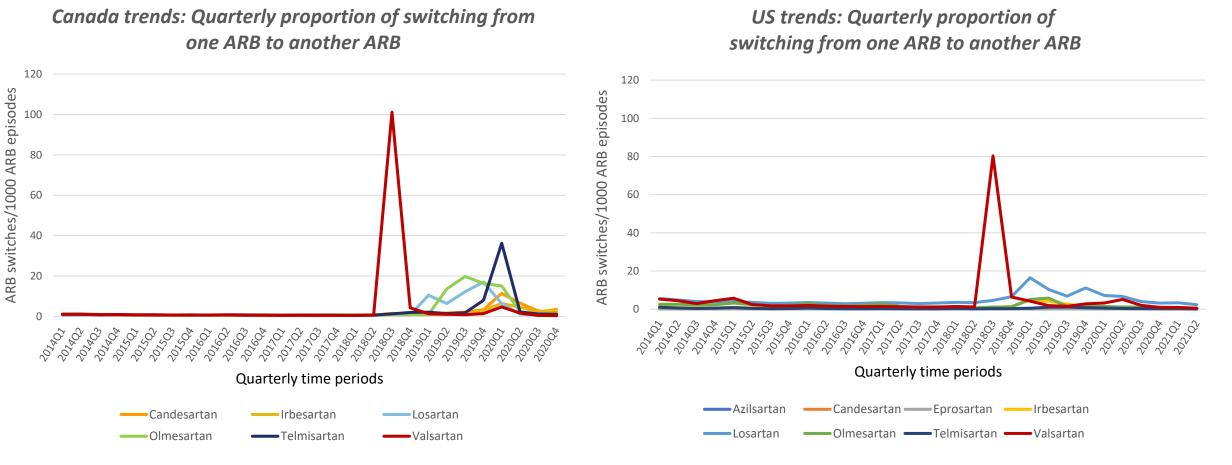


US: ARB utilization trends before and after valsartan recall notice

Canada: ARB utilization trends before and after valsartan recall notice



Switching from Valsartan

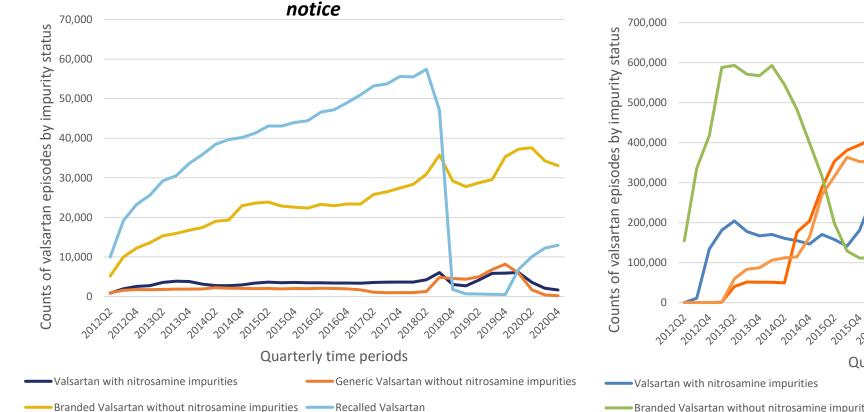


 Increased switching of valsartan to other ARBs noted in 2018 Q3, following recall notice in July 2018 in the U.S. and Canada

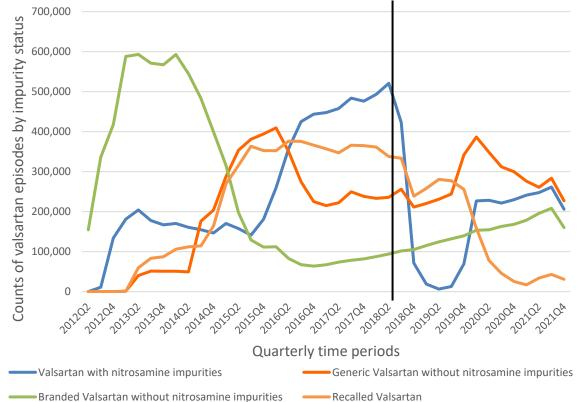
Valsartan Utilization by Nitrosamine Impurity Status



Canada: Valsartan utilization by nitrosamine impurity status before and after valsartan recall



US: Valsartan utilization by nitrosamine impurity status before and after valsartan recall notice



Valsartan Episodes Duration by Nitrosamine Impurity Status, May 2012-December 2018



		US	_		Canada	
	Total episodes	Mean	Median	Total episodes	Mean	Median
Valsartan Category	(N)	(days)	(days)	(N)	(days)	(days)
Nitrosamine Impurity	2,516,120	166.9	29-93	36786	145.4	48-69
Recalled	2,265,238	178.3	28-95	267355	269.0	104-121
Non-Recalled Generic	2,020,032	164.7	20-93	23106	146.7	61-85.5
Non-Recalled Branded	2,639,380	167.7	60-100	157863	319.2	98-120

Mean duration in US and Canada databases is an average of the episode duration across all data partners

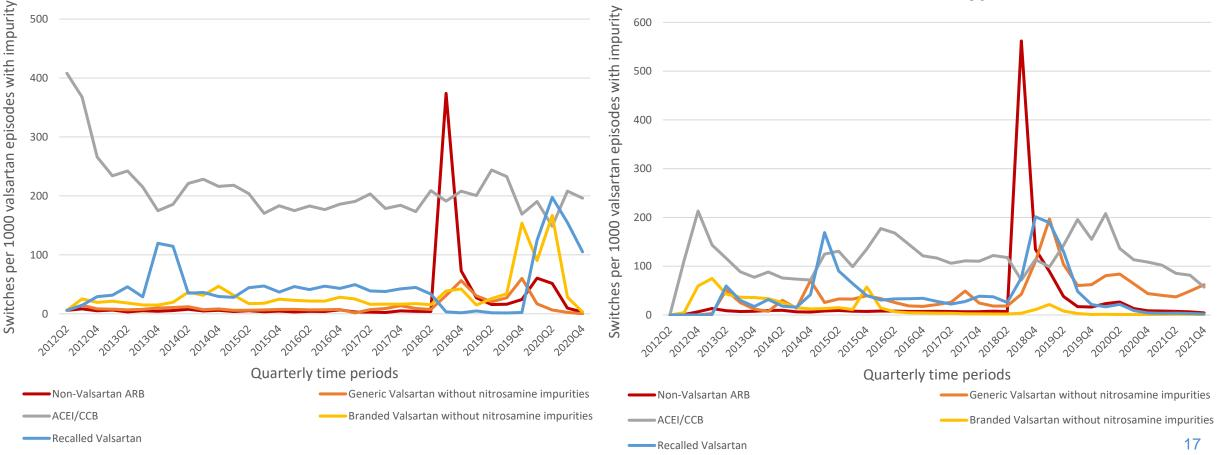
• The mean duration of use of valsartan with nitrosamine impurity was around 5-6 months in the US and Canada. For the recalled valsartan products, duration of use was 178, 269 days in the US, Canada, respectively

Valsartan Switching Trends



Canada trends: Switching from valsartan with nitrosamine impurity to non-recalled valsartan, other ARBs, and anti-hypertensives

US trends: Switching from valsartan with nitrosamine impurity to non-recalled valsartan, other ARBs, and anti-hypertensives



Summary



- Losartan is the most common ARB in the US, while it's candesartan in Canada
- Mean duration of recalled valsartan use was around 6 months in the US, and around 8 months in Canada
 - Based on the short duration of exposure, increased risk of cancer from nitrosamine impurities is unlikely.
- This example demonstrated the ability to utilize the Sentinel common data model in an international collaboration
- Allowed regulators to see the differing use patterns, but also areas of close similarity
- Demonstrates complementary systems safety evaluations for products with low study power one country may be possible in others, to better inform the overall safety evaluation

Nitrosamine Research Team



Sentinel Operations Center

- Laura Hou
- Kimberly Barrett
- Christian Hague
- Ashish Rai
- Mayura Shinde
- Dan Scarnecchia
- Jennifer Thompson
- Samantha Smith
- Judith Maro

FDA

- Efe Eworuke
- Marie Bradley

CPRD (U.K.)

- Rebecca Ghosh
- Stephen Welburn

CNODES (Canada)

- Michael Paterson
- Fangyun Wu

SDU (Denmark)

- Peter Jensen
- Anton Pottegård



Nuts and Bolts: How North American Analyses in the Sentinel Common Data Model are Conducted

Judith Maro

Assistant Professor, Department of Population Medicine Harvard Pilgrim Health Care Institute and Harvard Medical School

Sentinel Data Philosophy

Sentinel Common Data Model (SCDM) is designed to meet regulatory needs for analytic flexibility, transparency, and control

Flexible: Adapts to ever-changing priorities

• Predominantly claim-based, but allows electronic health record (EHR), registry, survey, and free-text data

Transparent: Distinct data types kept separate with minimal mapping

• Construction of medical concepts (e.g., outcome algorithms) from these elemental data is a project-specific design choice

Control: Data Partners work closely with Sentinel Operations Center when populating tables

• Appropriate use and interpretation of local data requires the Data Partners' local knowledge and data expertise

Sentinel Common Data Model

Administrative Data										Mother-Infant Linkage Data	Auxi	iliary Data
Enrollment	Demographic	Dispensing	Enco	unter	Diagnos	sis	Procedure		Prescribing	Mother-Infant Linkage	Facility	Provider
Patient ID	Patient ID	Patient ID	Patie	nt ID	Patient I	ID	Patient ID		Patient ID	Mother ID	Facility ID	Provider ID
Enrollment Start & End Dates	Birth Date	Provider ID		ter ID & /pe	Encounter Type		Encounter ID & Type		Encounter ID	Mother Birth Date	Facility Location	Provider Specialty Specialty Code Ty
Medical Coverage	Sex	Dispensing Date	Service	Date(s)	Provider	ID	Provider ID		Provider ID	Encounter ID & Type		
Drug Coverage	Postal Code	Rx	Facili	ity ID	Service Da	ate(s)	Service Date(s)		Order Date	Mother Admission & Discharge Date		
Medical Record Availability	Race	Rx Code Type	E	tc.	Diagnosis (& Type		Procedure Code & Type		Rx	Child ID		
	Etc.	Days Supply			Principal Dis Diagnos	-	Etc.		Days Supply	Childbirth Date		
		Amount							Rx Route of Delivery	Mother-Infant Match Method		
		Dispensed							Dearcity	Mediou		
		Dispensed						j	Etc.	Etc.		
	Registry Data	Dispensed			Inpatier	nt Data		j	,	Etc.	Patient-Reported M	leasures (PRM) Data
Death	Registry Data Cause of Death		ne*		Inpatier atient macy	lnı	patient nsfusion	j	Etc.	Etc.	Patient-Reported M PRM Survey	leasures (PRM) Data PRM Survey Response
Death Patient ID				Phar	ntient	lnı Tra		j	Etc. Clinica	Etc. I Data		PRM Survey
	Cause of Death	n State Vacci)	Phar Patie	atient macy	Ing Tra Pa Enco	nsfusion itient ID punter ID		Etc. Clinica Lab Result	Etc. I Data Vital Signs	PRM Survey	PRM Survey Response
Patient ID	Cause of Death	State Vacci) Date	Phar Patie Encou Rx Adm	atient macy ant ID	Ing Tra Pa Enco Tra	nsfusion itient ID	¢	Etc. Clinica Lab Result Patient ID esult & Specimen	Etc. L Data Vital Signs Patient ID Measurement Date &	PRM Survey Measure ID	Response Patient ID
Patient ID Death Date	Cause of Death Patient ID Cause of Death	State Vacci Patient ID Vaccination D) Date	Phar Patie Encour Rx Adm Date National	atient macy ent ID nter ID inistration	Inj Tra Pa Enco Tra Admini & End I	nsfusion atient ID ounter ID ansfusion istration ID stration Start Date & Time	C Test Loj	Etc. Clinica Lab Result Patient ID esult & Specimen Collection Dates at Type, Immediacy &	Etc. L Data Vital Signs Patient ID Measurement Date & Time Height & Weight Diastolic & Systolic	PRM Survey Measure ID Survey ID	PRM Survey Response Patient ID Encounter ID
Patient ID Death Date Date Imputed Flag	Cause of Death Patient ID Cause of Death Source	State Vacci Patient ID Vaccination D Admission D) Date late k Type	Phar Patie Encoul Rx Adm Date National (N	atient macy ent ID nter ID inistration & Time Drug Code	Ing Tra Pa Enco Tra Adminis & End I Transfu	nsfusion atient ID ounter ID ansfusion istration ID stration Start	Test Loj	Etc. Clinica Lab Result Patient ID esult & Specimen Collection Dates at Type, Immediacy & Location gical Observation dentifiers Names d Codes (LOINC®)	Etc. L Data Vital Signs Patient ID Measurement Date & Time Height & Weight Diastolic & Systolic BP	PRM Survey Measure ID Survey ID Question ID	PRM Survey Response Patient ID Encounter ID Measure ID
Patient ID Death Date Date Imputed Flag Source	Cause of Death Patient ID Cause of Death Source Confidence	State Vacci Patient ID Vaccination D Admission D Vaccine Code 8) Date late k Type	Phar Patie Encoul Rx Adm Date National (N	atient macy ent ID inistration & Time Drug Code DC)	Ing Tra Pa Enco Adminis & End I Transfu	nsfusion atient ID ounter ID ansfusion istration ID stration Start Date & Time ision Product	Test Loj	Etc. Clinica Lab Result Patient ID esult & Specimen Collection Dates at Type, Immediacy & Location gical Observation dentifiers Names	Etc. L Data Vital Signs Patient ID Measurement Date & Time Height & Weight Diastolic & Systolic	PRM Survey Measure ID Survey ID Question ID	PRM Survey Response Patient ID Encounter ID Measure ID Survey ID

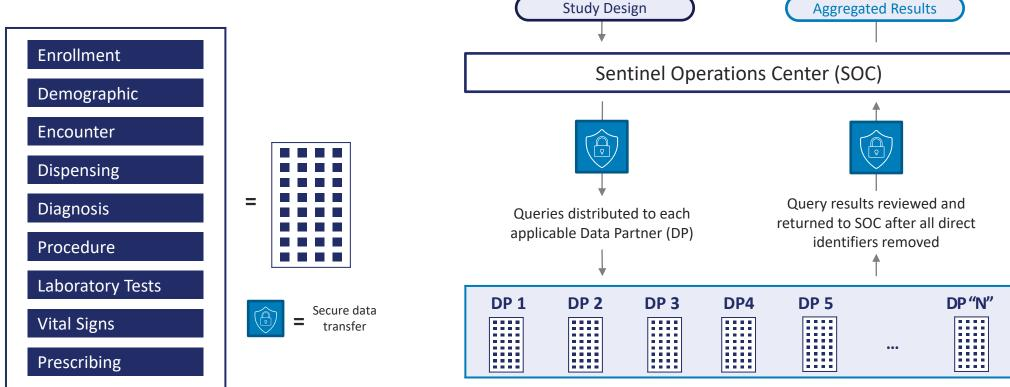
Etc.

*The State Vaccine table has not been used since SCDM v6.0. https://sentinelinitiative.org/methods-data-tools/sentinel-common-data-model

Sentinel Initiative | 22

Sentinel Distributed Data Network (U.S.)

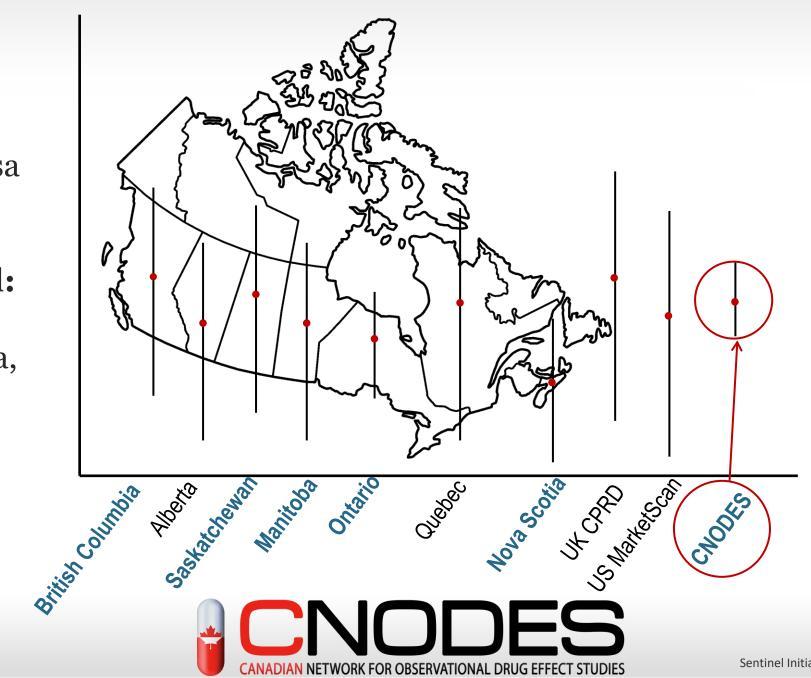
Data Partners (DPs) hold data in the Sentinel Common Data Model format



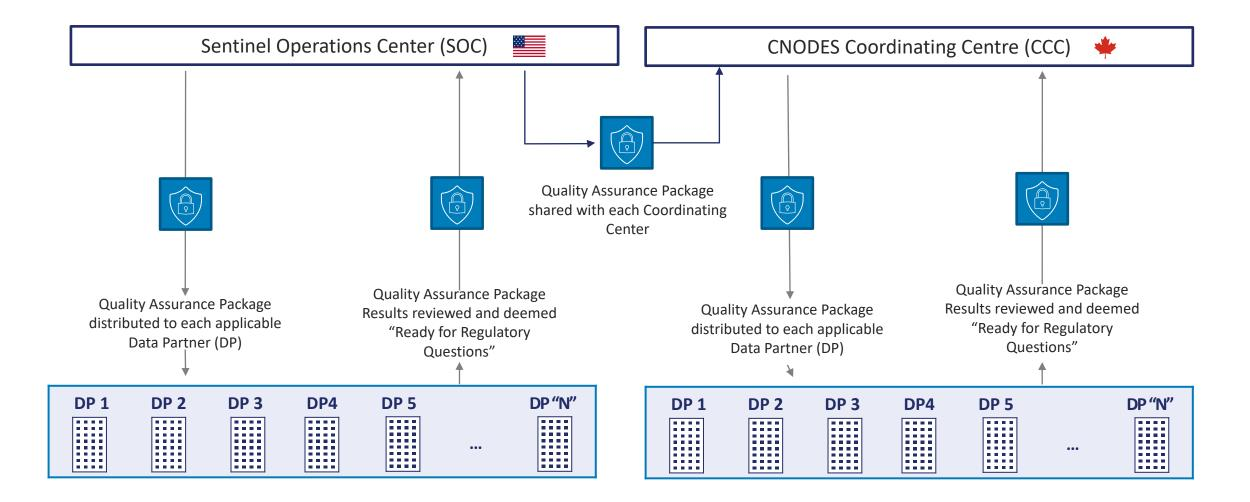
U.S. Food and Drug Administration (FDA)

CNODES Principal **Investigators:** Robert Platt, Samy Suissa

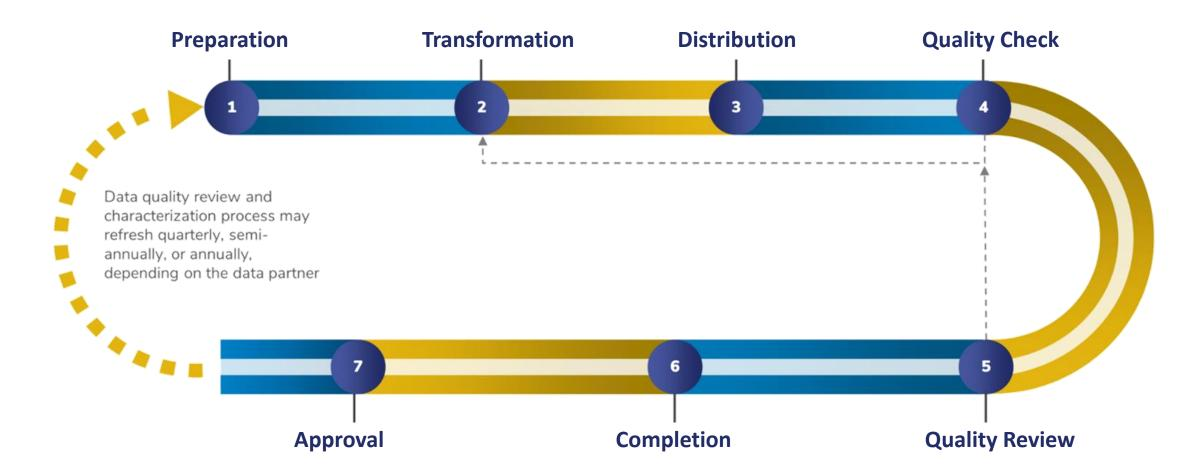
Data Sites with Common Data Model: British Columbia, Saskatchewan, Manitoba, Ontario, Nova Scotia



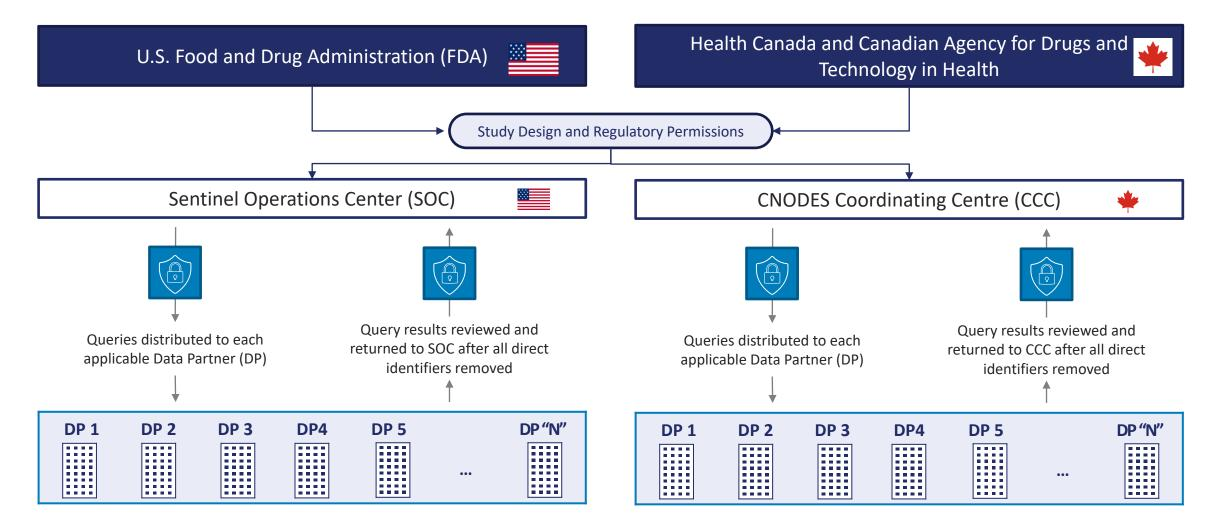
Quality Assurance in the Sentinel Distributed Data Network (U.S. and Canada)



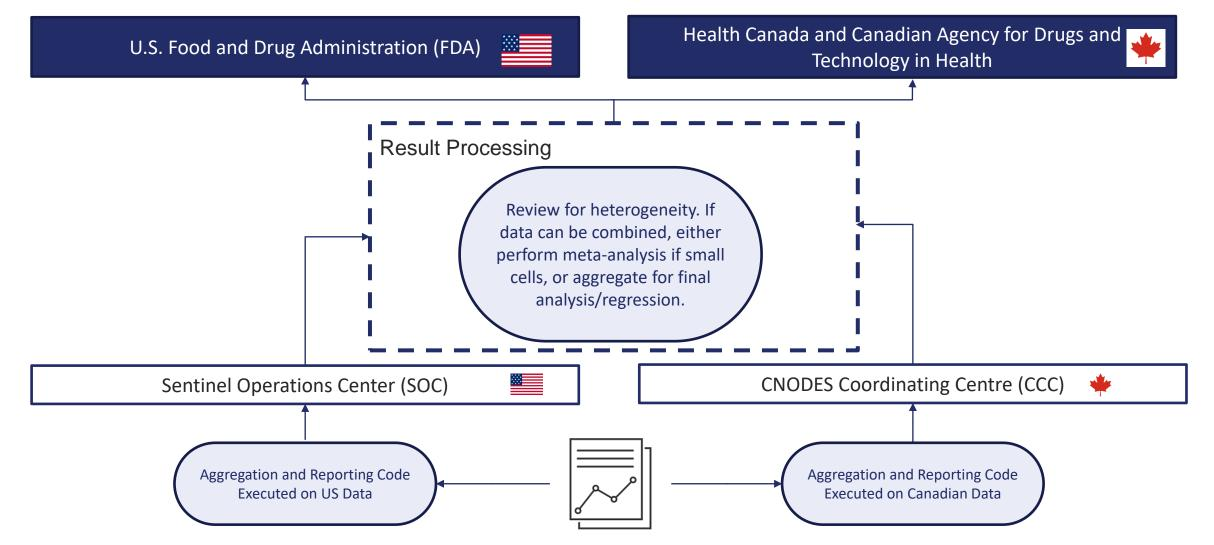
Data Quality Review and Characterization



Regulatory Queries in Sentinel Distributed Data Network (U.S. and Canada) – Step 1 (Distributed Code)



Regulatory Queries in Sentinel Distributed Data Network (U.S. and Canada) – Step 2 (Aggregation/Reporting Code)



Be Transparent about Heterogeneity and Make Informed Decisions About Combining Data

Open access

6

Characteristics	USA (%)	Canada (%)	Denmark (%)	UK (%)
Number of ARB users	10 836 991	1 775 080	1 153 841	3 270 823
Number of episodes*	22 406 719	798 231	492 229	578 652
Individual ARB episodes				
Azilsartan	0.6	-	-	0.005
Candesartan	0.9	27.5	4.8	34.2
Eprosartan	0.006	-	-	0.4
Irbesartan	5.2	18.3	0.6	10.2
Losartan	67.9	11.4	93.5	48.3
Olmesartan	8.6	12.2	-	2.3
Telmisartan	2.2	21.1	0.4	1.9
Valsartan	18.4	16.3	1.0	3.1
Age				
18-44 years	5.5	3.5	5.6	3.6
45–64 years	25.8	17.6	39.1	32.8
≥65 years	68.7	78.9	55.3	63.7
Gender				
Female	55.9	54.5	51.4	53.5
Male	44.1	45.5	48.6	46.5

Sentinel Regulatory Queries Published Online

Analytic Request Packages Available for Download

Request ID	Summary
cder_sir_wp004	Outcome Monitoring following Erenumab Use: A Signal Identification Analysis
cder_mpl2p_wp032	Angioedema following Sacubitril/Valsartan Use in Patients with Heart Failure: An Updated Propensity Score Analysis
cder_mpl2r_wp019	Mortality Following Long-Acting Injectable Antipsychotics Use in Patients with Dementia: An Inverse Probability of Treatment Weighting Analysis
cder_mpl2p_wp033	Racial Differences in COVID-19 Outcomes (2020-2021)
cder_sir_wp005	Outcome Monitoring Following Zarxio Use: An Updated Signal Identification Analysis
cder_mpl1p_wp072	Congenital Malformations Observed in the Mother's Records Following Fingolimod Use During Pregnancy: A Descriptive Analysis
cder_mpl1p_wp063	Congenital Malformations Observed in the Mother's or Linked Infant's Records Following Fingolimod Use During Pregnancy: A Descriptive Analysis
cder_mpl1r_wp228	Cardiovascular Outcomes Following Percutaneous Transluminal Septal Myocardial Ablation (PTSMA) Procedures: A Descriptive Analysis
cder_mpl1r_wp240	Cardiovascular Outcomes Following Percutaneous Transluminal Septal Myocardial Ablation (PTSMA) Procedures: An Updated Descriptive Analysis (a follow-up to cder_mpl1r_wp228)
cder_sir_wp003	Outcome Monitoring Following Zarxio Use: A Signal Identification Analysis
cder_sir_wp002	Outcome Monitoring Following Ozempic Use in Patients with Type 2 Diabetes: A Signal Identification Analysis
cder_mpl2p_wp024	Fractures following Leuprolide Acetate Use: A Multiple Factor Matched Analysis (a follow-up to cder_mpl2p_wp011)
cder_mpl2p_wp011	Fractures following Leuprolide Acetate Use: A Multiple Factor Matched Analysis
cder_mpl2r_wp007	Seizures following Gadolinium-Based Contrast Agents Exposure: A Self-Controlled Risk Interval Analysis
cder_mpl2p_wp029	Characterizing Pregnant Women With and Without Evidence of Heart Failure and Non-Pregnant Women With Heart Failure: A Propensity Score Matched Analysis
cder_mpl2p_wp028	Thromboembolic Stroke, Major Extracranial Bleeding, Gastrointestinal Bleeding, and Intracranial Hemorrhage following Direct Oral Anticoagulant Use: An Inverse Probability of Treatment Weighting Analysis

"How to" Collaboration Takeaways

- **Context and local expertise matters.** Leverage the subject matter expertise in each country/jurisdiction to ensure that we are measuring or quantifying the same medical concepts especially when using heterogeneous coding systems.
- Embrace wanted/desired heterogeneity from country-specific results while eliminating unwanted heterogeneity from different programming approaches. Present country-specific data and use deliberate decision-making for further combining.
- **Regulatory compliance rules are complicated.** Start early to establish routine practices and procedures that will allow analysis methodologies that abide by each country's privacy and security regulations.

Discussion / Questions